

# Global Telescopic Fishing Rods Market Growth 2024-2030

https://marketpublishers.com/r/GEA63D77A1A0EN.html

Date: March 2024

Pages: 114

Price: US\$ 3,660.00 (Single User License)

ID: GEA63D77A1A0EN

#### **Abstracts**

The report requires updating with new data and is sent in 48 hours after order is placed.

According to our LPI (LP Information) latest study, the global Telescopic Fishing Rods market size was valued at US\$ million in 2023. With growing demand in downstream market, the Telescopic Fishing Rods is forecast to a readjusted size of US\$ million by 2030 with a CAGR of % during review period.

The research report highlights the growth potential of the global Telescopic Fishing Rods market. Telescopic Fishing Rods are expected to show stable growth in the future market. However, product differentiation, reducing costs, and supply chain optimization remain crucial for the widespread adoption of Telescopic Fishing Rods. Market players need to invest in research and development, forge strategic partnerships, and align their offerings with evolving consumer preferences to capitalize on the immense opportunities presented by the Telescopic Fishing Rods market.

#### Key Features:

The report on Telescopic Fishing Rods market reflects various aspects and provide valuable insights into the industry.

Market Size and Growth: The research report provide an overview of the current size and growth of the Telescopic Fishing Rods market. It may include historical data, market segmentation by Type (e.g., Carbon Fiber, Fiberglass), and regional breakdowns.

Market Drivers and Challenges: The report can identify and analyse the factors driving



the growth of the Telescopic Fishing Rods market, such as government regulations, environmental concerns, technological advancements, and changing consumer preferences. It can also highlight the challenges faced by the industry, including infrastructure limitations, range anxiety, and high upfront costs.

Competitive Landscape: The research report provides analysis of the competitive landscape within the Telescopic Fishing Rods market. It includes profiles of key players, their market share, strategies, and product offerings. The report can also highlight emerging players and their potential impact on the market.

Technological Developments: The research report can delve into the latest technological developments in the Telescopic Fishing Rods industry. This include advancements in Telescopic Fishing Rods technology, Telescopic Fishing Rods new entrants, Telescopic Fishing Rods new investment, and other innovations that are shaping the future of Telescopic Fishing Rods.

Downstream Procumbent Preference: The report can shed light on customer procumbent behaviour and adoption trends in the Telescopic Fishing Rods market. It includes factors influencing customer 'purchasing decisions, preferences for Telescopic Fishing Rods product.

Government Policies and Incentives: The research report analyse the impact of government policies and incentives on the Telescopic Fishing Rods market. This may include an assessment of regulatory frameworks, subsidies, tax incentives, and other measures aimed at promoting Telescopic Fishing Rods market. The report also evaluates the effectiveness of these policies in driving market growth.

Environmental Impact and Sustainability: The research report assess the environmental impact and sustainability aspects of the Telescopic Fishing Rods market.

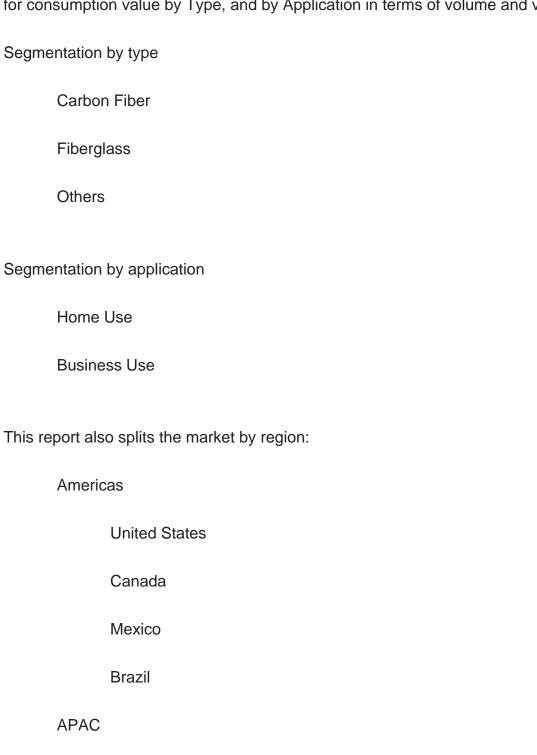
Market Forecasts and Future Outlook: Based on the analysis conducted, the research report provide market forecasts and outlook for the Telescopic Fishing Rods industry. This includes projections of market size, growth rates, regional trends, and predictions on technological advancements and policy developments.

Recommendations and Opportunities: The report conclude with recommendations for industry stakeholders, policymakers, and investors. It highlights potential opportunities for market players to capitalize on emerging trends, overcome challenges, and contribute to the growth and development of the Telescopic Fishing Rods market.



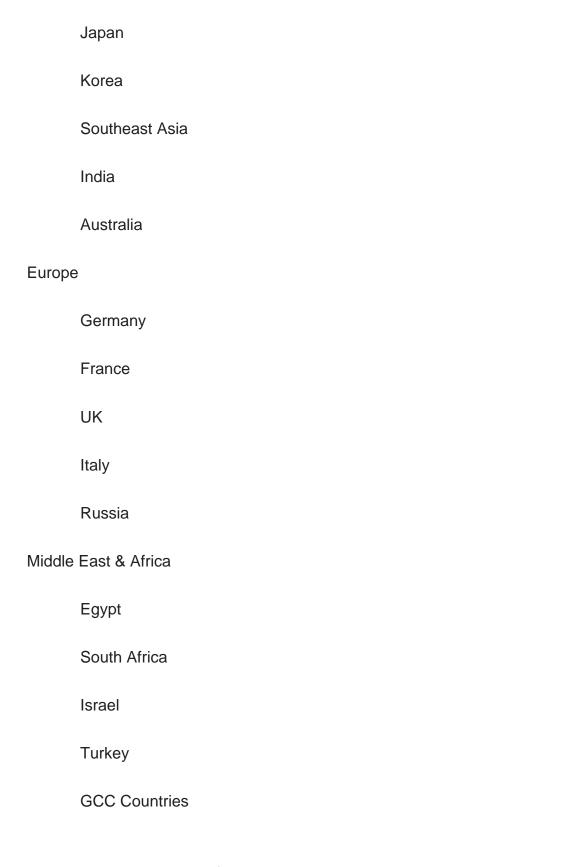
#### Market Segmentation:

Telescopic Fishing Rods market is split by Type and by Application. For the period 2019-2030, the growth among segments provides accurate calculations and forecasts for consumption value by Type, and by Application in terms of volume and value.



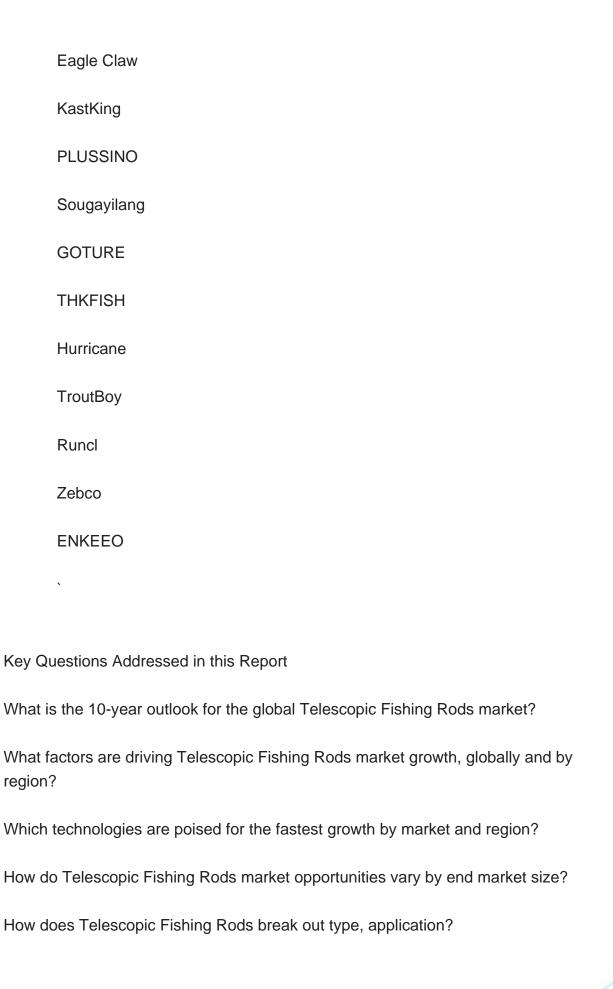
China





The below companies that are profiled have been selected based on inputs gathered from primary experts and analyzing the company's coverage, product portfolio, its market penetration.







#### **Contents**

#### 1 SCOPE OF THE REPORT

- 1.1 Market Introduction
- 1.2 Years Considered
- 1.3 Research Objectives
- 1.4 Market Research Methodology
- 1.5 Research Process and Data Source
- 1.6 Economic Indicators
- 1.7 Currency Considered
- 1.8 Market Estimation Caveats

#### 2 EXECUTIVE SUMMARY

- 2.1 World Market Overview
  - 2.1.1 Global Telescopic Fishing Rods Annual Sales 2019-2030
- 2.1.2 World Current & Future Analysis for Telescopic Fishing Rods by Geographic Region, 2019, 2023 & 2030
- 2.1.3 World Current & Future Analysis for Telescopic Fishing Rods by Country/Region, 2019, 2023 & 2030
- 2.2 Telescopic Fishing Rods Segment by Type
  - 2.2.1 Carbon Fiber
  - 2.2.2 Fiberglass
  - 2.2.3 Others
- 2.3 Telescopic Fishing Rods Sales by Type
  - 2.3.1 Global Telescopic Fishing Rods Sales Market Share by Type (2019-2024)
- 2.3.2 Global Telescopic Fishing Rods Revenue and Market Share by Type (2019-2024)
  - 2.3.3 Global Telescopic Fishing Rods Sale Price by Type (2019-2024)
- 2.4 Telescopic Fishing Rods Segment by Application
  - 2.4.1 Home Use
  - 2.4.2 Business Use
- 2.5 Telescopic Fishing Rods Sales by Application
  - 2.5.1 Global Telescopic Fishing Rods Sale Market Share by Application (2019-2024)
- 2.5.2 Global Telescopic Fishing Rods Revenue and Market Share by Application (2019-2024)
  - 2.5.3 Global Telescopic Fishing Rods Sale Price by Application (2019-2024)



#### 3 GLOBAL TELESCOPIC FISHING RODS BY COMPANY

- 3.1 Global Telescopic Fishing Rods Breakdown Data by Company
  - 3.1.1 Global Telescopic Fishing Rods Annual Sales by Company (2019-2024)
  - 3.1.2 Global Telescopic Fishing Rods Sales Market Share by Company (2019-2024)
- 3.2 Global Telescopic Fishing Rods Annual Revenue by Company (2019-2024)
  - 3.2.1 Global Telescopic Fishing Rods Revenue by Company (2019-2024)
- 3.2.2 Global Telescopic Fishing Rods Revenue Market Share by Company (2019-2024)
- 3.3 Global Telescopic Fishing Rods Sale Price by Company
- 3.4 Key Manufacturers Telescopic Fishing Rods Producing Area Distribution, Sales Area, Product Type
  - 3.4.1 Key Manufacturers Telescopic Fishing Rods Product Location Distribution
  - 3.4.2 Players Telescopic Fishing Rods Products Offered
- 3.5 Market Concentration Rate Analysis
  - 3.5.1 Competition Landscape Analysis
  - 3.5.2 Concentration Ratio (CR3, CR5 and CR10) & (2019-2024)
- 3.6 New Products and Potential Entrants
- 3.7 Mergers & Acquisitions, Expansion

# 4 WORLD HISTORIC REVIEW FOR TELESCOPIC FISHING RODS BY GEOGRAPHIC REGION

- 4.1 World Historic Telescopic Fishing Rods Market Size by Geographic Region (2019-2024)
- 4.1.1 Global Telescopic Fishing Rods Annual Sales by Geographic Region (2019-2024)
- 4.1.2 Global Telescopic Fishing Rods Annual Revenue by Geographic Region (2019-2024)
- 4.2 World Historic Telescopic Fishing Rods Market Size by Country/Region (2019-2024)
- 4.2.1 Global Telescopic Fishing Rods Annual Sales by Country/Region (2019-2024)
- 4.2.2 Global Telescopic Fishing Rods Annual Revenue by Country/Region (2019-2024)
- 4.3 Americas Telescopic Fishing Rods Sales Growth
- 4.4 APAC Telescopic Fishing Rods Sales Growth
- 4.5 Europe Telescopic Fishing Rods Sales Growth
- 4.6 Middle East & Africa Telescopic Fishing Rods Sales Growth

#### **5 AMERICAS**



- 5.1 Americas Telescopic Fishing Rods Sales by Country
  - 5.1.1 Americas Telescopic Fishing Rods Sales by Country (2019-2024)
  - 5.1.2 Americas Telescopic Fishing Rods Revenue by Country (2019-2024)
- 5.2 Americas Telescopic Fishing Rods Sales by Type
- 5.3 Americas Telescopic Fishing Rods Sales by Application
- 5.4 United States
- 5.5 Canada
- 5.6 Mexico
- 5.7 Brazil

#### 6 APAC

- 6.1 APAC Telescopic Fishing Rods Sales by Region
  - 6.1.1 APAC Telescopic Fishing Rods Sales by Region (2019-2024)
- 6.1.2 APAC Telescopic Fishing Rods Revenue by Region (2019-2024)
- 6.2 APAC Telescopic Fishing Rods Sales by Type
- 6.3 APAC Telescopic Fishing Rods Sales by Application
- 6.4 China
- 6.5 Japan
- 6.6 South Korea
- 6.7 Southeast Asia
- 6.8 India
- 6.9 Australia
- 6.10 China Taiwan

#### **7 EUROPE**

- 7.1 Europe Telescopic Fishing Rods by Country
  - 7.1.1 Europe Telescopic Fishing Rods Sales by Country (2019-2024)
  - 7.1.2 Europe Telescopic Fishing Rods Revenue by Country (2019-2024)
- 7.2 Europe Telescopic Fishing Rods Sales by Type
- 7.3 Europe Telescopic Fishing Rods Sales by Application
- 7.4 Germany
- 7.5 France
- 7.6 UK
- 7.7 Italy
- 7.8 Russia



#### **8 MIDDLE EAST & AFRICA**

- 8.1 Middle East & Africa Telescopic Fishing Rods by Country
  - 8.1.1 Middle East & Africa Telescopic Fishing Rods Sales by Country (2019-2024)
  - 8.1.2 Middle East & Africa Telescopic Fishing Rods Revenue by Country (2019-2024)
- 8.2 Middle East & Africa Telescopic Fishing Rods Sales by Type
- 8.3 Middle East & Africa Telescopic Fishing Rods Sales by Application
- 8.4 Egypt
- 8.5 South Africa
- 8.6 Israel
- 8.7 Turkey
- 8.8 GCC Countries

#### 9 MARKET DRIVERS, CHALLENGES AND TRENDS

- 9.1 Market Drivers & Growth Opportunities
- 9.2 Market Challenges & Risks
- 9.3 Industry Trends

#### 10 MANUFACTURING COST STRUCTURE ANALYSIS

- 10.1 Raw Material and Suppliers
- 10.2 Manufacturing Cost Structure Analysis of Telescopic Fishing Rods
- 10.3 Manufacturing Process Analysis of Telescopic Fishing Rods
- 10.4 Industry Chain Structure of Telescopic Fishing Rods

#### 11 MARKETING, DISTRIBUTORS AND CUSTOMER

- 11.1 Sales Channel
  - 11.1.1 Direct Channels
  - 11.1.2 Indirect Channels
- 11.2 Telescopic Fishing Rods Distributors
- 11.3 Telescopic Fishing Rods Customer

# 12 WORLD FORECAST REVIEW FOR TELESCOPIC FISHING RODS BY GEOGRAPHIC REGION

- 12.1 Global Telescopic Fishing Rods Market Size Forecast by Region
  - 12.1.1 Global Telescopic Fishing Rods Forecast by Region (2025-2030)



- 12.1.2 Global Telescopic Fishing Rods Annual Revenue Forecast by Region (2025-2030)
- 12.2 Americas Forecast by Country
- 12.3 APAC Forecast by Region
- 12.4 Europe Forecast by Country
- 12.5 Middle East & Africa Forecast by Country
- 12.6 Global Telescopic Fishing Rods Forecast by Type
- 12.7 Global Telescopic Fishing Rods Forecast by Application

#### 13 KEY PLAYERS ANALYSIS

- 13.1 Eagle Claw
  - 13.1.1 Eagle Claw Company Information
  - 13.1.2 Eagle Claw Telescopic Fishing Rods Product Portfolios and Specifications
- 13.1.3 Eagle Claw Telescopic Fishing Rods Sales, Revenue, Price and Gross Margin (2019-2024)
  - 13.1.4 Eagle Claw Main Business Overview
  - 13.1.5 Eagle Claw Latest Developments
- 13.2 KastKing
  - 13.2.1 KastKing Company Information
  - 13.2.2 KastKing Telescopic Fishing Rods Product Portfolios and Specifications
- 13.2.3 KastKing Telescopic Fishing Rods Sales, Revenue, Price and Gross Margin (2019-2024)
  - 13.2.4 KastKing Main Business Overview
  - 13.2.5 KastKing Latest Developments
- 13.3 PLUSSINO
  - 13.3.1 PLUSSINO Company Information
  - 13.3.2 PLUSSINO Telescopic Fishing Rods Product Portfolios and Specifications
- 13.3.3 PLUSSINO Telescopic Fishing Rods Sales, Revenue, Price and Gross Margin (2019-2024)
  - 13.3.4 PLUSSINO Main Business Overview
  - 13.3.5 PLUSSINO Latest Developments
- 13.4 Sougayilang
  - 13.4.1 Sougayilang Company Information
  - 13.4.2 Sougavilang Telescopic Fishing Rods Product Portfolios and Specifications
- 13.4.3 Sougayilang Telescopic Fishing Rods Sales, Revenue, Price and Gross Margin (2019-2024)
  - 13.4.4 Sougayilang Main Business Overview
  - 13.4.5 Sougayilang Latest Developments



#### **13.5 GOTURE**

- 13.5.1 GOTURE Company Information
- 13.5.2 GOTURE Telescopic Fishing Rods Product Portfolios and Specifications
- 13.5.3 GOTURE Telescopic Fishing Rods Sales, Revenue, Price and Gross Margin (2019-2024)
  - 13.5.4 GOTURE Main Business Overview
  - 13.5.5 GOTURE Latest Developments

#### 13.6 THKFISH

- 13.6.1 THKFISH Company Information
- 13.6.2 THKFISH Telescopic Fishing Rods Product Portfolios and Specifications
- 13.6.3 THKFISH Telescopic Fishing Rods Sales, Revenue, Price and Gross Margin (2019-2024)
  - 13.6.4 THKFISH Main Business Overview
  - 13.6.5 THKFISH Latest Developments

#### 13.7 Hurricane

- 13.7.1 Hurricane Company Information
- 13.7.2 Hurricane Telescopic Fishing Rods Product Portfolios and Specifications
- 13.7.3 Hurricane Telescopic Fishing Rods Sales, Revenue, Price and Gross Margin (2019-2024)
  - 13.7.4 Hurricane Main Business Overview
  - 13.7.5 Hurricane Latest Developments

#### 13.8 TroutBoy

- 13.8.1 TroutBoy Company Information
- 13.8.2 TroutBoy Telescopic Fishing Rods Product Portfolios and Specifications
- 13.8.3 TroutBoy Telescopic Fishing Rods Sales, Revenue, Price and Gross Margin (2019-2024)
  - 13.8.4 TroutBoy Main Business Overview
  - 13.8.5 TroutBoy Latest Developments

#### 13.9 Runcl

- 13.9.1 Runcl Company Information
- 13.9.2 Runcl Telescopic Fishing Rods Product Portfolios and Specifications
- 13.9.3 Runcl Telescopic Fishing Rods Sales, Revenue, Price and Gross Margin (2019-2024)
  - 13.9.4 Runcl Main Business Overview
  - 13.9.5 Runcl Latest Developments

#### 13.10 Zebco

- 13.10.1 Zebco Company Information
- 13.10.2 Zebco Telescopic Fishing Rods Product Portfolios and Specifications
- 13.10.3 Zebco Telescopic Fishing Rods Sales, Revenue, Price and Gross Margin



#### (2019-2024)

- 13.10.4 Zebco Main Business Overview
- 13.10.5 Zebco Latest Developments
- 13.11 ENKEEO
  - 13.11.1 ENKEEO Company Information
  - 13.11.2 ENKEEO Telescopic Fishing Rods Product Portfolios and Specifications
- 13.11.3 ENKEEO Telescopic Fishing Rods Sales, Revenue, Price and Gross Margin (2019-2024)
  - 13.11.4 ENKEEO Main Business Overview
  - 13.11.5 ENKEEO Latest Developments
- 13.12`
  - 13.12.1 `Company Information
  - 13.12.2 `Telescopic Fishing Rods Product Portfolios and Specifications
- 13.12.3 `Telescopic Fishing Rods Sales, Revenue, Price and Gross Margin (2019-2024)
  - 13.12.4 ` Main Business Overview
  - 13.12.5 Latest Developments

#### 14 RESEARCH FINDINGS AND CONCLUSION



#### **List Of Tables**

#### LIST OF TABLES

- Table 1. Telescopic Fishing Rods Annual Sales CAGR by Geographic Region (2019, 2023 & 2030) & (\$ millions)
- Table 2. Telescopic Fishing Rods Annual Sales CAGR by Country/Region (2019, 2023 & 2030) & (\$ millions)
- Table 3. Major Players of Carbon Fiber
- Table 4. Major Players of Fiberglass
- Table 5. Major Players of Others
- Table 6. Global Telescopic Fishing Rods Sales by Type (2019-2024) & (K Units)
- Table 7. Global Telescopic Fishing Rods Sales Market Share by Type (2019-2024)
- Table 8. Global Telescopic Fishing Rods Revenue by Type (2019-2024) & (\$ million)
- Table 9. Global Telescopic Fishing Rods Revenue Market Share by Type (2019-2024)
- Table 10. Global Telescopic Fishing Rods Sale Price by Type (2019-2024) & (USD/Unit)
- Table 11. Global Telescopic Fishing Rods Sales by Application (2019-2024) & (K Units)
- Table 12. Global Telescopic Fishing Rods Sales Market Share by Application (2019-2024)
- Table 13. Global Telescopic Fishing Rods Revenue by Application (2019-2024)
- Table 14. Global Telescopic Fishing Rods Revenue Market Share by Application (2019-2024)
- Table 15. Global Telescopic Fishing Rods Sale Price by Application (2019-2024) & (USD/Unit)
- Table 16. Global Telescopic Fishing Rods Sales by Company (2019-2024) & (K Units)
- Table 17. Global Telescopic Fishing Rods Sales Market Share by Company (2019-2024)
- Table 18. Global Telescopic Fishing Rods Revenue by Company (2019-2024) (\$ Millions)
- Table 19. Global Telescopic Fishing Rods Revenue Market Share by Company (2019-2024)
- Table 20. Global Telescopic Fishing Rods Sale Price by Company (2019-2024) & (USD/Unit)
- Table 21. Key Manufacturers Telescopic Fishing Rods Producing Area Distribution and Sales Area
- Table 22. Players Telescopic Fishing Rods Products Offered
- Table 23. Telescopic Fishing Rods Concentration Ratio (CR3, CR5 and CR10) & (2019-2024)
- Table 24. New Products and Potential Entrants



- Table 25. Mergers & Acquisitions, Expansion
- Table 26. Global Telescopic Fishing Rods Sales by Geographic Region (2019-2024) & (K Units)
- Table 27. Global Telescopic Fishing Rods Sales Market Share Geographic Region (2019-2024)
- Table 28. Global Telescopic Fishing Rods Revenue by Geographic Region (2019-2024) & (\$ millions)
- Table 29. Global Telescopic Fishing Rods Revenue Market Share by Geographic Region (2019-2024)
- Table 30. Global Telescopic Fishing Rods Sales by Country/Region (2019-2024) & (K Units)
- Table 31. Global Telescopic Fishing Rods Sales Market Share by Country/Region (2019-2024)
- Table 32. Global Telescopic Fishing Rods Revenue by Country/Region (2019-2024) & (\$ millions)
- Table 33. Global Telescopic Fishing Rods Revenue Market Share by Country/Region (2019-2024)
- Table 34. Americas Telescopic Fishing Rods Sales by Country (2019-2024) & (K Units)
- Table 35. Americas Telescopic Fishing Rods Sales Market Share by Country (2019-2024)
- Table 36. Americas Telescopic Fishing Rods Revenue by Country (2019-2024) & (\$ Millions)
- Table 37. Americas Telescopic Fishing Rods Revenue Market Share by Country (2019-2024)
- Table 38. Americas Telescopic Fishing Rods Sales by Type (2019-2024) & (K Units)
- Table 39. Americas Telescopic Fishing Rods Sales by Application (2019-2024) & (K Units)
- Table 40. APAC Telescopic Fishing Rods Sales by Region (2019-2024) & (K Units)
- Table 41. APAC Telescopic Fishing Rods Sales Market Share by Region (2019-2024)
- Table 42. APAC Telescopic Fishing Rods Revenue by Region (2019-2024) & (\$ Millions)
- Table 43. APAC Telescopic Fishing Rods Revenue Market Share by Region (2019-2024)
- Table 44. APAC Telescopic Fishing Rods Sales by Type (2019-2024) & (K Units)
- Table 45. APAC Telescopic Fishing Rods Sales by Application (2019-2024) & (K Units)
- Table 46. Europe Telescopic Fishing Rods Sales by Country (2019-2024) & (K Units)
- Table 47. Europe Telescopic Fishing Rods Sales Market Share by Country (2019-2024)
- Table 48. Europe Telescopic Fishing Rods Revenue by Country (2019-2024) & (\$ Millions)



- Table 49. Europe Telescopic Fishing Rods Revenue Market Share by Country (2019-2024)
- Table 50. Europe Telescopic Fishing Rods Sales by Type (2019-2024) & (K Units)
- Table 51. Europe Telescopic Fishing Rods Sales by Application (2019-2024) & (K Units)
- Table 52. Middle East & Africa Telescopic Fishing Rods Sales by Country (2019-2024) & (K Units)
- Table 53. Middle East & Africa Telescopic Fishing Rods Sales Market Share by Country (2019-2024)
- Table 54. Middle East & Africa Telescopic Fishing Rods Revenue by Country (2019-2024) & (\$ Millions)
- Table 55. Middle East & Africa Telescopic Fishing Rods Revenue Market Share by Country (2019-2024)
- Table 56. Middle East & Africa Telescopic Fishing Rods Sales by Type (2019-2024) & (K Units)
- Table 57. Middle East & Africa Telescopic Fishing Rods Sales by Application (2019-2024) & (K Units)
- Table 58. Key Market Drivers & Growth Opportunities of Telescopic Fishing Rods
- Table 59. Key Market Challenges & Risks of Telescopic Fishing Rods
- Table 60. Key Industry Trends of Telescopic Fishing Rods
- Table 61. Telescopic Fishing Rods Raw Material
- Table 62. Key Suppliers of Raw Materials
- Table 63. Telescopic Fishing Rods Distributors List
- Table 64. Telescopic Fishing Rods Customer List
- Table 65. Global Telescopic Fishing Rods Sales Forecast by Region (2025-2030) & (K Units)
- Table 66. Global Telescopic Fishing Rods Revenue Forecast by Region (2025-2030) & (\$ millions)
- Table 67. Americas Telescopic Fishing Rods Sales Forecast by Country (2025-2030) & (K Units)
- Table 68. Americas Telescopic Fishing Rods Revenue Forecast by Country (2025-2030) & (\$ millions)
- Table 69. APAC Telescopic Fishing Rods Sales Forecast by Region (2025-2030) & (K Units)
- Table 70. APAC Telescopic Fishing Rods Revenue Forecast by Region (2025-2030) & (\$ millions)
- Table 71. Europe Telescopic Fishing Rods Sales Forecast by Country (2025-2030) & (K Units)
- Table 72. Europe Telescopic Fishing Rods Revenue Forecast by Country (2025-2030) & (\$ millions)



Table 73. Middle East & Africa Telescopic Fishing Rods Sales Forecast by Country (2025-2030) & (K Units)

Table 74. Middle East & Africa Telescopic Fishing Rods Revenue Forecast by Country (2025-2030) & (\$ millions)

Table 75. Global Telescopic Fishing Rods Sales Forecast by Type (2025-2030) & (K Units)

Table 76. Global Telescopic Fishing Rods Revenue Forecast by Type (2025-2030) & (\$ Millions)

Table 77. Global Telescopic Fishing Rods Sales Forecast by Application (2025-2030) & (K Units)

Table 78. Global Telescopic Fishing Rods Revenue Forecast by Application (2025-2030) & (\$ Millions)

Table 79. Eagle Claw Basic Information, Telescopic Fishing Rods Manufacturing Base, Sales Area and Its Competitors

Table 80. Eagle Claw Telescopic Fishing Rods Product Portfolios and Specifications

Table 81. Eagle Claw Telescopic Fishing Rods Sales (K Units), Revenue (\$ Million),

Price (USD/Unit) and Gross Margin (2019-2024)

Table 82. Eagle Claw Main Business

Table 83. Eagle Claw Latest Developments

Table 84. KastKing Basic Information, Telescopic Fishing Rods Manufacturing Base,

Sales Area and Its Competitors

Table 85. KastKing Telescopic Fishing Rods Product Portfolios and Specifications

Table 86. KastKing Telescopic Fishing Rods Sales (K Units), Revenue (\$ Million), Price (USD/Unit) and Gross Margin (2019-2024)

Table 87. KastKing Main Business

Table 88. KastKing Latest Developments

Table 89. PLUSSINO Basic Information, Telescopic Fishing Rods Manufacturing Base,

Sales Area and Its Competitors

Table 90. PLUSSINO Telescopic Fishing Rods Product Portfolios and Specifications

Table 91. PLUSSINO Telescopic Fishing Rods Sales (K Units), Revenue (\$ Million),

Price (USD/Unit) and Gross Margin (2019-2024)

Table 92. PLUSSINO Main Business

Table 93. PLUSSINO Latest Developments

Table 94. Sougayilang Basic Information, Telescopic Fishing Rods Manufacturing Base,

Sales Area and Its Competitors

Table 95. Sougayilang Telescopic Fishing Rods Product Portfolios and Specifications

Table 96. Sougavilang Telescopic Fishing Rods Sales (K Units), Revenue (\$ Million),

Price (USD/Unit) and Gross Margin (2019-2024)

Table 97. Sougayilang Main Business



Table 98. Sougayilang Latest Developments

Table 99. GOTURE Basic Information, Telescopic Fishing Rods Manufacturing Base,

Sales Area and Its Competitors

Table 100. GOTURE Telescopic Fishing Rods Product Portfolios and Specifications

Table 101. GOTURE Telescopic Fishing Rods Sales (K Units), Revenue (\$ Million),

Price (USD/Unit) and Gross Margin (2019-2024)

Table 102. GOTURE Main Business

Table 103. GOTURE Latest Developments

Table 104. THKFISH Basic Information, Telescopic Fishing Rods Manufacturing Base,

Sales Area and Its Competitors

Table 105. THKFISH Telescopic Fishing Rods Product Portfolios and Specifications

Table 106. THKFISH Telescopic Fishing Rods Sales (K Units), Revenue (\$ Million),

Price (USD/Unit) and Gross Margin (2019-2024)

Table 107. THKFISH Main Business

Table 108. THKFISH Latest Developments

Table 109. Hurricane Basic Information, Telescopic Fishing Rods Manufacturing Base,

Sales Area and Its Competitors

Table 110. Hurricane Telescopic Fishing Rods Product Portfolios and Specifications

Table 111. Hurricane Telescopic Fishing Rods Sales (K Units), Revenue (\$ Million),

Price (USD/Unit) and Gross Margin (2019-2024)

Table 112. Hurricane Main Business

Table 113. Hurricane Latest Developments

Table 114. TroutBoy Basic Information, Telescopic Fishing Rods Manufacturing Base,

Sales Area and Its Competitors

Table 115. TroutBoy Telescopic Fishing Rods Product Portfolios and Specifications

Table 116. TroutBoy Telescopic Fishing Rods Sales (K Units), Revenue (\$ Million),

Price (USD/Unit) and Gross Margin (2019-2024)

Table 117. TroutBoy Main Business

Table 118. TroutBoy Latest Developments

Table 119. Runcl Basic Information, Telescopic Fishing Rods Manufacturing Base,

Sales Area and Its Competitors

Table 120. Runcl Telescopic Fishing Rods Product Portfolios and Specifications

Table 121. Runcl Telescopic Fishing Rods Sales (K Units), Revenue (\$ Million), Price

(USD/Unit) and Gross Margin (2019-2024)

Table 122. Runcl Main Business

Table 123. Runcl Latest Developments

Table 124. Zebco Basic Information, Telescopic Fishing Rods Manufacturing Base,

Sales Area and Its Competitors

Table 125. Zebco Telescopic Fishing Rods Product Portfolios and Specifications



Table 126. Zebco Telescopic Fishing Rods Sales (K Units), Revenue (\$ Million), Price (USD/Unit) and Gross Margin (2019-2024)

Table 127. Zebco Main Business

Table 128. Zebco Latest Developments

Table 129. ENKEEO Basic Information, Telescopic Fishing Rods Manufacturing Base,

Sales Area and Its Competitors

Table 130. ENKEEO Telescopic Fishing Rods Product Portfolios and Specifications

Table 131. ENKEEO Telescopic Fishing Rods Sales (K Units), Revenue (\$ Million),

Price (USD/Unit) and Gross Margin (2019-2024)

Table 132. ENKEEO Main Business

Table 133. ENKEEO Latest Developments

Table 134. `Basic Information, Telescopic Fishing Rods Manufacturing Base, Sales Area and Its Competitors

Table 135. `Telescopic Fishing Rods Product Portfolios and Specifications

Table 136. `Telescopic Fishing Rods Sales (K Units), Revenue (\$ Million), Price (USD/Unit) and Gross Margin (2019-2024)

Table 137. `Main Business

Table 138. Latest Developments



### **List Of Figures**

#### LIST OF FIGURES

- Figure 1. Picture of Telescopic Fishing Rods
- Figure 2. Telescopic Fishing Rods Report Years Considered
- Figure 3. Research Objectives
- Figure 4. Research Methodology
- Figure 5. Research Process and Data Source
- Figure 6. Global Telescopic Fishing Rods Sales Growth Rate 2019-2030 (K Units)
- Figure 7. Global Telescopic Fishing Rods Revenue Growth Rate 2019-2030 (\$ Millions)
- Figure 8. Telescopic Fishing Rods Sales by Region (2019, 2023 & 2030) & (\$ Millions)
- Figure 9. Product Picture of Carbon Fiber
- Figure 10. Product Picture of Fiberglass
- Figure 11. Product Picture of Others
- Figure 12. Global Telescopic Fishing Rods Sales Market Share by Type in 2023
- Figure 13. Global Telescopic Fishing Rods Revenue Market Share by Type (2019-2024)
- Figure 14. Telescopic Fishing Rods Consumed in Home Use
- Figure 15. Global Telescopic Fishing Rods Market: Home Use (2019-2024) & (K Units)
- Figure 16. Telescopic Fishing Rods Consumed in Business Use
- Figure 17. Global Telescopic Fishing Rods Market: Business Use (2019-2024) & (K Units)
- Figure 18. Global Telescopic Fishing Rods Sales Market Share by Application (2023)
- Figure 19. Global Telescopic Fishing Rods Revenue Market Share by Application in 2023
- Figure 20. Telescopic Fishing Rods Sales Market by Company in 2023 (K Units)
- Figure 21. Global Telescopic Fishing Rods Sales Market Share by Company in 2023
- Figure 22. Telescopic Fishing Rods Revenue Market by Company in 2023 (\$ Million)
- Figure 23. Global Telescopic Fishing Rods Revenue Market Share by Company in 2023
- Figure 24. Global Telescopic Fishing Rods Sales Market Share by Geographic Region (2019-2024)
- Figure 25. Global Telescopic Fishing Rods Revenue Market Share by Geographic Region in 2023
- Figure 26. Americas Telescopic Fishing Rods Sales 2019-2024 (K Units)
- Figure 27. Americas Telescopic Fishing Rods Revenue 2019-2024 (\$ Millions)
- Figure 28. APAC Telescopic Fishing Rods Sales 2019-2024 (K Units)
- Figure 29. APAC Telescopic Fishing Rods Revenue 2019-2024 (\$ Millions)
- Figure 30. Europe Telescopic Fishing Rods Sales 2019-2024 (K Units)
- Figure 31. Europe Telescopic Fishing Rods Revenue 2019-2024 (\$ Millions)



- Figure 32. Middle East & Africa Telescopic Fishing Rods Sales 2019-2024 (K Units)
- Figure 33. Middle East & Africa Telescopic Fishing Rods Revenue 2019-2024 (\$ Millions)
- Figure 34. Americas Telescopic Fishing Rods Sales Market Share by Country in 2023
- Figure 35. Americas Telescopic Fishing Rods Revenue Market Share by Country in 2023
- Figure 36. Americas Telescopic Fishing Rods Sales Market Share by Type (2019-2024)
- Figure 37. Americas Telescopic Fishing Rods Sales Market Share by Application (2019-2024)
- Figure 38. United States Telescopic Fishing Rods Revenue Growth 2019-2024 (\$ Millions)
- Figure 39. Canada Telescopic Fishing Rods Revenue Growth 2019-2024 (\$ Millions)
- Figure 40. Mexico Telescopic Fishing Rods Revenue Growth 2019-2024 (\$ Millions)
- Figure 41. Brazil Telescopic Fishing Rods Revenue Growth 2019-2024 (\$ Millions)
- Figure 42. APAC Telescopic Fishing Rods Sales Market Share by Region in 2023
- Figure 43. APAC Telescopic Fishing Rods Revenue Market Share by Regions in 2023
- Figure 44. APAC Telescopic Fishing Rods Sales Market Share by Type (2019-2024)
- Figure 45. APAC Telescopic Fishing Rods Sales Market Share by Application (2019-2024)
- Figure 46. China Telescopic Fishing Rods Revenue Growth 2019-2024 (\$ Millions)
- Figure 47. Japan Telescopic Fishing Rods Revenue Growth 2019-2024 (\$ Millions)
- Figure 48. South Korea Telescopic Fishing Rods Revenue Growth 2019-2024 (\$ Millions)
- Figure 49. Southeast Asia Telescopic Fishing Rods Revenue Growth 2019-2024 (\$ Millions)
- Figure 50. India Telescopic Fishing Rods Revenue Growth 2019-2024 (\$ Millions)
- Figure 51. Australia Telescopic Fishing Rods Revenue Growth 2019-2024 (\$ Millions)
- Figure 52. China Taiwan Telescopic Fishing Rods Revenue Growth 2019-2024 (\$ Millions)
- Figure 53. Europe Telescopic Fishing Rods Sales Market Share by Country in 2023
- Figure 54. Europe Telescopic Fishing Rods Revenue Market Share by Country in 2023
- Figure 55. Europe Telescopic Fishing Rods Sales Market Share by Type (2019-2024)
- Figure 56. Europe Telescopic Fishing Rods Sales Market Share by Application (2019-2024)
- Figure 57. Germany Telescopic Fishing Rods Revenue Growth 2019-2024 (\$ Millions)
- Figure 58. France Telescopic Fishing Rods Revenue Growth 2019-2024 (\$ Millions)
- Figure 59. UK Telescopic Fishing Rods Revenue Growth 2019-2024 (\$ Millions)
- Figure 60. Italy Telescopic Fishing Rods Revenue Growth 2019-2024 (\$ Millions)
- Figure 61. Russia Telescopic Fishing Rods Revenue Growth 2019-2024 (\$ Millions)



Figure 62. Middle East & Africa Telescopic Fishing Rods Sales Market Share by Country in 2023

Figure 63. Middle East & Africa Telescopic Fishing Rods Revenue Market Share by Country in 2023

Figure 64. Middle East & Africa Telescopic Fishing Rods Sales Market Share by Type (2019-2024)

Figure 65. Middle East & Africa Telescopic Fishing Rods Sales Market Share by Application (2019-2024)

Figure 66. Egypt Telescopic Fishing Rods Revenue Growth 2019-2024 (\$ Millions)

Figure 67. South Africa Telescopic Fishing Rods Revenue Growth 2019-2024 (\$ Millions)

Figure 68. Israel Telescopic Fishing Rods Revenue Growth 2019-2024 (\$ Millions)

Figure 69. Turkey Telescopic Fishing Rods Revenue Growth 2019-2024 (\$ Millions)

Figure 70. GCC Country Telescopic Fishing Rods Revenue Growth 2019-2024 (\$ Millions)

Figure 71. Manufacturing Cost Structure Analysis of Telescopic Fishing Rods in 2023

Figure 72. Manufacturing Process Analysis of Telescopic Fishing Rods

Figure 73. Industry Chain Structure of Telescopic Fishing Rods

Figure 74. Channels of Distribution

Figure 75. Global Telescopic Fishing Rods Sales Market Forecast by Region (2025-2030)

Figure 76. Global Telescopic Fishing Rods Revenue Market Share Forecast by Region (2025-2030)

Figure 77. Global Telescopic Fishing Rods Sales Market Share Forecast by Type (2025-2030)

Figure 78. Global Telescopic Fishing Rods Revenue Market Share Forecast by Type (2025-2030)

Figure 79. Global Telescopic Fishing Rods Sales Market Share Forecast by Application (2025-2030)

Figure 80. Global Telescopic Fishing Rods Revenue Market Share Forecast by Application (2025-2030)



### I would like to order

Product name: Global Telescopic Fishing Rods Market Growth 2024-2030

Product link: https://marketpublishers.com/r/GEA63D77A1A0EN.html

Price: US\$ 3,660.00 (Single User License / Electronic Delivery)

If you want to order Corporate License or Hard Copy, please, contact our Customer

Service:

info@marketpublishers.com

## **Payment**

To pay by Credit Card (Visa, MasterCard, American Express, PayPal), please, click button on product page <a href="https://marketpublishers.com/r/GEA63D77A1A0EN.html">https://marketpublishers.com/r/GEA63D77A1A0EN.html</a>