

Global Tappet Market Growth 2024-2030

https://marketpublishers.com/r/GCE1B7C4AAD7EN.html

Date: March 2024

Pages: 117

Price: US\$ 3,660.00 (Single User License)

ID: GCE1B7C4AAD7EN

Abstracts

The report requires updating with new data and is sent in 48 hours after order is placed.

According to our LPI (LP Information) latest study, the global Tappet market size was valued at US\$ 6281.2 million in 2023. With growing demand in downstream market, the Tappet is forecast to a readjusted size of US\$ 7632.7 million by 2030 with a CAGR of 2.8% during review period.

The research report highlights the growth potential of the global Tappet market. Tappet are expected to show stable growth in the future market. However, product differentiation, reducing costs, and supply chain optimization remain crucial for the widespread adoption of Tappet. Market players need to invest in research and development, forge strategic partnerships, and align their offerings with evolving consumer preferences to capitalize on the immense opportunities presented by the Tappet market.

A tappet is a projection that imparts a linear motion to some other component within a mechanism.

The increase in passenger vehicles production is the dominant factor driven the growth of tappet market.

Key Features:

The report on Tappet market reflects various aspects and provide valuable insights into the industry.

Market Size and Growth: The research report provide an overview of the current size and growth of the Tappet market. It may include historical data, market segmentation by



Type (e.g., Flat Tappet, Roller Tappet), and regional breakdowns.

Market Drivers and Challenges: The report can identify and analyse the factors driving the growth of the Tappet market, such as government regulations, environmental concerns, technological advancements, and changing consumer preferences. It can also highlight the challenges faced by the industry, including infrastructure limitations, range anxiety, and high upfront costs.

Competitive Landscape: The research report provides analysis of the competitive landscape within the Tappet market. It includes profiles of key players, their market share, strategies, and product offerings. The report can also highlight emerging players and their potential impact on the market.

Technological Developments: The research report can delve into the latest technological developments in the Tappet industry. This include advancements in Tappet technology, Tappet new entrants, Tappet new investment, and other innovations that are shaping the future of Tappet.

Downstream Procumbent Preference: The report can shed light on customer procumbent behaviour and adoption trends in the Tappet market. It includes factors influencing customer ' purchasing decisions, preferences for Tappet product.

Government Policies and Incentives: The research report analyse the impact of government policies and incentives on the Tappet market. This may include an assessment of regulatory frameworks, subsidies, tax incentives, and other measures aimed at promoting Tappet market. The report also evaluates the effectiveness of these policies in driving market growth.

Environmental Impact and Sustainability: The research report assess the environmental impact and sustainability aspects of the Tappet market.

Market Forecasts and Future Outlook: Based on the analysis conducted, the research report provide market forecasts and outlook for the Tappet industry. This includes projections of market size, growth rates, regional trends, and predictions on technological advancements and policy developments.

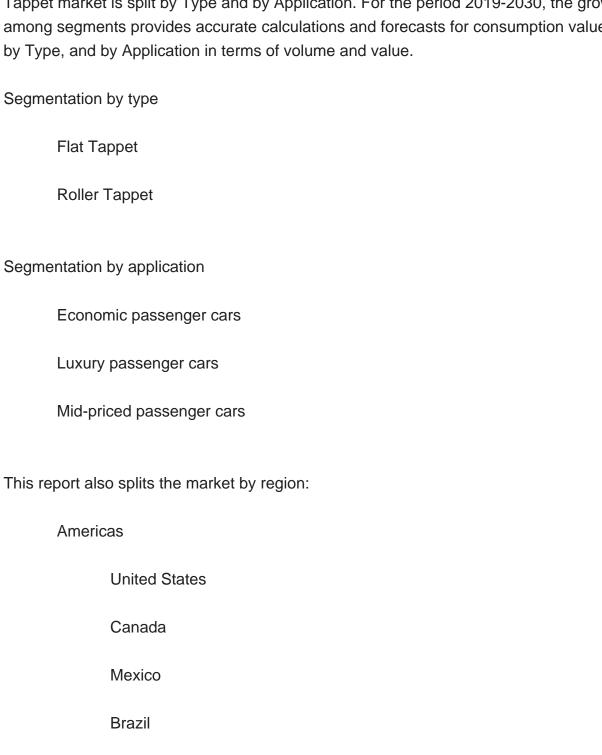
Recommendations and Opportunities: The report conclude with recommendations for industry stakeholders, policymakers, and investors. It highlights potential opportunities for market players to capitalize on emerging trends, overcome challenges, and



contribute to the growth and development of the Tappet market.

Market Segmentation:

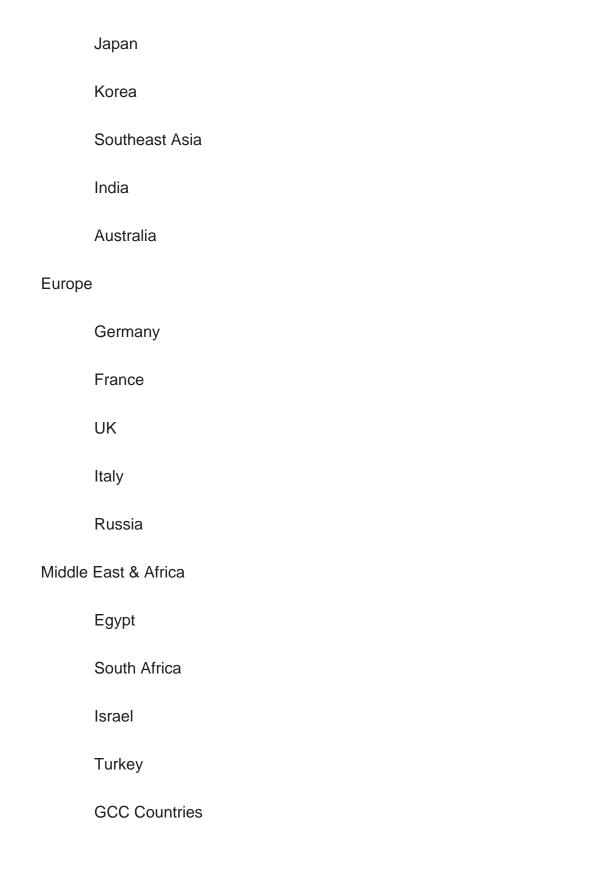
Tappet market is split by Type and by Application. For the period 2019-2030, the growth among segments provides accurate calculations and forecasts for consumption value



China

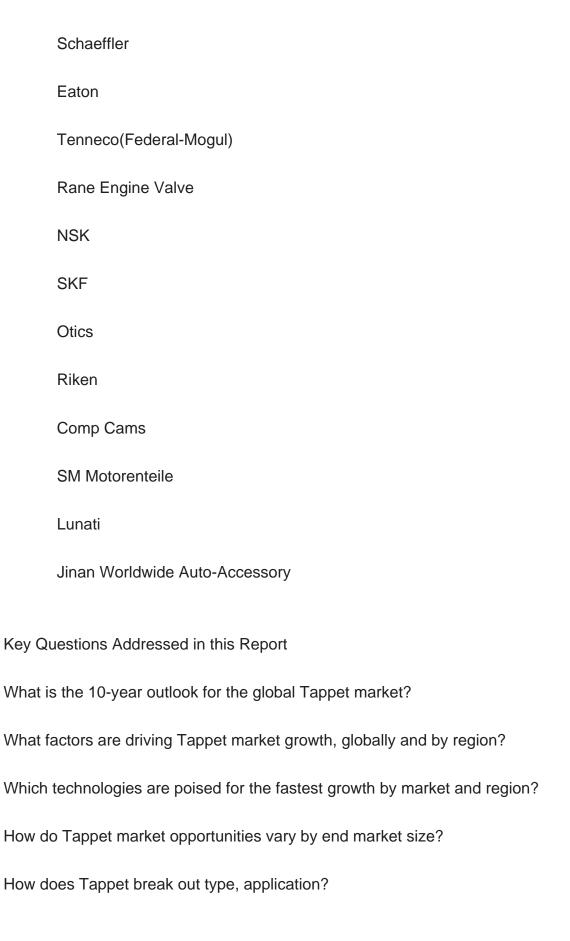
APAC





The below companies that are profiled have been selected based on inputs gathered from primary experts and analyzing the company's coverage, product portfolio, its market penetration.







Contents

1 SCOPE OF THE REPORT

- 1.1 Market Introduction
- 1.2 Years Considered
- 1.3 Research Objectives
- 1.4 Market Research Methodology
- 1.5 Research Process and Data Source
- 1.6 Economic Indicators
- 1.7 Currency Considered
- 1.8 Market Estimation Caveats

2 EXECUTIVE SUMMARY

- 2.1 World Market Overview
 - 2.1.1 Global Tappet Annual Sales 2019-2030
- 2.1.2 World Current & Future Analysis for Tappet by Geographic Region, 2019, 2023 & 2030
- 2.1.3 World Current & Future Analysis for Tappet by Country/Region, 2019, 2023 & 2030
- 2.2 Tappet Segment by Type
 - 2.2.1 Flat Tappet
 - 2.2.2 Roller Tappet
- 2.3 Tappet Sales by Type
 - 2.3.1 Global Tappet Sales Market Share by Type (2019-2024)
 - 2.3.2 Global Tappet Revenue and Market Share by Type (2019-2024)
 - 2.3.3 Global Tappet Sale Price by Type (2019-2024)
- 2.4 Tappet Segment by Application
 - 2.4.1 Economic passenger cars
 - 2.4.2 Luxury passenger cars
 - 2.4.3 Mid-priced passenger cars
- 2.5 Tappet Sales by Application
 - 2.5.1 Global Tappet Sale Market Share by Application (2019-2024)
 - 2.5.2 Global Tappet Revenue and Market Share by Application (2019-2024)
 - 2.5.3 Global Tappet Sale Price by Application (2019-2024)

3 GLOBAL TAPPET BY COMPANY



- 3.1 Global Tappet Breakdown Data by Company
 - 3.1.1 Global Tappet Annual Sales by Company (2019-2024)
 - 3.1.2 Global Tappet Sales Market Share by Company (2019-2024)
- 3.2 Global Tappet Annual Revenue by Company (2019-2024)
 - 3.2.1 Global Tappet Revenue by Company (2019-2024)
 - 3.2.2 Global Tappet Revenue Market Share by Company (2019-2024)
- 3.3 Global Tappet Sale Price by Company
- 3.4 Key Manufacturers Tappet Producing Area Distribution, Sales Area, Product Type
 - 3.4.1 Key Manufacturers Tappet Product Location Distribution
 - 3.4.2 Players Tappet Products Offered
- 3.5 Market Concentration Rate Analysis
 - 3.5.1 Competition Landscape Analysis
 - 3.5.2 Concentration Ratio (CR3, CR5 and CR10) & (2019-2024)
- 3.6 New Products and Potential Entrants
- 3.7 Mergers & Acquisitions, Expansion

4 WORLD HISTORIC REVIEW FOR TAPPET BY GEOGRAPHIC REGION

- 4.1 World Historic Tappet Market Size by Geographic Region (2019-2024)
 - 4.1.1 Global Tappet Annual Sales by Geographic Region (2019-2024)
 - 4.1.2 Global Tappet Annual Revenue by Geographic Region (2019-2024)
- 4.2 World Historic Tappet Market Size by Country/Region (2019-2024)
 - 4.2.1 Global Tappet Annual Sales by Country/Region (2019-2024)
- 4.2.2 Global Tappet Annual Revenue by Country/Region (2019-2024)
- 4.3 Americas Tappet Sales Growth
- 4.4 APAC Tappet Sales Growth
- 4.5 Europe Tappet Sales Growth
- 4.6 Middle East & Africa Tappet Sales Growth

5 AMERICAS

- 5.1 Americas Tappet Sales by Country
 - 5.1.1 Americas Tappet Sales by Country (2019-2024)
 - 5.1.2 Americas Tappet Revenue by Country (2019-2024)
- 5.2 Americas Tappet Sales by Type
- 5.3 Americas Tappet Sales by Application
- 5.4 United States
- 5.5 Canada
- 5.6 Mexico



5.7 Brazil

6 APAC

- 6.1 APAC Tappet Sales by Region
 - 6.1.1 APAC Tappet Sales by Region (2019-2024)
 - 6.1.2 APAC Tappet Revenue by Region (2019-2024)
- 6.2 APAC Tappet Sales by Type
- 6.3 APAC Tappet Sales by Application
- 6.4 China
- 6.5 Japan
- 6.6 South Korea
- 6.7 Southeast Asia
- 6.8 India
- 6.9 Australia
- 6.10 China Taiwan

7 EUROPE

- 7.1 Europe Tappet by Country
 - 7.1.1 Europe Tappet Sales by Country (2019-2024)
 - 7.1.2 Europe Tappet Revenue by Country (2019-2024)
- 7.2 Europe Tappet Sales by Type
- 7.3 Europe Tappet Sales by Application
- 7.4 Germany
- 7.5 France
- 7.6 UK
- 7.7 Italy
- 7.8 Russia

8 MIDDLE EAST & AFRICA

- 8.1 Middle East & Africa Tappet by Country
 - 8.1.1 Middle East & Africa Tappet Sales by Country (2019-2024)
 - 8.1.2 Middle East & Africa Tappet Revenue by Country (2019-2024)
- 8.2 Middle East & Africa Tappet Sales by Type
- 8.3 Middle East & Africa Tappet Sales by Application
- 8.4 Egypt
- 8.5 South Africa



- 8.6 Israel
- 8.7 Turkey
- 8.8 GCC Countries

9 MARKET DRIVERS, CHALLENGES AND TRENDS

- 9.1 Market Drivers & Growth Opportunities
- 9.2 Market Challenges & Risks
- 9.3 Industry Trends

10 MANUFACTURING COST STRUCTURE ANALYSIS

- 10.1 Raw Material and Suppliers
- 10.2 Manufacturing Cost Structure Analysis of Tappet
- 10.3 Manufacturing Process Analysis of Tappet
- 10.4 Industry Chain Structure of Tappet

11 MARKETING, DISTRIBUTORS AND CUSTOMER

- 11.1 Sales Channel
 - 11.1.1 Direct Channels
 - 11.1.2 Indirect Channels
- 11.2 Tappet Distributors
- 11.3 Tappet Customer

12 WORLD FORECAST REVIEW FOR TAPPET BY GEOGRAPHIC REGION

- 12.1 Global Tappet Market Size Forecast by Region
 - 12.1.1 Global Tappet Forecast by Region (2025-2030)
 - 12.1.2 Global Tappet Annual Revenue Forecast by Region (2025-2030)
- 12.2 Americas Forecast by Country
- 12.3 APAC Forecast by Region
- 12.4 Europe Forecast by Country
- 12.5 Middle East & Africa Forecast by Country
- 12.6 Global Tappet Forecast by Type
- 12.7 Global Tappet Forecast by Application

13 KEY PLAYERS ANALYSIS



- 13.1 Schaeffler
 - 13.1.1 Schaeffler Company Information
 - 13.1.2 Schaeffler Tappet Product Portfolios and Specifications
 - 13.1.3 Schaeffler Tappet Sales, Revenue, Price and Gross Margin (2019-2024)
 - 13.1.4 Schaeffler Main Business Overview
 - 13.1.5 Schaeffler Latest Developments
- 13.2 Eaton
 - 13.2.1 Eaton Company Information
 - 13.2.2 Eaton Tappet Product Portfolios and Specifications
 - 13.2.3 Eaton Tappet Sales, Revenue, Price and Gross Margin (2019-2024)
 - 13.2.4 Eaton Main Business Overview
- 13.2.5 Eaton Latest Developments
- 13.3 Tenneco(Federal-Mogul)
 - 13.3.1 Tenneco(Federal-Mogul) Company Information
 - 13.3.2 Tenneco(Federal-Mogul) Tappet Product Portfolios and Specifications
- 13.3.3 Tenneco(Federal-Mogul) Tappet Sales, Revenue, Price and Gross Margin (2019-2024)
 - 13.3.4 Tenneco(Federal-Mogul) Main Business Overview
 - 13.3.5 Tenneco(Federal-Mogul) Latest Developments
- 13.4 Rane Engine Valve
 - 13.4.1 Rane Engine Valve Company Information
 - 13.4.2 Rane Engine Valve Tappet Product Portfolios and Specifications
- 13.4.3 Rane Engine Valve Tappet Sales, Revenue, Price and Gross Margin (2019-2024)
 - 13.4.4 Rane Engine Valve Main Business Overview
 - 13.4.5 Rane Engine Valve Latest Developments
- 13.5 NSK
 - 13.5.1 NSK Company Information
 - 13.5.2 NSK Tappet Product Portfolios and Specifications
 - 13.5.3 NSK Tappet Sales, Revenue, Price and Gross Margin (2019-2024)
 - 13.5.4 NSK Main Business Overview
 - 13.5.5 NSK Latest Developments
- 13.6 SKF
 - 13.6.1 SKF Company Information
 - 13.6.2 SKF Tappet Product Portfolios and Specifications
 - 13.6.3 SKF Tappet Sales, Revenue, Price and Gross Margin (2019-2024)
 - 13.6.4 SKF Main Business Overview
 - 13.6.5 SKF Latest Developments
- 13.7 Otics



- 13.7.1 Otics Company Information
- 13.7.2 Otics Tappet Product Portfolios and Specifications
- 13.7.3 Otics Tappet Sales, Revenue, Price and Gross Margin (2019-2024)
- 13.7.4 Otics Main Business Overview
- 13.7.5 Otics Latest Developments
- 13.8 Riken
 - 13.8.1 Riken Company Information
 - 13.8.2 Riken Tappet Product Portfolios and Specifications
 - 13.8.3 Riken Tappet Sales, Revenue, Price and Gross Margin (2019-2024)
 - 13.8.4 Riken Main Business Overview
 - 13.8.5 Riken Latest Developments
- 13.9 Comp Cams
 - 13.9.1 Comp Cams Company Information
 - 13.9.2 Comp Cams Tappet Product Portfolios and Specifications
 - 13.9.3 Comp Cams Tappet Sales, Revenue, Price and Gross Margin (2019-2024)
 - 13.9.4 Comp Cams Main Business Overview
- 13.9.5 Comp Cams Latest Developments
- 13.10 SM Motorenteile
 - 13.10.1 SM Motorenteile Company Information
 - 13.10.2 SM Motorenteile Tappet Product Portfolios and Specifications
 - 13.10.3 SM Motorenteile Tappet Sales, Revenue, Price and Gross Margin (2019-2024)
 - 13.10.4 SM Motorenteile Main Business Overview
 - 13.10.5 SM Motorenteile Latest Developments
- 13.11 Lunati
 - 13.11.1 Lunati Company Information
 - 13.11.2 Lunati Tappet Product Portfolios and Specifications
 - 13.11.3 Lunati Tappet Sales, Revenue, Price and Gross Margin (2019-2024)
 - 13.11.4 Lunati Main Business Overview
 - 13.11.5 Lunati Latest Developments
- 13.12 Jinan Worldwide Auto-Accessory
 - 13.12.1 Jinan Worldwide Auto-Accessory Company Information
 - 13.12.2 Jinan Worldwide Auto-Accessory Tappet Product Portfolios and Specifications
- 13.12.3 Jinan Worldwide Auto-Accessory Tappet Sales, Revenue, Price and Gross Margin (2019-2024)
 - 13.12.4 Jinan Worldwide Auto-Accessory Main Business Overview
 - 13.12.5 Jinan Worldwide Auto-Accessory Latest Developments

14 RESEARCH FINDINGS AND CONCLUSION







List Of Tables

LIST OF TABLES

- Table 1. Tappet Annual Sales CAGR by Geographic Region (2019, 2023 & 2030) & (\$ millions)
- Table 2. Tappet Annual Sales CAGR by Country/Region (2019, 2023 & 2030) & (\$ millions)
- Table 3. Major Players of Flat Tappet
- Table 4. Major Players of Roller Tappet
- Table 5. Global Tappet Sales by Type (2019-2024) & (K Units)
- Table 6. Global Tappet Sales Market Share by Type (2019-2024)
- Table 7. Global Tappet Revenue by Type (2019-2024) & (\$ million)
- Table 8. Global Tappet Revenue Market Share by Type (2019-2024)
- Table 9. Global Tappet Sale Price by Type (2019-2024) & (USD/Unit)
- Table 10. Global Tappet Sales by Application (2019-2024) & (K Units)
- Table 11. Global Tappet Sales Market Share by Application (2019-2024)
- Table 12. Global Tappet Revenue by Application (2019-2024)
- Table 13. Global Tappet Revenue Market Share by Application (2019-2024)
- Table 14. Global Tappet Sale Price by Application (2019-2024) & (USD/Unit)
- Table 15. Global Tappet Sales by Company (2019-2024) & (K Units)
- Table 16. Global Tappet Sales Market Share by Company (2019-2024)
- Table 17. Global Tappet Revenue by Company (2019-2024) (\$ Millions)
- Table 18. Global Tappet Revenue Market Share by Company (2019-2024)
- Table 19. Global Tappet Sale Price by Company (2019-2024) & (USD/Unit)
- Table 20. Key Manufacturers Tappet Producing Area Distribution and Sales Area
- Table 21. Players Tappet Products Offered
- Table 22. Tappet Concentration Ratio (CR3, CR5 and CR10) & (2019-2024)
- Table 23. New Products and Potential Entrants
- Table 24. Mergers & Acquisitions, Expansion
- Table 25. Global Tappet Sales by Geographic Region (2019-2024) & (K Units)
- Table 26. Global Tappet Sales Market Share Geographic Region (2019-2024)
- Table 27. Global Tappet Revenue by Geographic Region (2019-2024) & (\$ millions)
- Table 28. Global Tappet Revenue Market Share by Geographic Region (2019-2024)
- Table 29. Global Tappet Sales by Country/Region (2019-2024) & (K Units)
- Table 30. Global Tappet Sales Market Share by Country/Region (2019-2024)
- Table 31. Global Tappet Revenue by Country/Region (2019-2024) & (\$ millions)
- Table 32. Global Tappet Revenue Market Share by Country/Region (2019-2024)
- Table 33. Americas Tappet Sales by Country (2019-2024) & (K Units)



- Table 34. Americas Tappet Sales Market Share by Country (2019-2024)
- Table 35. Americas Tappet Revenue by Country (2019-2024) & (\$ Millions)
- Table 36. Americas Tappet Revenue Market Share by Country (2019-2024)
- Table 37. Americas Tappet Sales by Type (2019-2024) & (K Units)
- Table 38. Americas Tappet Sales by Application (2019-2024) & (K Units)
- Table 39. APAC Tappet Sales by Region (2019-2024) & (K Units)
- Table 40. APAC Tappet Sales Market Share by Region (2019-2024)
- Table 41. APAC Tappet Revenue by Region (2019-2024) & (\$ Millions)
- Table 42. APAC Tappet Revenue Market Share by Region (2019-2024)
- Table 43. APAC Tappet Sales by Type (2019-2024) & (K Units)
- Table 44. APAC Tappet Sales by Application (2019-2024) & (K Units)
- Table 45. Europe Tappet Sales by Country (2019-2024) & (K Units)
- Table 46. Europe Tappet Sales Market Share by Country (2019-2024)
- Table 47. Europe Tappet Revenue by Country (2019-2024) & (\$ Millions)
- Table 48. Europe Tappet Revenue Market Share by Country (2019-2024)
- Table 49. Europe Tappet Sales by Type (2019-2024) & (K Units)
- Table 50. Europe Tappet Sales by Application (2019-2024) & (K Units)
- Table 51. Middle East & Africa Tappet Sales by Country (2019-2024) & (K Units)
- Table 52. Middle East & Africa Tappet Sales Market Share by Country (2019-2024)
- Table 53. Middle East & Africa Tappet Revenue by Country (2019-2024) & (\$ Millions)
- Table 54. Middle East & Africa Tappet Revenue Market Share by Country (2019-2024)
- Table 55. Middle East & Africa Tappet Sales by Type (2019-2024) & (K Units)
- Table 56. Middle East & Africa Tappet Sales by Application (2019-2024) & (K Units)
- Table 57. Key Market Drivers & Growth Opportunities of Tappet
- Table 58. Key Market Challenges & Risks of Tappet
- Table 59. Key Industry Trends of Tappet
- Table 60. Tappet Raw Material
- Table 61. Key Suppliers of Raw Materials
- Table 62. Tappet Distributors List
- Table 63. Tappet Customer List
- Table 64. Global Tappet Sales Forecast by Region (2025-2030) & (K Units)
- Table 65. Global Tappet Revenue Forecast by Region (2025-2030) & (\$ millions)
- Table 66. Americas Tappet Sales Forecast by Country (2025-2030) & (K Units)
- Table 67. Americas Tappet Revenue Forecast by Country (2025-2030) & (\$ millions)
- Table 68. APAC Tappet Sales Forecast by Region (2025-2030) & (K Units)
- Table 69. APAC Tappet Revenue Forecast by Region (2025-2030) & (\$ millions)
- Table 70. Europe Tappet Sales Forecast by Country (2025-2030) & (K Units)
- Table 71. Europe Tappet Revenue Forecast by Country (2025-2030) & (\$ millions)
- Table 72. Middle East & Africa Tappet Sales Forecast by Country (2025-2030) & (K



Units)

- Table 73. Middle East & Africa Tappet Revenue Forecast by Country (2025-2030) & (\$ millions)
- Table 74. Global Tappet Sales Forecast by Type (2025-2030) & (K Units)
- Table 75. Global Tappet Revenue Forecast by Type (2025-2030) & (\$ Millions)
- Table 76. Global Tappet Sales Forecast by Application (2025-2030) & (K Units)
- Table 77. Global Tappet Revenue Forecast by Application (2025-2030) & (\$ Millions)
- Table 78. Schaeffler Basic Information, Tappet Manufacturing Base, Sales Area and Its Competitors
- Table 79. Schaeffler Tappet Product Portfolios and Specifications
- Table 80. Schaeffler Tappet Sales (K Units), Revenue (\$ Million), Price (USD/Unit) and Gross Margin (2019-2024)
- Table 81. Schaeffler Main Business
- Table 82. Schaeffler Latest Developments
- Table 83. Eaton Basic Information, Tappet Manufacturing Base, Sales Area and Its Competitors
- Table 84. Eaton Tappet Product Portfolios and Specifications
- Table 85. Eaton Tappet Sales (K Units), Revenue (\$ Million), Price (USD/Unit) and Gross Margin (2019-2024)
- Table 86. Eaton Main Business
- Table 87. Eaton Latest Developments
- Table 88. Tenneco(Federal-Mogul) Basic Information, Tappet Manufacturing Base,
- Sales Area and Its Competitors
- Table 89. Tenneco(Federal-Mogul) Tappet Product Portfolios and Specifications
- Table 90. Tenneco(Federal-Mogul) Tappet Sales (K Units), Revenue (\$ Million), Price (USD/Unit) and Gross Margin (2019-2024)
- Table 91. Tenneco(Federal-Mogul) Main Business
- Table 92. Tenneco(Federal-Mogul) Latest Developments
- Table 93. Rane Engine Valve Basic Information, Tappet Manufacturing Base, Sales Area and Its Competitors
- Table 94. Rane Engine Valve Tappet Product Portfolios and Specifications
- Table 95. Rane Engine Valve Tappet Sales (K Units), Revenue (\$ Million), Price (USD/Unit) and Gross Margin (2019-2024)
- Table 96. Rane Engine Valve Main Business
- Table 97. Rane Engine Valve Latest Developments
- Table 98. NSK Basic Information, Tappet Manufacturing Base, Sales Area and Its Competitors
- Table 99. NSK Tappet Product Portfolios and Specifications
- Table 100. NSK Tappet Sales (K Units), Revenue (\$ Million), Price (USD/Unit) and



Gross Margin (2019-2024)

Table 101. NSK Main Business

Table 102. NSK Latest Developments

Table 103. SKF Basic Information, Tappet Manufacturing Base, Sales Area and Its Competitors

Table 104. SKF Tappet Product Portfolios and Specifications

Table 105. SKF Tappet Sales (K Units), Revenue (\$ Million), Price (USD/Unit) and Gross Margin (2019-2024)

Table 106. SKF Main Business

Table 107. SKF Latest Developments

Table 108. Otics Basic Information, Tappet Manufacturing Base, Sales Area and Its Competitors

Table 109. Otics Tappet Product Portfolios and Specifications

Table 110. Otics Tappet Sales (K Units), Revenue (\$ Million), Price (USD/Unit) and Gross Margin (2019-2024)

Table 111. Otics Main Business

Table 112. Otics Latest Developments

Table 113. Riken Basic Information, Tappet Manufacturing Base, Sales Area and Its Competitors

Table 114. Riken Tappet Product Portfolios and Specifications

Table 115. Riken Tappet Sales (K Units), Revenue (\$ Million), Price (USD/Unit) and Gross Margin (2019-2024)

Table 116. Riken Main Business

Table 117. Riken Latest Developments

Table 118. Comp Cams Basic Information, Tappet Manufacturing Base, Sales Area and Its Competitors

Table 119. Comp Cams Tappet Product Portfolios and Specifications

Table 120. Comp Cams Tappet Sales (K Units), Revenue (\$ Million), Price (USD/Unit) and Gross Margin (2019-2024)

Table 121. Comp Cams Main Business

Table 122. Comp Cams Latest Developments

Table 123. SM Motorenteile Basic Information, Tappet Manufacturing Base, Sales Area and Its Competitors

Table 124. SM Motorenteile Tappet Product Portfolios and Specifications

Table 125. SM Motorenteile Tappet Sales (K Units), Revenue (\$ Million), Price

(USD/Unit) and Gross Margin (2019-2024)

Table 126. SM Motorenteile Main Business

Table 127. SM Motorenteile Latest Developments

Table 128. Lunati Basic Information, Tappet Manufacturing Base, Sales Area and Its



Competitors

Table 129. Lunati Tappet Product Portfolios and Specifications

Table 130. Lunati Tappet Sales (K Units), Revenue (\$ Million), Price (USD/Unit) and Gross Margin (2019-2024)

Table 131. Lunati Main Business

Table 132. Lunati Latest Developments

Table 133. Jinan Worldwide Auto-Accessory Basic Information, Tappet Manufacturing

Base, Sales Area and Its Competitors

Table 134. Jinan Worldwide Auto-Accessory Tappet Product Portfolios and Specifications

Table 135. Jinan Worldwide Auto-Accessory Tappet Sales (K Units), Revenue (\$

Million), Price (USD/Unit) and Gross Margin (2019-2024)

Table 136. Jinan Worldwide Auto-Accessory Main Business

Table 137. Jinan Worldwide Auto-Accessory Latest Developments



List Of Figures

LIST OF FIGURES

- Figure 1. Picture of Tappet
- Figure 2. Tappet Report Years Considered
- Figure 3. Research Objectives
- Figure 4. Research Methodology
- Figure 5. Research Process and Data Source
- Figure 6. Global Tappet Sales Growth Rate 2019-2030 (K Units)
- Figure 7. Global Tappet Revenue Growth Rate 2019-2030 (\$ Millions)
- Figure 8. Tappet Sales by Region (2019, 2023 & 2030) & (\$ Millions)
- Figure 9. Product Picture of Flat Tappet
- Figure 10. Product Picture of Roller Tappet
- Figure 11. Global Tappet Sales Market Share by Type in 2023
- Figure 12. Global Tappet Revenue Market Share by Type (2019-2024)
- Figure 13. Tappet Consumed in Economic passenger cars
- Figure 14. Global Tappet Market: Economic passenger cars (2019-2024) & (K Units)
- Figure 15. Tappet Consumed in Luxury passenger cars
- Figure 16. Global Tappet Market: Luxury passenger cars (2019-2024) & (K Units)
- Figure 17. Tappet Consumed in Mid-priced passenger cars
- Figure 18. Global Tappet Market: Mid-priced passenger cars (2019-2024) & (K Units)
- Figure 19. Global Tappet Sales Market Share by Application (2023)
- Figure 20. Global Tappet Revenue Market Share by Application in 2023
- Figure 21. Tappet Sales Market by Company in 2023 (K Units)
- Figure 22. Global Tappet Sales Market Share by Company in 2023
- Figure 23. Tappet Revenue Market by Company in 2023 (\$ Million)
- Figure 24. Global Tappet Revenue Market Share by Company in 2023
- Figure 25. Global Tappet Sales Market Share by Geographic Region (2019-2024)
- Figure 26. Global Tappet Revenue Market Share by Geographic Region in 2023
- Figure 27. Americas Tappet Sales 2019-2024 (K Units)
- Figure 28. Americas Tappet Revenue 2019-2024 (\$ Millions)
- Figure 29. APAC Tappet Sales 2019-2024 (K Units)
- Figure 30. APAC Tappet Revenue 2019-2024 (\$ Millions)
- Figure 31. Europe Tappet Sales 2019-2024 (K Units)
- Figure 32. Europe Tappet Revenue 2019-2024 (\$ Millions)
- Figure 33. Middle East & Africa Tappet Sales 2019-2024 (K Units)
- Figure 34. Middle East & Africa Tappet Revenue 2019-2024 (\$ Millions)
- Figure 35. Americas Tappet Sales Market Share by Country in 2023



- Figure 36. Americas Tappet Revenue Market Share by Country in 2023
- Figure 37. Americas Tappet Sales Market Share by Type (2019-2024)
- Figure 38. Americas Tappet Sales Market Share by Application (2019-2024)
- Figure 39. United States Tappet Revenue Growth 2019-2024 (\$ Millions)
- Figure 40. Canada Tappet Revenue Growth 2019-2024 (\$ Millions)
- Figure 41. Mexico Tappet Revenue Growth 2019-2024 (\$ Millions)
- Figure 42. Brazil Tappet Revenue Growth 2019-2024 (\$ Millions)
- Figure 43. APAC Tappet Sales Market Share by Region in 2023
- Figure 44. APAC Tappet Revenue Market Share by Regions in 2023
- Figure 45. APAC Tappet Sales Market Share by Type (2019-2024)
- Figure 46. APAC Tappet Sales Market Share by Application (2019-2024)
- Figure 47. China Tappet Revenue Growth 2019-2024 (\$ Millions)
- Figure 48. Japan Tappet Revenue Growth 2019-2024 (\$ Millions)
- Figure 49. South Korea Tappet Revenue Growth 2019-2024 (\$ Millions)
- Figure 50. Southeast Asia Tappet Revenue Growth 2019-2024 (\$ Millions)
- Figure 51. India Tappet Revenue Growth 2019-2024 (\$ Millions)
- Figure 52. Australia Tappet Revenue Growth 2019-2024 (\$ Millions)
- Figure 53. China Taiwan Tappet Revenue Growth 2019-2024 (\$ Millions)
- Figure 54. Europe Tappet Sales Market Share by Country in 2023
- Figure 55. Europe Tappet Revenue Market Share by Country in 2023
- Figure 56. Europe Tappet Sales Market Share by Type (2019-2024)
- Figure 57. Europe Tappet Sales Market Share by Application (2019-2024)
- Figure 58. Germany Tappet Revenue Growth 2019-2024 (\$ Millions)
- Figure 59. France Tappet Revenue Growth 2019-2024 (\$ Millions)
- Figure 60. UK Tappet Revenue Growth 2019-2024 (\$ Millions)
- Figure 61. Italy Tappet Revenue Growth 2019-2024 (\$ Millions)
- Figure 62. Russia Tappet Revenue Growth 2019-2024 (\$ Millions)
- Figure 63. Middle East & Africa Tappet Sales Market Share by Country in 2023
- Figure 64. Middle East & Africa Tappet Revenue Market Share by Country in 2023
- Figure 65. Middle East & Africa Tappet Sales Market Share by Type (2019-2024)
- Figure 66. Middle East & Africa Tappet Sales Market Share by Application (2019-2024)
- Figure 67. Egypt Tappet Revenue Growth 2019-2024 (\$ Millions)
- Figure 68. South Africa Tappet Revenue Growth 2019-2024 (\$ Millions)
- Figure 69. Israel Tappet Revenue Growth 2019-2024 (\$ Millions)
- Figure 70. Turkey Tappet Revenue Growth 2019-2024 (\$ Millions)
- Figure 71. GCC Country Tappet Revenue Growth 2019-2024 (\$ Millions)
- Figure 72. Manufacturing Cost Structure Analysis of Tappet in 2023
- Figure 73. Manufacturing Process Analysis of Tappet
- Figure 74. Industry Chain Structure of Tappet



- Figure 75. Channels of Distribution
- Figure 76. Global Tappet Sales Market Forecast by Region (2025-2030)
- Figure 77. Global Tappet Revenue Market Share Forecast by Region (2025-2030)
- Figure 78. Global Tappet Sales Market Share Forecast by Type (2025-2030)
- Figure 79. Global Tappet Revenue Market Share Forecast by Type (2025-2030)
- Figure 80. Global Tappet Sales Market Share Forecast by Application (2025-2030)
- Figure 81. Global Tappet Revenue Market Share Forecast by Application (2025-2030)



I would like to order

Product name: Global Tappet Market Growth 2024-2030

Product link: https://marketpublishers.com/r/GCE1B7C4AAD7EN.html

Price: US\$ 3,660.00 (Single User License / Electronic Delivery)

If you want to order Corporate License or Hard Copy, please, contact our Customer

Service:

info@marketpublishers.com

Payment

To pay by Credit Card (Visa, MasterCard, American Express, PayPal), please, click button on product page https://marketpublishers.com/r/GCE1B7C4AAD7EN.html

To pay by Wire Transfer, please, fill in your contact details in the form below:

First name:	
Last name:	
Email:	
Company:	
Address:	
City:	
Zip code:	
Country:	
Tel:	
Fax:	
Your message:	
	**All fields are required
	Custumer signature

Please, note that by ordering from marketpublishers.com you are agreeing to our Terms & Conditions at https://marketpublishers.com/docs/terms.html

To place an order via fax simply print this form, fill in the information below and fax the completed form to +44 20 7900 3970