

Global Table Type Spirometer Market Growth 2024-2030

https://marketpublishers.com/r/GBC47CA13104EN.html

Date: June 2024

Pages: 136

Price: US\$ 3,660.00 (Single User License)

ID: GBC47CA13104EN

Abstracts

The report requires updating with new data and is sent in 48 hours after order is placed.

According to our LPI (LP Information) latest study, the global Table Type Spirometer market size was valued at US\$ 378.2 million in 2023. With growing demand in downstream market, the Table Type Spirometer is forecast to a readjusted size of US\$ 478.6 million by 2030 with a CAGR of 3.4% during review period.

The research report highlights the growth potential of the global Table Type Spirometer market. Table Type Spirometer are expected to show stable growth in the future market. However, product differentiation, reducing costs, and supply chain optimization remain crucial for the widespread adoption of Table Type Spirometer. Market players need to invest in research and development, forge strategic partnerships, and align their offerings with evolving consumer preferences to capitalize on the immense opportunities presented by the Table Type Spirometer market.

A table type medical device that measures the volume of air drawn in and out of the lungs.

Key Features:

The report on Table Type Spirometer market reflects various aspects and provide valuable insights into the industry.

Market Size and Growth: The research report provide an overview of the current size and growth of the Table Type Spirometer market. It may include historical data, market segmentation by Type (e.g., Wire Type Spirometer, Wireless Type Spirometer), and



regional breakdowns.

Market Drivers and Challenges: The report can identify and analyse the factors driving the growth of the Table Type Spirometer market, such as government regulations, environmental concerns, technological advancements, and changing consumer preferences. It can also highlight the challenges faced by the industry, including infrastructure limitations, range anxiety, and high upfront costs.

Competitive Landscape: The research report provides analysis of the competitive landscape within the Table Type Spirometer market. It includes profiles of key players, their market share, strategies, and product offerings. The report can also highlight emerging players and their potential impact on the market.

Technological Developments: The research report can delve into the latest technological developments in the Table Type Spirometer industry. This include advancements in Table Type Spirometer technology, Table Type Spirometer new entrants, Table Type Spirometer new investment, and other innovations that are shaping the future of Table Type Spirometer.

Downstream Procumbent Preference: The report can shed light on customer procumbent behaviour and adoption trends in the Table Type Spirometer market. It includes factors influencing customer 'purchasing decisions, preferences for Table Type Spirometer product.

Government Policies and Incentives: The research report analyse the impact of government policies and incentives on the Table Type Spirometer market. This may include an assessment of regulatory frameworks, subsidies, tax incentives, and other measures aimed at promoting Table Type Spirometer market. The report also evaluates the effectiveness of these policies in driving market growth.

Environmental Impact and Sustainability: The research report assess the environmental impact and sustainability aspects of the Table Type Spirometer market.

Market Forecasts and Future Outlook: Based on the analysis conducted, the research report provide market forecasts and outlook for the Table Type Spirometer industry. This includes projections of market size, growth rates, regional trends, and predictions on technological advancements and policy developments.

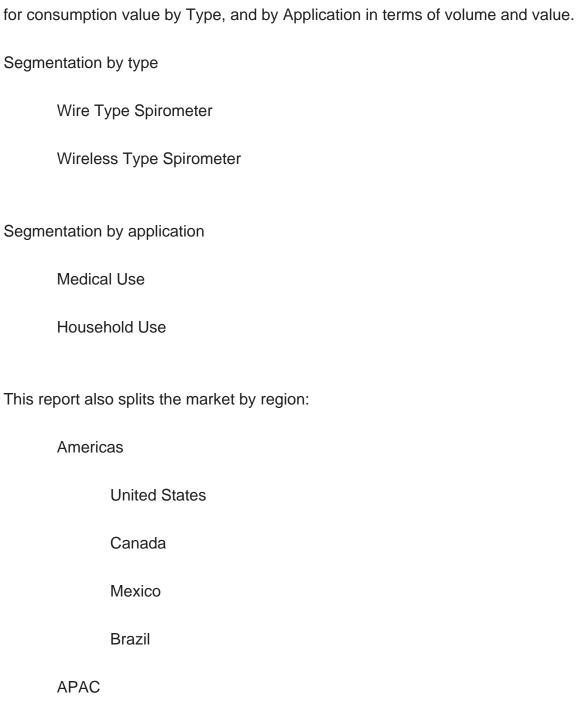
Recommendations and Opportunities: The report conclude with recommendations for



industry stakeholders, policymakers, and investors. It highlights potential opportunities for market players to capitalize on emerging trends, overcome challenges, and contribute to the growth and development of the Table Type Spirometer market.

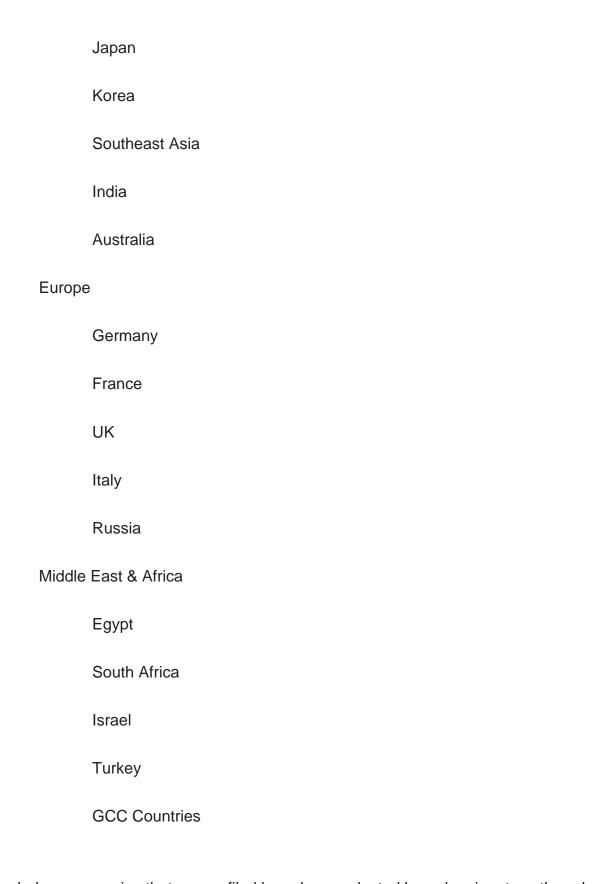
Market Segmentation:

Table Type Spirometer market is split by Type and by Application. For the period 2019-2030, the growth among segments provides accurate calculations and forecasts for consumption value by Type, and by Application in terms of volume and value.



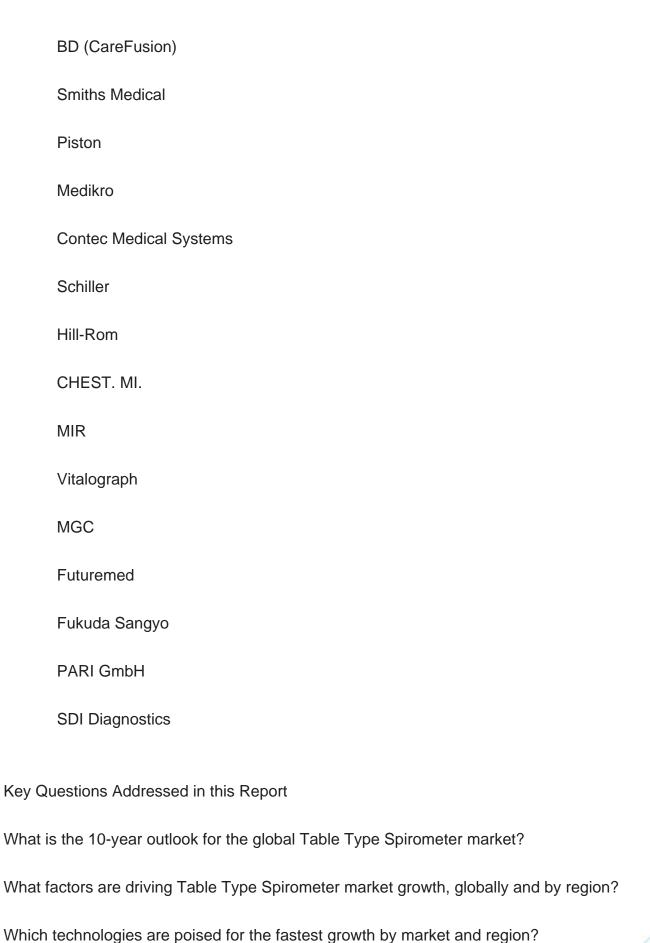
China





The below companies that are profiled have been selected based on inputs gathered from primary experts and analyzing the company's coverage, product portfolio, its market penetration.







How do Table Type Spirometer market opportunities vary by end market size?

How does Table Type Spirometer break out type, application?



Contents

1 SCOPE OF THE REPORT

- 1.1 Market Introduction
- 1.2 Years Considered
- 1.3 Research Objectives
- 1.4 Market Research Methodology
- 1.5 Research Process and Data Source
- 1.6 Economic Indicators
- 1.7 Currency Considered
- 1.8 Market Estimation Caveats

2 EXECUTIVE SUMMARY

- 2.1 World Market Overview
 - 2.1.1 Global Table Type Spirometer Annual Sales 2019-2030
- 2.1.2 World Current & Future Analysis for Table Type Spirometer by Geographic Region, 2019, 2023 & 2030
- 2.1.3 World Current & Future Analysis for Table Type Spirometer by Country/Region, 2019, 2023 & 2030
- 2.2 Table Type Spirometer Segment by Type
 - 2.2.1 Wire Type Spirometer
 - 2.2.2 Wireless Type Spirometer
- 2.3 Table Type Spirometer Sales by Type
 - 2.3.1 Global Table Type Spirometer Sales Market Share by Type (2019-2024)
 - 2.3.2 Global Table Type Spirometer Revenue and Market Share by Type (2019-2024)
 - 2.3.3 Global Table Type Spirometer Sale Price by Type (2019-2024)
- 2.4 Table Type Spirometer Segment by Application
 - 2.4.1 Medical Use
 - 2.4.2 Household Use
- 2.5 Table Type Spirometer Sales by Application
 - 2.5.1 Global Table Type Spirometer Sale Market Share by Application (2019-2024)
- 2.5.2 Global Table Type Spirometer Revenue and Market Share by Application (2019-2024)
 - 2.5.3 Global Table Type Spirometer Sale Price by Application (2019-2024)

3 GLOBAL TABLE TYPE SPIROMETER BY COMPANY



- 3.1 Global Table Type Spirometer Breakdown Data by Company
 - 3.1.1 Global Table Type Spirometer Annual Sales by Company (2019-2024)
 - 3.1.2 Global Table Type Spirometer Sales Market Share by Company (2019-2024)
- 3.2 Global Table Type Spirometer Annual Revenue by Company (2019-2024)
 - 3.2.1 Global Table Type Spirometer Revenue by Company (2019-2024)
 - 3.2.2 Global Table Type Spirometer Revenue Market Share by Company (2019-2024)
- 3.3 Global Table Type Spirometer Sale Price by Company
- 3.4 Key Manufacturers Table Type Spirometer Producing Area Distribution, Sales Area, Product Type
 - 3.4.1 Key Manufacturers Table Type Spirometer Product Location Distribution
 - 3.4.2 Players Table Type Spirometer Products Offered
- 3.5 Market Concentration Rate Analysis
 - 3.5.1 Competition Landscape Analysis
 - 3.5.2 Concentration Ratio (CR3, CR5 and CR10) & (2019-2024)
- 3.6 New Products and Potential Entrants
- 3.7 Mergers & Acquisitions, Expansion

4 WORLD HISTORIC REVIEW FOR TABLE TYPE SPIROMETER BY GEOGRAPHIC REGION

- 4.1 World Historic Table Type Spirometer Market Size by Geographic Region (2019-2024)
 - 4.1.1 Global Table Type Spirometer Annual Sales by Geographic Region (2019-2024)
- 4.1.2 Global Table Type Spirometer Annual Revenue by Geographic Region (2019-2024)
- 4.2 World Historic Table Type Spirometer Market Size by Country/Region (2019-2024)
 - 4.2.1 Global Table Type Spirometer Annual Sales by Country/Region (2019-2024)
 - 4.2.2 Global Table Type Spirometer Annual Revenue by Country/Region (2019-2024)
- 4.3 Americas Table Type Spirometer Sales Growth
- 4.4 APAC Table Type Spirometer Sales Growth
- 4.5 Europe Table Type Spirometer Sales Growth
- 4.6 Middle East & Africa Table Type Spirometer Sales Growth

5 AMERICAS

- 5.1 Americas Table Type Spirometer Sales by Country
 - 5.1.1 Americas Table Type Spirometer Sales by Country (2019-2024)
 - 5.1.2 Americas Table Type Spirometer Revenue by Country (2019-2024)
- 5.2 Americas Table Type Spirometer Sales by Type



- 5.3 Americas Table Type Spirometer Sales by Application
- 5.4 United States
- 5.5 Canada
- 5.6 Mexico
- 5.7 Brazil

6 APAC

- 6.1 APAC Table Type Spirometer Sales by Region
 - 6.1.1 APAC Table Type Spirometer Sales by Region (2019-2024)
 - 6.1.2 APAC Table Type Spirometer Revenue by Region (2019-2024)
- 6.2 APAC Table Type Spirometer Sales by Type
- 6.3 APAC Table Type Spirometer Sales by Application
- 6.4 China
- 6.5 Japan
- 6.6 South Korea
- 6.7 Southeast Asia
- 6.8 India
- 6.9 Australia
- 6.10 China Taiwan

7 EUROPE

- 7.1 Europe Table Type Spirometer by Country
- 7.1.1 Europe Table Type Spirometer Sales by Country (2019-2024)
- 7.1.2 Europe Table Type Spirometer Revenue by Country (2019-2024)
- 7.2 Europe Table Type Spirometer Sales by Type
- 7.3 Europe Table Type Spirometer Sales by Application
- 7.4 Germany
- 7.5 France
- 7.6 UK
- 7.7 Italy
- 7.8 Russia

8 MIDDLE EAST & AFRICA

- 8.1 Middle East & Africa Table Type Spirometer by Country
- 8.1.1 Middle East & Africa Table Type Spirometer Sales by Country (2019-2024)
- 8.1.2 Middle East & Africa Table Type Spirometer Revenue by Country (2019-2024)



- 8.2 Middle East & Africa Table Type Spirometer Sales by Type
- 8.3 Middle East & Africa Table Type Spirometer Sales by Application
- 8.4 Egypt
- 8.5 South Africa
- 8.6 Israel
- 8.7 Turkey
- 8.8 GCC Countries

9 MARKET DRIVERS, CHALLENGES AND TRENDS

- 9.1 Market Drivers & Growth Opportunities
- 9.2 Market Challenges & Risks
- 9.3 Industry Trends

10 MANUFACTURING COST STRUCTURE ANALYSIS

- 10.1 Raw Material and Suppliers
- 10.2 Manufacturing Cost Structure Analysis of Table Type Spirometer
- 10.3 Manufacturing Process Analysis of Table Type Spirometer
- 10.4 Industry Chain Structure of Table Type Spirometer

11 MARKETING, DISTRIBUTORS AND CUSTOMER

- 11.1 Sales Channel
 - 11.1.1 Direct Channels
 - 11.1.2 Indirect Channels
- 11.2 Table Type Spirometer Distributors
- 11.3 Table Type Spirometer Customer

12 WORLD FORECAST REVIEW FOR TABLE TYPE SPIROMETER BY GEOGRAPHIC REGION

- 12.1 Global Table Type Spirometer Market Size Forecast by Region
 - 12.1.1 Global Table Type Spirometer Forecast by Region (2025-2030)
- 12.1.2 Global Table Type Spirometer Annual Revenue Forecast by Region (2025-2030)
- 12.2 Americas Forecast by Country
- 12.3 APAC Forecast by Region
- 12.4 Europe Forecast by Country



- 12.5 Middle East & Africa Forecast by Country
- 12.6 Global Table Type Spirometer Forecast by Type
- 12.7 Global Table Type Spirometer Forecast by Application

13 KEY PLAYERS ANALYSIS

- 13.1 BD (CareFusion)
 - 13.1.1 BD (CareFusion) Company Information
 - 13.1.2 BD (CareFusion) Table Type Spirometer Product Portfolios and Specifications
- 13.1.3 BD (CareFusion) Table Type Spirometer Sales, Revenue, Price and Gross Margin (2019-2024)
 - 13.1.4 BD (CareFusion) Main Business Overview
 - 13.1.5 BD (CareFusion) Latest Developments
- 13.2 Smiths Medical
 - 13.2.1 Smiths Medical Company Information
 - 13.2.2 Smiths Medical Table Type Spirometer Product Portfolios and Specifications
- 13.2.3 Smiths Medical Table Type Spirometer Sales, Revenue, Price and Gross Margin (2019-2024)
 - 13.2.4 Smiths Medical Main Business Overview
 - 13.2.5 Smiths Medical Latest Developments
- 13.3 Piston
 - 13.3.1 Piston Company Information
 - 13.3.2 Piston Table Type Spirometer Product Portfolios and Specifications
- 13.3.3 Piston Table Type Spirometer Sales, Revenue, Price and Gross Margin (2019-2024)
 - 13.3.4 Piston Main Business Overview
 - 13.3.5 Piston Latest Developments
- 13.4 Medikro
 - 13.4.1 Medikro Company Information
 - 13.4.2 Medikro Table Type Spirometer Product Portfolios and Specifications
- 13.4.3 Medikro Table Type Spirometer Sales, Revenue, Price and Gross Margin (2019-2024)
 - 13.4.4 Medikro Main Business Overview
 - 13.4.5 Medikro Latest Developments
- 13.5 Contec Medical Systems
 - 13.5.1 Contec Medical Systems Company Information
- 13.5.2 Contec Medical Systems Table Type Spirometer Product Portfolios and Specifications
 - 13.5.3 Contec Medical Systems Table Type Spirometer Sales, Revenue, Price and



Gross Margin (2019-2024)

- 13.5.4 Contec Medical Systems Main Business Overview
- 13.5.5 Contec Medical Systems Latest Developments

13.6 Schiller

- 13.6.1 Schiller Company Information
- 13.6.2 Schiller Table Type Spirometer Product Portfolios and Specifications
- 13.6.3 Schiller Table Type Spirometer Sales, Revenue, Price and Gross Margin (2019-2024)
 - 13.6.4 Schiller Main Business Overview
 - 13.6.5 Schiller Latest Developments
- 13.7 Hill-Rom
 - 13.7.1 Hill-Rom Company Information
 - 13.7.2 Hill-Rom Table Type Spirometer Product Portfolios and Specifications
- 13.7.3 Hill-Rom Table Type Spirometer Sales, Revenue, Price and Gross Margin (2019-2024)
 - 13.7.4 Hill-Rom Main Business Overview
 - 13.7.5 Hill-Rom Latest Developments
- 13.8 CHEST. MI.
 - 13.8.1 CHEST. MI. Company Information
 - 13.8.2 CHEST. MI. Table Type Spirometer Product Portfolios and Specifications
- 13.8.3 CHEST. MI. Table Type Spirometer Sales, Revenue, Price and Gross Margin (2019-2024)
 - 13.8.4 CHEST. MI. Main Business Overview
 - 13.8.5 CHEST. MI. Latest Developments
- 13.9 MIR
 - 13.9.1 MIR Company Information
 - 13.9.2 MIR Table Type Spirometer Product Portfolios and Specifications
- 13.9.3 MIR Table Type Spirometer Sales, Revenue, Price and Gross Margin (2019-2024)
 - 13.9.4 MIR Main Business Overview
 - 13.9.5 MIR Latest Developments
- 13.10 Vitalograph
 - 13.10.1 Vitalograph Company Information
 - 13.10.2 Vitalograph Table Type Spirometer Product Portfolios and Specifications
- 13.10.3 Vitalograph Table Type Spirometer Sales, Revenue, Price and Gross Margin (2019-2024)
 - 13.10.4 Vitalograph Main Business Overview
 - 13.10.5 Vitalograph Latest Developments
- 13.11 MGC



- 13.11.1 MGC Company Information
- 13.11.2 MGC Table Type Spirometer Product Portfolios and Specifications
- 13.11.3 MGC Table Type Spirometer Sales, Revenue, Price and Gross Margin (2019-2024)
- 13.11.4 MGC Main Business Overview
- 13.11.5 MGC Latest Developments
- 13.12 Futuremed
 - 13.12.1 Futuremed Company Information
 - 13.12.2 Futuremed Table Type Spirometer Product Portfolios and Specifications
- 13.12.3 Futuremed Table Type Spirometer Sales, Revenue, Price and Gross Margin (2019-2024)
 - 13.12.4 Futuremed Main Business Overview
 - 13.12.5 Futuremed Latest Developments
- 13.13 Fukuda Sangyo
 - 13.13.1 Fukuda Sangyo Company Information
 - 13.13.2 Fukuda Sangyo Table Type Spirometer Product Portfolios and Specifications
- 13.13.3 Fukuda Sangyo Table Type Spirometer Sales, Revenue, Price and Gross Margin (2019-2024)
 - 13.13.4 Fukuda Sangyo Main Business Overview
 - 13.13.5 Fukuda Sangyo Latest Developments
- 13.14 PARI GmbH
 - 13.14.1 PARI GmbH Company Information
 - 13.14.2 PARI GmbH Table Type Spirometer Product Portfolios and Specifications
- 13.14.3 PARI GmbH Table Type Spirometer Sales, Revenue, Price and Gross Margin (2019-2024)
 - 13.14.4 PARI GmbH Main Business Overview
 - 13.14.5 PARI GmbH Latest Developments
- 13.15 SDI Diagnostics
 - 13.15.1 SDI Diagnostics Company Information
 - 13.15.2 SDI Diagnostics Table Type Spirometer Product Portfolios and Specifications
- 13.15.3 SDI Diagnostics Table Type Spirometer Sales, Revenue, Price and Gross Margin (2019-2024)
 - 13.15.4 SDI Diagnostics Main Business Overview
 - 13.15.5 SDI Diagnostics Latest Developments

14 RESEARCH FINDINGS AND CONCLUSION



List Of Tables

LIST OF TABLES

- Table 1. Table Type Spirometer Annual Sales CAGR by Geographic Region (2019, 2023 & 2030) & (\$ millions)
- Table 2. Table Type Spirometer Annual Sales CAGR by Country/Region (2019, 2023 & 2030) & (\$ millions)
- Table 3. Major Players of Wire Type Spirometer
- Table 4. Major Players of Wireless Type Spirometer
- Table 5. Global Table Type Spirometer Sales by Type (2019-2024) & (K Units)
- Table 6. Global Table Type Spirometer Sales Market Share by Type (2019-2024)
- Table 7. Global Table Type Spirometer Revenue by Type (2019-2024) & (\$ million)
- Table 8. Global Table Type Spirometer Revenue Market Share by Type (2019-2024)
- Table 9. Global Table Type Spirometer Sale Price by Type (2019-2024) & (US\$/Unit)
- Table 10. Global Table Type Spirometer Sales by Application (2019-2024) & (K Units)
- Table 11. Global Table Type Spirometer Sales Market Share by Application (2019-2024)
- Table 12. Global Table Type Spirometer Revenue by Application (2019-2024)
- Table 13. Global Table Type Spirometer Revenue Market Share by Application (2019-2024)
- Table 14. Global Table Type Spirometer Sale Price by Application (2019-2024) & (US\$/Unit)
- Table 15. Global Table Type Spirometer Sales by Company (2019-2024) & (K Units)
- Table 16. Global Table Type Spirometer Sales Market Share by Company (2019-2024)
- Table 17. Global Table Type Spirometer Revenue by Company (2019-2024) (\$ Millions)
- Table 18. Global Table Type Spirometer Revenue Market Share by Company (2019-2024)
- Table 19. Global Table Type Spirometer Sale Price by Company (2019-2024) & (US\$/Unit)
- Table 20. Key Manufacturers Table Type Spirometer Producing Area Distribution and Sales Area
- Table 21. Players Table Type Spirometer Products Offered
- Table 22. Table Type Spirometer Concentration Ratio (CR3, CR5 and CR10) & (2019-2024)
- Table 23. New Products and Potential Entrants
- Table 24. Mergers & Acquisitions, Expansion
- Table 25. Global Table Type Spirometer Sales by Geographic Region (2019-2024) & (K Units)



- Table 26. Global Table Type Spirometer Sales Market Share Geographic Region (2019-2024)
- Table 27. Global Table Type Spirometer Revenue by Geographic Region (2019-2024) & (\$ millions)
- Table 28. Global Table Type Spirometer Revenue Market Share by Geographic Region (2019-2024)
- Table 29. Global Table Type Spirometer Sales by Country/Region (2019-2024) & (K Units)
- Table 30. Global Table Type Spirometer Sales Market Share by Country/Region (2019-2024)
- Table 31. Global Table Type Spirometer Revenue by Country/Region (2019-2024) & (\$ millions)
- Table 32. Global Table Type Spirometer Revenue Market Share by Country/Region (2019-2024)
- Table 33. Americas Table Type Spirometer Sales by Country (2019-2024) & (K Units)
- Table 34. Americas Table Type Spirometer Sales Market Share by Country (2019-2024)
- Table 35. Americas Table Type Spirometer Revenue by Country (2019-2024) & (\$ Millions)
- Table 36. Americas Table Type Spirometer Revenue Market Share by Country (2019-2024)
- Table 37. Americas Table Type Spirometer Sales by Type (2019-2024) & (K Units)
- Table 38. Americas Table Type Spirometer Sales by Application (2019-2024) & (K Units)
- Table 39. APAC Table Type Spirometer Sales by Region (2019-2024) & (K Units)
- Table 40. APAC Table Type Spirometer Sales Market Share by Region (2019-2024)
- Table 41. APAC Table Type Spirometer Revenue by Region (2019-2024) & (\$ Millions)
- Table 42. APAC Table Type Spirometer Revenue Market Share by Region (2019-2024)
- Table 43. APAC Table Type Spirometer Sales by Type (2019-2024) & (K Units)
- Table 44. APAC Table Type Spirometer Sales by Application (2019-2024) & (K Units)
- Table 45. Europe Table Type Spirometer Sales by Country (2019-2024) & (K Units)
- Table 46. Europe Table Type Spirometer Sales Market Share by Country (2019-2024)
- Table 47. Europe Table Type Spirometer Revenue by Country (2019-2024) & (\$ Millions)
- Table 48. Europe Table Type Spirometer Revenue Market Share by Country (2019-2024)
- Table 49. Europe Table Type Spirometer Sales by Type (2019-2024) & (K Units)
- Table 50. Europe Table Type Spirometer Sales by Application (2019-2024) & (K Units)
- Table 51. Middle East & Africa Table Type Spirometer Sales by Country (2019-2024) & (K Units)



- Table 52. Middle East & Africa Table Type Spirometer Sales Market Share by Country (2019-2024)
- Table 53. Middle East & Africa Table Type Spirometer Revenue by Country (2019-2024) & (\$ Millions)
- Table 54. Middle East & Africa Table Type Spirometer Revenue Market Share by Country (2019-2024)
- Table 55. Middle East & Africa Table Type Spirometer Sales by Type (2019-2024) & (K Units)
- Table 56. Middle East & Africa Table Type Spirometer Sales by Application (2019-2024) & (K Units)
- Table 57. Key Market Drivers & Growth Opportunities of Table Type Spirometer
- Table 58. Key Market Challenges & Risks of Table Type Spirometer
- Table 59. Key Industry Trends of Table Type Spirometer
- Table 60. Table Type Spirometer Raw Material
- Table 61. Key Suppliers of Raw Materials
- Table 62. Table Type Spirometer Distributors List
- Table 63. Table Type Spirometer Customer List
- Table 64. Global Table Type Spirometer Sales Forecast by Region (2025-2030) & (K Units)
- Table 65. Global Table Type Spirometer Revenue Forecast by Region (2025-2030) & (\$ millions)
- Table 66. Americas Table Type Spirometer Sales Forecast by Country (2025-2030) & (K Units)
- Table 67. Americas Table Type Spirometer Revenue Forecast by Country (2025-2030) & (\$ millions)
- Table 68. APAC Table Type Spirometer Sales Forecast by Region (2025-2030) & (K Units)
- Table 69. APAC Table Type Spirometer Revenue Forecast by Region (2025-2030) & (\$ millions)
- Table 70. Europe Table Type Spirometer Sales Forecast by Country (2025-2030) & (K Units)
- Table 71. Europe Table Type Spirometer Revenue Forecast by Country (2025-2030) & (\$ millions)
- Table 72. Middle East & Africa Table Type Spirometer Sales Forecast by Country (2025-2030) & (K Units)
- Table 73. Middle East & Africa Table Type Spirometer Revenue Forecast by Country (2025-2030) & (\$ millions)
- Table 74. Global Table Type Spirometer Sales Forecast by Type (2025-2030) & (K Units)



Table 75. Global Table Type Spirometer Revenue Forecast by Type (2025-2030) & (\$ Millions)

Table 76. Global Table Type Spirometer Sales Forecast by Application (2025-2030) & (K Units)

Table 77. Global Table Type Spirometer Revenue Forecast by Application (2025-2030) & (\$ Millions)

Table 78. BD (CareFusion) Basic Information, Table Type Spirometer Manufacturing Base, Sales Area and Its Competitors

Table 79. BD (CareFusion) Table Type Spirometer Product Portfolios and Specifications

Table 80. BD (CareFusion) Table Type Spirometer Sales (K Units), Revenue (\$ Million),

Price (US\$/Unit) and Gross Margin (2019-2024)

Table 81. BD (CareFusion) Main Business

Table 82. BD (CareFusion) Latest Developments

Table 83. Smiths Medical Basic Information, Table Type Spirometer Manufacturing

Base, Sales Area and Its Competitors

Table 84. Smiths Medical Table Type Spirometer Product Portfolios and Specifications

Table 85. Smiths Medical Table Type Spirometer Sales (K Units), Revenue (\$ Million),

Price (US\$/Unit) and Gross Margin (2019-2024)

Table 86. Smiths Medical Main Business

Table 87. Smiths Medical Latest Developments

Table 88. Piston Basic Information, Table Type Spirometer Manufacturing Base, Sales Area and Its Competitors

Table 89. Piston Table Type Spirometer Product Portfolios and Specifications

Table 90. Piston Table Type Spirometer Sales (K Units), Revenue (\$ Million), Price (US\$/Unit) and Gross Margin (2019-2024)

Table 91. Piston Main Business

Table 92. Piston Latest Developments

Table 93. Medikro Basic Information, Table Type Spirometer Manufacturing Base, Sales Area and Its Competitors

Table 94. Medikro Table Type Spirometer Product Portfolios and Specifications

Table 95. Medikro Table Type Spirometer Sales (K Units), Revenue (\$ Million), Price (US\$/Unit) and Gross Margin (2019-2024)

Table 96. Medikro Main Business

Table 97. Medikro Latest Developments

Table 98. Contec Medical Systems Basic Information, Table Type Spirometer Manufacturing Base, Sales Area and Its Competitors

Table 99. Contec Medical Systems Table Type Spirometer Product Portfolios and Specifications

Table 100. Contec Medical Systems Table Type Spirometer Sales (K Units), Revenue



(\$ Million), Price (US\$/Unit) and Gross Margin (2019-2024)

Table 101. Contec Medical Systems Main Business

Table 102. Contec Medical Systems Latest Developments

Table 103. Schiller Basic Information, Table Type Spirometer Manufacturing Base,

Sales Area and Its Competitors

Table 104. Schiller Table Type Spirometer Product Portfolios and Specifications

Table 105. Schiller Table Type Spirometer Sales (K Units), Revenue (\$ Million), Price

(US\$/Unit) and Gross Margin (2019-2024)

Table 106. Schiller Main Business

Table 107. Schiller Latest Developments

Table 108. Hill-Rom Basic Information, Table Type Spirometer Manufacturing Base,

Sales Area and Its Competitors

Table 109. Hill-Rom Table Type Spirometer Product Portfolios and Specifications

Table 110. Hill-Rom Table Type Spirometer Sales (K Units), Revenue (\$ Million), Price

(US\$/Unit) and Gross Margin (2019-2024)

Table 111. Hill-Rom Main Business

Table 112. Hill-Rom Latest Developments

Table 113. CHEST. MI. Basic Information, Table Type Spirometer Manufacturing Base,

Sales Area and Its Competitors

Table 114. CHEST. MI. Table Type Spirometer Product Portfolios and Specifications

Table 115. CHEST. MI. Table Type Spirometer Sales (K Units), Revenue (\$ Million),

Price (US\$/Unit) and Gross Margin (2019-2024)

Table 116. CHEST. MI. Main Business

Table 117. CHEST. MI. Latest Developments

Table 118. MIR Basic Information, Table Type Spirometer Manufacturing Base, Sales

Area and Its Competitors

Table 119. MIR Table Type Spirometer Product Portfolios and Specifications

Table 120. MIR Table Type Spirometer Sales (K Units), Revenue (\$ Million), Price

(US\$/Unit) and Gross Margin (2019-2024)

Table 121. MIR Main Business

Table 122. MIR Latest Developments

Table 123. Vitalograph Basic Information, Table Type Spirometer Manufacturing Base,

Sales Area and Its Competitors

Table 124. Vitalograph Table Type Spirometer Product Portfolios and Specifications

Table 125. Vitalograph Table Type Spirometer Sales (K Units), Revenue (\$ Million),

Price (US\$/Unit) and Gross Margin (2019-2024)

Table 126. Vitalograph Main Business

Table 127. Vitalograph Latest Developments

Table 128. MGC Basic Information, Table Type Spirometer Manufacturing Base, Sales



Area and Its Competitors

Table 129. MGC Table Type Spirometer Product Portfolios and Specifications

Table 130. MGC Table Type Spirometer Sales (K Units), Revenue (\$ Million), Price

(US\$/Unit) and Gross Margin (2019-2024)

Table 131. MGC Main Business

Table 132. MGC Latest Developments

Table 133. Futuremed Basic Information, Table Type Spirometer Manufacturing Base,

Sales Area and Its Competitors

Table 134. Futuremed Table Type Spirometer Product Portfolios and Specifications

Table 135. Futuremed Table Type Spirometer Sales (K Units), Revenue (\$ Million),

Price (US\$/Unit) and Gross Margin (2019-2024)

Table 136. Futuremed Main Business

Table 137. Futuremed Latest Developments

Table 138. Fukuda Sangyo Basic Information, Table Type Spirometer Manufacturing

Base, Sales Area and Its Competitors

Table 139. Fukuda Sangyo Table Type Spirometer Product Portfolios and

Specifications

Table 140. Fukuda Sangyo Table Type Spirometer Sales (K Units), Revenue (\$ Million),

Price (US\$/Unit) and Gross Margin (2019-2024)

Table 141. Fukuda Sangyo Main Business

Table 142. Fukuda Sangyo Latest Developments

Table 143. PARI GmbH Basic Information, Table Type Spirometer Manufacturing Base,

Sales Area and Its Competitors

Table 144. PARI GmbH Table Type Spirometer Product Portfolios and Specifications

Table 145. PARI GmbH Table Type Spirometer Sales (K Units), Revenue (\$ Million),

Price (US\$/Unit) and Gross Margin (2019-2024)

Table 146. PARI GmbH Main Business

Table 147. PARI GmbH Latest Developments

Table 148. SDI Diagnostics Basic Information, Table Type Spirometer Manufacturing

Base, Sales Area and Its Competitors

Table 149. SDI Diagnostics Table Type Spirometer Product Portfolios and

Specifications

Table 150. SDI Diagnostics Table Type Spirometer Sales (K Units), Revenue (\$ Million),

Price (US\$/Unit) and Gross Margin (2019-2024)

Table 151. SDI Diagnostics Main Business

Table 152. SDI Diagnostics Latest Developments



List Of Figures

LIST OF FIGURES

- Figure 1. Picture of Table Type Spirometer
- Figure 2. Table Type Spirometer Report Years Considered
- Figure 3. Research Objectives
- Figure 4. Research Methodology
- Figure 5. Research Process and Data Source
- Figure 6. Global Table Type Spirometer Sales Growth Rate 2019-2030 (K Units)
- Figure 7. Global Table Type Spirometer Revenue Growth Rate 2019-2030 (\$ Millions)
- Figure 8. Table Type Spirometer Sales by Region (2019, 2023 & 2030) & (\$ Millions)
- Figure 9. Product Picture of Wire Type Spirometer
- Figure 10. Product Picture of Wireless Type Spirometer
- Figure 11. Global Table Type Spirometer Sales Market Share by Type in 2023
- Figure 12. Global Table Type Spirometer Revenue Market Share by Type (2019-2024)
- Figure 13. Table Type Spirometer Consumed in Medical Use
- Figure 14. Global Table Type Spirometer Market: Medical Use (2019-2024) & (K Units)
- Figure 15. Table Type Spirometer Consumed in Household Use
- Figure 16. Global Table Type Spirometer Market: Household Use (2019-2024) & (K Units)
- Figure 17. Global Table Type Spirometer Sales Market Share by Application (2023)
- Figure 18. Global Table Type Spirometer Revenue Market Share by Application in 2023
- Figure 19. Table Type Spirometer Sales Market by Company in 2023 (K Units)
- Figure 20. Global Table Type Spirometer Sales Market Share by Company in 2023
- Figure 21. Table Type Spirometer Revenue Market by Company in 2023 (\$ Million)
- Figure 22. Global Table Type Spirometer Revenue Market Share by Company in 2023
- Figure 23. Global Table Type Spirometer Sales Market Share by Geographic Region (2019-2024)
- Figure 24. Global Table Type Spirometer Revenue Market Share by Geographic Region in 2023
- Figure 25. Americas Table Type Spirometer Sales 2019-2024 (K Units)
- Figure 26. Americas Table Type Spirometer Revenue 2019-2024 (\$ Millions)
- Figure 27. APAC Table Type Spirometer Sales 2019-2024 (K Units)
- Figure 28. APAC Table Type Spirometer Revenue 2019-2024 (\$ Millions)
- Figure 29. Europe Table Type Spirometer Sales 2019-2024 (K Units)
- Figure 30. Europe Table Type Spirometer Revenue 2019-2024 (\$ Millions)
- Figure 31. Middle East & Africa Table Type Spirometer Sales 2019-2024 (K Units)
- Figure 32. Middle East & Africa Table Type Spirometer Revenue 2019-2024 (\$ Millions)



- Figure 33. Americas Table Type Spirometer Sales Market Share by Country in 2023
- Figure 34. Americas Table Type Spirometer Revenue Market Share by Country in 2023
- Figure 35. Americas Table Type Spirometer Sales Market Share by Type (2019-2024)
- Figure 36. Americas Table Type Spirometer Sales Market Share by Application (2019-2024)
- Figure 37. United States Table Type Spirometer Revenue Growth 2019-2024 (\$ Millions)
- Figure 38. Canada Table Type Spirometer Revenue Growth 2019-2024 (\$ Millions)
- Figure 39. Mexico Table Type Spirometer Revenue Growth 2019-2024 (\$ Millions)
- Figure 40. Brazil Table Type Spirometer Revenue Growth 2019-2024 (\$ Millions)
- Figure 41. APAC Table Type Spirometer Sales Market Share by Region in 2023
- Figure 42. APAC Table Type Spirometer Revenue Market Share by Regions in 2023
- Figure 43. APAC Table Type Spirometer Sales Market Share by Type (2019-2024)
- Figure 44. APAC Table Type Spirometer Sales Market Share by Application (2019-2024)
- Figure 45. China Table Type Spirometer Revenue Growth 2019-2024 (\$ Millions)
- Figure 46. Japan Table Type Spirometer Revenue Growth 2019-2024 (\$ Millions)
- Figure 47. South Korea Table Type Spirometer Revenue Growth 2019-2024 (\$ Millions)
- Figure 48. Southeast Asia Table Type Spirometer Revenue Growth 2019-2024 (\$ Millions)
- Figure 49. India Table Type Spirometer Revenue Growth 2019-2024 (\$ Millions)
- Figure 50. Australia Table Type Spirometer Revenue Growth 2019-2024 (\$ Millions)
- Figure 51. China Taiwan Table Type Spirometer Revenue Growth 2019-2024 (\$ Millions)
- Figure 52. Europe Table Type Spirometer Sales Market Share by Country in 2023
- Figure 53. Europe Table Type Spirometer Revenue Market Share by Country in 2023
- Figure 54. Europe Table Type Spirometer Sales Market Share by Type (2019-2024)
- Figure 55. Europe Table Type Spirometer Sales Market Share by Application (2019-2024)
- Figure 56. Germany Table Type Spirometer Revenue Growth 2019-2024 (\$ Millions)
- Figure 57. France Table Type Spirometer Revenue Growth 2019-2024 (\$ Millions)
- Figure 58. UK Table Type Spirometer Revenue Growth 2019-2024 (\$ Millions)
- Figure 59. Italy Table Type Spirometer Revenue Growth 2019-2024 (\$ Millions)
- Figure 60. Russia Table Type Spirometer Revenue Growth 2019-2024 (\$ Millions)
- Figure 61. Middle East & Africa Table Type Spirometer Sales Market Share by Country in 2023
- Figure 62. Middle East & Africa Table Type Spirometer Revenue Market Share by Country in 2023
- Figure 63. Middle East & Africa Table Type Spirometer Sales Market Share by Type



(2019-2024)

Figure 64. Middle East & Africa Table Type Spirometer Sales Market Share by Application (2019-2024)

Figure 65. Egypt Table Type Spirometer Revenue Growth 2019-2024 (\$ Millions)

Figure 66. South Africa Table Type Spirometer Revenue Growth 2019-2024 (\$ Millions)

Figure 67. Israel Table Type Spirometer Revenue Growth 2019-2024 (\$ Millions)

Figure 68. Turkey Table Type Spirometer Revenue Growth 2019-2024 (\$ Millions)

Figure 69. GCC Country Table Type Spirometer Revenue Growth 2019-2024 (\$ Millions)

Figure 70. Manufacturing Cost Structure Analysis of Table Type Spirometer in 2023

Figure 71. Manufacturing Process Analysis of Table Type Spirometer

Figure 72. Industry Chain Structure of Table Type Spirometer

Figure 73. Channels of Distribution

Figure 74. Global Table Type Spirometer Sales Market Forecast by Region (2025-2030)

Figure 75. Global Table Type Spirometer Revenue Market Share Forecast by Region (2025-2030)

Figure 76. Global Table Type Spirometer Sales Market Share Forecast by Type (2025-2030)

Figure 77. Global Table Type Spirometer Revenue Market Share Forecast by Type (2025-2030)

Figure 78. Global Table Type Spirometer Sales Market Share Forecast by Application (2025-2030)

Figure 79. Global Table Type Spirometer Revenue Market Share Forecast by Application (2025-2030)



I would like to order

Product name: Global Table Type Spirometer Market Growth 2024-2030 Product link: https://marketpublishers.com/r/GBC47CA13104EN.html

Price: US\$ 3,660.00 (Single User License / Electronic Delivery)

If you want to order Corporate License or Hard Copy, please, contact our Customer

Service:

info@marketpublishers.com

Payment

First name:

To pay by Credit Card (Visa, MasterCard, American Express, PayPal), please, click button on product page https://marketpublishers.com/r/GBC47CA13104EN.html

To pay by Wire Transfer, please, fill in your contact details in the form below:

Last name:	
Email:	
Company:	
Address:	
City:	
Zip code:	
Country:	
Tel:	
Fax:	
Your message:	
	**All fields are required
	Custumer signature

Please, note that by ordering from marketpublishers.com you are agreeing to our Terms & Conditions at https://marketpublishers.com/docs/terms.html

To place an order via fax simply print this form, fill in the information below and fax the completed form to +44 20 7900 3970