

Global T-Handle Tap Wrench Market Growth 2023-2029

https://marketpublishers.com/r/GF2499E8065AEN.html

Date: August 2023

Pages: 101

Price: US\$ 3,660.00 (Single User License)

ID: GF2499E8065AEN

Abstracts

The report requires updating with new data and is sent in 48 hours after order is placed.

According to our (LP Info Research) latest study, the global T-Handle Tap Wrench market size was valued at US\$ million in 2022. With growing demand in downstream market and recovery from influence of COVID-19 and the Russia-Ukraine War, the T-Handle Tap Wrench is forecast to a readjusted size of US\$ million by 2029 with a CAGR of % during review period.

The research report highlights the growth potential of the global T-Handle Tap Wrench market. With recovery from influence of COVID-19 and the Russia-Ukraine War, T-Handle Tap Wrench are expected to show stable growth in the future market. However, product differentiation, reducing costs, and supply chain optimization remain crucial for the widespread adoption of T-Handle Tap Wrench. Market players need to invest in research and development, forge strategic partnerships, and align their offerings with evolving consumer preferences to capitalize on the immense opportunities presented by the T-Handle Tap Wrench market.

Key Features:

The report on T-Handle Tap Wrench market reflects various aspects and provide valuable insights into the industry.

Market Size and Growth: The research report provide an overview of the current size and growth of the T-Handle Tap Wrench market. It may include historical data, market segmentation by Type (e.g., Small Size, Large Size), and regional breakdowns.



Market Drivers and Challenges: The report can identify and analyse the factors driving the growth of the T-Handle Tap Wrench market, such as government regulations, environmental concerns, technological advancements, and changing consumer preferences. It can also highlight the challenges faced by the industry, including infrastructure limitations, range anxiety, and high upfront costs.

Competitive Landscape: The research report provides analysis of the competitive landscape within the T-Handle Tap Wrench market. It includes profiles of key players, their market share, strategies, and product offerings. The report can also highlight emerging players and their potential impact on the market.

Technological Developments: The research report can delve into the latest technological developments in the T-Handle Tap Wrench industry. This include advancements in T-Handle Tap Wrench technology, T-Handle Tap Wrench new entrants, T-Handle Tap Wrench new investment, and other innovations that are shaping the future of T-Handle Tap Wrench.

Downstream Procumbent Preference: The report can shed light on customer procumbent behaviour and adoption trends in the T-Handle Tap Wrench market. It includes factors influencing customer ' purchasing decisions, preferences for T-Handle Tap Wrench product.

Government Policies and Incentives: The research report analyse the impact of government policies and incentives on the T-Handle Tap Wrench market. This may include an assessment of regulatory frameworks, subsidies, tax incentives, and other measures aimed at promoting T-Handle Tap Wrench market. The report also evaluates the effectiveness of these policies in driving market growth.

Environmental Impact and Sustainability: The research report assess the environmental impact and sustainability aspects of the T-Handle Tap Wrench market.

Market Forecasts and Future Outlook: Based on the analysis conducted, the research report provide market forecasts and outlook for the T-Handle Tap Wrench industry. This includes projections of market size, growth rates, regional trends, and predictions on technological advancements and policy developments.

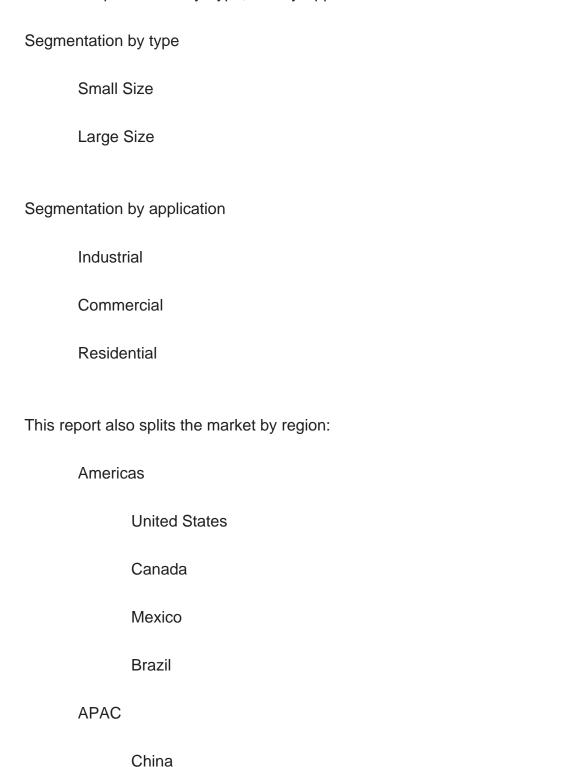
Recommendations and Opportunities: The report conclude with recommendations for industry stakeholders, policymakers, and investors. It highlights potential opportunities for market players to capitalize on emerging trends, overcome challenges, and



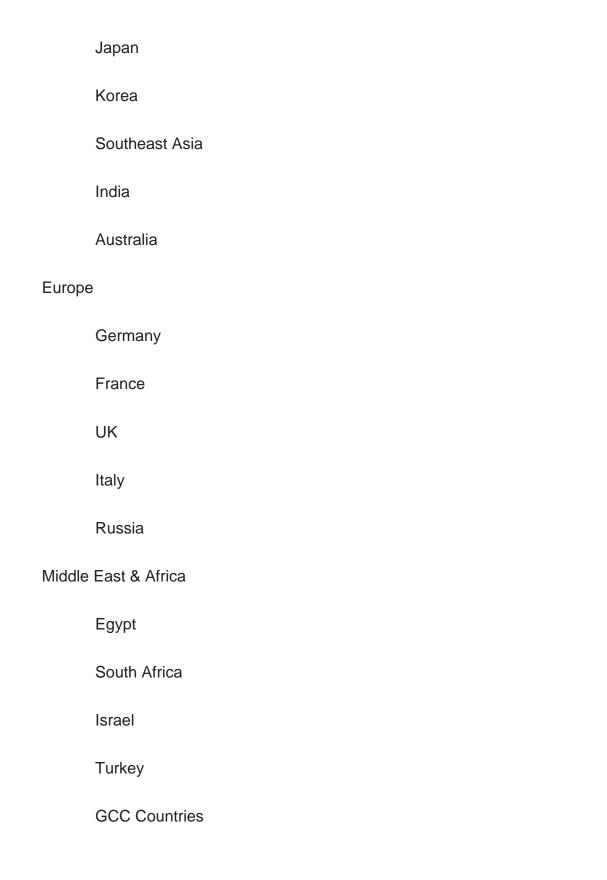
contribute to the growth and development of the T-Handle Tap Wrench market.

Market Segmentation:

T-Handle Tap Wrench market is split by Type and by Application. For the period 2018-2029, the growth among segments provides accurate calculations and forecasts for consumption value by Type, and by Application in terms of volume and value.

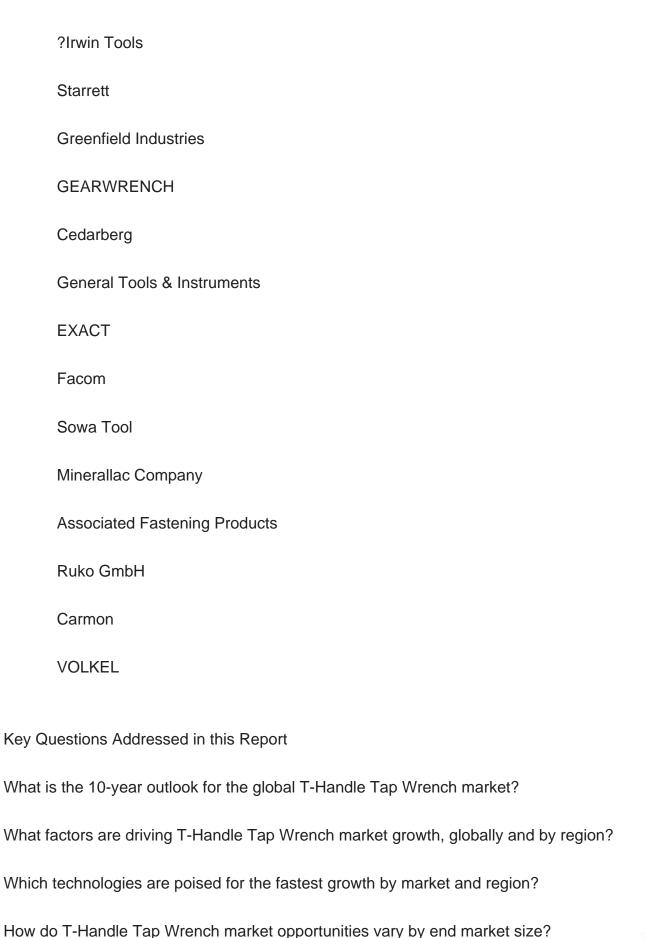






The below companies that are profiled have been selected based on inputs gathered from primary experts and analyzing the company's coverage, product portfolio, its market penetration.







How does T-Handle Tap Wrench break out type, application?

What are the influences of COVID-19 and Russia-Ukraine war?



Contents

1 SCOPE OF THE REPORT

- 1.1 Market Introduction
- 1.2 Years Considered
- 1.3 Research Objectives
- 1.4 Market Research Methodology
- 1.5 Research Process and Data Source
- 1.6 Economic Indicators
- 1.7 Currency Considered
- 1.8 Market Estimation Caveats

2 EXECUTIVE SUMMARY

- 2.1 World Market Overview
 - 2.1.1 Global T-Handle Tap Wrench Annual Sales 2018-2029
- 2.1.2 World Current & Future Analysis for T-Handle Tap Wrench by Geographic Region, 2018, 2022 & 2029
- 2.1.3 World Current & Future Analysis for T-Handle Tap Wrench by Country/Region, 2018, 2022 & 2029
- 2.2 T-Handle Tap Wrench Segment by Type
 - 2.2.1 Small Size
 - 2.2.2 Large Size
- 2.3 T-Handle Tap Wrench Sales by Type
- 2.3.1 Global T-Handle Tap Wrench Sales Market Share by Type (2018-2023)
- 2.3.2 Global T-Handle Tap Wrench Revenue and Market Share by Type (2018-2023)
- 2.3.3 Global T-Handle Tap Wrench Sale Price by Type (2018-2023)
- 2.4 T-Handle Tap Wrench Segment by Application
 - 2.4.1 Industrial
 - 2.4.2 Commercial
 - 2.4.3 Residential
- 2.5 T-Handle Tap Wrench Sales by Application
 - 2.5.1 Global T-Handle Tap Wrench Sale Market Share by Application (2018-2023)
- 2.5.2 Global T-Handle Tap Wrench Revenue and Market Share by Application (2018-2023)
 - 2.5.3 Global T-Handle Tap Wrench Sale Price by Application (2018-2023)

3 GLOBAL T-HANDLE TAP WRENCH BY COMPANY



- 3.1 Global T-Handle Tap Wrench Breakdown Data by Company
 - 3.1.1 Global T-Handle Tap Wrench Annual Sales by Company (2018-2023)
 - 3.1.2 Global T-Handle Tap Wrench Sales Market Share by Company (2018-2023)
- 3.2 Global T-Handle Tap Wrench Annual Revenue by Company (2018-2023)
 - 3.2.1 Global T-Handle Tap Wrench Revenue by Company (2018-2023)
 - 3.2.2 Global T-Handle Tap Wrench Revenue Market Share by Company (2018-2023)
- 3.3 Global T-Handle Tap Wrench Sale Price by Company
- 3.4 Key Manufacturers T-Handle Tap Wrench Producing Area Distribution, Sales Area, Product Type
 - 3.4.1 Key Manufacturers T-Handle Tap Wrench Product Location Distribution
 - 3.4.2 Players T-Handle Tap Wrench Products Offered
- 3.5 Market Concentration Rate Analysis
 - 3.5.1 Competition Landscape Analysis
 - 3.5.2 Concentration Ratio (CR3, CR5 and CR10) & (2018-2023)
- 3.6 New Products and Potential Entrants
- 3.7 Mergers & Acquisitions, Expansion

4 WORLD HISTORIC REVIEW FOR T-HANDLE TAP WRENCH BY GEOGRAPHIC REGION

- 4.1 World Historic T-Handle Tap Wrench Market Size by Geographic Region (2018-2023)
 - 4.1.1 Global T-Handle Tap Wrench Annual Sales by Geographic Region (2018-2023)
- 4.1.2 Global T-Handle Tap Wrench Annual Revenue by Geographic Region (2018-2023)
- 4.2 World Historic T-Handle Tap Wrench Market Size by Country/Region (2018-2023)
- 4.2.1 Global T-Handle Tap Wrench Annual Sales by Country/Region (2018-2023)
- 4.2.2 Global T-Handle Tap Wrench Annual Revenue by Country/Region (2018-2023)
- 4.3 Americas T-Handle Tap Wrench Sales Growth
- 4.4 APAC T-Handle Tap Wrench Sales Growth
- 4.5 Europe T-Handle Tap Wrench Sales Growth
- 4.6 Middle East & Africa T-Handle Tap Wrench Sales Growth

5 AMERICAS

- 5.1 Americas T-Handle Tap Wrench Sales by Country
- 5.1.1 Americas T-Handle Tap Wrench Sales by Country (2018-2023)
- 5.1.2 Americas T-Handle Tap Wrench Revenue by Country (2018-2023)



- 5.2 Americas T-Handle Tap Wrench Sales by Type
- 5.3 Americas T-Handle Tap Wrench Sales by Application
- 5.4 United States
- 5.5 Canada
- 5.6 Mexico
- 5.7 Brazil

6 APAC

- 6.1 APAC T-Handle Tap Wrench Sales by Region
 - 6.1.1 APAC T-Handle Tap Wrench Sales by Region (2018-2023)
 - 6.1.2 APAC T-Handle Tap Wrench Revenue by Region (2018-2023)
- 6.2 APAC T-Handle Tap Wrench Sales by Type
- 6.3 APAC T-Handle Tap Wrench Sales by Application
- 6.4 China
- 6.5 Japan
- 6.6 South Korea
- 6.7 Southeast Asia
- 6.8 India
- 6.9 Australia
- 6.10 China Taiwan

7 EUROPE

- 7.1 Europe T-Handle Tap Wrench by Country
 - 7.1.1 Europe T-Handle Tap Wrench Sales by Country (2018-2023)
 - 7.1.2 Europe T-Handle Tap Wrench Revenue by Country (2018-2023)
- 7.2 Europe T-Handle Tap Wrench Sales by Type
- 7.3 Europe T-Handle Tap Wrench Sales by Application
- 7.4 Germany
- 7.5 France
- 7.6 UK
- 7.7 Italy
- 7.8 Russia

8 MIDDLE EAST & AFRICA

- 8.1 Middle East & Africa T-Handle Tap Wrench by Country
 - 8.1.1 Middle East & Africa T-Handle Tap Wrench Sales by Country (2018-2023)



- 8.1.2 Middle East & Africa T-Handle Tap Wrench Revenue by Country (2018-2023)
- 8.2 Middle East & Africa T-Handle Tap Wrench Sales by Type
- 8.3 Middle East & Africa T-Handle Tap Wrench Sales by Application
- 8.4 Egypt
- 8.5 South Africa
- 8.6 Israel
- 8.7 Turkey
- 8.8 GCC Countries

9 MARKET DRIVERS, CHALLENGES AND TRENDS

- 9.1 Market Drivers & Growth Opportunities
- 9.2 Market Challenges & Risks
- 9.3 Industry Trends

10 MANUFACTURING COST STRUCTURE ANALYSIS

- 10.1 Raw Material and Suppliers
- 10.2 Manufacturing Cost Structure Analysis of T-Handle Tap Wrench
- 10.3 Manufacturing Process Analysis of T-Handle Tap Wrench
- 10.4 Industry Chain Structure of T-Handle Tap Wrench

11 MARKETING, DISTRIBUTORS AND CUSTOMER

- 11.1 Sales Channel
 - 11.1.1 Direct Channels
 - 11.1.2 Indirect Channels
- 11.2 T-Handle Tap Wrench Distributors
- 11.3 T-Handle Tap Wrench Customer

12 WORLD FORECAST REVIEW FOR T-HANDLE TAP WRENCH BY GEOGRAPHIC REGION

- 12.1 Global T-Handle Tap Wrench Market Size Forecast by Region
 - 12.1.1 Global T-Handle Tap Wrench Forecast by Region (2024-2029)
 - 12.1.2 Global T-Handle Tap Wrench Annual Revenue Forecast by Region (2024-2029)
- 12.2 Americas Forecast by Country
- 12.3 APAC Forecast by Region
- 12.4 Europe Forecast by Country



- 12.5 Middle East & Africa Forecast by Country
- 12.6 Global T-Handle Tap Wrench Forecast by Type
- 12.7 Global T-Handle Tap Wrench Forecast by Application

13 KEY PLAYERS ANALYSIS

- 13.1 ?Irwin Tools
 - 13.1.1 ?Irwin Tools Company Information
 - 13.1.2 ?Irwin Tools T-Handle Tap Wrench Product Portfolios and Specifications
- 13.1.3 ?Irwin Tools T-Handle Tap Wrench Sales, Revenue, Price and Gross Margin (2018-2023)
 - 13.1.4 ?Irwin Tools Main Business Overview
 - 13.1.5 ?Irwin Tools Latest Developments
- 13.2 Starrett
 - 13.2.1 Starrett Company Information
- 13.2.2 Starrett T-Handle Tap Wrench Product Portfolios and Specifications
- 13.2.3 Starrett T-Handle Tap Wrench Sales, Revenue, Price and Gross Margin (2018-2023)
 - 13.2.4 Starrett Main Business Overview
 - 13.2.5 Starrett Latest Developments
- 13.3 Greenfield Industries
 - 13.3.1 Greenfield Industries Company Information
- 13.3.2 Greenfield Industries T-Handle Tap Wrench Product Portfolios and Specifications
- 13.3.3 Greenfield Industries T-Handle Tap Wrench Sales, Revenue, Price and Gross Margin (2018-2023)
 - 13.3.4 Greenfield Industries Main Business Overview
 - 13.3.5 Greenfield Industries Latest Developments
- 13.4 GEARWRENCH
 - 13.4.1 GEARWRENCH Company Information
 - 13.4.2 GEARWRENCH T-Handle Tap Wrench Product Portfolios and Specifications
- 13.4.3 GEARWRENCH T-Handle Tap Wrench Sales, Revenue, Price and Gross Margin (2018-2023)
 - 13.4.4 GEARWRENCH Main Business Overview
 - 13.4.5 GEARWRENCH Latest Developments
- 13.5 Cedarberg
 - 13.5.1 Cedarberg Company Information
 - 13.5.2 Cedarberg T-Handle Tap Wrench Product Portfolios and Specifications
 - 13.5.3 Cedarberg T-Handle Tap Wrench Sales, Revenue, Price and Gross Margin



(2018-2023)

- 13.5.4 Cedarberg Main Business Overview
- 13.5.5 Cedarberg Latest Developments
- 13.6 General Tools & Instruments
 - 13.6.1 General Tools & Instruments Company Information
- 13.6.2 General Tools & Instruments T-Handle Tap Wrench Product Portfolios and Specifications
- 13.6.3 General Tools & Instruments T-Handle Tap Wrench Sales, Revenue, Price and Gross Margin (2018-2023)
 - 13.6.4 General Tools & Instruments Main Business Overview
 - 13.6.5 General Tools & Instruments Latest Developments

13.7 EXACT

- 13.7.1 EXACT Company Information
- 13.7.2 EXACT T-Handle Tap Wrench Product Portfolios and Specifications
- 13.7.3 EXACT T-Handle Tap Wrench Sales, Revenue, Price and Gross Margin (2018-2023)
 - 13.7.4 EXACT Main Business Overview
 - 13.7.5 EXACT Latest Developments

13.8 Facom

- 13.8.1 Facom Company Information
- 13.8.2 Facom T-Handle Tap Wrench Product Portfolios and Specifications
- 13.8.3 Facom T-Handle Tap Wrench Sales, Revenue, Price and Gross Margin (2018-2023)
 - 13.8.4 Facom Main Business Overview
 - 13.8.5 Facom Latest Developments
- 13.9 Sowa Tool
 - 13.9.1 Sowa Tool Company Information
 - 13.9.2 Sowa Tool T-Handle Tap Wrench Product Portfolios and Specifications
- 13.9.3 Sowa Tool T-Handle Tap Wrench Sales, Revenue, Price and Gross Margin (2018-2023)
 - 13.9.4 Sowa Tool Main Business Overview
 - 13.9.5 Sowa Tool Latest Developments
- 13.10 Minerallac Company
 - 13.10.1 Minerallac Company Company Information
- 13.10.2 Minerallac Company T-Handle Tap Wrench Product Portfolios and

Specifications

- 13.10.3 Minerallac Company T-Handle Tap Wrench Sales, Revenue, Price and Gross Margin (2018-2023)
 - 13.10.4 Minerallac Company Main Business Overview



- 13.10.5 Minerallac Company Latest Developments
- 13.11 Associated Fastening Products
 - 13.11.1 Associated Fastening Products Company Information
- 13.11.2 Associated Fastening Products T-Handle Tap Wrench Product Portfolios and Specifications
- 13.11.3 Associated Fastening Products T-Handle Tap Wrench Sales, Revenue, Price and Gross Margin (2018-2023)
 - 13.11.4 Associated Fastening Products Main Business Overview
 - 13.11.5 Associated Fastening Products Latest Developments
- 13.12 Ruko GmbH
- 13.12.1 Ruko GmbH Company Information
- 13.12.2 Ruko GmbH T-Handle Tap Wrench Product Portfolios and Specifications
- 13.12.3 Ruko GmbH T-Handle Tap Wrench Sales, Revenue, Price and Gross Margin (2018-2023)
 - 13.12.4 Ruko GmbH Main Business Overview
 - 13.12.5 Ruko GmbH Latest Developments
- 13.13 Carmon
 - 13.13.1 Carmon Company Information
 - 13.13.2 Carmon T-Handle Tap Wrench Product Portfolios and Specifications
- 13.13.3 Carmon T-Handle Tap Wrench Sales, Revenue, Price and Gross Margin (2018-2023)
 - 13.13.4 Carmon Main Business Overview
 - 13.13.5 Carmon Latest Developments
- **13.14 VOLKEL**
 - 13.14.1 VOLKEL Company Information
 - 13.14.2 VOLKEL T-Handle Tap Wrench Product Portfolios and Specifications
- 13.14.3 VOLKEL T-Handle Tap Wrench Sales, Revenue, Price and Gross Margin (2018-2023)
 - 13.14.4 VOLKEL Main Business Overview
 - 13.14.5 VOLKEL Latest Developments

14 RESEARCH FINDINGS AND CONCLUSION



List Of Tables

LIST OF TABLES

- Table 1. T-Handle Tap Wrench Annual Sales CAGR by Geographic Region (2018, 2022 & 2029) & (\$ millions)
- Table 2. T-Handle Tap Wrench Annual Sales CAGR by Country/Region (2018, 2022 & 2029) & (\$ millions)
- Table 3. Major Players of Small Size
- Table 4. Major Players of Large Size
- Table 5. Global T-Handle Tap Wrench Sales by Type (2018-2023) & (K Units)
- Table 6. Global T-Handle Tap Wrench Sales Market Share by Type (2018-2023)
- Table 7. Global T-Handle Tap Wrench Revenue by Type (2018-2023) & (\$ million)
- Table 8. Global T-Handle Tap Wrench Revenue Market Share by Type (2018-2023)
- Table 9. Global T-Handle Tap Wrench Sale Price by Type (2018-2023) & (US\$/Unit)
- Table 10. Global T-Handle Tap Wrench Sales by Application (2018-2023) & (K Units)
- Table 11. Global T-Handle Tap Wrench Sales Market Share by Application (2018-2023)
- Table 12. Global T-Handle Tap Wrench Revenue by Application (2018-2023)
- Table 13. Global T-Handle Tap Wrench Revenue Market Share by Application (2018-2023)
- Table 14. Global T-Handle Tap Wrench Sale Price by Application (2018-2023) & (US\$/Unit)
- Table 15. Global T-Handle Tap Wrench Sales by Company (2018-2023) & (K Units)
- Table 16. Global T-Handle Tap Wrench Sales Market Share by Company (2018-2023)
- Table 17. Global T-Handle Tap Wrench Revenue by Company (2018-2023) (\$ Millions)
- Table 18. Global T-Handle Tap Wrench Revenue Market Share by Company (2018-2023)
- Table 19. Global T-Handle Tap Wrench Sale Price by Company (2018-2023) & (US\$/Unit)
- Table 20. Key Manufacturers T-Handle Tap Wrench Producing Area Distribution and Sales Area
- Table 21. Players T-Handle Tap Wrench Products Offered
- Table 22. T-Handle Tap Wrench Concentration Ratio (CR3, CR5 and CR10) & (2018-2023)
- Table 23. New Products and Potential Entrants
- Table 24. Mergers & Acquisitions, Expansion
- Table 25. Global T-Handle Tap Wrench Sales by Geographic Region (2018-2023) & (K Units)
- Table 26. Global T-Handle Tap Wrench Sales Market Share Geographic Region



(2018-2023)

- Table 27. Global T-Handle Tap Wrench Revenue by Geographic Region (2018-2023) & (\$ millions)
- Table 28. Global T-Handle Tap Wrench Revenue Market Share by Geographic Region (2018-2023)
- Table 29. Global T-Handle Tap Wrench Sales by Country/Region (2018-2023) & (K Units)
- Table 30. Global T-Handle Tap Wrench Sales Market Share by Country/Region (2018-2023)
- Table 31. Global T-Handle Tap Wrench Revenue by Country/Region (2018-2023) & (\$ millions)
- Table 32. Global T-Handle Tap Wrench Revenue Market Share by Country/Region (2018-2023)
- Table 33. Americas T-Handle Tap Wrench Sales by Country (2018-2023) & (K Units)
- Table 34. Americas T-Handle Tap Wrench Sales Market Share by Country (2018-2023)
- Table 35. Americas T-Handle Tap Wrench Revenue by Country (2018-2023) & (\$ Millions)
- Table 36. Americas T-Handle Tap Wrench Revenue Market Share by Country (2018-2023)
- Table 37. Americas T-Handle Tap Wrench Sales by Type (2018-2023) & (K Units)
- Table 38. Americas T-Handle Tap Wrench Sales by Application (2018-2023) & (K Units)
- Table 39. APAC T-Handle Tap Wrench Sales by Region (2018-2023) & (K Units)
- Table 40. APAC T-Handle Tap Wrench Sales Market Share by Region (2018-2023)
- Table 41. APAC T-Handle Tap Wrench Revenue by Region (2018-2023) & (\$ Millions)
- Table 42. APAC T-Handle Tap Wrench Revenue Market Share by Region (2018-2023)
- Table 43. APAC T-Handle Tap Wrench Sales by Type (2018-2023) & (K Units)
- Table 44. APAC T-Handle Tap Wrench Sales by Application (2018-2023) & (K Units)
- Table 45. Europe T-Handle Tap Wrench Sales by Country (2018-2023) & (K Units)
- Table 46. Europe T-Handle Tap Wrench Sales Market Share by Country (2018-2023)
- Table 47. Europe T-Handle Tap Wrench Revenue by Country (2018-2023) & (\$ Millions)
- Table 48. Europe T-Handle Tap Wrench Revenue Market Share by Country (2018-2023)
- Table 49. Europe T-Handle Tap Wrench Sales by Type (2018-2023) & (K Units)
- Table 50. Europe T-Handle Tap Wrench Sales by Application (2018-2023) & (K Units)
- Table 51. Middle East & Africa T-Handle Tap Wrench Sales by Country (2018-2023) & (K Units)
- Table 52. Middle East & Africa T-Handle Tap Wrench Sales Market Share by Country (2018-2023)
- Table 53. Middle East & Africa T-Handle Tap Wrench Revenue by Country (2018-2023)



& (\$ Millions)

Table 54. Middle East & Africa T-Handle Tap Wrench Revenue Market Share by Country (2018-2023)

Table 55. Middle East & Africa T-Handle Tap Wrench Sales by Type (2018-2023) & (K Units)

Table 56. Middle East & Africa T-Handle Tap Wrench Sales by Application (2018-2023) & (K Units)

Table 57. Key Market Drivers & Growth Opportunities of T-Handle Tap Wrench

Table 58. Key Market Challenges & Risks of T-Handle Tap Wrench

Table 59. Key Industry Trends of T-Handle Tap Wrench

Table 60. T-Handle Tap Wrench Raw Material

Table 61. Key Suppliers of Raw Materials

Table 62. T-Handle Tap Wrench Distributors List

Table 63. T-Handle Tap Wrench Customer List

Table 64. Global T-Handle Tap Wrench Sales Forecast by Region (2024-2029) & (K Units)

Table 65. Global T-Handle Tap Wrench Revenue Forecast by Region (2024-2029) & (\$ millions)

Table 66. Americas T-Handle Tap Wrench Sales Forecast by Country (2024-2029) & (K Units)

Table 67. Americas T-Handle Tap Wrench Revenue Forecast by Country (2024-2029) & (\$ millions)

Table 68. APAC T-Handle Tap Wrench Sales Forecast by Region (2024-2029) & (K Units)

Table 69. APAC T-Handle Tap Wrench Revenue Forecast by Region (2024-2029) & (\$ millions)

Table 70. Europe T-Handle Tap Wrench Sales Forecast by Country (2024-2029) & (K Units)

Table 71. Europe T-Handle Tap Wrench Revenue Forecast by Country (2024-2029) & (\$ millions)

Table 72. Middle East & Africa T-Handle Tap Wrench Sales Forecast by Country (2024-2029) & (K Units)

Table 73. Middle East & Africa T-Handle Tap Wrench Revenue Forecast by Country (2024-2029) & (\$ millions)

Table 74. Global T-Handle Tap Wrench Sales Forecast by Type (2024-2029) & (K Units)

Table 75. Global T-Handle Tap Wrench Revenue Forecast by Type (2024-2029) & (\$ Millions)

Table 76. Global T-Handle Tap Wrench Sales Forecast by Application (2024-2029) & (K



Units)

Table 77. Global T-Handle Tap Wrench Revenue Forecast by Application (2024-2029) & (\$ Millions)

Table 78. ?Irwin Tools Basic Information, T-Handle Tap Wrench Manufacturing Base, Sales Area and Its Competitors

Table 79. ?Irwin Tools T-Handle Tap Wrench Product Portfolios and Specifications

Table 80. ?Irwin Tools T-Handle Tap Wrench Sales (K Units), Revenue (\$ Million), Price (US\$/Unit) and Gross Margin (2018-2023)

Table 81. ?Irwin Tools Main Business

Table 82. ?Irwin Tools Latest Developments

Table 83. Starrett Basic Information, T-Handle Tap Wrench Manufacturing Base, Sales Area and Its Competitors

Table 84. Starrett T-Handle Tap Wrench Product Portfolios and Specifications

Table 85. Starrett T-Handle Tap Wrench Sales (K Units), Revenue (\$ Million), Price (US\$/Unit) and Gross Margin (2018-2023)

Table 86. Starrett Main Business

Table 87. Starrett Latest Developments

Table 88. Greenfield Industries Basic Information, T-Handle Tap Wrench Manufacturing Base, Sales Area and Its Competitors

Table 89. Greenfield Industries T-Handle Tap Wrench Product Portfolios and Specifications

Table 90. Greenfield Industries T-Handle Tap Wrench Sales (K Units), Revenue (\$ Million), Price (US\$/Unit) and Gross Margin (2018-2023)

Table 91. Greenfield Industries Main Business

Table 92. Greenfield Industries Latest Developments

Table 93. GEARWRENCH Basic Information, T-Handle Tap Wrench Manufacturing

Base, Sales Area and Its Competitors

Table 94. GEARWRENCH T-Handle Tap Wrench Product Portfolios and Specifications

Table 95. GEARWRENCH T-Handle Tap Wrench Sales (K Units), Revenue (\$ Million),

Price (US\$/Unit) and Gross Margin (2018-2023)

Table 96. GEARWRENCH Main Business

Table 97. GEARWRENCH Latest Developments

Table 98. Cedarberg Basic Information, T-Handle Tap Wrench Manufacturing Base,

Sales Area and Its Competitors

Table 99. Cedarberg T-Handle Tap Wrench Product Portfolios and Specifications

Table 100. Cedarberg T-Handle Tap Wrench Sales (K Units), Revenue (\$ Million), Price (US\$/Unit) and Gross Margin (2018-2023)

Table 101. Cedarberg Main Business

Table 102. Cedarberg Latest Developments



Table 103. General Tools & Instruments Basic Information, T-Handle Tap Wrench Manufacturing Base, Sales Area and Its Competitors

Table 104. General Tools & Instruments T-Handle Tap Wrench Product Portfolios and Specifications

Table 105. General Tools & Instruments T-Handle Tap Wrench Sales (K Units),

Revenue (\$ Million), Price (US\$/Unit) and Gross Margin (2018-2023)

Table 106. General Tools & Instruments Main Business

Table 107. General Tools & Instruments Latest Developments

Table 108. EXACT Basic Information, T-Handle Tap Wrench Manufacturing Base, Sales Area and Its Competitors

Table 109. EXACT T-Handle Tap Wrench Product Portfolios and Specifications

Table 110. EXACT T-Handle Tap Wrench Sales (K Units), Revenue (\$ Million), Price (US\$/Unit) and Gross Margin (2018-2023)

Table 111. EXACT Main Business

Table 112. EXACT Latest Developments

Table 113. Facom Basic Information, T-Handle Tap Wrench Manufacturing Base, Sales Area and Its Competitors

Table 114. Facom T-Handle Tap Wrench Product Portfolios and Specifications

Table 115. Facom T-Handle Tap Wrench Sales (K Units), Revenue (\$ Million), Price (US\$/Unit) and Gross Margin (2018-2023)

Table 116. Facom Main Business

Table 117. Facom Latest Developments

Table 118. Sowa Tool Basic Information, T-Handle Tap Wrench Manufacturing Base,

Sales Area and Its Competitors

Table 119. Sowa Tool T-Handle Tap Wrench Product Portfolios and Specifications

Table 120. Sowa Tool T-Handle Tap Wrench Sales (K Units), Revenue (\$ Million), Price (US\$/Unit) and Gross Margin (2018-2023)

Table 121. Sowa Tool Main Business

Table 122. Sowa Tool Latest Developments

Table 123. Minerallac Company Basic Information, T-Handle Tap Wrench

Manufacturing Base, Sales Area and Its Competitors

Table 124. Minerallac Company T-Handle Tap Wrench Product Portfolios and Specifications

Table 125. Minerallac Company T-Handle Tap Wrench Sales (K Units), Revenue (\$ Million), Price (US\$/Unit) and Gross Margin (2018-2023)

Table 126. Minerallac Company Main Business

Table 127. Minerallac Company Latest Developments

Table 128. Associated Fastening Products Basic Information, T-Handle Tap Wrench Manufacturing Base, Sales Area and Its Competitors



Table 129. Associated Fastening Products T-Handle Tap Wrench Product Portfolios and Specifications

Table 130. Associated Fastening Products T-Handle Tap Wrench Sales (K Units),

Revenue (\$ Million), Price (US\$/Unit) and Gross Margin (2018-2023)

Table 131. Associated Fastening Products Main Business

Table 132. Associated Fastening Products Latest Developments

Table 133. Ruko GmbH Basic Information, T-Handle Tap Wrench Manufacturing Base,

Sales Area and Its Competitors

Table 134. Ruko GmbH T-Handle Tap Wrench Product Portfolios and Specifications

Table 135. Ruko GmbH T-Handle Tap Wrench Sales (K Units), Revenue (\$ Million),

Price (US\$/Unit) and Gross Margin (2018-2023)

Table 136. Ruko GmbH Main Business

Table 137. Ruko GmbH Latest Developments

Table 138. Carmon Basic Information, T-Handle Tap Wrench Manufacturing Base,

Sales Area and Its Competitors

Table 139. Carmon T-Handle Tap Wrench Product Portfolios and Specifications

Table 140. Carmon T-Handle Tap Wrench Sales (K Units), Revenue (\$ Million), Price

(US\$/Unit) and Gross Margin (2018-2023)

Table 141. Carmon Main Business

Table 142. Carmon Latest Developments

Table 143. VOLKEL Basic Information, T-Handle Tap Wrench Manufacturing Base,

Sales Area and Its Competitors

Table 144. VOLKEL T-Handle Tap Wrench Product Portfolios and Specifications

Table 145. VOLKEL T-Handle Tap Wrench Sales (K Units), Revenue (\$ Million), Price

(US\$/Unit) and Gross Margin (2018-2023)

Table 146. VOLKEL Main Business

Table 147. VOLKEL Latest Developments



List Of Figures

LIST OF FIGURES

- Figure 1. Picture of T-Handle Tap Wrench
- Figure 2. T-Handle Tap Wrench Report Years Considered
- Figure 3. Research Objectives
- Figure 4. Research Methodology
- Figure 5. Research Process and Data Source
- Figure 6. Global T-Handle Tap Wrench Sales Growth Rate 2018-2029 (K Units)
- Figure 7. Global T-Handle Tap Wrench Revenue Growth Rate 2018-2029 (\$ Millions)
- Figure 8. T-Handle Tap Wrench Sales by Region (2018, 2022 & 2029) & (\$ Millions)
- Figure 9. Product Picture of Small Size
- Figure 10. Product Picture of Large Size
- Figure 11. Global T-Handle Tap Wrench Sales Market Share by Type in 2022
- Figure 12. Global T-Handle Tap Wrench Revenue Market Share by Type (2018-2023)
- Figure 13. T-Handle Tap Wrench Consumed in Industrial
- Figure 14. Global T-Handle Tap Wrench Market: Industrial (2018-2023) & (K Units)
- Figure 15. T-Handle Tap Wrench Consumed in Commercial
- Figure 16. Global T-Handle Tap Wrench Market: Commercial (2018-2023) & (K Units)
- Figure 17. T-Handle Tap Wrench Consumed in Residential
- Figure 18. Global T-Handle Tap Wrench Market: Residential (2018-2023) & (K Units)
- Figure 19. Global T-Handle Tap Wrench Sales Market Share by Application (2022)
- Figure 20. Global T-Handle Tap Wrench Revenue Market Share by Application in 2022
- Figure 21. T-Handle Tap Wrench Sales Market by Company in 2022 (K Units)
- Figure 22. Global T-Handle Tap Wrench Sales Market Share by Company in 2022
- Figure 23. T-Handle Tap Wrench Revenue Market by Company in 2022 (\$ Million)
- Figure 24. Global T-Handle Tap Wrench Revenue Market Share by Company in 2022
- Figure 25. Global T-Handle Tap Wrench Sales Market Share by Geographic Region (2018-2023)
- Figure 26. Global T-Handle Tap Wrench Revenue Market Share by Geographic Region in 2022
- Figure 27. Americas T-Handle Tap Wrench Sales 2018-2023 (K Units)
- Figure 28. Americas T-Handle Tap Wrench Revenue 2018-2023 (\$ Millions)
- Figure 29. APAC T-Handle Tap Wrench Sales 2018-2023 (K Units)
- Figure 30. APAC T-Handle Tap Wrench Revenue 2018-2023 (\$ Millions)
- Figure 31. Europe T-Handle Tap Wrench Sales 2018-2023 (K Units)
- Figure 32. Europe T-Handle Tap Wrench Revenue 2018-2023 (\$ Millions)
- Figure 33. Middle East & Africa T-Handle Tap Wrench Sales 2018-2023 (K Units)



- Figure 34. Middle East & Africa T-Handle Tap Wrench Revenue 2018-2023 (\$ Millions)
- Figure 35. Americas T-Handle Tap Wrench Sales Market Share by Country in 2022
- Figure 36. Americas T-Handle Tap Wrench Revenue Market Share by Country in 2022
- Figure 37. Americas T-Handle Tap Wrench Sales Market Share by Type (2018-2023)
- Figure 38. Americas T-Handle Tap Wrench Sales Market Share by Application (2018-2023)
- Figure 39. United States T-Handle Tap Wrench Revenue Growth 2018-2023 (\$ Millions)
- Figure 40. Canada T-Handle Tap Wrench Revenue Growth 2018-2023 (\$ Millions)
- Figure 41. Mexico T-Handle Tap Wrench Revenue Growth 2018-2023 (\$ Millions)
- Figure 42. Brazil T-Handle Tap Wrench Revenue Growth 2018-2023 (\$ Millions)
- Figure 43. APAC T-Handle Tap Wrench Sales Market Share by Region in 2022
- Figure 44. APAC T-Handle Tap Wrench Revenue Market Share by Regions in 2022
- Figure 45. APAC T-Handle Tap Wrench Sales Market Share by Type (2018-2023)
- Figure 46. APAC T-Handle Tap Wrench Sales Market Share by Application (2018-2023)
- Figure 47. China T-Handle Tap Wrench Revenue Growth 2018-2023 (\$ Millions)
- Figure 48. Japan T-Handle Tap Wrench Revenue Growth 2018-2023 (\$ Millions)
- Figure 49. South Korea T-Handle Tap Wrench Revenue Growth 2018-2023 (\$ Millions)
- Figure 50. Southeast Asia T-Handle Tap Wrench Revenue Growth 2018-2023 (\$ Millions)
- Figure 51. India T-Handle Tap Wrench Revenue Growth 2018-2023 (\$ Millions)
- Figure 52. Australia T-Handle Tap Wrench Revenue Growth 2018-2023 (\$ Millions)
- Figure 53. China Taiwan T-Handle Tap Wrench Revenue Growth 2018-2023 (\$ Millions)
- Figure 54. Europe T-Handle Tap Wrench Sales Market Share by Country in 2022
- Figure 55. Europe T-Handle Tap Wrench Revenue Market Share by Country in 2022
- Figure 56. Europe T-Handle Tap Wrench Sales Market Share by Type (2018-2023)
- Figure 57. Europe T-Handle Tap Wrench Sales Market Share by Application (2018-2023)
- Figure 58. Germany T-Handle Tap Wrench Revenue Growth 2018-2023 (\$ Millions)
- Figure 59. France T-Handle Tap Wrench Revenue Growth 2018-2023 (\$ Millions)
- Figure 60. UK T-Handle Tap Wrench Revenue Growth 2018-2023 (\$ Millions)
- Figure 61. Italy T-Handle Tap Wrench Revenue Growth 2018-2023 (\$ Millions)
- Figure 62. Russia T-Handle Tap Wrench Revenue Growth 2018-2023 (\$ Millions)
- Figure 63. Middle East & Africa T-Handle Tap Wrench Sales Market Share by Country in 2022
- Figure 64. Middle East & Africa T-Handle Tap Wrench Revenue Market Share by Country in 2022
- Figure 65. Middle East & Africa T-Handle Tap Wrench Sales Market Share by Type (2018-2023)
- Figure 66. Middle East & Africa T-Handle Tap Wrench Sales Market Share by



Application (2018-2023)

Figure 67. Egypt T-Handle Tap Wrench Revenue Growth 2018-2023 (\$ Millions)

Figure 68. South Africa T-Handle Tap Wrench Revenue Growth 2018-2023 (\$ Millions)

Figure 69. Israel T-Handle Tap Wrench Revenue Growth 2018-2023 (\$ Millions)

Figure 70. Turkey T-Handle Tap Wrench Revenue Growth 2018-2023 (\$ Millions)

Figure 71. GCC Country T-Handle Tap Wrench Revenue Growth 2018-2023 (\$ Millions)

Figure 72. Manufacturing Cost Structure Analysis of T-Handle Tap Wrench in 2022

Figure 73. Manufacturing Process Analysis of T-Handle Tap Wrench

Figure 74. Industry Chain Structure of T-Handle Tap Wrench

Figure 75. Channels of Distribution

Figure 76. Global T-Handle Tap Wrench Sales Market Forecast by Region (2024-2029)

Figure 77. Global T-Handle Tap Wrench Revenue Market Share Forecast by Region (2024-2029)

Figure 78. Global T-Handle Tap Wrench Sales Market Share Forecast by Type (2024-2029)

Figure 79. Global T-Handle Tap Wrench Revenue Market Share Forecast by Type (2024-2029)

Figure 80. Global T-Handle Tap Wrench Sales Market Share Forecast by Application (2024-2029)

Figure 81. Global T-Handle Tap Wrench Revenue Market Share Forecast by Application (2024-2029)



I would like to order

Product name: Global T-Handle Tap Wrench Market Growth 2023-2029
Product link: https://marketpublishers.com/r/GF2499E8065AEN.html

Price: US\$ 3,660.00 (Single User License / Electronic Delivery)

If you want to order Corporate License or Hard Copy, please, contact our Customer

Service:

info@marketpublishers.com

Payment

To pay by Credit Card (Visa, MasterCard, American Express, PayPal), please, click button on product page https://marketpublishers.com/r/GF2499E8065AEN.html

To pay by Wire Transfer, please, fill in your contact details in the form below:

riist name.		
Last name:		
Email:		
Company:		
Address:		
City:		
Zip code:		
Country:		
Tel:		
Fax:		
Your message:		
	**All fields are required	
	Custumer signature	

Please, note that by ordering from marketpublishers.com you are agreeing to our Terms & Conditions at https://marketpublishers.com/docs/terms.html

To place an order via fax simply print this form, fill in the information below and fax the completed form to +44 20 7900 3970