

Global Syringe Needle Destroyer Market Growth 2023-2029

https://marketpublishers.com/r/G0B6CDFEE6E5EN.html

Date: October 2023

Pages: 102

Price: US\$ 3,660.00 (Single User License)

ID: G0B6CDFEE6E5EN

Abstracts

The report requires updating with new data and is sent in 48 hours after order is placed.

According to our LPI (LP Information) latest study, the global Syringe Needle Destroyer market size was valued at US\$ million in 2022. With growing demand in downstream market, the Syringe Needle Destroyer is forecast to a readjusted size of US\$ million by 2029 with a CAGR of % during review period.

The research report highlights the growth potential of the global Syringe Needle Destroyer market. Syringe Needle Destroyer are expected to show stable growth in the future market. However, product differentiation, reducing costs, and supply chain optimization remain crucial for the widespread adoption of Syringe Needle Destroyer. Market players need to invest in research and development, forge strategic partnerships, and align their offerings with evolving consumer preferences to capitalize on the immense opportunities presented by the Syringe Needle Destroyer market.

Key Features:

The report on Syringe Needle Destroyer market reflects various aspects and provide valuable insights into the industry.

Market Size and Growth: The research report provide an overview of the current size and growth of the Syringe Needle Destroyer market. It may include historical data, market segmentation by Type (e.g., Manual, Automatic), and regional breakdowns.

Market Drivers and Challenges: The report can identify and analyse the factors driving the growth of the Syringe Needle Destroyer market, such as government regulations,



environmental concerns, technological advancements, and changing consumer preferences. It can also highlight the challenges faced by the industry, including infrastructure limitations, range anxiety, and high upfront costs.

Competitive Landscape: The research report provides analysis of the competitive landscape within the Syringe Needle Destroyer market. It includes profiles of key players, their market share, strategies, and product offerings. The report can also highlight emerging players and their potential impact on the market.

Technological Developments: The research report can delve into the latest technological developments in the Syringe Needle Destroyer industry. This include advancements in Syringe Needle Destroyer technology, Syringe Needle Destroyer new entrants, Syringe Needle Destroyer new investment, and other innovations that are shaping the future of Syringe Needle Destroyer.

Downstream Procumbent Preference: The report can shed light on customer procumbent behaviour and adoption trends in the Syringe Needle Destroyer market. It includes factors influencing customer 'purchasing decisions, preferences for Syringe Needle Destroyer product.

Government Policies and Incentives: The research report analyse the impact of government policies and incentives on the Syringe Needle Destroyer market. This may include an assessment of regulatory frameworks, subsidies, tax incentives, and other measures aimed at promoting Syringe Needle Destroyer market. The report also evaluates the effectiveness of these policies in driving market growth.

Environmental Impact and Sustainability: The research report assess the environmental impact and sustainability aspects of the Syringe Needle Destroyer market.

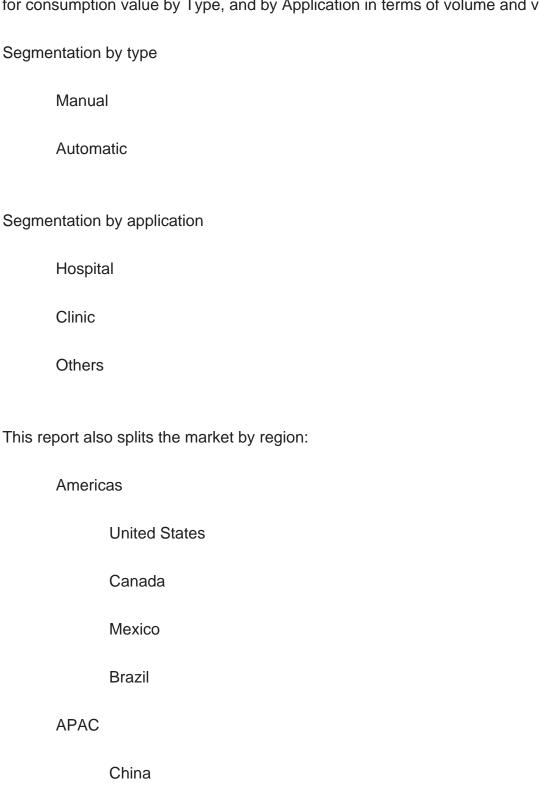
Market Forecasts and Future Outlook: Based on the analysis conducted, the research report provide market forecasts and outlook for the Syringe Needle Destroyer industry. This includes projections of market size, growth rates, regional trends, and predictions on technological advancements and policy developments.

Recommendations and Opportunities: The report conclude with recommendations for industry stakeholders, policymakers, and investors. It highlights potential opportunities for market players to capitalize on emerging trends, overcome challenges, and contribute to the growth and development of the Syringe Needle Destroyer market.



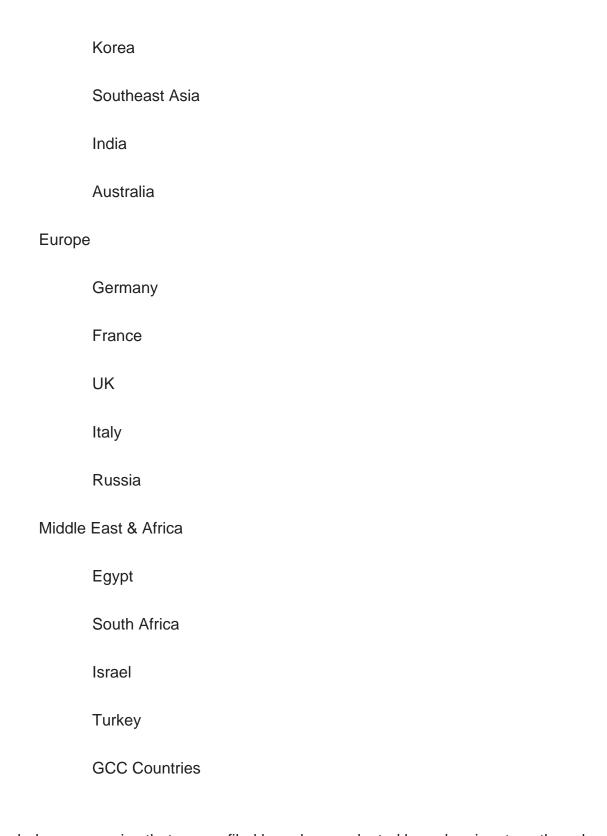
Market Segmentation:

Syringe Needle Destroyer market is split by Type and by Application. For the period 2018-2029, the growth among segments provides accurate calculations and forecasts for consumption value by Type, and by Application in terms of volume and value.



Japan

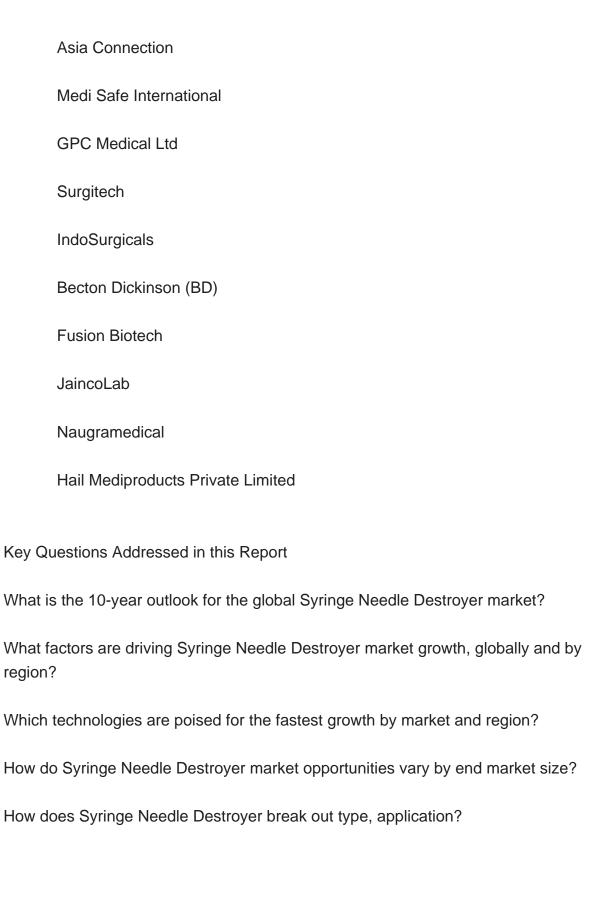




The below companies that are profiled have been selected based on inputs gathered from primary experts and analyzing the company's coverage, product portfolio, its market penetration.

Narang Medical Ltd







Contents

1 SCOPE OF THE REPORT

- 1.1 Market Introduction
- 1.2 Years Considered
- 1.3 Research Objectives
- 1.4 Market Research Methodology
- 1.5 Research Process and Data Source
- 1.6 Economic Indicators
- 1.7 Currency Considered
- 1.8 Market Estimation Caveats

2 EXECUTIVE SUMMARY

- 2.1 World Market Overview
 - 2.1.1 Global Syringe Needle Destroyer Annual Sales 2018-2029
- 2.1.2 World Current & Future Analysis for Syringe Needle Destroyer by Geographic Region, 2018, 2022 & 2029
- 2.1.3 World Current & Future Analysis for Syringe Needle Destroyer by Country/Region, 2018, 2022 & 2029
- 2.2 Syringe Needle Destroyer Segment by Type
 - 2.2.1 Manual
 - 2.2.2 Automatic
- 2.3 Syringe Needle Destroyer Sales by Type
 - 2.3.1 Global Syringe Needle Destroyer Sales Market Share by Type (2018-2023)
- 2.3.2 Global Syringe Needle Destroyer Revenue and Market Share by Type (2018-2023)
- 2.3.3 Global Syringe Needle Destroyer Sale Price by Type (2018-2023)
- 2.4 Syringe Needle Destroyer Segment by Application
 - 2.4.1 Hospital
 - 2.4.2 Clinic
 - 2.4.3 Others
- 2.5 Syringe Needle Destroyer Sales by Application
 - 2.5.1 Global Syringe Needle Destroyer Sale Market Share by Application (2018-2023)
- 2.5.2 Global Syringe Needle Destroyer Revenue and Market Share by Application (2018-2023)
- 2.5.3 Global Syringe Needle Destroyer Sale Price by Application (2018-2023)



3 GLOBAL SYRINGE NEEDLE DESTROYER BY COMPANY

- 3.1 Global Syringe Needle Destroyer Breakdown Data by Company
 - 3.1.1 Global Syringe Needle Destroyer Annual Sales by Company (2018-2023)
- 3.1.2 Global Syringe Needle Destroyer Sales Market Share by Company (2018-2023)
- 3.2 Global Syringe Needle Destroyer Annual Revenue by Company (2018-2023)
 - 3.2.1 Global Syringe Needle Destroyer Revenue by Company (2018-2023)
- 3.2.2 Global Syringe Needle Destroyer Revenue Market Share by Company (2018-2023)
- 3.3 Global Syringe Needle Destroyer Sale Price by Company
- 3.4 Key Manufacturers Syringe Needle Destroyer Producing Area Distribution, Sales Area, Product Type
 - 3.4.1 Key Manufacturers Syringe Needle Destroyer Product Location Distribution
 - 3.4.2 Players Syringe Needle Destroyer Products Offered
- 3.5 Market Concentration Rate Analysis
 - 3.5.1 Competition Landscape Analysis
 - 3.5.2 Concentration Ratio (CR3, CR5 and CR10) & (2018-2023)
- 3.6 New Products and Potential Entrants
- 3.7 Mergers & Acquisitions, Expansion

4 WORLD HISTORIC REVIEW FOR SYRINGE NEEDLE DESTROYER BY GEOGRAPHIC REGION

- 4.1 World Historic Syringe Needle Destroyer Market Size by Geographic Region (2018-2023)
- 4.1.1 Global Syringe Needle Destroyer Annual Sales by Geographic Region (2018-2023)
- 4.1.2 Global Syringe Needle Destroyer Annual Revenue by Geographic Region (2018-2023)
- 4.2 World Historic Syringe Needle Destroyer Market Size by Country/Region (2018-2023)
 - 4.2.1 Global Syringe Needle Destroyer Annual Sales by Country/Region (2018-2023)
- 4.2.2 Global Syringe Needle Destroyer Annual Revenue by Country/Region (2018-2023)
- 4.3 Americas Syringe Needle Destroyer Sales Growth
- 4.4 APAC Syringe Needle Destroyer Sales Growth
- 4.5 Europe Syringe Needle Destroyer Sales Growth
- 4.6 Middle East & Africa Syringe Needle Destroyer Sales Growth



5 AMERICAS

- 5.1 Americas Syringe Needle Destroyer Sales by Country
 - 5.1.1 Americas Syringe Needle Destroyer Sales by Country (2018-2023)
- 5.1.2 Americas Syringe Needle Destroyer Revenue by Country (2018-2023)
- 5.2 Americas Syringe Needle Destroyer Sales by Type
- 5.3 Americas Syringe Needle Destroyer Sales by Application
- 5.4 United States
- 5.5 Canada
- 5.6 Mexico
- 5.7 Brazil

6 APAC

- 6.1 APAC Syringe Needle Destroyer Sales by Region
 - 6.1.1 APAC Syringe Needle Destroyer Sales by Region (2018-2023)
 - 6.1.2 APAC Syringe Needle Destroyer Revenue by Region (2018-2023)
- 6.2 APAC Syringe Needle Destroyer Sales by Type
- 6.3 APAC Syringe Needle Destroyer Sales by Application
- 6.4 China
- 6.5 Japan
- 6.6 South Korea
- 6.7 Southeast Asia
- 6.8 India
- 6.9 Australia
- 6.10 China Taiwan

7 EUROPE

- 7.1 Europe Syringe Needle Destroyer by Country
 - 7.1.1 Europe Syringe Needle Destroyer Sales by Country (2018-2023)
 - 7.1.2 Europe Syringe Needle Destroyer Revenue by Country (2018-2023)
- 7.2 Europe Syringe Needle Destroyer Sales by Type
- 7.3 Europe Syringe Needle Destroyer Sales by Application
- 7.4 Germany
- 7.5 France
- 7.6 UK
- 7.7 Italy
- 7.8 Russia



8 MIDDLE EAST & AFRICA

- 8.1 Middle East & Africa Syringe Needle Destroyer by Country
 - 8.1.1 Middle East & Africa Syringe Needle Destroyer Sales by Country (2018-2023)
 - 8.1.2 Middle East & Africa Syringe Needle Destroyer Revenue by Country (2018-2023)
- 8.2 Middle East & Africa Syringe Needle Destroyer Sales by Type
- 8.3 Middle East & Africa Syringe Needle Destroyer Sales by Application
- 8.4 Egypt
- 8.5 South Africa
- 8.6 Israel
- 8.7 Turkey
- 8.8 GCC Countries

9 MARKET DRIVERS, CHALLENGES AND TRENDS

- 9.1 Market Drivers & Growth Opportunities
- 9.2 Market Challenges & Risks
- 9.3 Industry Trends

10 MANUFACTURING COST STRUCTURE ANALYSIS

- 10.1 Raw Material and Suppliers
- 10.2 Manufacturing Cost Structure Analysis of Syringe Needle Destroyer
- 10.3 Manufacturing Process Analysis of Syringe Needle Destroyer
- 10.4 Industry Chain Structure of Syringe Needle Destroyer

11 MARKETING, DISTRIBUTORS AND CUSTOMER

- 11.1 Sales Channel
 - 11.1.1 Direct Channels
 - 11.1.2 Indirect Channels
- 11.2 Syringe Needle Destroyer Distributors
- 11.3 Syringe Needle Destroyer Customer

12 WORLD FORECAST REVIEW FOR SYRINGE NEEDLE DESTROYER BY GEOGRAPHIC REGION

12.1 Global Syringe Needle Destroyer Market Size Forecast by Region



- 12.1.1 Global Syringe Needle Destroyer Forecast by Region (2024-2029)
- 12.1.2 Global Syringe Needle Destroyer Annual Revenue Forecast by Region (2024-2029)
- 12.2 Americas Forecast by Country
- 12.3 APAC Forecast by Region
- 12.4 Europe Forecast by Country
- 12.5 Middle East & Africa Forecast by Country
- 12.6 Global Syringe Needle Destroyer Forecast by Type
- 12.7 Global Syringe Needle Destroyer Forecast by Application

13 KEY PLAYERS ANALYSIS

- 13.1 Narang Medical Ltd
 - 13.1.1 Narang Medical Ltd Company Information
- 13.1.2 Narang Medical Ltd Syringe Needle Destroyer Product Portfolios and Specifications
- 13.1.3 Narang Medical Ltd Syringe Needle Destroyer Sales, Revenue, Price and Gross Margin (2018-2023)
 - 13.1.4 Narang Medical Ltd Main Business Overview
 - 13.1.5 Narang Medical Ltd Latest Developments
- 13.2 Asia Connection
 - 13.2.1 Asia Connection Company Information
- 13.2.2 Asia Connection Syringe Needle Destroyer Product Portfolios and Specifications
- 13.2.3 Asia Connection Syringe Needle Destroyer Sales, Revenue, Price and Gross Margin (2018-2023)
 - 13.2.4 Asia Connection Main Business Overview
 - 13.2.5 Asia Connection Latest Developments
- 13.3 Medi Safe International
- 13.3.1 Medi Safe International Company Information
- 13.3.2 Medi Safe International Syringe Needle Destroyer Product Portfolios and Specifications
- 13.3.3 Medi Safe International Syringe Needle Destroyer Sales, Revenue, Price and Gross Margin (2018-2023)
 - 13.3.4 Medi Safe International Main Business Overview
 - 13.3.5 Medi Safe International Latest Developments
- 13.4 GPC Medical Ltd
 - 13.4.1 GPC Medical Ltd Company Information
 - 13.4.2 GPC Medical Ltd Syringe Needle Destroyer Product Portfolios and



Specifications

- 13.4.3 GPC Medical Ltd Syringe Needle Destroyer Sales, Revenue, Price and Gross Margin (2018-2023)
 - 13.4.4 GPC Medical Ltd Main Business Overview
 - 13.4.5 GPC Medical Ltd Latest Developments
- 13.5 Surgitech
 - 13.5.1 Surgitech Company Information
 - 13.5.2 Surgitech Syringe Needle Destroyer Product Portfolios and Specifications
- 13.5.3 Surgitech Syringe Needle Destroyer Sales, Revenue, Price and Gross Margin (2018-2023)
 - 13.5.4 Surgitech Main Business Overview
 - 13.5.5 Surgitech Latest Developments
- 13.6 IndoSurgicals
 - 13.6.1 IndoSurgicals Company Information
 - 13.6.2 IndoSurgicals Syringe Needle Destroyer Product Portfolios and Specifications
- 13.6.3 IndoSurgicals Syringe Needle Destroyer Sales, Revenue, Price and Gross Margin (2018-2023)
 - 13.6.4 IndoSurgicals Main Business Overview
 - 13.6.5 IndoSurgicals Latest Developments
- 13.7 Becton Dickinson (BD)
 - 13.7.1 Becton Dickinson (BD) Company Information
- 13.7.2 Becton Dickinson (BD) Syringe Needle Destroyer Product Portfolios and Specifications
- 13.7.3 Becton Dickinson (BD) Syringe Needle Destroyer Sales, Revenue, Price and Gross Margin (2018-2023)
 - 13.7.4 Becton Dickinson (BD) Main Business Overview
 - 13.7.5 Becton Dickinson (BD) Latest Developments
- 13.8 Fusion Biotech
 - 13.8.1 Fusion Biotech Company Information
 - 13.8.2 Fusion Biotech Syringe Needle Destroyer Product Portfolios and Specifications
- 13.8.3 Fusion Biotech Syringe Needle Destroyer Sales, Revenue, Price and Gross Margin (2018-2023)
 - 13.8.4 Fusion Biotech Main Business Overview
 - 13.8.5 Fusion Biotech Latest Developments
- 13.9 JaincoLab
 - 13.9.1 JaincoLab Company Information
 - 13.9.2 JaincoLab Syringe Needle Destroyer Product Portfolios and Specifications
- 13.9.3 JaincoLab Syringe Needle Destroyer Sales, Revenue, Price and Gross Margin (2018-2023)



- 13.9.4 JaincoLab Main Business Overview
- 13.9.5 JaincoLab Latest Developments
- 13.10 Naugramedical
 - 13.10.1 Naugramedical Company Information
- 13.10.2 Naugramedical Syringe Needle Destroyer Product Portfolios and Specifications
- 13.10.3 Naugramedical Syringe Needle Destroyer Sales, Revenue, Price and Gross Margin (2018-2023)
 - 13.10.4 Naugramedical Main Business Overview
 - 13.10.5 Naugramedical Latest Developments
- 13.11 Hail Mediproducts Private Limited
 - 13.11.1 Hail Mediproducts Private Limited Company Information
- 13.11.2 Hail Mediproducts Private Limited Syringe Needle Destroyer Product Portfolios and Specifications
- 13.11.3 Hail Mediproducts Private Limited Syringe Needle Destroyer Sales, Revenue, Price and Gross Margin (2018-2023)
 - 13.11.4 Hail Mediproducts Private Limited Main Business Overview
 - 13.11.5 Hail Mediproducts Private Limited Latest Developments

14 RESEARCH FINDINGS AND CONCLUSION



List Of Tables

LIST OF TABLES

- Table 1. Syringe Needle Destroyer Annual Sales CAGR by Geographic Region (2018, 2022 & 2029) & (\$ millions)
- Table 2. Syringe Needle Destroyer Annual Sales CAGR by Country/Region (2018, 2022 & 2029) & (\$ millions)
- Table 3. Major Players of Manual
- Table 4. Major Players of Automatic
- Table 5. Global Syringe Needle Destroyer Sales by Type (2018-2023) & (K Units)
- Table 6. Global Syringe Needle Destroyer Sales Market Share by Type (2018-2023)
- Table 7. Global Syringe Needle Destroyer Revenue by Type (2018-2023) & (\$ million)
- Table 8. Global Syringe Needle Destroyer Revenue Market Share by Type (2018-2023)
- Table 9. Global Syringe Needle Destroyer Sale Price by Type (2018-2023) & (US\$/Unit)
- Table 10. Global Syringe Needle Destroyer Sales by Application (2018-2023) & (K Units)
- Table 11. Global Syringe Needle Destroyer Sales Market Share by Application (2018-2023)
- Table 12. Global Syringe Needle Destroyer Revenue by Application (2018-2023)
- Table 13. Global Syringe Needle Destroyer Revenue Market Share by Application (2018-2023)
- Table 14. Global Syringe Needle Destroyer Sale Price by Application (2018-2023) & (US\$/Unit)
- Table 15. Global Syringe Needle Destroyer Sales by Company (2018-2023) & (K Units)
- Table 16. Global Syringe Needle Destroyer Sales Market Share by Company (2018-2023)
- Table 17. Global Syringe Needle Destroyer Revenue by Company (2018-2023) (\$ Millions)
- Table 18. Global Syringe Needle Destroyer Revenue Market Share by Company (2018-2023)
- Table 19. Global Syringe Needle Destroyer Sale Price by Company (2018-2023) & (US\$/Unit)
- Table 20. Key Manufacturers Syringe Needle Destroyer Producing Area Distribution and Sales Area
- Table 21. Players Syringe Needle Destroyer Products Offered
- Table 22. Syringe Needle Destroyer Concentration Ratio (CR3, CR5 and CR10) & (2018-2023)
- Table 23. New Products and Potential Entrants



- Table 24. Mergers & Acquisitions, Expansion
- Table 25. Global Syringe Needle Destroyer Sales by Geographic Region (2018-2023) & (K Units)
- Table 26. Global Syringe Needle Destroyer Sales Market Share Geographic Region (2018-2023)
- Table 27. Global Syringe Needle Destroyer Revenue by Geographic Region (2018-2023) & (\$ millions)
- Table 28. Global Syringe Needle Destroyer Revenue Market Share by Geographic Region (2018-2023)
- Table 29. Global Syringe Needle Destroyer Sales by Country/Region (2018-2023) & (K Units)
- Table 30. Global Syringe Needle Destroyer Sales Market Share by Country/Region (2018-2023)
- Table 31. Global Syringe Needle Destroyer Revenue by Country/Region (2018-2023) & (\$ millions)
- Table 32. Global Syringe Needle Destroyer Revenue Market Share by Country/Region (2018-2023)
- Table 33. Americas Syringe Needle Destroyer Sales by Country (2018-2023) & (K Units)
- Table 34. Americas Syringe Needle Destroyer Sales Market Share by Country (2018-2023)
- Table 35. Americas Syringe Needle Destroyer Revenue by Country (2018-2023) & (\$ Millions)
- Table 36. Americas Syringe Needle Destroyer Revenue Market Share by Country (2018-2023)
- Table 37. Americas Syringe Needle Destroyer Sales by Type (2018-2023) & (K Units)
- Table 38. Americas Syringe Needle Destroyer Sales by Application (2018-2023) & (K Units)
- Table 39. APAC Syringe Needle Destroyer Sales by Region (2018-2023) & (K Units)
- Table 40. APAC Syringe Needle Destroyer Sales Market Share by Region (2018-2023)
- Table 41. APAC Syringe Needle Destroyer Revenue by Region (2018-2023) & (\$ Millions)
- Table 42. APAC Syringe Needle Destroyer Revenue Market Share by Region (2018-2023)
- Table 43. APAC Syringe Needle Destroyer Sales by Type (2018-2023) & (K Units)
- Table 44. APAC Syringe Needle Destroyer Sales by Application (2018-2023) & (K Units)
- Table 45. Europe Syringe Needle Destroyer Sales by Country (2018-2023) & (K Units)
- Table 46. Europe Syringe Needle Destroyer Sales Market Share by Country



(2018-2023)

Table 47. Europe Syringe Needle Destroyer Revenue by Country (2018-2023) & (\$ Millions)

Table 48. Europe Syringe Needle Destroyer Revenue Market Share by Country (2018-2023)

Table 49. Europe Syringe Needle Destroyer Sales by Type (2018-2023) & (K Units)

Table 50. Europe Syringe Needle Destroyer Sales by Application (2018-2023) & (K Units)

Table 51. Middle East & Africa Syringe Needle Destroyer Sales by Country (2018-2023) & (K Units)

Table 52. Middle East & Africa Syringe Needle Destroyer Sales Market Share by Country (2018-2023)

Table 53. Middle East & Africa Syringe Needle Destroyer Revenue by Country (2018-2023) & (\$ Millions)

Table 54. Middle East & Africa Syringe Needle Destroyer Revenue Market Share by Country (2018-2023)

Table 55. Middle East & Africa Syringe Needle Destroyer Sales by Type (2018-2023) & (K Units)

Table 56. Middle East & Africa Syringe Needle Destroyer Sales by Application (2018-2023) & (K Units)

Table 57. Key Market Drivers & Growth Opportunities of Syringe Needle Destroyer

Table 58. Key Market Challenges & Risks of Syringe Needle Destroyer

Table 59. Key Industry Trends of Syringe Needle Destroyer

Table 60. Syringe Needle Destroyer Raw Material

Table 61. Key Suppliers of Raw Materials

Table 62. Syringe Needle Destroyer Distributors List

Table 63. Syringe Needle Destroyer Customer List

Table 64. Global Syringe Needle Destroyer Sales Forecast by Region (2024-2029) & (K Units)

Table 65. Global Syringe Needle Destroyer Revenue Forecast by Region (2024-2029) & (\$ millions)

Table 66. Americas Syringe Needle Destroyer Sales Forecast by Country (2024-2029) & (K Units)

Table 67. Americas Syringe Needle Destroyer Revenue Forecast by Country (2024-2029) & (\$ millions)

Table 68. APAC Syringe Needle Destroyer Sales Forecast by Region (2024-2029) & (K Units)

Table 69. APAC Syringe Needle Destroyer Revenue Forecast by Region (2024-2029) & (\$ millions)



Table 70. Europe Syringe Needle Destroyer Sales Forecast by Country (2024-2029) & (K Units)

Table 71. Europe Syringe Needle Destroyer Revenue Forecast by Country (2024-2029) & (\$ millions)

Table 72. Middle East & Africa Syringe Needle Destroyer Sales Forecast by Country (2024-2029) & (K Units)

Table 73. Middle East & Africa Syringe Needle Destroyer Revenue Forecast by Country (2024-2029) & (\$ millions)

Table 74. Global Syringe Needle Destroyer Sales Forecast by Type (2024-2029) & (K Units)

Table 75. Global Syringe Needle Destroyer Revenue Forecast by Type (2024-2029) & (\$ Millions)

Table 76. Global Syringe Needle Destroyer Sales Forecast by Application (2024-2029) & (K Units)

Table 77. Global Syringe Needle Destroyer Revenue Forecast by Application (2024-2029) & (\$ Millions)

Table 78. Narang Medical Ltd Basic Information, Syringe Needle Destroyer Manufacturing Base, Sales Area and Its Competitors

Table 79. Narang Medical Ltd Syringe Needle Destroyer Product Portfolios and Specifications

Table 80. Narang Medical Ltd Syringe Needle Destroyer Sales (K Units), Revenue (\$ Million), Price (US\$/Unit) and Gross Margin (2018-2023)

Table 81. Narang Medical Ltd Main Business

Table 82. Narang Medical Ltd Latest Developments

Table 83. Asia Connection Basic Information, Syringe Needle Destroyer Manufacturing Base, Sales Area and Its Competitors

Table 84. Asia Connection Syringe Needle Destroyer Product Portfolios and Specifications

Table 85. Asia Connection Syringe Needle Destroyer Sales (K Units), Revenue (\$ Million), Price (US\$/Unit) and Gross Margin (2018-2023)

Table 86. Asia Connection Main Business

Table 87. Asia Connection Latest Developments

Table 88. Medi Safe International Basic Information, Syringe Needle Destroyer Manufacturing Base, Sales Area and Its Competitors

Table 89. Medi Safe International Syringe Needle Destroyer Product Portfolios and Specifications

Table 90. Medi Safe International Syringe Needle Destroyer Sales (K Units), Revenue (\$ Million), Price (US\$/Unit) and Gross Margin (2018-2023)

Table 91. Medi Safe International Main Business



Table 92. Medi Safe International Latest Developments

Table 93. GPC Medical Ltd Basic Information, Syringe Needle Destroyer Manufacturing Base, Sales Area and Its Competitors

Table 94. GPC Medical Ltd Syringe Needle Destroyer Product Portfolios and Specifications

Table 95. GPC Medical Ltd Syringe Needle Destroyer Sales (K Units), Revenue (\$ Million), Price (US\$/Unit) and Gross Margin (2018-2023)

Table 96. GPC Medical Ltd Main Business

Table 97. GPC Medical Ltd Latest Developments

Table 98. Surgitech Basic Information, Syringe Needle Destroyer Manufacturing Base, Sales Area and Its Competitors

Table 99. Surgitech Syringe Needle Destroyer Product Portfolios and Specifications

Table 100. Surgitech Syringe Needle Destroyer Sales (K Units), Revenue (\$ Million),

Price (US\$/Unit) and Gross Margin (2018-2023)

Table 101. Surgitech Main Business

Table 102. Surgitech Latest Developments

Table 103. IndoSurgicals Basic Information, Syringe Needle Destroyer Manufacturing

Base, Sales Area and Its Competitors

Table 104. IndoSurgicals Syringe Needle Destroyer Product Portfolios and Specifications

Table 105. IndoSurgicals Syringe Needle Destroyer Sales (K Units), Revenue (\$

Million), Price (US\$/Unit) and Gross Margin (2018-2023)

Table 106. IndoSurgicals Main Business

Table 107. IndoSurgicals Latest Developments

Table 108. Becton Dickinson (BD) Basic Information, Syringe Needle Destroyer

Manufacturing Base, Sales Area and Its Competitors

Table 109. Becton Dickinson (BD) Syringe Needle Destroyer Product Portfolios and Specifications

Table 110. Becton Dickinson (BD) Syringe Needle Destroyer Sales (K Units), Revenue (\$ Million), Price (US\$/Unit) and Gross Margin (2018-2023)

Table 111. Becton Dickinson (BD) Main Business

Table 112. Becton Dickinson (BD) Latest Developments

Table 113. Fusion Biotech Basic Information, Syringe Needle Destroyer Manufacturing Base, Sales Area and Its Competitors

Table 114. Fusion Biotech Syringe Needle Destroyer Product Portfolios and Specifications

Table 115. Fusion Biotech Syringe Needle Destroyer Sales (K Units), Revenue (\$

Million), Price (US\$/Unit) and Gross Margin (2018-2023)

Table 116. Fusion Biotech Main Business



Table 117. Fusion Biotech Latest Developments

Table 118. JaincoLab Basic Information, Syringe Needle Destroyer Manufacturing

Base, Sales Area and Its Competitors

Table 119. JaincoLab Syringe Needle Destroyer Product Portfolios and Specifications

Table 120. JaincoLab Syringe Needle Destroyer Sales (K Units), Revenue (\$ Million),

Price (US\$/Unit) and Gross Margin (2018-2023)

Table 121. JaincoLab Main Business

Table 122. JaincoLab Latest Developments

Table 123. Naugramedical Basic Information, Syringe Needle Destroyer Manufacturing

Base, Sales Area and Its Competitors

Table 124. Naugramedical Syringe Needle Destroyer Product Portfolios and

Specifications

Table 125. Naugramedical Syringe Needle Destroyer Sales (K Units), Revenue (\$

Million), Price (US\$/Unit) and Gross Margin (2018-2023)

Table 126. Naugramedical Main Business

Table 127. Naugramedical Latest Developments

Table 128. Hail Mediproducts Private Limited Basic Information, Syringe Needle

Destroyer Manufacturing Base, Sales Area and Its Competitors

Table 129. Hail Mediproducts Private Limited Syringe Needle Destroyer Product

Portfolios and Specifications

Table 130. Hail Mediproducts Private Limited Syringe Needle Destroyer Sales (K Units),

Revenue (\$ Million), Price (US\$/Unit) and Gross Margin (2018-2023)

Table 131. Hail Mediproducts Private Limited Main Business

Table 132. Hail Mediproducts Private Limited Latest Developments



List Of Figures

LIST OF FIGURES

- Figure 1. Picture of Syringe Needle Destroyer
- Figure 2. Syringe Needle Destroyer Report Years Considered
- Figure 3. Research Objectives
- Figure 4. Research Methodology
- Figure 5. Research Process and Data Source
- Figure 6. Global Syringe Needle Destroyer Sales Growth Rate 2018-2029 (K Units)
- Figure 7. Global Syringe Needle Destroyer Revenue Growth Rate 2018-2029 (\$ Millions)
- Figure 8. Syringe Needle Destroyer Sales by Region (2018, 2022 & 2029) & (\$ Millions)
- Figure 9. Product Picture of Manual
- Figure 10. Product Picture of Automatic
- Figure 11. Global Syringe Needle Destroyer Sales Market Share by Type in 2022
- Figure 12. Global Syringe Needle Destroyer Revenue Market Share by Type (2018-2023)
- Figure 13. Syringe Needle Destroyer Consumed in Hospital
- Figure 14. Global Syringe Needle Destroyer Market: Hospital (2018-2023) & (K Units)
- Figure 15. Syringe Needle Destroyer Consumed in Clinic
- Figure 16. Global Syringe Needle Destroyer Market: Clinic (2018-2023) & (K Units)
- Figure 17. Syringe Needle Destroyer Consumed in Others
- Figure 18. Global Syringe Needle Destroyer Market: Others (2018-2023) & (K Units)
- Figure 19. Global Syringe Needle Destroyer Sales Market Share by Application (2022)
- Figure 20. Global Syringe Needle Destroyer Revenue Market Share by Application in 2022
- Figure 21. Syringe Needle Destroyer Sales Market by Company in 2022 (K Units)
- Figure 22. Global Syringe Needle Destroyer Sales Market Share by Company in 2022
- Figure 23. Syringe Needle Destroyer Revenue Market by Company in 2022 (\$ Million)
- Figure 24. Global Syringe Needle Destroyer Revenue Market Share by Company in 2022
- Figure 25. Global Syringe Needle Destroyer Sales Market Share by Geographic Region (2018-2023)
- Figure 26. Global Syringe Needle Destroyer Revenue Market Share by Geographic Region in 2022
- Figure 27. Americas Syringe Needle Destroyer Sales 2018-2023 (K Units)
- Figure 28. Americas Syringe Needle Destroyer Revenue 2018-2023 (\$ Millions)
- Figure 29. APAC Syringe Needle Destroyer Sales 2018-2023 (K Units)



- Figure 30. APAC Syringe Needle Destroyer Revenue 2018-2023 (\$ Millions)
- Figure 31. Europe Syringe Needle Destroyer Sales 2018-2023 (K Units)
- Figure 32. Europe Syringe Needle Destroyer Revenue 2018-2023 (\$ Millions)
- Figure 33. Middle East & Africa Syringe Needle Destroyer Sales 2018-2023 (K Units)
- Figure 34. Middle East & Africa Syringe Needle Destroyer Revenue 2018-2023 (\$ Millions)
- Figure 35. Americas Syringe Needle Destroyer Sales Market Share by Country in 2022
- Figure 36. Americas Syringe Needle Destroyer Revenue Market Share by Country in 2022
- Figure 37. Americas Syringe Needle Destroyer Sales Market Share by Type (2018-2023)
- Figure 38. Americas Syringe Needle Destroyer Sales Market Share by Application (2018-2023)
- Figure 39. United States Syringe Needle Destroyer Revenue Growth 2018-2023 (\$ Millions)
- Figure 40. Canada Syringe Needle Destroyer Revenue Growth 2018-2023 (\$ Millions)
- Figure 41. Mexico Syringe Needle Destroyer Revenue Growth 2018-2023 (\$ Millions)
- Figure 42. Brazil Syringe Needle Destroyer Revenue Growth 2018-2023 (\$ Millions)
- Figure 43. APAC Syringe Needle Destroyer Sales Market Share by Region in 2022
- Figure 44. APAC Syringe Needle Destroyer Revenue Market Share by Regions in 2022
- Figure 45. APAC Syringe Needle Destroyer Sales Market Share by Type (2018-2023)
- Figure 46. APAC Syringe Needle Destroyer Sales Market Share by Application (2018-2023)
- Figure 47. China Syringe Needle Destroyer Revenue Growth 2018-2023 (\$ Millions)
- Figure 48. Japan Syringe Needle Destroyer Revenue Growth 2018-2023 (\$ Millions)
- Figure 49. South Korea Syringe Needle Destroyer Revenue Growth 2018-2023 (\$ Millions)
- Figure 50. Southeast Asia Syringe Needle Destroyer Revenue Growth 2018-2023 (\$ Millions)
- Figure 51. India Syringe Needle Destroyer Revenue Growth 2018-2023 (\$ Millions)
- Figure 52. Australia Syringe Needle Destroyer Revenue Growth 2018-2023 (\$ Millions)
- Figure 53. China Taiwan Syringe Needle Destroyer Revenue Growth 2018-2023 (\$ Millions)
- Figure 54. Europe Syringe Needle Destroyer Sales Market Share by Country in 2022
- Figure 55. Europe Syringe Needle Destroyer Revenue Market Share by Country in 2022
- Figure 56. Europe Syringe Needle Destroyer Sales Market Share by Type (2018-2023)
- Figure 57. Europe Syringe Needle Destroyer Sales Market Share by Application (2018-2023)
- Figure 58. Germany Syringe Needle Destroyer Revenue Growth 2018-2023 (\$ Millions)



- Figure 59. France Syringe Needle Destroyer Revenue Growth 2018-2023 (\$ Millions)
- Figure 60. UK Syringe Needle Destroyer Revenue Growth 2018-2023 (\$ Millions)
- Figure 61. Italy Syringe Needle Destroyer Revenue Growth 2018-2023 (\$ Millions)
- Figure 62. Russia Syringe Needle Destroyer Revenue Growth 2018-2023 (\$ Millions)
- Figure 63. Middle East & Africa Syringe Needle Destroyer Sales Market Share by Country in 2022
- Figure 64. Middle East & Africa Syringe Needle Destroyer Revenue Market Share by Country in 2022
- Figure 65. Middle East & Africa Syringe Needle Destroyer Sales Market Share by Type (2018-2023)
- Figure 66. Middle East & Africa Syringe Needle Destroyer Sales Market Share by Application (2018-2023)
- Figure 67. Egypt Syringe Needle Destroyer Revenue Growth 2018-2023 (\$ Millions)
- Figure 68. South Africa Syringe Needle Destroyer Revenue Growth 2018-2023 (\$ Millions)
- Figure 69. Israel Syringe Needle Destroyer Revenue Growth 2018-2023 (\$ Millions)
- Figure 70. Turkey Syringe Needle Destroyer Revenue Growth 2018-2023 (\$ Millions)
- Figure 71. GCC Country Syringe Needle Destroyer Revenue Growth 2018-2023 (\$ Millions)
- Figure 72. Manufacturing Cost Structure Analysis of Syringe Needle Destroyer in 2022
- Figure 73. Manufacturing Process Analysis of Syringe Needle Destroyer
- Figure 74. Industry Chain Structure of Syringe Needle Destroyer
- Figure 75. Channels of Distribution
- Figure 76. Global Syringe Needle Destroyer Sales Market Forecast by Region (2024-2029)
- Figure 77. Global Syringe Needle Destroyer Revenue Market Share Forecast by Region (2024-2029)
- Figure 78. Global Syringe Needle Destroyer Sales Market Share Forecast by Type (2024-2029)
- Figure 79. Global Syringe Needle Destroyer Revenue Market Share Forecast by Type (2024-2029)
- Figure 80. Global Syringe Needle Destroyer Sales Market Share Forecast by Application (2024-2029)
- Figure 81. Global Syringe Needle Destroyer Revenue Market Share Forecast by Application (2024-2029)



I would like to order

Product name: Global Syringe Needle Destroyer Market Growth 2023-2029

Product link: https://marketpublishers.com/r/G0B6CDFEE6E5EN.html

Price: US\$ 3,660.00 (Single User License / Electronic Delivery)

If you want to order Corporate License or Hard Copy, please, contact our Customer

Service:

info@marketpublishers.com

Payment

First name:

To pay by Credit Card (Visa, MasterCard, American Express, PayPal), please, click button on product page https://marketpublishers.com/r/G0B6CDFEE6E5EN.html

To pay by Wire Transfer, please, fill in your contact details in the form below:

Last name:	
Email:	
Company:	
Address:	
City:	
Zip code:	
Country:	
Tel:	
Fax:	
Your message:	
	**All fields are required
	Custumer signature

To place an order via fax simply print this form, fill in the information below and fax the completed form to +44 20 7900 3970

& Conditions at https://marketpublishers.com/docs/terms.html

Please, note that by ordering from marketpublishers.com you are agreeing to our Terms