

# Global Synthetic Hair Extension Market Growth 2024-2030

https://marketpublishers.com/r/GEAD0ACC08FAEN.html

Date: August 2024

Pages: 131

Price: US\$ 3,660.00 (Single User License)

ID: GEADOACC08FAEN

### **Abstracts**

The report requires updating with new data and is sent in 48 hours after order is placed.

Synthetic hair extensions are artificial hairpieces made from various synthetic fibers designed to mimic the look and feel of natural human hair. They are popular for their versatility, affordability, and ease of use, allowing individuals to enhance their hair's length, volume, and style without long-term commitment.

The global Synthetic Hair Extension market size is projected to grow from US\$ million in 2024 to US\$ million in 2030; it is expected to grow at a CAGR of %from 2024 to 2030.

LP Information, Inc. (LPI) 'newest research report, the "Synthetic Hair Extension Industry Forecast" looks at past sales and reviews total world Synthetic Hair Extension sales in 2023, providing a comprehensive analysis by region and market sector of projected Synthetic Hair Extension sales for 2024 through 2030. With Synthetic Hair Extension sales broken down by region, market sector and sub-sector, this report provides a detailed analysis in US\$ millions of the world Synthetic Hair Extension industry.

This Insight Report provides a comprehensive analysis of the global Synthetic Hair Extension landscape and highlights key trends related to product segmentation, company formation, revenue, and market share, latest development, and M&A activity. This report also analyzes the strategies of leading global companies with a focus on Synthetic Hair Extension portfolios and capabilities, market entry strategies, market positions, and geographic footprints, to better understand these firms' unique position in an accelerating global Synthetic Hair Extension market.



This Insight Report evaluates the key market trends, drivers, and affecting factors shaping the global outlook for Synthetic Hair Extension and breaks down the forecast by Type, by Application, geography, and market size to highlight emerging pockets of opportunity. With a transparent methodology based on hundreds of bottom-up qualitative and quantitative market inputs, this study forecast offers a highly nuanced view of the current state and future trajectory in the global Synthetic Hair Extension.

United States market for Synthetic Hair Extension is estimated to increase from US\$ million in 2023 to US\$ million by 2030, at a CAGR of % from 2024 through 2030.

China market for Synthetic Hair Extension is estimated to increase from US\$ million in 2023 to US\$ million by 2030, at a CAGR of % from 2024 through 2030.

Europe market for Synthetic Hair Extension is estimated to increase from US\$ million in 2023 to US\$ million by 2030, at a CAGR of % from 2024 through 2030.

Global key Synthetic Hair Extension players cover Great Lengths, Balmain, Hair Dreams, Easihair, Socap, etc. In terms of revenue, the global two largest companies occupied for a share nearly

% in 2023.

This report presents a comprehensive overview, market shares, and growth opportunities of Synthetic Hair Extension market by product type, application, key manufacturers and key regions and countries.

Segmentation by Type:

12' (30CM)

14' (35CM)

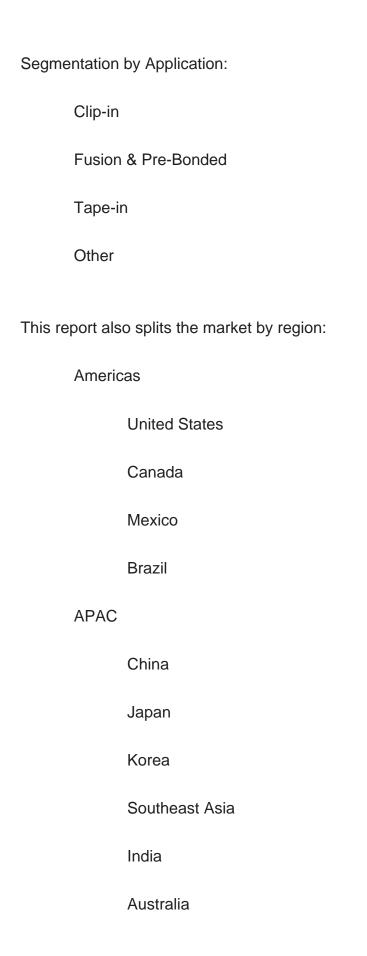
16' (40CM)

18' (45CM)

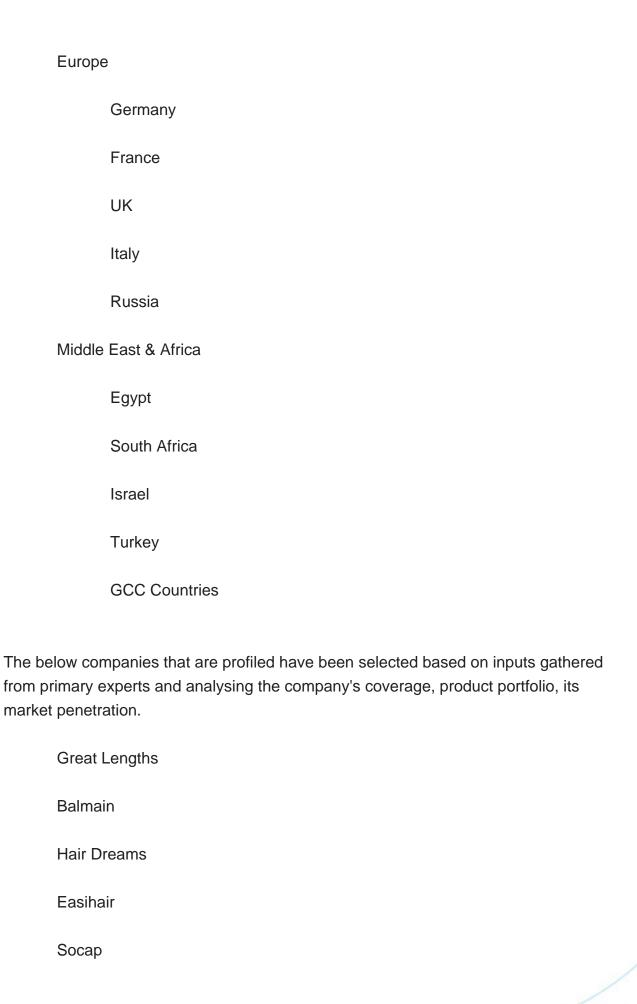
20' (50CM)

Other

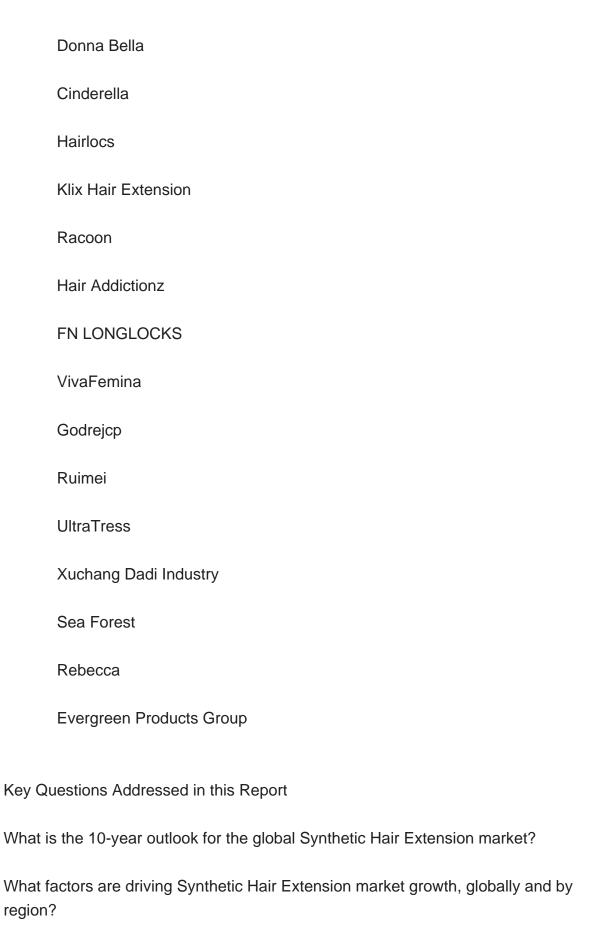












Global Synthetic Hair Extension Market Growth 2024-2030

Which technologies are poised for the fastest growth by market and region?



How do Synthetic Hair Extension market opportunities vary by end market size?

How does Synthetic Hair Extension break out by Type, by Application?



#### **Contents**

#### 1 SCOPE OF THE REPORT

- 1.1 Market Introduction
- 1.2 Years Considered
- 1.3 Research Objectives
- 1.4 Market Research Methodology
- 1.5 Research Process and Data Source
- 1.6 Economic Indicators
- 1.7 Currency Considered
- 1.8 Market Estimation Caveats

#### **2 EXECUTIVE SUMMARY**

- 2.1 World Market Overview
  - 2.1.1 Global Synthetic Hair Extension Annual Sales 2019-2030
- 2.1.2 World Current & Future Analysis for Synthetic Hair Extension by Geographic Region, 2019, 2023 & 2030
- 2.1.3 World Current & Future Analysis for Synthetic Hair Extension by Country/Region, 2019, 2023 & 2030
- 2.2 Synthetic Hair Extension Segment by Type
  - 2.2.1 12' (30CM)
  - 2.2.2 14' (35CM)
  - 2.2.3 16' (40CM)
  - 2.2.4 18' (45CM)
  - 2.2.5 20' (50CM)
  - 2.2.6 Other
- 2.3 Synthetic Hair Extension Sales by Type
- 2.3.1 Global Synthetic Hair Extension Sales Market Share by Type (2019-2024)
- 2.3.2 Global Synthetic Hair Extension Revenue and Market Share by Type (2019-2024)
- 2.3.3 Global Synthetic Hair Extension Sale Price by Type (2019-2024)
- 2.4 Synthetic Hair Extension Segment by Application
  - 2.4.1 Clip-in
  - 2.4.2 Fusion & Pre-Bonded
  - 2.4.3 Tape-in
  - 2.4.4 Other
- 2.5 Synthetic Hair Extension Sales by Application



- 2.5.1 Global Synthetic Hair Extension Sale Market Share by Application (2019-2024)
- 2.5.2 Global Synthetic Hair Extension Revenue and Market Share by Application (2019-2024)
- 2.5.3 Global Synthetic Hair Extension Sale Price by Application (2019-2024)

#### **3 GLOBAL BY COMPANY**

- 3.1 Global Synthetic Hair Extension Breakdown Data by Company
  - 3.1.1 Global Synthetic Hair Extension Annual Sales by Company (2019-2024)
  - 3.1.2 Global Synthetic Hair Extension Sales Market Share by Company (2019-2024)
- 3.2 Global Synthetic Hair Extension Annual Revenue by Company (2019-2024)
  - 3.2.1 Global Synthetic Hair Extension Revenue by Company (2019-2024)
- 3.2.2 Global Synthetic Hair Extension Revenue Market Share by Company (2019-2024)
- 3.3 Global Synthetic Hair Extension Sale Price by Company
- 3.4 Key Manufacturers Synthetic Hair Extension Producing Area Distribution, Sales Area, Product Type
  - 3.4.1 Key Manufacturers Synthetic Hair Extension Product Location Distribution
  - 3.4.2 Players Synthetic Hair Extension Products Offered
- 3.5 Market Concentration Rate Analysis
  - 3.5.1 Competition Landscape Analysis
  - 3.5.2 Concentration Ratio (CR3, CR5 and CR10) & (2019-2024)
- 3.6 New Products and Potential Entrants
- 3.7 Market M&A Activity & Strategy

# 4 WORLD HISTORIC REVIEW FOR SYNTHETIC HAIR EXTENSION BY GEOGRAPHIC REGION

- 4.1 World Historic Synthetic Hair Extension Market Size by Geographic Region (2019-2024)
- 4.1.1 Global Synthetic Hair Extension Annual Sales by Geographic Region (2019-2024)
- 4.1.2 Global Synthetic Hair Extension Annual Revenue by Geographic Region (2019-2024)
- 4.2 World Historic Synthetic Hair Extension Market Size by Country/Region (2019-2024)
- 4.2.1 Global Synthetic Hair Extension Annual Sales by Country/Region (2019-2024)
- 4.2.2 Global Synthetic Hair Extension Annual Revenue by Country/Region (2019-2024)
- 4.3 Americas Synthetic Hair Extension Sales Growth



- 4.4 APAC Synthetic Hair Extension Sales Growth
- 4.5 Europe Synthetic Hair Extension Sales Growth
- 4.6 Middle East & Africa Synthetic Hair Extension Sales Growth

#### **5 AMERICAS**

- 5.1 Americas Synthetic Hair Extension Sales by Country
  - 5.1.1 Americas Synthetic Hair Extension Sales by Country (2019-2024)
  - 5.1.2 Americas Synthetic Hair Extension Revenue by Country (2019-2024)
- 5.2 Americas Synthetic Hair Extension Sales by Type (2019-2024)
- 5.3 Americas Synthetic Hair Extension Sales by Application (2019-2024)
- 5.4 United States
- 5.5 Canada
- 5.6 Mexico
- 5.7 Brazil

#### 6 APAC

- 6.1 APAC Synthetic Hair Extension Sales by Region
  - 6.1.1 APAC Synthetic Hair Extension Sales by Region (2019-2024)
  - 6.1.2 APAC Synthetic Hair Extension Revenue by Region (2019-2024)
- 6.2 APAC Synthetic Hair Extension Sales by Type (2019-2024)
- 6.3 APAC Synthetic Hair Extension Sales by Application (2019-2024)
- 6.4 China
- 6.5 Japan
- 6.6 South Korea
- 6.7 Southeast Asia
- 6.8 India
- 6.9 Australia
- 6.10 China Taiwan

#### **7 EUROPE**

- 7.1 Europe Synthetic Hair Extension by Country
  - 7.1.1 Europe Synthetic Hair Extension Sales by Country (2019-2024)
  - 7.1.2 Europe Synthetic Hair Extension Revenue by Country (2019-2024)
- 7.2 Europe Synthetic Hair Extension Sales by Type (2019-2024)
- 7.3 Europe Synthetic Hair Extension Sales by Application (2019-2024)
- 7.4 Germany



- 7.5 France
- 7.6 UK
- 7.7 Italy
- 7.8 Russia

#### **8 MIDDLE EAST & AFRICA**

- 8.1 Middle East & Africa Synthetic Hair Extension by Country
  - 8.1.1 Middle East & Africa Synthetic Hair Extension Sales by Country (2019-2024)
  - 8.1.2 Middle East & Africa Synthetic Hair Extension Revenue by Country (2019-2024)
- 8.2 Middle East & Africa Synthetic Hair Extension Sales by Type (2019-2024)
- 8.3 Middle East & Africa Synthetic Hair Extension Sales by Application (2019-2024)
- 8.4 Egypt
- 8.5 South Africa
- 8.6 Israel
- 8.7 Turkey
- 8.8 GCC Countries

#### 9 MARKET DRIVERS, CHALLENGES AND TRENDS

- 9.1 Market Drivers & Growth Opportunities
- 9.2 Market Challenges & Risks
- 9.3 Industry Trends

#### 10 MANUFACTURING COST STRUCTURE ANALYSIS

- 10.1 Raw Material and Suppliers
- 10.2 Manufacturing Cost Structure Analysis of Synthetic Hair Extension
- 10.3 Manufacturing Process Analysis of Synthetic Hair Extension
- 10.4 Industry Chain Structure of Synthetic Hair Extension

#### 11 MARKETING, DISTRIBUTORS AND CUSTOMER

- 11.1 Sales Channel
  - 11.1.1 Direct Channels
  - 11.1.2 Indirect Channels
- 11.2 Synthetic Hair Extension Distributors
- 11.3 Synthetic Hair Extension Customer



# 12 WORLD FORECAST REVIEW FOR SYNTHETIC HAIR EXTENSION BY GEOGRAPHIC REGION

- 12.1 Global Synthetic Hair Extension Market Size Forecast by Region
- 12.1.1 Global Synthetic Hair Extension Forecast by Region (2025-2030)
- 12.1.2 Global Synthetic Hair Extension Annual Revenue Forecast by Region (2025-2030)
- 12.2 Americas Forecast by Country (2025-2030)
- 12.3 APAC Forecast by Region (2025-2030)
- 12.4 Europe Forecast by Country (2025-2030)
- 12.5 Middle East & Africa Forecast by Country (2025-2030)
- 12.6 Global Synthetic Hair Extension Forecast by Type (2025-2030)
- 12.7 Global Synthetic Hair Extension Forecast by Application (2025-2030)

#### 13 KEY PLAYERS ANALYSIS

- 13.1 Great Lengths
  - 13.1.1 Great Lengths Company Information
  - 13.1.2 Great Lengths Synthetic Hair Extension Product Portfolios and Specifications
- 13.1.3 Great Lengths Synthetic Hair Extension Sales, Revenue, Price and Gross Margin (2019-2024)
  - 13.1.4 Great Lengths Main Business Overview
  - 13.1.5 Great Lengths Latest Developments
- 13.2 Balmain
  - 13.2.1 Balmain Company Information
  - 13.2.2 Balmain Synthetic Hair Extension Product Portfolios and Specifications
- 13.2.3 Balmain Synthetic Hair Extension Sales, Revenue, Price and Gross Margin (2019-2024)
  - 13.2.4 Balmain Main Business Overview
  - 13.2.5 Balmain Latest Developments
- 13.3 Hair Dreams
  - 13.3.1 Hair Dreams Company Information
  - 13.3.2 Hair Dreams Synthetic Hair Extension Product Portfolios and Specifications
- 13.3.3 Hair Dreams Synthetic Hair Extension Sales, Revenue, Price and Gross Margin (2019-2024)
  - 13.3.4 Hair Dreams Main Business Overview
  - 13.3.5 Hair Dreams Latest Developments
- 13.4 Easihair
- 13.4.1 Easihair Company Information



- 13.4.2 Easihair Synthetic Hair Extension Product Portfolios and Specifications
- 13.4.3 Easihair Synthetic Hair Extension Sales, Revenue, Price and Gross Margin (2019-2024)
  - 13.4.4 Easihair Main Business Overview
  - 13.4.5 Easihair Latest Developments
- 13.5 Socap
  - 13.5.1 Socap Company Information
  - 13.5.2 Socap Synthetic Hair Extension Product Portfolios and Specifications
- 13.5.3 Socap Synthetic Hair Extension Sales, Revenue, Price and Gross Margin (2019-2024)
  - 13.5.4 Socap Main Business Overview
  - 13.5.5 Socap Latest Developments
- 13.6 Donna Bella
  - 13.6.1 Donna Bella Company Information
  - 13.6.2 Donna Bella Synthetic Hair Extension Product Portfolios and Specifications
- 13.6.3 Donna Bella Synthetic Hair Extension Sales, Revenue, Price and Gross Margin (2019-2024)
  - 13.6.4 Donna Bella Main Business Overview
  - 13.6.5 Donna Bella Latest Developments
- 13.7 Cinderella
  - 13.7.1 Cinderella Company Information
  - 13.7.2 Cinderella Synthetic Hair Extension Product Portfolios and Specifications
- 13.7.3 Cinderella Synthetic Hair Extension Sales, Revenue, Price and Gross Margin (2019-2024)
  - 13.7.4 Cinderella Main Business Overview
  - 13.7.5 Cinderella Latest Developments
- 13.8 Hairlocs
- 13.8.1 Hairlocs Company Information
- 13.8.2 Hairlocs Synthetic Hair Extension Product Portfolios and Specifications
- 13.8.3 Hairlocs Synthetic Hair Extension Sales, Revenue, Price and Gross Margin (2019-2024)
  - 13.8.4 Hairlocs Main Business Overview
  - 13.8.5 Hairlocs Latest Developments
- 13.9 Klix Hair Extension
  - 13.9.1 Klix Hair Extension Company Information
- 13.9.2 Klix Hair Extension Synthetic Hair Extension Product Portfolios and Specifications
- 13.9.3 Klix Hair Extension Synthetic Hair Extension Sales, Revenue, Price and Gross Margin (2019-2024)



- 13.9.4 Klix Hair Extension Main Business Overview
- 13.9.5 Klix Hair Extension Latest Developments
- 13.10 Racoon
- 13.10.1 Racoon Company Information
- 13.10.2 Racoon Synthetic Hair Extension Product Portfolios and Specifications
- 13.10.3 Racoon Synthetic Hair Extension Sales, Revenue, Price and Gross Margin (2019-2024)
  - 13.10.4 Racoon Main Business Overview
  - 13.10.5 Racoon Latest Developments
- 13.11 Hair Addictionz
- 13.11.1 Hair Addictionz Company Information
- 13.11.2 Hair Addictionz Synthetic Hair Extension Product Portfolios and Specifications
- 13.11.3 Hair Addictionz Synthetic Hair Extension Sales, Revenue, Price and Gross Margin (2019-2024)
  - 13.11.4 Hair Addictionz Main Business Overview
  - 13.11.5 Hair Addictionz Latest Developments
- 13.12 FN LONGLOCKS
  - 13.12.1 FN LONGLOCKS Company Information
- 13.12.2 FN LONGLOCKS Synthetic Hair Extension Product Portfolios and Specifications
- 13.12.3 FN LONGLOCKS Synthetic Hair Extension Sales, Revenue, Price and Gross Margin (2019-2024)
  - 13.12.4 FN LONGLOCKS Main Business Overview
  - 13.12.5 FN LONGLOCKS Latest Developments
- 13.13 VivaFemina
  - 13.13.1 VivaFemina Company Information
  - 13.13.2 VivaFemina Synthetic Hair Extension Product Portfolios and Specifications
- 13.13.3 VivaFemina Synthetic Hair Extension Sales, Revenue, Price and Gross Margin (2019-2024)
  - 13.13.4 VivaFemina Main Business Overview
  - 13.13.5 VivaFemina Latest Developments
- 13.14 Godrejcp
  - 13.14.1 Godrejcp Company Information
  - 13.14.2 Godrejcp Synthetic Hair Extension Product Portfolios and Specifications
- 13.14.3 Godrejcp Synthetic Hair Extension Sales, Revenue, Price and Gross Margin (2019-2024)
  - 13.14.4 Godrejcp Main Business Overview
  - 13.14.5 Godrejcp Latest Developments
- 13.15 Ruimei



- 13.15.1 Ruimei Company Information
- 13.15.2 Ruimei Synthetic Hair Extension Product Portfolios and Specifications
- 13.15.3 Ruimei Synthetic Hair Extension Sales, Revenue, Price and Gross Margin (2019-2024)
  - 13.15.4 Ruimei Main Business Overview
  - 13.15.5 Ruimei Latest Developments
- 13.16 UltraTress
  - 13.16.1 UltraTress Company Information
  - 13.16.2 UltraTress Synthetic Hair Extension Product Portfolios and Specifications
- 13.16.3 UltraTress Synthetic Hair Extension Sales, Revenue, Price and Gross Margin (2019-2024)
  - 13.16.4 UltraTress Main Business Overview
  - 13.16.5 UltraTress Latest Developments
- 13.17 Xuchang Dadi Industry
  - 13.17.1 Xuchang Dadi Industry Company Information
- 13.17.2 Xuchang Dadi Industry Synthetic Hair Extension Product Portfolios and Specifications
- 13.17.3 Xuchang Dadi Industry Synthetic Hair Extension Sales, Revenue, Price and Gross Margin (2019-2024)
  - 13.17.4 Xuchang Dadi Industry Main Business Overview
  - 13.17.5 Xuchang Dadi Industry Latest Developments
- 13.18 Sea Forest
  - 13.18.1 Sea Forest Company Information
- 13.18.2 Sea Forest Synthetic Hair Extension Product Portfolios and Specifications
- 13.18.3 Sea Forest Synthetic Hair Extension Sales, Revenue, Price and Gross Margin (2019-2024)
  - 13.18.4 Sea Forest Main Business Overview
  - 13.18.5 Sea Forest Latest Developments
- 13.19 Rebecca
  - 13.19.1 Rebecca Company Information
  - 13.19.2 Rebecca Synthetic Hair Extension Product Portfolios and Specifications
- 13.19.3 Rebecca Synthetic Hair Extension Sales, Revenue, Price and Gross Margin (2019-2024)
  - 13.19.4 Rebecca Main Business Overview
  - 13.19.5 Rebecca Latest Developments
- 13.20 Evergreen Products Group
  - 13.20.1 Evergreen Products Group Company Information
- 13.20.2 Evergreen Products Group Synthetic Hair Extension Product Portfolios and Specifications



13.20.3 Evergreen Products Group Synthetic Hair Extension Sales, Revenue, Price and Gross Margin (2019-2024)

13.20.4 Evergreen Products Group Main Business Overview

13.20.5 Evergreen Products Group Latest Developments

#### 14 RESEARCH FINDINGS AND CONCLUSION



### **List Of Tables**

#### LIST OF TABLES

- Table 1. Synthetic Hair Extension Annual Sales CAGR by Geographic Region (2019, 2023 & 2030) & (\$ millions)
- Table 2. Synthetic Hair Extension Annual Sales CAGR by Country/Region (2019, 2023 & 2030) & (\$ millions)
- Table 3. Major Players of 12" (30CM)
- Table 4. Major Players of 14" (35CM)
- Table 5. Major Players of 16" (40CM)
- Table 6. Major Players of 18" (45CM)
- Table 7. Major Players of 20" (50CM)
- Table 8. Major Players of Other
- Table 9. Global Synthetic Hair Extension Sales by Type (2019-2024) & (K Units)
- Table 10. Global Synthetic Hair Extension Sales Market Share by Type (2019-2024)
- Table 11. Global Synthetic Hair Extension Revenue by Type (2019-2024) & (\$ million)
- Table 12. Global Synthetic Hair Extension Revenue Market Share by Type (2019-2024)
- Table 13. Global Synthetic Hair Extension Sale Price by Type (2019-2024) & (US\$/Unit)
- Table 14. Global Synthetic Hair Extension Sale by Application (2019-2024) & (K Units)
- Table 15. Global Synthetic Hair Extension Sale Market Share by Application (2019-2024)
- Table 16. Global Synthetic Hair Extension Revenue by Application (2019-2024) & (\$ million)
- Table 17. Global Synthetic Hair Extension Revenue Market Share by Application (2019-2024)
- Table 18. Global Synthetic Hair Extension Sale Price by Application (2019-2024) & (US\$/Unit)
- Table 19. Global Synthetic Hair Extension Sales by Company (2019-2024) & (K Units)
- Table 20. Global Synthetic Hair Extension Sales Market Share by Company (2019-2024)
- Table 21. Global Synthetic Hair Extension Revenue by Company (2019-2024) & (\$ millions)
- Table 22. Global Synthetic Hair Extension Revenue Market Share by Company (2019-2024)
- Table 23. Global Synthetic Hair Extension Sale Price by Company (2019-2024) & (US\$/Unit)
- Table 24. Key Manufacturers Synthetic Hair Extension Producing Area Distribution and Sales Area



- Table 25. Players Synthetic Hair Extension Products Offered
- Table 26. Synthetic Hair Extension Concentration Ratio (CR3, CR5 and CR10) & (2019-2024)
- Table 27. New Products and Potential Entrants
- Table 28. Market M&A Activity & Strategy
- Table 29. Global Synthetic Hair Extension Sales by Geographic Region (2019-2024) & (K Units)
- Table 30. Global Synthetic Hair Extension Sales Market Share Geographic Region (2019-2024)
- Table 31. Global Synthetic Hair Extension Revenue by Geographic Region (2019-2024) & (\$ millions)
- Table 32. Global Synthetic Hair Extension Revenue Market Share by Geographic Region (2019-2024)
- Table 33. Global Synthetic Hair Extension Sales by Country/Region (2019-2024) & (K Units)
- Table 34. Global Synthetic Hair Extension Sales Market Share by Country/Region (2019-2024)
- Table 35. Global Synthetic Hair Extension Revenue by Country/Region (2019-2024) & (\$ millions)
- Table 36. Global Synthetic Hair Extension Revenue Market Share by Country/Region (2019-2024)
- Table 37. Americas Synthetic Hair Extension Sales by Country (2019-2024) & (K Units)
- Table 38. Americas Synthetic Hair Extension Sales Market Share by Country (2019-2024)
- Table 39. Americas Synthetic Hair Extension Revenue by Country (2019-2024) & (\$ millions)
- Table 40. Americas Synthetic Hair Extension Sales by Type (2019-2024) & (K Units)
- Table 41. Americas Synthetic Hair Extension Sales by Application (2019-2024) & (K Units)
- Table 42. APAC Synthetic Hair Extension Sales by Region (2019-2024) & (K Units)
- Table 43. APAC Synthetic Hair Extension Sales Market Share by Region (2019-2024)
- Table 44. APAC Synthetic Hair Extension Revenue by Region (2019-2024) & (\$ millions)
- Table 45. APAC Synthetic Hair Extension Sales by Type (2019-2024) & (K Units)
- Table 46. APAC Synthetic Hair Extension Sales by Application (2019-2024) & (K Units)
- Table 47. Europe Synthetic Hair Extension Sales by Country (2019-2024) & (K Units)
- Table 48. Europe Synthetic Hair Extension Revenue by Country (2019-2024) & (\$ millions)
- Table 49. Europe Synthetic Hair Extension Sales by Type (2019-2024) & (K Units)



- Table 50. Europe Synthetic Hair Extension Sales by Application (2019-2024) & (K Units)
- Table 51. Middle East & Africa Synthetic Hair Extension Sales by Country (2019-2024) & (K Units)
- Table 52. Middle East & Africa Synthetic Hair Extension Revenue Market Share by Country (2019-2024)
- Table 53. Middle East & Africa Synthetic Hair Extension Sales by Type (2019-2024) & (K Units)
- Table 54. Middle East & Africa Synthetic Hair Extension Sales by Application (2019-2024) & (K Units)
- Table 55. Key Market Drivers & Growth Opportunities of Synthetic Hair Extension
- Table 56. Key Market Challenges & Risks of Synthetic Hair Extension
- Table 57. Key Industry Trends of Synthetic Hair Extension
- Table 58. Synthetic Hair Extension Raw Material
- Table 59. Key Suppliers of Raw Materials
- Table 60. Synthetic Hair Extension Distributors List
- Table 61. Synthetic Hair Extension Customer List
- Table 62. Global Synthetic Hair Extension Sales Forecast by Region (2025-2030) & (K Units)
- Table 63. Global Synthetic Hair Extension Revenue Forecast by Region (2025-2030) & (\$ millions)
- Table 64. Americas Synthetic Hair Extension Sales Forecast by Country (2025-2030) & (K Units)
- Table 65. Americas Synthetic Hair Extension Annual Revenue Forecast by Country (2025-2030) & (\$ millions)
- Table 66. APAC Synthetic Hair Extension Sales Forecast by Region (2025-2030) & (K Units)
- Table 67. APAC Synthetic Hair Extension Annual Revenue Forecast by Region (2025-2030) & (\$ millions)
- Table 68. Europe Synthetic Hair Extension Sales Forecast by Country (2025-2030) & (K Units)
- Table 69. Europe Synthetic Hair Extension Revenue Forecast by Country (2025-2030) & (\$ millions)
- Table 70. Middle East & Africa Synthetic Hair Extension Sales Forecast by Country (2025-2030) & (K Units)
- Table 71. Middle East & Africa Synthetic Hair Extension Revenue Forecast by Country (2025-2030) & (\$ millions)
- Table 72. Global Synthetic Hair Extension Sales Forecast by Type (2025-2030) & (K Units)
- Table 73. Global Synthetic Hair Extension Revenue Forecast by Type (2025-2030) & (\$



millions)

Table 74. Global Synthetic Hair Extension Sales Forecast by Application (2025-2030) & (K Units)

Table 75. Global Synthetic Hair Extension Revenue Forecast by Application (2025-2030) & (\$ millions)

Table 76. Great Lengths Basic Information, Synthetic Hair Extension Manufacturing Base, Sales Area and Its Competitors

Table 77. Great Lengths Synthetic Hair Extension Product Portfolios and Specifications

Table 78. Great Lengths Synthetic Hair Extension Sales (K Units), Revenue (\$ Million),

Price (US\$/Unit) and Gross Margin (2019-2024)

Table 79. Great Lengths Main Business

Table 80. Great Lengths Latest Developments

Table 81. Balmain Basic Information, Synthetic Hair Extension Manufacturing Base,

Sales Area and Its Competitors

Table 82. Balmain Synthetic Hair Extension Product Portfolios and Specifications

Table 83. Balmain Synthetic Hair Extension Sales (K Units), Revenue (\$ Million), Price (US\$/Unit) and Gross Margin (2019-2024)

Table 84. Balmain Main Business

Table 85. Balmain Latest Developments

Table 86. Hair Dreams Basic Information, Synthetic Hair Extension Manufacturing Base,

Sales Area and Its Competitors

Table 87. Hair Dreams Synthetic Hair Extension Product Portfolios and Specifications

Table 88. Hair Dreams Synthetic Hair Extension Sales (K Units), Revenue (\$ Million),

Price (US\$/Unit) and Gross Margin (2019-2024)

Table 89. Hair Dreams Main Business

Table 90. Hair Dreams Latest Developments

Table 91. Easihair Basic Information, Synthetic Hair Extension Manufacturing Base,

Sales Area and Its Competitors

Table 92. Easihair Synthetic Hair Extension Product Portfolios and Specifications

Table 93. Easihair Synthetic Hair Extension Sales (K Units), Revenue (\$ Million), Price (US\$/Unit) and Gross Margin (2019-2024)

Table 94. Easihair Main Business

Table 95. Easihair Latest Developments

Table 96. Socap Basic Information, Synthetic Hair Extension Manufacturing Base, Sales Area and Its Competitors

Table 97. Socap Synthetic Hair Extension Product Portfolios and Specifications

Table 98. Socap Synthetic Hair Extension Sales (K Units), Revenue (\$ Million), Price (US\$/Unit) and Gross Margin (2019-2024)

Table 99. Socap Main Business



Table 100. Socap Latest Developments

Table 101. Donna Bella Basic Information, Synthetic Hair Extension Manufacturing

Base, Sales Area and Its Competitors

Table 102. Donna Bella Synthetic Hair Extension Product Portfolios and Specifications

Table 103. Donna Bella Synthetic Hair Extension Sales (K Units), Revenue (\$ Million),

Price (US\$/Unit) and Gross Margin (2019-2024)

Table 104. Donna Bella Main Business

Table 105. Donna Bella Latest Developments

Table 106. Cinderella Basic Information, Synthetic Hair Extension Manufacturing Base,

Sales Area and Its Competitors

Table 107. Cinderella Synthetic Hair Extension Product Portfolios and Specifications

Table 108. Cinderella Synthetic Hair Extension Sales (K Units), Revenue (\$ Million),

Price (US\$/Unit) and Gross Margin (2019-2024)

Table 109. Cinderella Main Business

Table 110. Cinderella Latest Developments

Table 111. Hairlocs Basic Information, Synthetic Hair Extension Manufacturing Base,

Sales Area and Its Competitors

Table 112. Hairlocs Synthetic Hair Extension Product Portfolios and Specifications

Table 113. Hairlocs Synthetic Hair Extension Sales (K Units), Revenue (\$ Million), Price

(US\$/Unit) and Gross Margin (2019-2024)

Table 114. Hairlocs Main Business

Table 115. Hairlocs Latest Developments

Table 116. Klix Hair Extension Basic Information, Synthetic Hair Extension

Manufacturing Base, Sales Area and Its Competitors

Table 117. Klix Hair Extension Synthetic Hair Extension Product Portfolios and

**Specifications** 

Table 118. Klix Hair Extension Synthetic Hair Extension Sales (K Units), Revenue (\$

Million), Price (US\$/Unit) and Gross Margin (2019-2024)

Table 119. Klix Hair Extension Main Business

Table 120. Klix Hair Extension Latest Developments

Table 121. Racoon Basic Information, Synthetic Hair Extension Manufacturing Base,

Sales Area and Its Competitors

Table 122. Racoon Synthetic Hair Extension Product Portfolios and Specifications

Table 123. Racoon Synthetic Hair Extension Sales (K Units), Revenue (\$ Million), Price

(US\$/Unit) and Gross Margin (2019-2024)

Table 124. Racoon Main Business

Table 125. Racoon Latest Developments

Table 126. Hair Addictionz Basic Information, Synthetic Hair Extension Manufacturing

Base, Sales Area and Its Competitors



Table 127. Hair Addictionz Synthetic Hair Extension Product Portfolios and Specifications

Table 128. Hair Addictionz Synthetic Hair Extension Sales (K Units), Revenue (\$

Million), Price (US\$/Unit) and Gross Margin (2019-2024)

Table 129. Hair Addictionz Main Business

Table 130. Hair Addictionz Latest Developments

Table 131. FN LONGLOCKS Basic Information, Synthetic Hair Extension Manufacturing

Base, Sales Area and Its Competitors

Table 132. FN LONGLOCKS Synthetic Hair Extension Product Portfolios and Specifications

Table 133. FN LONGLOCKS Synthetic Hair Extension Sales (K Units), Revenue (\$

Million), Price (US\$/Unit) and Gross Margin (2019-2024)

Table 134. FN LONGLOCKS Main Business

Table 135. FN LONGLOCKS Latest Developments

Table 136. VivaFemina Basic Information, Synthetic Hair Extension Manufacturing

Base, Sales Area and Its Competitors

Table 137. VivaFemina Synthetic Hair Extension Product Portfolios and Specifications

Table 138. VivaFemina Synthetic Hair Extension Sales (K Units), Revenue (\$ Million),

Price (US\$/Unit) and Gross Margin (2019-2024)

Table 139. VivaFemina Main Business

Table 140. VivaFemina Latest Developments

Table 141. Godrejcp Basic Information, Synthetic Hair Extension Manufacturing Base,

Sales Area and Its Competitors

Table 142. Godrejcp Synthetic Hair Extension Product Portfolios and Specifications

Table 143. Godrejcp Synthetic Hair Extension Sales (K Units), Revenue (\$ Million),

Price (US\$/Unit) and Gross Margin (2019-2024)

Table 144. Godrejcp Main Business

Table 145. Godrejcp Latest Developments

Table 146. Ruimei Basic Information, Synthetic Hair Extension Manufacturing Base,

Sales Area and Its Competitors

Table 147. Ruimei Synthetic Hair Extension Product Portfolios and Specifications

Table 148. Ruimei Synthetic Hair Extension Sales (K Units), Revenue (\$ Million), Price

(US\$/Unit) and Gross Margin (2019-2024)

Table 149. Ruimei Main Business

Table 150. Ruimei Latest Developments

Table 151. UltraTress Basic Information, Synthetic Hair Extension Manufacturing Base,

Sales Area and Its Competitors

Table 152. UltraTress Synthetic Hair Extension Product Portfolios and Specifications

Table 153. UltraTress Synthetic Hair Extension Sales (K Units), Revenue (\$ Million),



Price (US\$/Unit) and Gross Margin (2019-2024)

Table 154. UltraTress Main Business

Table 155. UltraTress Latest Developments

Table 156. Xuchang Dadi Industry Basic Information, Synthetic Hair Extension

Manufacturing Base, Sales Area and Its Competitors

Table 157. Xuchang Dadi Industry Synthetic Hair Extension Product Portfolios and Specifications

Table 158. Xuchang Dadi Industry Synthetic Hair Extension Sales (K Units), Revenue (\$ Million), Price (US\$/Unit) and Gross Margin (2019-2024)

Table 159. Xuchang Dadi Industry Main Business

Table 160. Xuchang Dadi Industry Latest Developments

Table 161. Sea Forest Basic Information, Synthetic Hair Extension Manufacturing Base,

Sales Area and Its Competitors

Table 162. Sea Forest Synthetic Hair Extension Product Portfolios and Specifications

Table 163. Sea Forest Synthetic Hair Extension Sales (K Units), Revenue (\$ Million),

Price (US\$/Unit) and Gross Margin (2019-2024)

Table 164. Sea Forest Main Business

Table 165. Sea Forest Latest Developments

Table 166. Rebecca Basic Information, Synthetic Hair Extension Manufacturing Base,

Sales Area and Its Competitors

Table 167. Rebecca Synthetic Hair Extension Product Portfolios and Specifications

Table 168. Rebecca Synthetic Hair Extension Sales (K Units), Revenue (\$ Million),

Price (US\$/Unit) and Gross Margin (2019-2024)

Table 169. Rebecca Main Business

Table 170. Rebecca Latest Developments

Table 171. Evergreen Products Group Basic Information, Synthetic Hair Extension

Manufacturing Base, Sales Area and Its Competitors

Table 172. Evergreen Products Group Synthetic Hair Extension Product Portfolios and Specifications

Table 173. Evergreen Products Group Synthetic Hair Extension Sales (K Units),

Revenue (\$ Million), Price (US\$/Unit) and Gross Margin (2019-2024)

Table 174. Evergreen Products Group Main Business

Table 175. Evergreen Products Group Latest Developments



# **List Of Figures**

#### **LIST OF FIGURES**

- Figure 1. Picture of Synthetic Hair Extension
- Figure 2. Synthetic Hair Extension Report Years Considered
- Figure 3. Research Objectives
- Figure 4. Research Methodology
- Figure 5. Research Process and Data Source
- Figure 6. Global Synthetic Hair Extension Sales Growth Rate 2019-2030 (K Units)
- Figure 7. Global Synthetic Hair Extension Revenue Growth Rate 2019-2030 (\$ millions)
- Figure 8. Synthetic Hair Extension Sales by Geographic Region (2019, 2023 & 2030) & (\$ millions)
- Figure 9. Synthetic Hair Extension Sales Market Share by Country/Region (2023)
- Figure 10. Synthetic Hair Extension Sales Market Share by Country/Region (2019, 2023 & 2030)
- Figure 11. Product Picture of 12" (30CM)
- Figure 12. Product Picture of 14" (35CM)
- Figure 13. Product Picture of 16" (40CM)
- Figure 14. Product Picture of 18" (45CM)
- Figure 15. Product Picture of 20" (50CM)
- Figure 16. Product Picture of Other
- Figure 17. Global Synthetic Hair Extension Sales Market Share by Type in 2023
- Figure 18. Global Synthetic Hair Extension Revenue Market Share by Type (2019-2024)
- Figure 19. Synthetic Hair Extension Consumed in Clip-in
- Figure 20. Global Synthetic Hair Extension Market: Clip-in (2019-2024) & (K Units)
- Figure 21. Synthetic Hair Extension Consumed in Fusion & Pre-Bonded
- Figure 22. Global Synthetic Hair Extension Market: Fusion & Pre-Bonded (2019-2024) & (K Units)
- Figure 23. Synthetic Hair Extension Consumed in Tape-in
- Figure 24. Global Synthetic Hair Extension Market: Tape-in (2019-2024) & (K Units)
- Figure 25. Synthetic Hair Extension Consumed in Other
- Figure 26. Global Synthetic Hair Extension Market: Other (2019-2024) & (K Units)
- Figure 27. Global Synthetic Hair Extension Sale Market Share by Application (2023)
- Figure 28. Global Synthetic Hair Extension Revenue Market Share by Application in 2023
- Figure 29. Synthetic Hair Extension Sales by Company in 2023 (K Units)
- Figure 30. Global Synthetic Hair Extension Sales Market Share by Company in 2023
- Figure 31. Synthetic Hair Extension Revenue by Company in 2023 (\$ millions)



- Figure 32. Global Synthetic Hair Extension Revenue Market Share by Company in 2023
- Figure 33. Global Synthetic Hair Extension Sales Market Share by Geographic Region (2019-2024)
- Figure 34. Global Synthetic Hair Extension Revenue Market Share by Geographic Region in 2023
- Figure 35. Americas Synthetic Hair Extension Sales 2019-2024 (K Units)
- Figure 36. Americas Synthetic Hair Extension Revenue 2019-2024 (\$ millions)
- Figure 37. APAC Synthetic Hair Extension Sales 2019-2024 (K Units)
- Figure 38. APAC Synthetic Hair Extension Revenue 2019-2024 (\$ millions)
- Figure 39. Europe Synthetic Hair Extension Sales 2019-2024 (K Units)
- Figure 40. Europe Synthetic Hair Extension Revenue 2019-2024 (\$ millions)
- Figure 41. Middle East & Africa Synthetic Hair Extension Sales 2019-2024 (K Units)
- Figure 42. Middle East & Africa Synthetic Hair Extension Revenue 2019-2024 (\$ millions)
- Figure 43. Americas Synthetic Hair Extension Sales Market Share by Country in 2023
- Figure 44. Americas Synthetic Hair Extension Revenue Market Share by Country (2019-2024)
- Figure 45. Americas Synthetic Hair Extension Sales Market Share by Type (2019-2024)
- Figure 46. Americas Synthetic Hair Extension Sales Market Share by Application (2019-2024)
- Figure 47. United States Synthetic Hair Extension Revenue Growth 2019-2024 (\$ millions)
- Figure 48. Canada Synthetic Hair Extension Revenue Growth 2019-2024 (\$ millions)
- Figure 49. Mexico Synthetic Hair Extension Revenue Growth 2019-2024 (\$ millions)
- Figure 50. Brazil Synthetic Hair Extension Revenue Growth 2019-2024 (\$ millions)
- Figure 51. APAC Synthetic Hair Extension Sales Market Share by Region in 2023
- Figure 52. APAC Synthetic Hair Extension Revenue Market Share by Region (2019-2024)
- Figure 53. APAC Synthetic Hair Extension Sales Market Share by Type (2019-2024)
- Figure 54. APAC Synthetic Hair Extension Sales Market Share by Application (2019-2024)
- Figure 55. China Synthetic Hair Extension Revenue Growth 2019-2024 (\$ millions)
- Figure 56. Japan Synthetic Hair Extension Revenue Growth 2019-2024 (\$ millions)
- Figure 57. South Korea Synthetic Hair Extension Revenue Growth 2019-2024 (\$ millions)
- Figure 58. Southeast Asia Synthetic Hair Extension Revenue Growth 2019-2024 (\$ millions)
- Figure 59. India Synthetic Hair Extension Revenue Growth 2019-2024 (\$ millions)
- Figure 60. Australia Synthetic Hair Extension Revenue Growth 2019-2024 (\$ millions)



- Figure 61. China Taiwan Synthetic Hair Extension Revenue Growth 2019-2024 (\$ millions)
- Figure 62. Europe Synthetic Hair Extension Sales Market Share by Country in 2023
- Figure 63. Europe Synthetic Hair Extension Revenue Market Share by Country (2019-2024)
- Figure 64. Europe Synthetic Hair Extension Sales Market Share by Type (2019-2024)
- Figure 65. Europe Synthetic Hair Extension Sales Market Share by Application (2019-2024)
- Figure 66. Germany Synthetic Hair Extension Revenue Growth 2019-2024 (\$ millions)
- Figure 67. France Synthetic Hair Extension Revenue Growth 2019-2024 (\$ millions)
- Figure 68. UK Synthetic Hair Extension Revenue Growth 2019-2024 (\$ millions)
- Figure 69. Italy Synthetic Hair Extension Revenue Growth 2019-2024 (\$ millions)
- Figure 70. Russia Synthetic Hair Extension Revenue Growth 2019-2024 (\$ millions)
- Figure 71. Middle East & Africa Synthetic Hair Extension Sales Market Share by Country (2019-2024)
- Figure 72. Middle East & Africa Synthetic Hair Extension Sales Market Share by Type (2019-2024)
- Figure 73. Middle East & Africa Synthetic Hair Extension Sales Market Share by Application (2019-2024)
- Figure 74. Egypt Synthetic Hair Extension Revenue Growth 2019-2024 (\$ millions)
- Figure 75. South Africa Synthetic Hair Extension Revenue Growth 2019-2024 (\$ millions)
- Figure 76. Israel Synthetic Hair Extension Revenue Growth 2019-2024 (\$ millions)
- Figure 77. Turkey Synthetic Hair Extension Revenue Growth 2019-2024 (\$ millions)
- Figure 78. GCC Countries Synthetic Hair Extension Revenue Growth 2019-2024 (\$ millions)
- Figure 79. Manufacturing Cost Structure Analysis of Synthetic Hair Extension in 2023
- Figure 80. Manufacturing Process Analysis of Synthetic Hair Extension
- Figure 81. Industry Chain Structure of Synthetic Hair Extension
- Figure 82. Channels of Distribution
- Figure 83. Global Synthetic Hair Extension Sales Market Forecast by Region (2025-2030)
- Figure 84. Global Synthetic Hair Extension Revenue Market Share Forecast by Region (2025-2030)
- Figure 85. Global Synthetic Hair Extension Sales Market Share Forecast by Type (2025-2030)
- Figure 86. Global Synthetic Hair Extension Revenue Market Share Forecast by Type (2025-2030)
- Figure 87. Global Synthetic Hair Extension Sales Market Share Forecast by Application



(2025-2030)

Figure 88. Global Synthetic Hair Extension Revenue Market Share Forecast by Application (2025-2030)



#### I would like to order

Product name: Global Synthetic Hair Extension Market Growth 2024-2030 Product link: <a href="https://marketpublishers.com/r/GEAD0ACC08FAEN.html">https://marketpublishers.com/r/GEAD0ACC08FAEN.html</a>

Price: US\$ 3,660.00 (Single User License / Electronic Delivery)

If you want to order Corporate License or Hard Copy, please, contact our Customer

Service:

info@marketpublishers.com

## **Payment**

First name:

To pay by Credit Card (Visa, MasterCard, American Express, PayPal), please, click button on product page <a href="https://marketpublishers.com/r/GEAD0ACC08FAEN.html">https://marketpublishers.com/r/GEAD0ACC08FAEN.html</a>

To pay by Wire Transfer, please, fill in your contact details in the form below:

Last name:	
Email:	
Company:	
Address:	
City:	
Zip code:	
Country:	
Tel:	
Fax:	
Your message:	
	**All fields are required
	Custumer signature

Please, note that by ordering from marketpublishers.com you are agreeing to our Terms & Conditions at <a href="https://marketpublishers.com/docs/terms.html">https://marketpublishers.com/docs/terms.html</a>

To place an order via fax simply print this form, fill in the information below and fax the completed form to +44 20 7900 3970