

# Global Swimming Pool Ozone Machine Market Growth 2024-2030

https://marketpublishers.com/r/GB603A7CA5C9EN.html

Date: June 2024

Pages: 89

Price: US\$ 3,660.00 (Single User License)

ID: GB603A7CA5C9EN

#### **Abstracts**

The report requires updating with new data and is sent in 48 hours after order is placed.

According to our LPI (LP Information) latest study, the global Swimming Pool Ozone Machine market size was valued at US\$ million in 2023. With growing demand in downstream market, the Swimming Pool Ozone Machine is forecast to a readjusted size of US\$ million by 2030 with a CAGR of % during review period.

The research report highlights the growth potential of the global Swimming Pool Ozone Machine market. Swimming Pool Ozone Machine are expected to show stable growth in the future market. However, product differentiation, reducing costs, and supply chain optimization remain crucial for the widespread adoption of Swimming Pool Ozone Machine. Market players need to invest in research and development, forge strategic partnerships, and align their offerings with evolving consumer preferences to capitalize on the immense opportunities presented by the Swimming Pool Ozone Machine market.

#### Key Features:

The report on Swimming Pool Ozone Machine market reflects various aspects and provide valuable insights into the industry.

Market Size and Growth: The research report provide an overview of the current size and growth of the Swimming Pool Ozone Machine market. It may include historical data, market segmentation by Type (e.g., Below 30g/h, 30-50g/h), and regional breakdowns.

Market Drivers and Challenges: The report can identify and analyse the factors driving the growth of the Swimming Pool Ozone Machine market, such as government



regulations, environmental concerns, technological advancements, and changing consumer preferences. It can also highlight the challenges faced by the industry, including infrastructure limitations, range anxiety, and high upfront costs.

Competitive Landscape: The research report provides analysis of the competitive landscape within the Swimming Pool Ozone Machine market. It includes profiles of key players, their market share, strategies, and product offerings. The report can also highlight emerging players and their potential impact on the market.

Technological Developments: The research report can delve into the latest technological developments in the Swimming Pool Ozone Machine industry. This include advancements in Swimming Pool Ozone Machine technology, Swimming Pool Ozone Machine new entrants, Swimming Pool Ozone Machine new investment, and other innovations that are shaping the future of Swimming Pool Ozone Machine.

Downstream Procumbent Preference: The report can shed light on customer procumbent behaviour and adoption trends in the Swimming Pool Ozone Machine market. It includes factors influencing customer 'purchasing decisions, preferences for Swimming Pool Ozone Machine product.

Government Policies and Incentives: The research report analyse the impact of government policies and incentives on the Swimming Pool Ozone Machine market. This may include an assessment of regulatory frameworks, subsidies, tax incentives, and other measures aimed at promoting Swimming Pool Ozone Machine market. The report also evaluates the effectiveness of these policies in driving market growth.

Environmental Impact and Sustainability: The research report assess the environmental impact and sustainability aspects of the Swimming Pool Ozone Machine market.

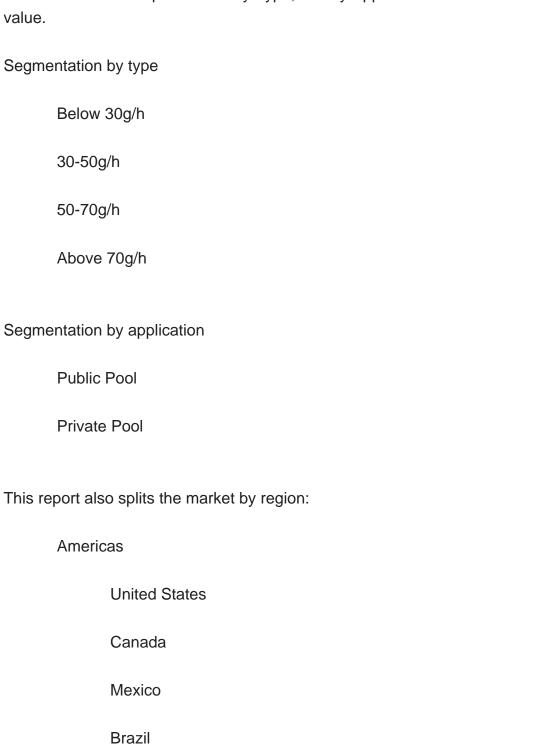
Market Forecasts and Future Outlook: Based on the analysis conducted, the research report provide market forecasts and outlook for the Swimming Pool Ozone Machine industry. This includes projections of market size, growth rates, regional trends, and predictions on technological advancements and policy developments.

Recommendations and Opportunities: The report conclude with recommendations for industry stakeholders, policymakers, and investors. It highlights potential opportunities for market players to capitalize on emerging trends, overcome challenges, and contribute to the growth and development of the Swimming Pool Ozone Machine market.

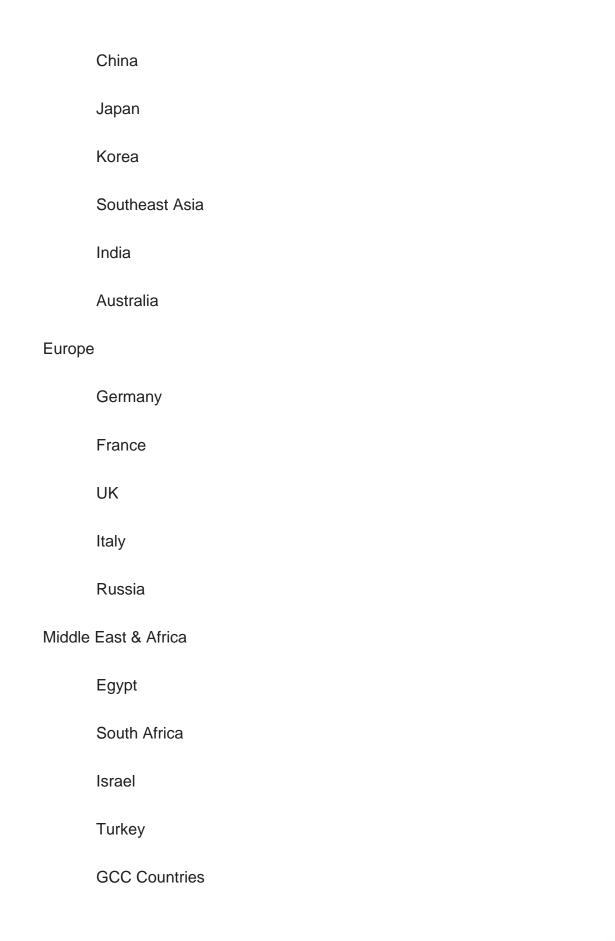


#### Market Segmentation:

Swimming Pool Ozone Machine market is split by Type and by Application. For the period 2019-2030, the growth among segments provides accurate calculations and forecasts for consumption value by Type, and by Application in terms of volume and value.



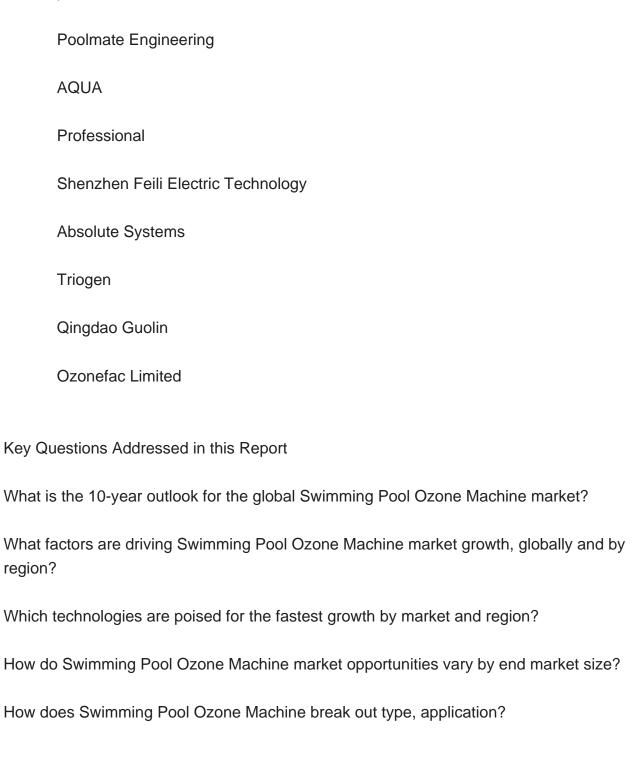




The below companies that are profiled have been selected based on inputs gathered



from primary experts and analyzing the company's coverage, product portfolio, its market penetration.





#### **Contents**

#### 1 SCOPE OF THE REPORT

- 1.1 Market Introduction
- 1.2 Years Considered
- 1.3 Research Objectives
- 1.4 Market Research Methodology
- 1.5 Research Process and Data Source
- 1.6 Economic Indicators
- 1.7 Currency Considered
- 1.8 Market Estimation Caveats

#### **2 EXECUTIVE SUMMARY**

- 2.1 World Market Overview
  - 2.1.1 Global Swimming Pool Ozone Machine Annual Sales 2019-2030
- 2.1.2 World Current & Future Analysis for Swimming Pool Ozone Machine by Geographic Region, 2019, 2023 & 2030
- 2.1.3 World Current & Future Analysis for Swimming Pool Ozone Machine by Country/Region, 2019, 2023 & 2030
- 2.2 Swimming Pool Ozone Machine Segment by Type
  - 2.2.1 Below 30g/h
  - 2.2.2 30-50g/h
  - 2.2.3 50-70g/h
  - 2.2.4 Above 70g/h
- 2.3 Swimming Pool Ozone Machine Sales by Type
- 2.3.1 Global Swimming Pool Ozone Machine Sales Market Share by Type (2019-2024)
- 2.3.2 Global Swimming Pool Ozone Machine Revenue and Market Share by Type (2019-2024)
- 2.3.3 Global Swimming Pool Ozone Machine Sale Price by Type (2019-2024)
- 2.4 Swimming Pool Ozone Machine Segment by Application
  - 2.4.1 Public Pool
  - 2.4.2 Private Pool
- 2.5 Swimming Pool Ozone Machine Sales by Application
- 2.5.1 Global Swimming Pool Ozone Machine Sale Market Share by Application (2019-2024)
- 2.5.2 Global Swimming Pool Ozone Machine Revenue and Market Share by



Application (2019-2024)

2.5.3 Global Swimming Pool Ozone Machine Sale Price by Application (2019-2024)

#### 3 GLOBAL SWIMMING POOL OZONE MACHINE BY COMPANY

- 3.1 Global Swimming Pool Ozone Machine Breakdown Data by Company
- 3.1.1 Global Swimming Pool Ozone Machine Annual Sales by Company (2019-2024)
- 3.1.2 Global Swimming Pool Ozone Machine Sales Market Share by Company (2019-2024)
- 3.2 Global Swimming Pool Ozone Machine Annual Revenue by Company (2019-2024)
  - 3.2.1 Global Swimming Pool Ozone Machine Revenue by Company (2019-2024)
- 3.2.2 Global Swimming Pool Ozone Machine Revenue Market Share by Company (2019-2024)
- 3.3 Global Swimming Pool Ozone Machine Sale Price by Company
- 3.4 Key Manufacturers Swimming Pool Ozone Machine Producing Area Distribution, Sales Area, Product Type
  - 3.4.1 Key Manufacturers Swimming Pool Ozone Machine Product Location Distribution
  - 3.4.2 Players Swimming Pool Ozone Machine Products Offered
- 3.5 Market Concentration Rate Analysis
  - 3.5.1 Competition Landscape Analysis
  - 3.5.2 Concentration Ratio (CR3, CR5 and CR10) & (2019-2024)
- 3.6 New Products and Potential Entrants
- 3.7 Mergers & Acquisitions, Expansion

# 4 WORLD HISTORIC REVIEW FOR SWIMMING POOL OZONE MACHINE BY GEOGRAPHIC REGION

- 4.1 World Historic Swimming Pool Ozone Machine Market Size by Geographic Region (2019-2024)
- 4.1.1 Global Swimming Pool Ozone Machine Annual Sales by Geographic Region (2019-2024)
- 4.1.2 Global Swimming Pool Ozone Machine Annual Revenue by Geographic Region (2019-2024)
- 4.2 World Historic Swimming Pool Ozone Machine Market Size by Country/Region (2019-2024)
- 4.2.1 Global Swimming Pool Ozone Machine Annual Sales by Country/Region (2019-2024)
- 4.2.2 Global Swimming Pool Ozone Machine Annual Revenue by Country/Region (2019-2024)



- 4.3 Americas Swimming Pool Ozone Machine Sales Growth
- 4.4 APAC Swimming Pool Ozone Machine Sales Growth
- 4.5 Europe Swimming Pool Ozone Machine Sales Growth
- 4.6 Middle East & Africa Swimming Pool Ozone Machine Sales Growth

#### **5 AMERICAS**

- 5.1 Americas Swimming Pool Ozone Machine Sales by Country
  - 5.1.1 Americas Swimming Pool Ozone Machine Sales by Country (2019-2024)
  - 5.1.2 Americas Swimming Pool Ozone Machine Revenue by Country (2019-2024)
- 5.2 Americas Swimming Pool Ozone Machine Sales by Type
- 5.3 Americas Swimming Pool Ozone Machine Sales by Application
- 5.4 United States
- 5.5 Canada
- 5.6 Mexico
- 5.7 Brazil

#### 6 APAC

- 6.1 APAC Swimming Pool Ozone Machine Sales by Region
  - 6.1.1 APAC Swimming Pool Ozone Machine Sales by Region (2019-2024)
  - 6.1.2 APAC Swimming Pool Ozone Machine Revenue by Region (2019-2024)
- 6.2 APAC Swimming Pool Ozone Machine Sales by Type
- 6.3 APAC Swimming Pool Ozone Machine Sales by Application
- 6.4 China
- 6.5 Japan
- 6.6 South Korea
- 6.7 Southeast Asia
- 6.8 India
- 6.9 Australia
- 6.10 China Taiwan

#### **7 EUROPE**

- 7.1 Europe Swimming Pool Ozone Machine by Country
  - 7.1.1 Europe Swimming Pool Ozone Machine Sales by Country (2019-2024)
- 7.1.2 Europe Swimming Pool Ozone Machine Revenue by Country (2019-2024)
- 7.2 Europe Swimming Pool Ozone Machine Sales by Type
- 7.3 Europe Swimming Pool Ozone Machine Sales by Application



- 7.4 Germany
- 7.5 France
- 7.6 UK
- 7.7 Italy
- 7.8 Russia

#### **8 MIDDLE EAST & AFRICA**

- 8.1 Middle East & Africa Swimming Pool Ozone Machine by Country
- 8.1.1 Middle East & Africa Swimming Pool Ozone Machine Sales by Country (2019-2024)
- 8.1.2 Middle East & Africa Swimming Pool Ozone Machine Revenue by Country (2019-2024)
- 8.2 Middle East & Africa Swimming Pool Ozone Machine Sales by Type
- 8.3 Middle East & Africa Swimming Pool Ozone Machine Sales by Application
- 8.4 Egypt
- 8.5 South Africa
- 8.6 Israel
- 8.7 Turkey
- 8.8 GCC Countries

#### 9 MARKET DRIVERS, CHALLENGES AND TRENDS

- 9.1 Market Drivers & Growth Opportunities
- 9.2 Market Challenges & Risks
- 9.3 Industry Trends

#### 10 MANUFACTURING COST STRUCTURE ANALYSIS

- 10.1 Raw Material and Suppliers
- 10.2 Manufacturing Cost Structure Analysis of Swimming Pool Ozone Machine
- 10.3 Manufacturing Process Analysis of Swimming Pool Ozone Machine
- 10.4 Industry Chain Structure of Swimming Pool Ozone Machine

#### 11 MARKETING, DISTRIBUTORS AND CUSTOMER

- 11.1 Sales Channel
  - 11.1.1 Direct Channels
  - 11.1.2 Indirect Channels



- 11.2 Swimming Pool Ozone Machine Distributors
- 11.3 Swimming Pool Ozone Machine Customer

## 12 WORLD FORECAST REVIEW FOR SWIMMING POOL OZONE MACHINE BY GEOGRAPHIC REGION

- 12.1 Global Swimming Pool Ozone Machine Market Size Forecast by Region
- 12.1.1 Global Swimming Pool Ozone Machine Forecast by Region (2025-2030)
- 12.1.2 Global Swimming Pool Ozone Machine Annual Revenue Forecast by Region (2025-2030)
- 12.2 Americas Forecast by Country
- 12.3 APAC Forecast by Region
- 12.4 Europe Forecast by Country
- 12.5 Middle East & Africa Forecast by Country
- 12.6 Global Swimming Pool Ozone Machine Forecast by Type
- 12.7 Global Swimming Pool Ozone Machine Forecast by Application

#### 13 KEY PLAYERS ANALYSIS

- 13.1 Poolmate Engineering
  - 13.1.1 Poolmate Engineering Company Information
- 13.1.2 Poolmate Engineering Swimming Pool Ozone Machine Product Portfolios and Specifications
- 13.1.3 Poolmate Engineering Swimming Pool Ozone Machine Sales, Revenue, Price and Gross Margin (2019-2024)
  - 13.1.4 Poolmate Engineering Main Business Overview
  - 13.1.5 Poolmate Engineering Latest Developments
- 13.2 AQUA
  - 13.2.1 AQUA Company Information
  - 13.2.2 AQUA Swimming Pool Ozone Machine Product Portfolios and Specifications
- 13.2.3 AQUA Swimming Pool Ozone Machine Sales, Revenue, Price and Gross Margin (2019-2024)
  - 13.2.4 AQUA Main Business Overview
  - 13.2.5 AQUA Latest Developments
- 13.3 Professional
  - 13.3.1 Professional Company Information
- 13.3.2 Professional Swimming Pool Ozone Machine Product Portfolios and Specifications
  - 13.3.3 Professional Swimming Pool Ozone Machine Sales, Revenue, Price and Gross



#### Margin (2019-2024)

- 13.3.4 Professional Main Business Overview
- 13.3.5 Professional Latest Developments
- 13.4 Shenzhen Feili Electric Technology
- 13.4.1 Shenzhen Feili Electric Technology Company Information
- 13.4.2 Shenzhen Feili Electric Technology Swimming Pool Ozone Machine Product Portfolios and Specifications
- 13.4.3 Shenzhen Feili Electric Technology Swimming Pool Ozone Machine Sales, Revenue, Price and Gross Margin (2019-2024)
- 13.4.4 Shenzhen Feili Electric Technology Main Business Overview
- 13.4.5 Shenzhen Feili Electric Technology Latest Developments
- 13.5 Absolute Systems
  - 13.5.1 Absolute Systems Company Information
- 13.5.2 Absolute Systems Swimming Pool Ozone Machine Product Portfolios and Specifications
- 13.5.3 Absolute Systems Swimming Pool Ozone Machine Sales, Revenue, Price and Gross Margin (2019-2024)
  - 13.5.4 Absolute Systems Main Business Overview
  - 13.5.5 Absolute Systems Latest Developments
- 13.6 Triogen
  - 13.6.1 Triogen Company Information
  - 13.6.2 Triogen Swimming Pool Ozone Machine Product Portfolios and Specifications
- 13.6.3 Triogen Swimming Pool Ozone Machine Sales, Revenue, Price and Gross Margin (2019-2024)
  - 13.6.4 Triogen Main Business Overview
  - 13.6.5 Triogen Latest Developments
- 13.7 Qingdao Guolin
  - 13.7.1 Qingdao Guolin Company Information
- 13.7.2 Qingdao Guolin Swimming Pool Ozone Machine Product Portfolios and Specifications
- 13.7.3 Qingdao Guolin Swimming Pool Ozone Machine Sales, Revenue, Price and Gross Margin (2019-2024)
  - 13.7.4 Qingdao Guolin Main Business Overview
  - 13.7.5 Qingdao Guolin Latest Developments
- 13.8 Ozonefac Limited
  - 13.8.1 Ozonefac Limited Company Information
- 13.8.2 Ozonefac Limited Swimming Pool Ozone Machine Product Portfolios and Specifications
- 13.8.3 Ozonefac Limited Swimming Pool Ozone Machine Sales, Revenue, Price and



Gross Margin (2019-2024)
13.8.4 Ozonefac Limited Main Business Overview
13.8.5 Ozonefac Limited Latest Developments

#### 14 RESEARCH FINDINGS AND CONCLUSION



#### **List Of Tables**

#### LIST OF TABLES

Table 1. Swimming Pool Ozone Machine Annual Sales CAGR by Geographic Region (2019, 2023 & 2030) & (\$ millions)

Table 2. Swimming Pool Ozone Machine Annual Sales CAGR by Country/Region (2019, 2023 & 2030) & (\$ millions)

Table 3. Major Players of Below 30g/h

Table 4. Major Players of 30-50g/h

Table 5. Major Players of 50-70g/h

Table 6. Major Players of Above 70g/h

Table 7. Global Swimming Pool Ozone Machine Sales by Type (2019-2024) & (K Units)

Table 8. Global Swimming Pool Ozone Machine Sales Market Share by Type (2019-2024)

Table 9. Global Swimming Pool Ozone Machine Revenue by Type (2019-2024) & (\$ million)

Table 10. Global Swimming Pool Ozone Machine Revenue Market Share by Type (2019-2024)

Table 11. Global Swimming Pool Ozone Machine Sale Price by Type (2019-2024) & (US\$/Unit)

Table 12. Global Swimming Pool Ozone Machine Sales by Application (2019-2024) & (K Units)

Table 13. Global Swimming Pool Ozone Machine Sales Market Share by Application (2019-2024)

Table 14. Global Swimming Pool Ozone Machine Revenue by Application (2019-2024)

Table 15. Global Swimming Pool Ozone Machine Revenue Market Share by Application (2019-2024)

Table 16. Global Swimming Pool Ozone Machine Sale Price by Application (2019-2024) & (US\$/Unit)

Table 17. Global Swimming Pool Ozone Machine Sales by Company (2019-2024) & (K Units)

Table 18. Global Swimming Pool Ozone Machine Sales Market Share by Company (2019-2024)

Table 19. Global Swimming Pool Ozone Machine Revenue by Company (2019-2024) (\$ Millions)

Table 20. Global Swimming Pool Ozone Machine Revenue Market Share by Company (2019-2024)

Table 21. Global Swimming Pool Ozone Machine Sale Price by Company (2019-2024)



& (US\$/Unit)

Table 22. Key Manufacturers Swimming Pool Ozone Machine Producing Area Distribution and Sales Area

Table 23. Players Swimming Pool Ozone Machine Products Offered

Table 24. Swimming Pool Ozone Machine Concentration Ratio (CR3, CR5 and CR10) & (2019-2024)

Table 25. New Products and Potential Entrants

Table 26. Mergers & Acquisitions, Expansion

Table 27. Global Swimming Pool Ozone Machine Sales by Geographic Region (2019-2024) & (K Units)

Table 28. Global Swimming Pool Ozone Machine Sales Market Share Geographic Region (2019-2024)

Table 29. Global Swimming Pool Ozone Machine Revenue by Geographic Region (2019-2024) & (\$ millions)

Table 30. Global Swimming Pool Ozone Machine Revenue Market Share by Geographic Region (2019-2024)

Table 31. Global Swimming Pool Ozone Machine Sales by Country/Region (2019-2024) & (K Units)

Table 32. Global Swimming Pool Ozone Machine Sales Market Share by Country/Region (2019-2024)

Table 33. Global Swimming Pool Ozone Machine Revenue by Country/Region (2019-2024) & (\$ millions)

Table 34. Global Swimming Pool Ozone Machine Revenue Market Share by Country/Region (2019-2024)

Table 35. Americas Swimming Pool Ozone Machine Sales by Country (2019-2024) & (K Units)

Table 36. Americas Swimming Pool Ozone Machine Sales Market Share by Country (2019-2024)

Table 37. Americas Swimming Pool Ozone Machine Revenue by Country (2019-2024) & (\$ Millions)

Table 38. Americas Swimming Pool Ozone Machine Revenue Market Share by Country (2019-2024)

Table 39. Americas Swimming Pool Ozone Machine Sales by Type (2019-2024) & (K Units)

Table 40. Americas Swimming Pool Ozone Machine Sales by Application (2019-2024) & (K Units)

Table 41. APAC Swimming Pool Ozone Machine Sales by Region (2019-2024) & (K Units)

Table 42. APAC Swimming Pool Ozone Machine Sales Market Share by Region



(2019-2024)

Table 43. APAC Swimming Pool Ozone Machine Revenue by Region (2019-2024) & (\$ Millions)

Table 44. APAC Swimming Pool Ozone Machine Revenue Market Share by Region (2019-2024)

Table 45. APAC Swimming Pool Ozone Machine Sales by Type (2019-2024) & (K Units)

Table 46. APAC Swimming Pool Ozone Machine Sales by Application (2019-2024) & (K Units)

Table 47. Europe Swimming Pool Ozone Machine Sales by Country (2019-2024) & (K Units)

Table 48. Europe Swimming Pool Ozone Machine Sales Market Share by Country (2019-2024)

Table 49. Europe Swimming Pool Ozone Machine Revenue by Country (2019-2024) & (\$ Millions)

Table 50. Europe Swimming Pool Ozone Machine Revenue Market Share by Country (2019-2024)

Table 51. Europe Swimming Pool Ozone Machine Sales by Type (2019-2024) & (K Units)

Table 52. Europe Swimming Pool Ozone Machine Sales by Application (2019-2024) & (K Units)

Table 53. Middle East & Africa Swimming Pool Ozone Machine Sales by Country (2019-2024) & (K Units)

Table 54. Middle East & Africa Swimming Pool Ozone Machine Sales Market Share by Country (2019-2024)

Table 55. Middle East & Africa Swimming Pool Ozone Machine Revenue by Country (2019-2024) & (\$ Millions)

Table 56. Middle East & Africa Swimming Pool Ozone Machine Revenue Market Share by Country (2019-2024)

Table 57. Middle East & Africa Swimming Pool Ozone Machine Sales by Type (2019-2024) & (K Units)

Table 58. Middle East & Africa Swimming Pool Ozone Machine Sales by Application (2019-2024) & (K Units)

Table 59. Key Market Drivers & Growth Opportunities of Swimming Pool Ozone Machine

Table 60. Key Market Challenges & Risks of Swimming Pool Ozone Machine

Table 61. Key Industry Trends of Swimming Pool Ozone Machine

Table 62. Swimming Pool Ozone Machine Raw Material

Table 63. Key Suppliers of Raw Materials



- Table 64. Swimming Pool Ozone Machine Distributors List
- Table 65. Swimming Pool Ozone Machine Customer List
- Table 66. Global Swimming Pool Ozone Machine Sales Forecast by Region (2025-2030) & (K Units)
- Table 67. Global Swimming Pool Ozone Machine Revenue Forecast by Region (2025-2030) & (\$ millions)
- Table 68. Americas Swimming Pool Ozone Machine Sales Forecast by Country (2025-2030) & (K Units)
- Table 69. Americas Swimming Pool Ozone Machine Revenue Forecast by Country (2025-2030) & (\$ millions)
- Table 70. APAC Swimming Pool Ozone Machine Sales Forecast by Region (2025-2030) & (K Units)
- Table 71. APAC Swimming Pool Ozone Machine Revenue Forecast by Region (2025-2030) & (\$ millions)
- Table 72. Europe Swimming Pool Ozone Machine Sales Forecast by Country (2025-2030) & (K Units)
- Table 73. Europe Swimming Pool Ozone Machine Revenue Forecast by Country (2025-2030) & (\$ millions)
- Table 74. Middle East & Africa Swimming Pool Ozone Machine Sales Forecast by Country (2025-2030) & (K Units)
- Table 75. Middle East & Africa Swimming Pool Ozone Machine Revenue Forecast by Country (2025-2030) & (\$ millions)
- Table 76. Global Swimming Pool Ozone Machine Sales Forecast by Type (2025-2030) & (K Units)
- Table 77. Global Swimming Pool Ozone Machine Revenue Forecast by Type (2025-2030) & (\$ Millions)
- Table 78. Global Swimming Pool Ozone Machine Sales Forecast by Application (2025-2030) & (K Units)
- Table 79. Global Swimming Pool Ozone Machine Revenue Forecast by Application (2025-2030) & (\$ Millions)
- Table 80. Poolmate Engineering Basic Information, Swimming Pool Ozone Machine Manufacturing Base, Sales Area and Its Competitors
- Table 81. Poolmate Engineering Swimming Pool Ozone Machine Product Portfolios and Specifications
- Table 82. Poolmate Engineering Swimming Pool Ozone Machine Sales (K Units),
- Revenue (\$ Million), Price (US\$/Unit) and Gross Margin (2019-2024)
- Table 83. Poolmate Engineering Main Business
- Table 84. Poolmate Engineering Latest Developments
- Table 85. AQUA Basic Information, Swimming Pool Ozone Machine Manufacturing



Base, Sales Area and Its Competitors

Table 86. AQUA Swimming Pool Ozone Machine Product Portfolios and Specifications

Table 87. AQUA Swimming Pool Ozone Machine Sales (K Units), Revenue (\$ Million),

Price (US\$/Unit) and Gross Margin (2019-2024)

Table 88. AQUA Main Business

Table 89. AQUA Latest Developments

Table 90. Professional Basic Information, Swimming Pool Ozone Machine

Manufacturing Base, Sales Area and Its Competitors

Table 91. Professional Swimming Pool Ozone Machine Product Portfolios and Specifications

Table 92. Professional Swimming Pool Ozone Machine Sales (K Units), Revenue (\$

Million), Price (US\$/Unit) and Gross Margin (2019-2024)

Table 93. Professional Main Business

Table 94. Professional Latest Developments

Table 95. Shenzhen Feili Electric Technology Basic Information, Swimming Pool Ozone

Machine Manufacturing Base, Sales Area and Its Competitors

Table 96. Shenzhen Feili Electric Technology Swimming Pool Ozone Machine Product

Portfolios and Specifications

Table 97. Shenzhen Feili Electric Technology Swimming Pool Ozone Machine Sales (K

Units), Revenue (\$ Million), Price (US\$/Unit) and Gross Margin (2019-2024)

Table 98. Shenzhen Feili Electric Technology Main Business

Table 99. Shenzhen Feili Electric Technology Latest Developments

Table 100. Absolute Systems Basic Information, Swimming Pool Ozone Machine

Manufacturing Base, Sales Area and Its Competitors

Table 101. Absolute Systems Swimming Pool Ozone Machine Product Portfolios and

**Specifications** 

Table 102. Absolute Systems Swimming Pool Ozone Machine Sales (K Units), Revenue

(\$ Million), Price (US\$/Unit) and Gross Margin (2019-2024)

Table 103. Absolute Systems Main Business

Table 104. Absolute Systems Latest Developments

Table 105. Triogen Basic Information, Swimming Pool Ozone Machine Manufacturing

Base, Sales Area and Its Competitors

Table 106. Triogen Swimming Pool Ozone Machine Product Portfolios and

Specifications

Table 107. Triogen Swimming Pool Ozone Machine Sales (K Units), Revenue (\$

Million), Price (US\$/Unit) and Gross Margin (2019-2024)

Table 108. Triogen Main Business

Table 109. Triogen Latest Developments

Table 110. Qingdao Guolin Basic Information, Swimming Pool Ozone Machine



Manufacturing Base, Sales Area and Its Competitors

Table 111. Qingdao Guolin Swimming Pool Ozone Machine Product Portfolios and Specifications

Table 112. Qingdao Guolin Swimming Pool Ozone Machine Sales (K Units), Revenue (\$ Million), Price (US\$/Unit) and Gross Margin (2019-2024)

Table 113. Qingdao Guolin Main Business

Table 114. Qingdao Guolin Latest Developments

Table 115. Ozonefac Limited Basic Information, Swimming Pool Ozone Machine Manufacturing Base, Sales Area and Its Competitors

Table 116. Ozonefac Limited Swimming Pool Ozone Machine Product Portfolios and Specifications

Table 117. Ozonefac Limited Swimming Pool Ozone Machine Sales (K Units), Revenue (\$ Million), Price (US\$/Unit) and Gross Margin (2019-2024)

Table 118. Ozonefac Limited Main Business

Table 119. Ozonefac Limited Latest Developments



### **List Of Figures**

#### LIST OF FIGURES

- Figure 1. Picture of Swimming Pool Ozone Machine
- Figure 2. Swimming Pool Ozone Machine Report Years Considered
- Figure 3. Research Objectives
- Figure 4. Research Methodology
- Figure 5. Research Process and Data Source
- Figure 6. Global Swimming Pool Ozone Machine Sales Growth Rate 2019-2030 (K Units)
- Figure 7. Global Swimming Pool Ozone Machine Revenue Growth Rate 2019-2030 (\$ Millions)
- Figure 8. Swimming Pool Ozone Machine Sales by Region (2019, 2023 & 2030) & (\$ Millions)
- Figure 9. Product Picture of Below 30g/h
- Figure 10. Product Picture of 30-50g/h
- Figure 11. Product Picture of 50-70g/h
- Figure 12. Product Picture of Above 70g/h
- Figure 13. Global Swimming Pool Ozone Machine Sales Market Share by Type in 2023
- Figure 14. Global Swimming Pool Ozone Machine Revenue Market Share by Type (2019-2024)
- Figure 15. Swimming Pool Ozone Machine Consumed in Public Pool
- Figure 16. Global Swimming Pool Ozone Machine Market: Public Pool (2019-2024) & (K Units)
- Figure 17. Swimming Pool Ozone Machine Consumed in Private Pool
- Figure 18. Global Swimming Pool Ozone Machine Market: Private Pool (2019-2024) & (K Units)
- Figure 19. Global Swimming Pool Ozone Machine Sales Market Share by Application (2023)
- Figure 20. Global Swimming Pool Ozone Machine Revenue Market Share by Application in 2023
- Figure 21. Swimming Pool Ozone Machine Sales Market by Company in 2023 (K Units)
- Figure 22. Global Swimming Pool Ozone Machine Sales Market Share by Company in 2023
- Figure 23. Swimming Pool Ozone Machine Revenue Market by Company in 2023 (\$ Million)
- Figure 24. Global Swimming Pool Ozone Machine Revenue Market Share by Company in 2023



- Figure 25. Global Swimming Pool Ozone Machine Sales Market Share by Geographic Region (2019-2024)
- Figure 26. Global Swimming Pool Ozone Machine Revenue Market Share by Geographic Region in 2023
- Figure 27. Americas Swimming Pool Ozone Machine Sales 2019-2024 (K Units)
- Figure 28. Americas Swimming Pool Ozone Machine Revenue 2019-2024 (\$ Millions)
- Figure 29. APAC Swimming Pool Ozone Machine Sales 2019-2024 (K Units)
- Figure 30. APAC Swimming Pool Ozone Machine Revenue 2019-2024 (\$ Millions)
- Figure 31. Europe Swimming Pool Ozone Machine Sales 2019-2024 (K Units)
- Figure 32. Europe Swimming Pool Ozone Machine Revenue 2019-2024 (\$ Millions)
- Figure 33. Middle East & Africa Swimming Pool Ozone Machine Sales 2019-2024 (K Units)
- Figure 34. Middle East & Africa Swimming Pool Ozone Machine Revenue 2019-2024 (\$ Millions)
- Figure 35. Americas Swimming Pool Ozone Machine Sales Market Share by Country in 2023
- Figure 36. Americas Swimming Pool Ozone Machine Revenue Market Share by Country in 2023
- Figure 37. Americas Swimming Pool Ozone Machine Sales Market Share by Type (2019-2024)
- Figure 38. Americas Swimming Pool Ozone Machine Sales Market Share by Application (2019-2024)
- Figure 39. United States Swimming Pool Ozone Machine Revenue Growth 2019-2024 (\$ Millions)
- Figure 40. Canada Swimming Pool Ozone Machine Revenue Growth 2019-2024 (\$ Millions)
- Figure 41. Mexico Swimming Pool Ozone Machine Revenue Growth 2019-2024 (\$ Millions)
- Figure 42. Brazil Swimming Pool Ozone Machine Revenue Growth 2019-2024 (\$ Millions)
- Figure 43. APAC Swimming Pool Ozone Machine Sales Market Share by Region in 2023
- Figure 44. APAC Swimming Pool Ozone Machine Revenue Market Share by Regions in 2023
- Figure 45. APAC Swimming Pool Ozone Machine Sales Market Share by Type (2019-2024)
- Figure 46. APAC Swimming Pool Ozone Machine Sales Market Share by Application (2019-2024)
- Figure 47. China Swimming Pool Ozone Machine Revenue Growth 2019-2024 (\$



Millions)

Figure 48. Japan Swimming Pool Ozone Machine Revenue Growth 2019-2024 (\$ Millions)

Figure 49. South Korea Swimming Pool Ozone Machine Revenue Growth 2019-2024 (\$ Millions)

Figure 50. Southeast Asia Swimming Pool Ozone Machine Revenue Growth 2019-2024 (\$ Millions)

Figure 51. India Swimming Pool Ozone Machine Revenue Growth 2019-2024 (\$ Millions)

Figure 52. Australia Swimming Pool Ozone Machine Revenue Growth 2019-2024 (\$ Millions)

Figure 53. China Taiwan Swimming Pool Ozone Machine Revenue Growth 2019-2024 (\$ Millions)

Figure 54. Europe Swimming Pool Ozone Machine Sales Market Share by Country in 2023

Figure 55. Europe Swimming Pool Ozone Machine Revenue Market Share by Country in 2023

Figure 56. Europe Swimming Pool Ozone Machine Sales Market Share by Type (2019-2024)

Figure 57. Europe Swimming Pool Ozone Machine Sales Market Share by Application (2019-2024)

Figure 58. Germany Swimming Pool Ozone Machine Revenue Growth 2019-2024 (\$ Millions)

Figure 59. France Swimming Pool Ozone Machine Revenue Growth 2019-2024 (\$ Millions)

Figure 60. UK Swimming Pool Ozone Machine Revenue Growth 2019-2024 (\$ Millions)

Figure 61. Italy Swimming Pool Ozone Machine Revenue Growth 2019-2024 (\$ Millions)

Figure 62. Russia Swimming Pool Ozone Machine Revenue Growth 2019-2024 (\$ Millions)

Figure 63. Middle East & Africa Swimming Pool Ozone Machine Sales Market Share by Country in 2023

Figure 64. Middle East & Africa Swimming Pool Ozone Machine Revenue Market Share by Country in 2023

Figure 65. Middle East & Africa Swimming Pool Ozone Machine Sales Market Share by Type (2019-2024)

Figure 66. Middle East & Africa Swimming Pool Ozone Machine Sales Market Share by Application (2019-2024)

Figure 67. Egypt Swimming Pool Ozone Machine Revenue Growth 2019-2024 (\$



Millions)

Figure 68. South Africa Swimming Pool Ozone Machine Revenue Growth 2019-2024 (\$ Millions)

Figure 69. Israel Swimming Pool Ozone Machine Revenue Growth 2019-2024 (\$ Millions)

Figure 70. Turkey Swimming Pool Ozone Machine Revenue Growth 2019-2024 (\$ Millions)

Figure 71. GCC Country Swimming Pool Ozone Machine Revenue Growth 2019-2024 (\$ Millions)

Figure 72. Manufacturing Cost Structure Analysis of Swimming Pool Ozone Machine in 2023

Figure 73. Manufacturing Process Analysis of Swimming Pool Ozone Machine

Figure 74. Industry Chain Structure of Swimming Pool Ozone Machine

Figure 75. Channels of Distribution

Figure 76. Global Swimming Pool Ozone Machine Sales Market Forecast by Region (2025-2030)

Figure 77. Global Swimming Pool Ozone Machine Revenue Market Share Forecast by Region (2025-2030)

Figure 78. Global Swimming Pool Ozone Machine Sales Market Share Forecast by Type (2025-2030)

Figure 79. Global Swimming Pool Ozone Machine Revenue Market Share Forecast by Type (2025-2030)

Figure 80. Global Swimming Pool Ozone Machine Sales Market Share Forecast by Application (2025-2030)

Figure 81. Global Swimming Pool Ozone Machine Revenue Market Share Forecast by Application (2025-2030)



#### I would like to order

Product name: Global Swimming Pool Ozone Machine Market Growth 2024-2030

Product link: https://marketpublishers.com/r/GB603A7CA5C9EN.html

Price: US\$ 3,660.00 (Single User License / Electronic Delivery)

If you want to order Corporate License or Hard Copy, please, contact our Customer

Service:

info@marketpublishers.com

### **Payment**

To pay by Credit Card (Visa, MasterCard, American Express, PayPal), please, click button on product page <a href="https://marketpublishers.com/r/GB603A7CA5C9EN.html">https://marketpublishers.com/r/GB603A7CA5C9EN.html</a>

To pay by Wire Transfer, please, fill in your contact details in the form below:

riist name.	
Last name:	
Email:	
Company:	
Address:	
City:	
Zip code:	
Country:	
Tel:	
Fax:	
Your message:	
	**All fields are required
	Custumer signature

To place an order via fax simply print this form, fill in the information below and fax the completed form to +44 20 7900 3970

& Conditions at https://marketpublishers.com/docs/terms.html

Please, note that by ordering from marketpublishers.com you are agreeing to our Terms