

Global Surface Mount Circulator Market Growth 2023-2029

https://marketpublishers.com/r/GD07A40290AEEN.html

Date: December 2023

Pages: 133

Price: US\$ 3,660.00 (Single User License)

ID: GD07A40290AEEN

Abstracts

The report requires updating with new data and is sent in 48 hours after order is placed.

According to our LPI (LP Information) latest study, the global Surface Mount Circulator market size was valued at US\$ 876.5 million in 2022. With growing demand in downstream market, the Surface Mount Circulator is forecast to a readjusted size of US\$ 1274.9 million by 2029 with a CAGR of 5.5% during review period.

The research report highlights the growth potential of the global Surface Mount Circulator market. Surface Mount Circulator are expected to show stable growth in the future market. However, product differentiation, reducing costs, and supply chain optimization remain crucial for the widespread adoption of Surface Mount Circulator. Market players need to invest in research and development, forge strategic partnerships, and align their offerings with evolving consumer preferences to capitalize on the immense opportunities presented by the Surface Mount Circulator market.

The development trend for surface mount circulators is towards smaller and more compact designs. This is driven by the increasing demand for miniaturization in electronic devices and the need for higher performance in smaller form factors. One trend is the use of advanced materials and manufacturing techniques to reduce the size of the circulator while maintaining or improving its performance. This includes the use of high-frequency materials with low loss and high isolation properties, as well as the use of advanced packaging techniques such as flip-chip bonding and wafer-level packaging. Another trend is the integration of multiple functions into a single device. This includes the integration of circulators with other passive components such as filters and couplers, as well as the integration of circulators with active components such as amplifiers and switches. This integration helps to further reduce the size and complexity of the overall



system. Additionally, there is a trend towards higher operating frequencies and wider bandwidths. This is driven by the increasing demand for higher data rates in wireless communication systems and the need for greater frequency agility in radar and satellite communication systems. Surface mount circulators are being developed to operate at higher frequencies and wider bandwidths while maintaining low insertion loss and high isolation.

Key Features:

The report on Surface Mount Circulator market reflects various aspects and provide valuable insights into the industry.

Market Size and Growth: The research report provide an overview of the current size and growth of the Surface Mount Circulator market. It may include historical data, market segmentation by Type (e.g., Ferrite Circulator, Waveguide Circulator), and regional breakdowns.

Market Drivers and Challenges: The report can identify and analyse the factors driving the growth of the Surface Mount Circulator market, such as government regulations, environmental concerns, technological advancements, and changing consumer preferences. It can also highlight the challenges faced by the industry, including infrastructure limitations, range anxiety, and high upfront costs.

Competitive Landscape: The research report provides analysis of the competitive landscape within the Surface Mount Circulator market. It includes profiles of key players, their market share, strategies, and product offerings. The report can also highlight emerging players and their potential impact on the market.

Technological Developments: The research report can delve into the latest technological developments in the Surface Mount Circulator industry. This include advancements in Surface Mount Circulator technology, Surface Mount Circulator new entrants, Surface Mount Circulator new investment, and other innovations that are shaping the future of Surface Mount Circulator.

Downstream Procumbent Preference: The report can shed light on customer procumbent behaviour and adoption trends in the Surface Mount Circulator market. It includes factors influencing customer 'purchasing decisions, preferences for Surface Mount Circulator product.



Government Policies and Incentives: The research report analyse the impact of government policies and incentives on the Surface Mount Circulator market. This may include an assessment of regulatory frameworks, subsidies, tax incentives, and other measures aimed at promoting Surface Mount Circulator market. The report also evaluates the effectiveness of these policies in driving market growth.

Environmental Impact and Sustainability: The research report assess the environmental impact and sustainability aspects of the Surface Mount Circulator market.

Market Forecasts and Future Outlook: Based on the analysis conducted, the research report provide market forecasts and outlook for the Surface Mount Circulator industry. This includes projections of market size, growth rates, regional trends, and predictions on technological advancements and policy developments.

Recommendations and Opportunities: The report conclude with recommendations for industry stakeholders, policymakers, and investors. It highlights potential opportunities for market players to capitalize on emerging trends, overcome challenges, and contribute to the growth and development of the Surface Mount Circulator market.

Market Segmentation:

Surface Mount Circulator market is split by Type and by Application. For the period 2018-2029, the growth among segments provides accurate calculations and forecasts for consumption value by Type, and by Application in terms of volume and value.

Segmentation by type

Ferrite Circulator

Waveguide Circulator

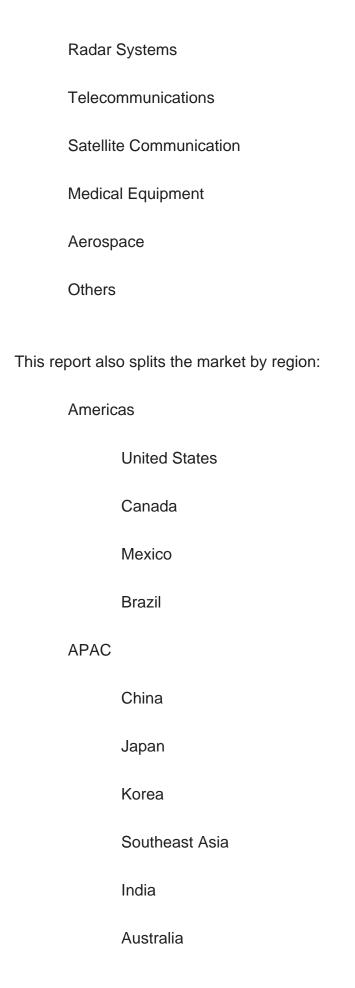
Microstrip Circulator

Coaxial Circulator

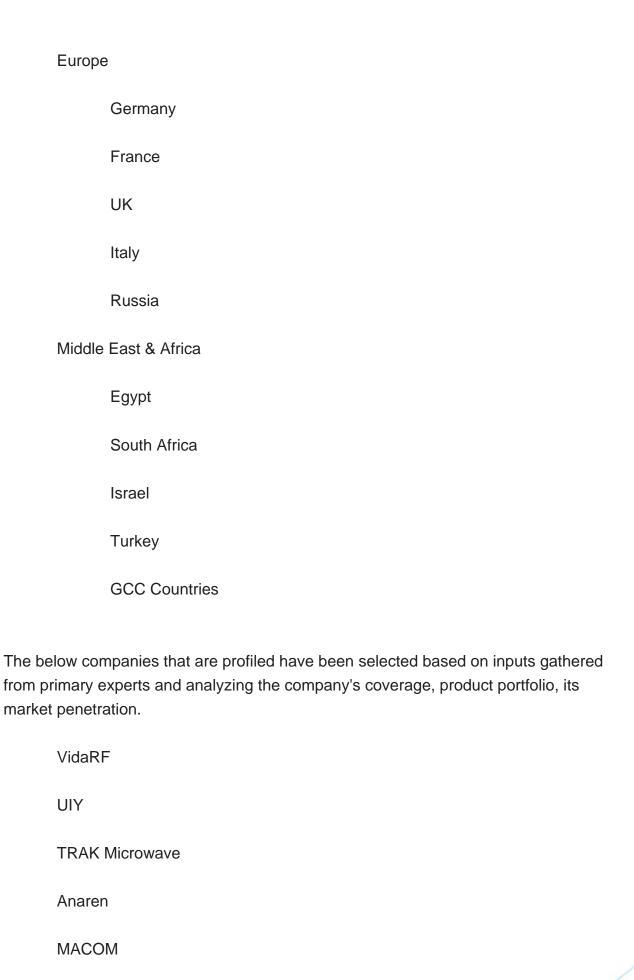
Others

Segmentation by application

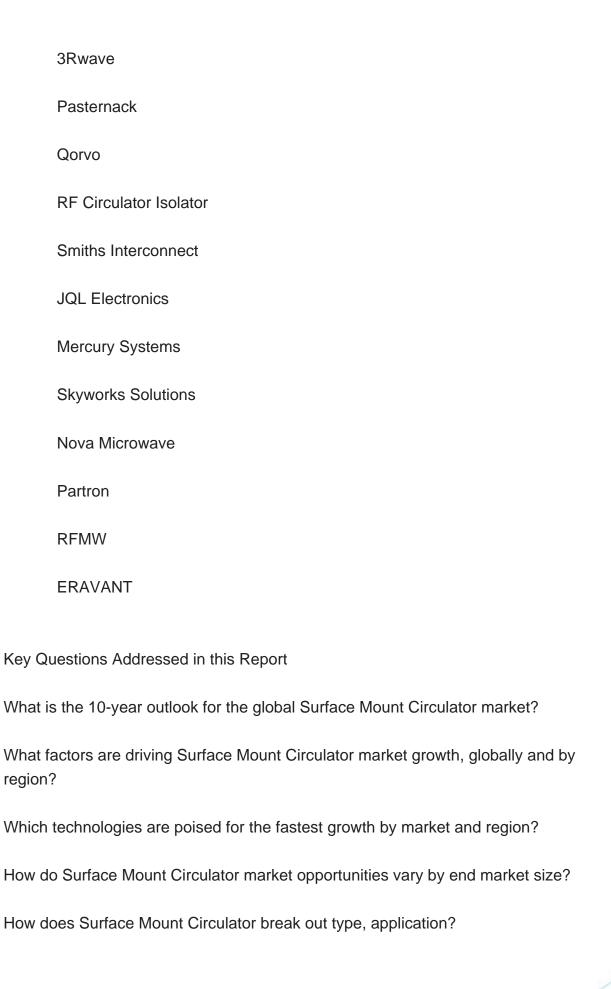














Contents

1 SCOPE OF THE REPORT

- 1.1 Market Introduction
- 1.2 Years Considered
- 1.3 Research Objectives
- 1.4 Market Research Methodology
- 1.5 Research Process and Data Source
- 1.6 Economic Indicators
- 1.7 Currency Considered
- 1.8 Market Estimation Caveats

2 EXECUTIVE SUMMARY

- 2.1 World Market Overview
 - 2.1.1 Global Surface Mount Circulator Annual Sales 2018-2029
- 2.1.2 World Current & Future Analysis for Surface Mount Circulator by Geographic Region, 2018, 2022 & 2029
- 2.1.3 World Current & Future Analysis for Surface Mount Circulator by Country/Region, 2018, 2022 & 2029
- 2.2 Surface Mount Circulator Segment by Type
 - 2.2.1 Ferrite Circulator
 - 2.2.2 Waveguide Circulator
 - 2.2.3 Microstrip Circulator
 - 2.2.4 Coaxial Circulator
 - 2.2.5 Others
- 2.3 Surface Mount Circulator Sales by Type
 - 2.3.1 Global Surface Mount Circulator Sales Market Share by Type (2018-2023)
- 2.3.2 Global Surface Mount Circulator Revenue and Market Share by Type (2018-2023)
- 2.3.3 Global Surface Mount Circulator Sale Price by Type (2018-2023)
- 2.4 Surface Mount Circulator Segment by Application
 - 2.4.1 Radar Systems
 - 2.4.2 Telecommunications
 - 2.4.3 Satellite Communication
 - 2.4.4 Medical Equipment
 - 2.4.5 Aerospace
 - 2.4.6 Others



- 2.5 Surface Mount Circulator Sales by Application
 - 2.5.1 Global Surface Mount Circulator Sale Market Share by Application (2018-2023)
- 2.5.2 Global Surface Mount Circulator Revenue and Market Share by Application (2018-2023)
- 2.5.3 Global Surface Mount Circulator Sale Price by Application (2018-2023)

3 GLOBAL SURFACE MOUNT CIRCULATOR BY COMPANY

- 3.1 Global Surface Mount Circulator Breakdown Data by Company
- 3.1.1 Global Surface Mount Circulator Annual Sales by Company (2018-2023)
- 3.1.2 Global Surface Mount Circulator Sales Market Share by Company (2018-2023)
- 3.2 Global Surface Mount Circulator Annual Revenue by Company (2018-2023)
 - 3.2.1 Global Surface Mount Circulator Revenue by Company (2018-2023)
- 3.2.2 Global Surface Mount Circulator Revenue Market Share by Company (2018-2023)
- 3.3 Global Surface Mount Circulator Sale Price by Company
- 3.4 Key Manufacturers Surface Mount Circulator Producing Area Distribution, Sales Area, Product Type
 - 3.4.1 Key Manufacturers Surface Mount Circulator Product Location Distribution
- 3.4.2 Players Surface Mount Circulator Products Offered
- 3.5 Market Concentration Rate Analysis
 - 3.5.1 Competition Landscape Analysis
 - 3.5.2 Concentration Ratio (CR3, CR5 and CR10) & (2018-2023)
- 3.6 New Products and Potential Entrants
- 3.7 Mergers & Acquisitions, Expansion

4 WORLD HISTORIC REVIEW FOR SURFACE MOUNT CIRCULATOR BY GEOGRAPHIC REGION

- 4.1 World Historic Surface Mount Circulator Market Size by Geographic Region (2018-2023)
- 4.1.1 Global Surface Mount Circulator Annual Sales by Geographic Region (2018-2023)
- 4.1.2 Global Surface Mount Circulator Annual Revenue by Geographic Region (2018-2023)
- 4.2 World Historic Surface Mount Circulator Market Size by Country/Region (2018-2023)
 - 4.2.1 Global Surface Mount Circulator Annual Sales by Country/Region (2018-2023)
 - 4.2.2 Global Surface Mount Circulator Annual Revenue by Country/Region



(2018-2023)

- 4.3 Americas Surface Mount Circulator Sales Growth
- 4.4 APAC Surface Mount Circulator Sales Growth
- 4.5 Europe Surface Mount Circulator Sales Growth
- 4.6 Middle East & Africa Surface Mount Circulator Sales Growth

5 AMERICAS

- 5.1 Americas Surface Mount Circulator Sales by Country
 - 5.1.1 Americas Surface Mount Circulator Sales by Country (2018-2023)
 - 5.1.2 Americas Surface Mount Circulator Revenue by Country (2018-2023)
- 5.2 Americas Surface Mount Circulator Sales by Type
- 5.3 Americas Surface Mount Circulator Sales by Application
- 5.4 United States
- 5.5 Canada
- 5.6 Mexico
- 5.7 Brazil

6 APAC

- 6.1 APAC Surface Mount Circulator Sales by Region
 - 6.1.1 APAC Surface Mount Circulator Sales by Region (2018-2023)
 - 6.1.2 APAC Surface Mount Circulator Revenue by Region (2018-2023)
- 6.2 APAC Surface Mount Circulator Sales by Type
- 6.3 APAC Surface Mount Circulator Sales by Application
- 6.4 China
- 6.5 Japan
- 6.6 South Korea
- 6.7 Southeast Asia
- 6.8 India
- 6.9 Australia
- 6.10 China Taiwan

7 EUROPE

- 7.1 Europe Surface Mount Circulator by Country
- 7.1.1 Europe Surface Mount Circulator Sales by Country (2018-2023)
- 7.1.2 Europe Surface Mount Circulator Revenue by Country (2018-2023)
- 7.2 Europe Surface Mount Circulator Sales by Type



- 7.3 Europe Surface Mount Circulator Sales by Application
- 7.4 Germany
- 7.5 France
- 7.6 UK
- 7.7 Italy
- 7.8 Russia

8 MIDDLE EAST & AFRICA

- 8.1 Middle East & Africa Surface Mount Circulator by Country
 - 8.1.1 Middle East & Africa Surface Mount Circulator Sales by Country (2018-2023)
 - 8.1.2 Middle East & Africa Surface Mount Circulator Revenue by Country (2018-2023)
- 8.2 Middle East & Africa Surface Mount Circulator Sales by Type
- 8.3 Middle East & Africa Surface Mount Circulator Sales by Application
- 8.4 Egypt
- 8.5 South Africa
- 8.6 Israel
- 8.7 Turkey
- 8.8 GCC Countries

9 MARKET DRIVERS, CHALLENGES AND TRENDS

- 9.1 Market Drivers & Growth Opportunities
- 9.2 Market Challenges & Risks
- 9.3 Industry Trends

10 MANUFACTURING COST STRUCTURE ANALYSIS

- 10.1 Raw Material and Suppliers
- 10.2 Manufacturing Cost Structure Analysis of Surface Mount Circulator
- 10.3 Manufacturing Process Analysis of Surface Mount Circulator
- 10.4 Industry Chain Structure of Surface Mount Circulator

11 MARKETING, DISTRIBUTORS AND CUSTOMER

- 11.1 Sales Channel
 - 11.1.1 Direct Channels
 - 11.1.2 Indirect Channels
- 11.2 Surface Mount Circulator Distributors



11.3 Surface Mount Circulator Customer

12 WORLD FORECAST REVIEW FOR SURFACE MOUNT CIRCULATOR BY GEOGRAPHIC REGION

- 12.1 Global Surface Mount Circulator Market Size Forecast by Region
- 12.1.1 Global Surface Mount Circulator Forecast by Region (2024-2029)
- 12.1.2 Global Surface Mount Circulator Annual Revenue Forecast by Region (2024-2029)
- 12.2 Americas Forecast by Country
- 12.3 APAC Forecast by Region
- 12.4 Europe Forecast by Country
- 12.5 Middle East & Africa Forecast by Country
- 12.6 Global Surface Mount Circulator Forecast by Type
- 12.7 Global Surface Mount Circulator Forecast by Application

13 KEY PLAYERS ANALYSIS

- 13.1 VidaRF
 - 13.1.1 VidaRF Company Information
 - 13.1.2 VidaRF Surface Mount Circulator Product Portfolios and Specifications
- 13.1.3 VidaRF Surface Mount Circulator Sales, Revenue, Price and Gross Margin (2018-2023)
 - 13.1.4 VidaRF Main Business Overview
 - 13.1.5 VidaRF Latest Developments
- 13.2 UIY
 - 13.2.1 UIY Company Information
 - 13.2.2 UIY Surface Mount Circulator Product Portfolios and Specifications
- 13.2.3 UIY Surface Mount Circulator Sales, Revenue, Price and Gross Margin (2018-2023)
 - 13.2.4 UIY Main Business Overview
 - 13.2.5 UIY Latest Developments
- 13.3 TRAK Microwave
- 13.3.1 TRAK Microwave Company Information
- 13.3.2 TRAK Microwave Surface Mount Circulator Product Portfolios and Specifications
- 13.3.3 TRAK Microwave Surface Mount Circulator Sales, Revenue, Price and Gross Margin (2018-2023)
 - 13.3.4 TRAK Microwave Main Business Overview



- 13.3.5 TRAK Microwave Latest Developments
- 13.4 Anaren
 - 13.4.1 Anaren Company Information
 - 13.4.2 Anaren Surface Mount Circulator Product Portfolios and Specifications
- 13.4.3 Anaren Surface Mount Circulator Sales, Revenue, Price and Gross Margin (2018-2023)
 - 13.4.4 Anaren Main Business Overview
 - 13.4.5 Anaren Latest Developments
- **13.5 MACOM**
- 13.5.1 MACOM Company Information
- 13.5.2 MACOM Surface Mount Circulator Product Portfolios and Specifications
- 13.5.3 MACOM Surface Mount Circulator Sales, Revenue, Price and Gross Margin (2018-2023)
 - 13.5.4 MACOM Main Business Overview
 - 13.5.5 MACOM Latest Developments
- 13.6 3Rwave
 - 13.6.1 3Rwave Company Information
 - 13.6.2 3Rwave Surface Mount Circulator Product Portfolios and Specifications
- 13.6.3 3Rwave Surface Mount Circulator Sales, Revenue, Price and Gross Margin (2018-2023)
 - 13.6.4 3Rwave Main Business Overview
 - 13.6.5 3Rwave Latest Developments
- 13.7 Pasternack
 - 13.7.1 Pasternack Company Information
 - 13.7.2 Pasternack Surface Mount Circulator Product Portfolios and Specifications
- 13.7.3 Pasternack Surface Mount Circulator Sales, Revenue, Price and Gross Margin (2018-2023)
 - 13.7.4 Pasternack Main Business Overview
 - 13.7.5 Pasternack Latest Developments
- 13.8 Qorvo
 - 13.8.1 Qorvo Company Information
 - 13.8.2 Qorvo Surface Mount Circulator Product Portfolios and Specifications
- 13.8.3 Qorvo Surface Mount Circulator Sales, Revenue, Price and Gross Margin (2018-2023)
 - 13.8.4 Qorvo Main Business Overview
 - 13.8.5 Qorvo Latest Developments
- 13.9 RF Circulator Isolator
 - 13.9.1 RF Circulator Isolator Company Information
- 13.9.2 RF Circulator Isolator Surface Mount Circulator Product Portfolios and



Specifications

- 13.9.3 RF Circulator Isolator Surface Mount Circulator Sales, Revenue, Price and Gross Margin (2018-2023)
 - 13.9.4 RF Circulator Isolator Main Business Overview
 - 13.9.5 RF Circulator Isolator Latest Developments
- 13.10 Smiths Interconnect
 - 13.10.1 Smiths Interconnect Company Information
- 13.10.2 Smiths Interconnect Surface Mount Circulator Product Portfolios and Specifications
- 13.10.3 Smiths Interconnect Surface Mount Circulator Sales, Revenue, Price and Gross Margin (2018-2023)
 - 13.10.4 Smiths Interconnect Main Business Overview
 - 13.10.5 Smiths Interconnect Latest Developments
- 13.11 JQL Electronics
 - 13.11.1 JQL Electronics Company Information
- 13.11.2 JQL Electronics Surface Mount Circulator Product Portfolios and Specifications
- 13.11.3 JQL Electronics Surface Mount Circulator Sales, Revenue, Price and Gross Margin (2018-2023)
 - 13.11.4 JQL Electronics Main Business Overview
 - 13.11.5 JQL Electronics Latest Developments
- 13.12 Mercury Systems
 - 13.12.1 Mercury Systems Company Information
- 13.12.2 Mercury Systems Surface Mount Circulator Product Portfolios and Specifications
- 13.12.3 Mercury Systems Surface Mount Circulator Sales, Revenue, Price and Gross Margin (2018-2023)
 - 13.12.4 Mercury Systems Main Business Overview
 - 13.12.5 Mercury Systems Latest Developments
- 13.13 Skyworks Solutions
 - 13.13.1 Skyworks Solutions Company Information
- 13.13.2 Skyworks Solutions Surface Mount Circulator Product Portfolios and Specifications
- 13.13.3 Skyworks Solutions Surface Mount Circulator Sales, Revenue, Price and Gross Margin (2018-2023)
 - 13.13.4 Skyworks Solutions Main Business Overview
 - 13.13.5 Skyworks Solutions Latest Developments
- 13.14 Nova Microwave
- 13.14.1 Nova Microwave Company Information



- 13.14.2 Nova Microwave Surface Mount Circulator Product Portfolios and Specifications
- 13.14.3 Nova Microwave Surface Mount Circulator Sales, Revenue, Price and Gross Margin (2018-2023)
 - 13.14.4 Nova Microwave Main Business Overview
 - 13.14.5 Nova Microwave Latest Developments
- 13.15 Partron
- 13.15.1 Partron Company Information
- 13.15.2 Partron Surface Mount Circulator Product Portfolios and Specifications
- 13.15.3 Partron Surface Mount Circulator Sales, Revenue, Price and Gross Margin (2018-2023)
 - 13.15.4 Partron Main Business Overview
- 13.15.5 Partron Latest Developments
- 13.16 RFMW
 - 13.16.1 RFMW Company Information
 - 13.16.2 RFMW Surface Mount Circulator Product Portfolios and Specifications
- 13.16.3 RFMW Surface Mount Circulator Sales, Revenue, Price and Gross Margin (2018-2023)
 - 13.16.4 RFMW Main Business Overview
 - 13.16.5 RFMW Latest Developments
- **13.17 ERAVANT**
 - 13.17.1 ERAVANT Company Information
 - 13.17.2 ERAVANT Surface Mount Circulator Product Portfolios and Specifications
- 13.17.3 ERAVANT Surface Mount Circulator Sales, Revenue, Price and Gross Margin (2018-2023)
 - 13.17.4 ERAVANT Main Business Overview
 - 13.17.5 ERAVANT Latest Developments

14 RESEARCH FINDINGS AND CONCLUSION



List Of Tables

LIST OF TABLES

- Table 1. Surface Mount Circulator Annual Sales CAGR by Geographic Region (2018, 2022 & 2029) & (\$ millions)
- Table 2. Surface Mount Circulator Annual Sales CAGR by Country/Region (2018, 2022 & 2029) & (\$ millions)
- Table 3. Major Players of Ferrite Circulator
- Table 4. Major Players of Waveguide Circulator
- Table 5. Major Players of Microstrip Circulator
- Table 6. Major Players of Coaxial Circulator
- Table 7. Major Players of Others
- Table 8. Global Surface Mount Circulator Sales by Type (2018-2023) & (K Units)
- Table 9. Global Surface Mount Circulator Sales Market Share by Type (2018-2023)
- Table 10. Global Surface Mount Circulator Revenue by Type (2018-2023) & (\$ million)
- Table 11. Global Surface Mount Circulator Revenue Market Share by Type (2018-2023)
- Table 12. Global Surface Mount Circulator Sale Price by Type (2018-2023) & (US\$/Unit)
- Table 13. Global Surface Mount Circulator Sales by Application (2018-2023) & (K Units)
- Table 14. Global Surface Mount Circulator Sales Market Share by Application (2018-2023)
- Table 15. Global Surface Mount Circulator Revenue by Application (2018-2023)
- Table 16. Global Surface Mount Circulator Revenue Market Share by Application (2018-2023)
- Table 17. Global Surface Mount Circulator Sale Price by Application (2018-2023) & (US\$/Unit)
- Table 18. Global Surface Mount Circulator Sales by Company (2018-2023) & (K Units)
- Table 19. Global Surface Mount Circulator Sales Market Share by Company (2018-2023)
- Table 20. Global Surface Mount Circulator Revenue by Company (2018-2023) (\$ Millions)
- Table 21. Global Surface Mount Circulator Revenue Market Share by Company (2018-2023)
- Table 22. Global Surface Mount Circulator Sale Price by Company (2018-2023) & (US\$/Unit)
- Table 23. Key Manufacturers Surface Mount Circulator Producing Area Distribution and Sales Area
- Table 24. Players Surface Mount Circulator Products Offered
- Table 25. Surface Mount Circulator Concentration Ratio (CR3, CR5 and CR10) &



- (2018-2023)
- Table 26. New Products and Potential Entrants
- Table 27. Mergers & Acquisitions, Expansion
- Table 28. Global Surface Mount Circulator Sales by Geographic Region (2018-2023) & (K Units)
- Table 29. Global Surface Mount Circulator Sales Market Share Geographic Region (2018-2023)
- Table 30. Global Surface Mount Circulator Revenue by Geographic Region (2018-2023) & (\$ millions)
- Table 31. Global Surface Mount Circulator Revenue Market Share by Geographic Region (2018-2023)
- Table 32. Global Surface Mount Circulator Sales by Country/Region (2018-2023) & (K Units)
- Table 33. Global Surface Mount Circulator Sales Market Share by Country/Region (2018-2023)
- Table 34. Global Surface Mount Circulator Revenue by Country/Region (2018-2023) & (\$ millions)
- Table 35. Global Surface Mount Circulator Revenue Market Share by Country/Region (2018-2023)
- Table 36. Americas Surface Mount Circulator Sales by Country (2018-2023) & (K Units)
- Table 37. Americas Surface Mount Circulator Sales Market Share by Country (2018-2023)
- Table 38. Americas Surface Mount Circulator Revenue by Country (2018-2023) & (\$ Millions)
- Table 39. Americas Surface Mount Circulator Revenue Market Share by Country (2018-2023)
- Table 40. Americas Surface Mount Circulator Sales by Type (2018-2023) & (K Units)
- Table 41. Americas Surface Mount Circulator Sales by Application (2018-2023) & (K Units)
- Table 42. APAC Surface Mount Circulator Sales by Region (2018-2023) & (K Units)
- Table 43. APAC Surface Mount Circulator Sales Market Share by Region (2018-2023)
- Table 44. APAC Surface Mount Circulator Revenue by Region (2018-2023) & (\$ Millions)
- Table 45. APAC Surface Mount Circulator Revenue Market Share by Region (2018-2023)
- Table 46. APAC Surface Mount Circulator Sales by Type (2018-2023) & (K Units)
- Table 47. APAC Surface Mount Circulator Sales by Application (2018-2023) & (K Units)
- Table 48. Europe Surface Mount Circulator Sales by Country (2018-2023) & (K Units)
- Table 49. Europe Surface Mount Circulator Sales Market Share by Country (2018-2023)



- Table 50. Europe Surface Mount Circulator Revenue by Country (2018-2023) & (\$ Millions)
- Table 51. Europe Surface Mount Circulator Revenue Market Share by Country (2018-2023)
- Table 52. Europe Surface Mount Circulator Sales by Type (2018-2023) & (K Units)
- Table 53. Europe Surface Mount Circulator Sales by Application (2018-2023) & (K Units)
- Table 54. Middle East & Africa Surface Mount Circulator Sales by Country (2018-2023) & (K Units)
- Table 55. Middle East & Africa Surface Mount Circulator Sales Market Share by Country (2018-2023)
- Table 56. Middle East & Africa Surface Mount Circulator Revenue by Country (2018-2023) & (\$ Millions)
- Table 57. Middle East & Africa Surface Mount Circulator Revenue Market Share by Country (2018-2023)
- Table 58. Middle East & Africa Surface Mount Circulator Sales by Type (2018-2023) & (K Units)
- Table 59. Middle East & Africa Surface Mount Circulator Sales by Application (2018-2023) & (K Units)
- Table 60. Key Market Drivers & Growth Opportunities of Surface Mount Circulator
- Table 61. Key Market Challenges & Risks of Surface Mount Circulator
- Table 62. Key Industry Trends of Surface Mount Circulator
- Table 63. Surface Mount Circulator Raw Material
- Table 64. Key Suppliers of Raw Materials
- Table 65. Surface Mount Circulator Distributors List
- Table 66. Surface Mount Circulator Customer List
- Table 67. Global Surface Mount Circulator Sales Forecast by Region (2024-2029) & (K Units)
- Table 68. Global Surface Mount Circulator Revenue Forecast by Region (2024-2029) & (\$ millions)
- Table 69. Americas Surface Mount Circulator Sales Forecast by Country (2024-2029) & (K Units)
- Table 70. Americas Surface Mount Circulator Revenue Forecast by Country (2024-2029) & (\$ millions)
- Table 71. APAC Surface Mount Circulator Sales Forecast by Region (2024-2029) & (K Units)
- Table 72. APAC Surface Mount Circulator Revenue Forecast by Region (2024-2029) & (\$ millions)
- Table 73. Europe Surface Mount Circulator Sales Forecast by Country (2024-2029) &



(K Units)

Table 74. Europe Surface Mount Circulator Revenue Forecast by Country (2024-2029) & (\$ millions)

Table 75. Middle East & Africa Surface Mount Circulator Sales Forecast by Country (2024-2029) & (K Units)

Table 76. Middle East & Africa Surface Mount Circulator Revenue Forecast by Country (2024-2029) & (\$ millions)

Table 77. Global Surface Mount Circulator Sales Forecast by Type (2024-2029) & (K Units)

Table 78. Global Surface Mount Circulator Revenue Forecast by Type (2024-2029) & (\$ Millions)

Table 79. Global Surface Mount Circulator Sales Forecast by Application (2024-2029) & (K Units)

Table 80. Global Surface Mount Circulator Revenue Forecast by Application (2024-2029) & (\$ Millions)

Table 81. VidaRF Basic Information, Surface Mount Circulator Manufacturing Base, Sales Area and Its Competitors

Table 82. VidaRF Surface Mount Circulator Product Portfolios and Specifications

Table 83. VidaRF Surface Mount Circulator Sales (K Units), Revenue (\$ Million), Price (US\$/Unit) and Gross Margin (2018-2023)

Table 84. VidaRF Main Business

Table 85. VidaRF Latest Developments

Table 86. UIY Basic Information, Surface Mount Circulator Manufacturing Base, Sales Area and Its Competitors

Table 87. UIY Surface Mount Circulator Product Portfolios and Specifications

Table 88. UIY Surface Mount Circulator Sales (K Units), Revenue (\$ Million), Price (US\$/Unit) and Gross Margin (2018-2023)

Table 89. UIY Main Business

Table 90. UIY Latest Developments

Table 91. TRAK Microwave Basic Information, Surface Mount Circulator Manufacturing Base, Sales Area and Its Competitors

Table 92. TRAK Microwave Surface Mount Circulator Product Portfolios and Specifications

Table 93. TRAK Microwave Surface Mount Circulator Sales (K Units), Revenue (\$ Million), Price (US\$/Unit) and Gross Margin (2018-2023)

Table 94. TRAK Microwave Main Business

Table 95. TRAK Microwave Latest Developments

Table 96. Anaren Basic Information, Surface Mount Circulator Manufacturing Base, Sales Area and Its Competitors



Table 97. Anaren Surface Mount Circulator Product Portfolios and Specifications

Table 98. Anaren Surface Mount Circulator Sales (K Units), Revenue (\$ Million), Price (US\$/Unit) and Gross Margin (2018-2023)

Table 99. Anaren Main Business

Table 100. Anaren Latest Developments

Table 101. MACOM Basic Information, Surface Mount Circulator Manufacturing Base,

Sales Area and Its Competitors

Table 102. MACOM Surface Mount Circulator Product Portfolios and Specifications

Table 103. MACOM Surface Mount Circulator Sales (K Units), Revenue (\$ Million),

Price (US\$/Unit) and Gross Margin (2018-2023)

Table 104. MACOM Main Business

Table 105. MACOM Latest Developments

Table 106. 3Rwave Basic Information, Surface Mount Circulator Manufacturing Base,

Sales Area and Its Competitors

Table 107. 3Rwave Surface Mount Circulator Product Portfolios and Specifications

Table 108. 3Rwave Surface Mount Circulator Sales (K Units), Revenue (\$ Million), Price

(US\$/Unit) and Gross Margin (2018-2023)

Table 109. 3Rwave Main Business

Table 110. 3Rwave Latest Developments

Table 111. Pasternack Basic Information, Surface Mount Circulator Manufacturing

Base, Sales Area and Its Competitors

Table 112. Pasternack Surface Mount Circulator Product Portfolios and Specifications

Table 113. Pasternack Surface Mount Circulator Sales (K Units), Revenue (\$ Million),

Price (US\$/Unit) and Gross Margin (2018-2023)

Table 114. Pasternack Main Business

Table 115. Pasternack Latest Developments

Table 116. Qorvo Basic Information, Surface Mount Circulator Manufacturing Base,

Sales Area and Its Competitors

Table 117. Qorvo Surface Mount Circulator Product Portfolios and Specifications

Table 118. Qorvo Surface Mount Circulator Sales (K Units), Revenue (\$ Million), Price

(US\$/Unit) and Gross Margin (2018-2023)

Table 119. Qorvo Main Business

Table 120. Qorvo Latest Developments

Table 121. RF Circulator Isolator Basic Information, Surface Mount Circulator

Manufacturing Base, Sales Area and Its Competitors

Table 122. RF Circulator Isolator Surface Mount Circulator Product Portfolios and

Specifications

Table 123. RF Circulator Isolator Surface Mount Circulator Sales (K Units), Revenue (\$ Million), Price (US\$/Unit) and Gross Margin (2018-2023)



Table 124. RF Circulator Isolator Main Business

Table 125. RF Circulator Isolator Latest Developments

Table 126. Smiths Interconnect Basic Information, Surface Mount Circulator

Manufacturing Base, Sales Area and Its Competitors

Table 127. Smiths Interconnect Surface Mount Circulator Product Portfolios and Specifications

Table 128. Smiths Interconnect Surface Mount Circulator Sales (K Units), Revenue (\$

Million), Price (US\$/Unit) and Gross Margin (2018-2023)

Table 129. Smiths Interconnect Main Business

Table 130. Smiths Interconnect Latest Developments

Table 131. JQL Electronics Basic Information, Surface Mount Circulator Manufacturing

Base, Sales Area and Its Competitors

Table 132. JQL Electronics Surface Mount Circulator Product Portfolios and Specifications

Table 133. JQL Electronics Surface Mount Circulator Sales (K Units), Revenue (\$

Million), Price (US\$/Unit) and Gross Margin (2018-2023)

Table 134. JQL Electronics Main Business

Table 135. JQL Electronics Latest Developments

Table 136. Mercury Systems Basic Information, Surface Mount Circulator Manufacturing

Base, Sales Area and Its Competitors

Table 137. Mercury Systems Surface Mount Circulator Product Portfolios and Specifications

Table 138. Mercury Systems Surface Mount Circulator Sales (K Units), Revenue (\$

Million), Price (US\$/Unit) and Gross Margin (2018-2023)

Table 139. Mercury Systems Main Business

Table 140. Mercury Systems Latest Developments

Table 141. Skyworks Solutions Basic Information, Surface Mount Circulator

Manufacturing Base, Sales Area and Its Competitors

Table 142. Skyworks Solutions Surface Mount Circulator Product Portfolios and Specifications

Table 143. Skyworks Solutions Surface Mount Circulator Sales (K Units), Revenue (\$

Million), Price (US\$/Unit) and Gross Margin (2018-2023)

Table 144. Skyworks Solutions Main Business

Table 145. Skyworks Solutions Latest Developments

Table 146. Nova Microwave Basic Information, Surface Mount Circulator Manufacturing

Base, Sales Area and Its Competitors

Table 147. Nova Microwave Surface Mount Circulator Product Portfolios and Specifications

Table 148. Nova Microwave Surface Mount Circulator Sales (K Units), Revenue (\$



Million), Price (US\$/Unit) and Gross Margin (2018-2023)

Table 149. Nova Microwave Main Business

Table 150. Nova Microwave Latest Developments

Table 151. Partron Basic Information, Surface Mount Circulator Manufacturing Base,

Sales Area and Its Competitors

Table 152. Partron Surface Mount Circulator Product Portfolios and Specifications

Table 153. Partron Surface Mount Circulator Sales (K Units), Revenue (\$ Million), Price

(US\$/Unit) and Gross Margin (2018-2023)

Table 154. Partron Main Business

Table 155. Partron Latest Developments

Table 156. RFMW Basic Information, Surface Mount Circulator Manufacturing Base,

Sales Area and Its Competitors

Table 157. RFMW Surface Mount Circulator Product Portfolios and Specifications

Table 158. RFMW Surface Mount Circulator Sales (K Units), Revenue (\$ Million), Price

(US\$/Unit) and Gross Margin (2018-2023)

Table 159. RFMW Main Business

Table 160. RFMW Latest Developments

Table 161. ERAVANT Basic Information, Surface Mount Circulator Manufacturing Base,

Sales Area and Its Competitors

Table 162. ERAVANT Surface Mount Circulator Product Portfolios and Specifications

Table 163. ERAVANT Surface Mount Circulator Sales (K Units), Revenue (\$ Million),

Price (US\$/Unit) and Gross Margin (2018-2023)

Table 164. ERAVANT Main Business

Table 165. ERAVANT Latest Developments



List Of Figures

LIST OF FIGURES

- Figure 1. Picture of Surface Mount Circulator
- Figure 2. Surface Mount Circulator Report Years Considered
- Figure 3. Research Objectives
- Figure 4. Research Methodology
- Figure 5. Research Process and Data Source
- Figure 6. Global Surface Mount Circulator Sales Growth Rate 2018-2029 (K Units)
- Figure 7. Global Surface Mount Circulator Revenue Growth Rate 2018-2029 (\$ Millions)
- Figure 8. Surface Mount Circulator Sales by Region (2018, 2022 & 2029) & (\$ Millions)
- Figure 9. Product Picture of Ferrite Circulator
- Figure 10. Product Picture of Waveguide Circulator
- Figure 11. Product Picture of Microstrip Circulator
- Figure 12. Product Picture of Coaxial Circulator
- Figure 13. Product Picture of Others
- Figure 14. Global Surface Mount Circulator Sales Market Share by Type in 2022
- Figure 15. Global Surface Mount Circulator Revenue Market Share by Type (2018-2023)
- Figure 16. Surface Mount Circulator Consumed in Radar Systems
- Figure 17. Global Surface Mount Circulator Market: Radar Systems (2018-2023) & (K Units)
- Figure 18. Surface Mount Circulator Consumed in Telecommunications
- Figure 19. Global Surface Mount Circulator Market: Telecommunications (2018-2023) & (K Units)
- Figure 20. Surface Mount Circulator Consumed in Satellite Communication
- Figure 21. Global Surface Mount Circulator Market: Satellite Communication (2018-2023) & (K Units)
- Figure 22. Surface Mount Circulator Consumed in Medical Equipment
- Figure 23. Global Surface Mount Circulator Market: Medical Equipment (2018-2023) & (K Units)
- Figure 24. Surface Mount Circulator Consumed in Aerospace
- Figure 25. Global Surface Mount Circulator Market: Aerospace (2018-2023) & (K Units)
- Figure 26. Surface Mount Circulator Consumed in Others
- Figure 27. Global Surface Mount Circulator Market: Others (2018-2023) & (K Units)
- Figure 28. Global Surface Mount Circulator Sales Market Share by Application (2022)
- Figure 29. Global Surface Mount Circulator Revenue Market Share by Application in 2022



- Figure 30. Surface Mount Circulator Sales Market by Company in 2022 (K Units)
- Figure 31. Global Surface Mount Circulator Sales Market Share by Company in 2022
- Figure 32. Surface Mount Circulator Revenue Market by Company in 2022 (\$ Million)
- Figure 33. Global Surface Mount Circulator Revenue Market Share by Company in 2022
- Figure 34. Global Surface Mount Circulator Sales Market Share by Geographic Region (2018-2023)
- Figure 35. Global Surface Mount Circulator Revenue Market Share by Geographic Region in 2022
- Figure 36. Americas Surface Mount Circulator Sales 2018-2023 (K Units)
- Figure 37. Americas Surface Mount Circulator Revenue 2018-2023 (\$ Millions)
- Figure 38. APAC Surface Mount Circulator Sales 2018-2023 (K Units)
- Figure 39. APAC Surface Mount Circulator Revenue 2018-2023 (\$ Millions)
- Figure 40. Europe Surface Mount Circulator Sales 2018-2023 (K Units)
- Figure 41. Europe Surface Mount Circulator Revenue 2018-2023 (\$ Millions)
- Figure 42. Middle East & Africa Surface Mount Circulator Sales 2018-2023 (K Units)
- Figure 43. Middle East & Africa Surface Mount Circulator Revenue 2018-2023 (\$ Millions)
- Figure 44. Americas Surface Mount Circulator Sales Market Share by Country in 2022
- Figure 45. Americas Surface Mount Circulator Revenue Market Share by Country in 2022
- Figure 46. Americas Surface Mount Circulator Sales Market Share by Type (2018-2023)
- Figure 47. Americas Surface Mount Circulator Sales Market Share by Application (2018-2023)
- Figure 48. United States Surface Mount Circulator Revenue Growth 2018-2023 (\$ Millions)
- Figure 49. Canada Surface Mount Circulator Revenue Growth 2018-2023 (\$ Millions)
- Figure 50. Mexico Surface Mount Circulator Revenue Growth 2018-2023 (\$ Millions)
- Figure 51. Brazil Surface Mount Circulator Revenue Growth 2018-2023 (\$ Millions)
- Figure 52. APAC Surface Mount Circulator Sales Market Share by Region in 2022
- Figure 53. APAC Surface Mount Circulator Revenue Market Share by Regions in 2022
- Figure 54. APAC Surface Mount Circulator Sales Market Share by Type (2018-2023)
- Figure 55. APAC Surface Mount Circulator Sales Market Share by Application (2018-2023)
- Figure 56. China Surface Mount Circulator Revenue Growth 2018-2023 (\$ Millions)
- Figure 57. Japan Surface Mount Circulator Revenue Growth 2018-2023 (\$ Millions)
- Figure 58. South Korea Surface Mount Circulator Revenue Growth 2018-2023 (\$ Millions)
- Figure 59. Southeast Asia Surface Mount Circulator Revenue Growth 2018-2023 (\$



Millions)

- Figure 60. India Surface Mount Circulator Revenue Growth 2018-2023 (\$ Millions)
- Figure 61. Australia Surface Mount Circulator Revenue Growth 2018-2023 (\$ Millions)
- Figure 62. China Taiwan Surface Mount Circulator Revenue Growth 2018-2023 (\$ Millions)
- Figure 63. Europe Surface Mount Circulator Sales Market Share by Country in 2022
- Figure 64. Europe Surface Mount Circulator Revenue Market Share by Country in 2022
- Figure 65. Europe Surface Mount Circulator Sales Market Share by Type (2018-2023)
- Figure 66. Europe Surface Mount Circulator Sales Market Share by Application (2018-2023)
- Figure 67. Germany Surface Mount Circulator Revenue Growth 2018-2023 (\$ Millions)
- Figure 68. France Surface Mount Circulator Revenue Growth 2018-2023 (\$ Millions)
- Figure 69. UK Surface Mount Circulator Revenue Growth 2018-2023 (\$ Millions)
- Figure 70. Italy Surface Mount Circulator Revenue Growth 2018-2023 (\$ Millions)
- Figure 71. Russia Surface Mount Circulator Revenue Growth 2018-2023 (\$ Millions)
- Figure 72. Middle East & Africa Surface Mount Circulator Sales Market Share by Country in 2022
- Figure 73. Middle East & Africa Surface Mount Circulator Revenue Market Share by Country in 2022
- Figure 74. Middle East & Africa Surface Mount Circulator Sales Market Share by Type (2018-2023)
- Figure 75. Middle East & Africa Surface Mount Circulator Sales Market Share by Application (2018-2023)
- Figure 76. Egypt Surface Mount Circulator Revenue Growth 2018-2023 (\$ Millions)
- Figure 77. South Africa Surface Mount Circulator Revenue Growth 2018-2023 (\$ Millions)
- Figure 78. Israel Surface Mount Circulator Revenue Growth 2018-2023 (\$ Millions)
- Figure 79. Turkey Surface Mount Circulator Revenue Growth 2018-2023 (\$ Millions)
- Figure 80. GCC Country Surface Mount Circulator Revenue Growth 2018-2023 (\$ Millions)
- Figure 81. Manufacturing Cost Structure Analysis of Surface Mount Circulator in 2022
- Figure 82. Manufacturing Process Analysis of Surface Mount Circulator
- Figure 83. Industry Chain Structure of Surface Mount Circulator
- Figure 84. Channels of Distribution
- Figure 85. Global Surface Mount Circulator Sales Market Forecast by Region (2024-2029)
- Figure 86. Global Surface Mount Circulator Revenue Market Share Forecast by Region (2024-2029)
- Figure 87. Global Surface Mount Circulator Sales Market Share Forecast by Type



(2024-2029)

Figure 88. Global Surface Mount Circulator Revenue Market Share Forecast by Type (2024-2029)

Figure 89. Global Surface Mount Circulator Sales Market Share Forecast by Application (2024-2029)

Figure 90. Global Surface Mount Circulator Revenue Market Share Forecast by Application (2024-2029)



I would like to order

Product name: Global Surface Mount Circulator Market Growth 2023-2029

Product link: https://marketpublishers.com/r/GD07A40290AEEN.html

Price: US\$ 3,660.00 (Single User License / Electronic Delivery)

If you want to order Corporate License or Hard Copy, please, contact our Customer

Service:

info@marketpublishers.com

Payment

To pay by Credit Card (Visa, MasterCard, American Express, PayPal), please, click button on product page https://marketpublishers.com/r/GD07A40290AEEN.html

To pay by Wire Transfer, please, fill in your contact details in the form below:

First name:		
Last name:		
Email:		
Company:		
Address:		
City:		
Zip code:		
Country:		
Tel:		
Fax:		
Your message:		
	**All fields are required	
	Custumer signature	

Please, note that by ordering from marketpublishers.com you are agreeing to our Terms & Conditions at https://marketpublishers.com/docs/terms.html

To place an order via fax simply print this form, fill in the information below and fax the completed form to +44 20 7900 3970