

Global Sulfamate Water Reducer Market Growth 2023-2029

https://marketpublishers.com/r/G57EAFFE33FCEN.html

Date: March 2023

Pages: 112

Price: US\$ 3,660.00 (Single User License)

ID: G57EAFFE33FCEN

Abstracts

The report requires updating with new data and is sent in 48 hours after order is placed.

The global Sulfamate Water Reducer market size is projected to grow from US\$ million in 2022 to US\$ million in 2029; it is expected to grow at a CAGR of % from 2023 to 2029.

United States market for Sulfamate Water Reducer is estimated to increase from US\$ million in 2022 to US\$ million by 2029, at a CAGR of % from 2023 through 2029.

China market for Sulfamate Water Reducer is estimated to increase from US\$ million in 2022 to US\$ million by 2029, at a CAGR of % from 2023 through 2029.

Europe market for Sulfamate Water Reducer is estimated to increase from US\$ million in 2022 to US\$ million by 2029, at a CAGR of % from 2023 through 2029.

Global key Sulfamate Water Reducer players cover BASF, Sika Group, MUHU, Kao Corporation, Chryso Group, Master Builders Solutions, Fosroc International, Cormix International and Arkema, etc. In terms of revenue, the global two largest companies occupied for a share nearly % in 2022.

Sulfamate water reducer, the chemical name is aromatic sulfamate polymer, which is produced with sodium sulfanil and phenol as raw materials through addition and polycondensation reactions to finally generate Oita polymers with a certain degree of polymerization. The water reducing rate can reach 30%, the cost is high, and it is easy to bleed. It is often used in combination with naphthalene-based superplasticizers to solve the compatibility problem between naphthalene-based superplasticizers and



cement.

LPI (LP Information)' newest research report, the "Sulfamate Water Reducer Industry Forecast" looks at past sales and reviews total world Sulfamate Water Reducer sales in 2022, providing a comprehensive analysis by region and market sector of projected Sulfamate Water Reducer sales for 2023 through 2029. With Sulfamate Water Reducer sales broken down by region, market sector and sub-sector, this report provides a detailed analysis in US\$ millions of the world Sulfamate Water Reducer industry.

This Insight Report provides a comprehensive analysis of the global Sulfamate Water Reducer landscape and highlights key trends related to product segmentation, company formation, revenue, and market share, latest development, and M&A activity. This report also analyzes the strategies of leading global companies with a focus on Sulfamate Water Reducer portfolios and capabilities, market entry strategies, market positions, and geographic footprints, to better understand these firms' unique position in an accelerating global Sulfamate Water Reducer market.

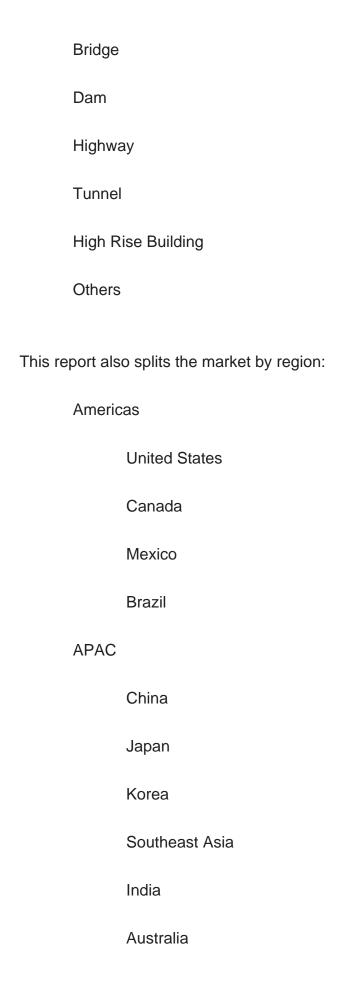
This Insight Report evaluates the key market trends, drivers, and affecting factors shaping the global outlook for Sulfamate Water Reducer and breaks down the forecast by type, by application, geography, and market size to highlight emerging pockets of opportunity. With a transparent methodology based on hundreds of bottom-up qualitative and quantitative market inputs, this study forecast offers a highly nuanced view of the current state and future trajectory in the global Sulfamate Water Reducer.

This report presents a comprehensive overview, market shares, and growth opportunities of Sulfamate Water Reducer market by product type, application, key manufacturers and key regions and countries.

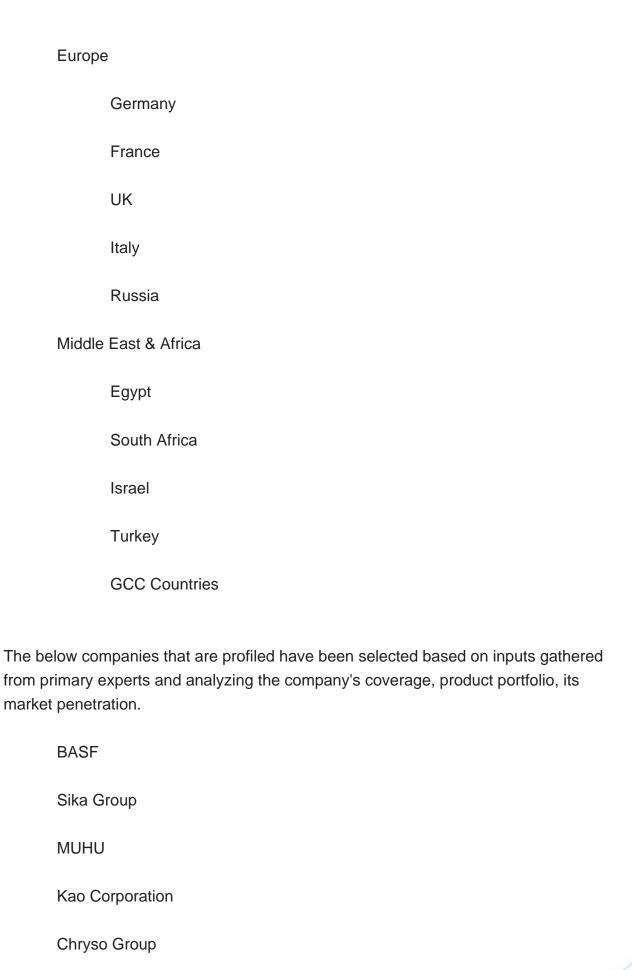
•	
Market Segmentation:	
Segmentation by type	
Liquid	
Powder	

Segmentation by application

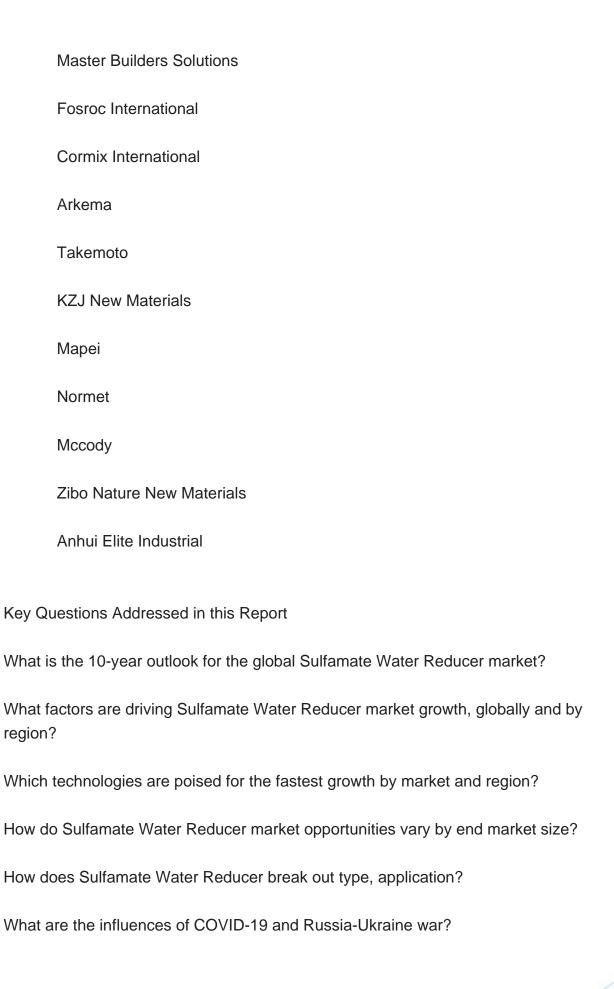














Contents

1 SCOPE OF THE REPORT

- 1.1 Market Introduction
- 1.2 Years Considered
- 1.3 Research Objectives
- 1.4 Market Research Methodology
- 1.5 Research Process and Data Source
- 1.6 Economic Indicators
- 1.7 Currency Considered
- 1.8 Market Estimation Caveats

2 EXECUTIVE SUMMARY

- 2.1 World Market Overview
 - 2.1.1 Global Sulfamate Water Reducer Annual Sales 2018-2029
- 2.1.2 World Current & Future Analysis for Sulfamate Water Reducer by Geographic Region, 2018, 2022 & 2029
- 2.1.3 World Current & Future Analysis for Sulfamate Water Reducer by Country/Region, 2018, 2022 & 2029
- 2.2 Sulfamate Water Reducer Segment by Type
 - 2.2.1 Liquid
 - 2.2.2 Powder
- 2.3 Sulfamate Water Reducer Sales by Type
 - 2.3.1 Global Sulfamate Water Reducer Sales Market Share by Type (2018-2023)
- 2.3.2 Global Sulfamate Water Reducer Revenue and Market Share by Type (2018-2023)
- 2.3.3 Global Sulfamate Water Reducer Sale Price by Type (2018-2023)
- 2.4 Sulfamate Water Reducer Segment by Application
 - 2.4.1 Bridge
 - 2.4.2 Dam
 - 2.4.3 Highway
 - 2.4.4 Tunnel
 - 2.4.5 High Rise Building
 - 2.4.6 Others
- 2.5 Sulfamate Water Reducer Sales by Application
 - 2.5.1 Global Sulfamate Water Reducer Sale Market Share by Application (2018-2023)
- 2.5.2 Global Sulfamate Water Reducer Revenue and Market Share by Application



(2018-2023)

2.5.3 Global Sulfamate Water Reducer Sale Price by Application (2018-2023)

3 GLOBAL SULFAMATE WATER REDUCER BY COMPANY

- 3.1 Global Sulfamate Water Reducer Breakdown Data by Company
- 3.1.1 Global Sulfamate Water Reducer Annual Sales by Company (2018-2023)
- 3.1.2 Global Sulfamate Water Reducer Sales Market Share by Company (2018-2023)
- 3.2 Global Sulfamate Water Reducer Annual Revenue by Company (2018-2023)
 - 3.2.1 Global Sulfamate Water Reducer Revenue by Company (2018-2023)
- 3.2.2 Global Sulfamate Water Reducer Revenue Market Share by Company (2018-2023)
- 3.3 Global Sulfamate Water Reducer Sale Price by Company
- 3.4 Key Manufacturers Sulfamate Water Reducer Producing Area Distribution, Sales Area, Product Type
 - 3.4.1 Key Manufacturers Sulfamate Water Reducer Product Location Distribution
 - 3.4.2 Players Sulfamate Water Reducer Products Offered
- 3.5 Market Concentration Rate Analysis
 - 3.5.1 Competition Landscape Analysis
 - 3.5.2 Concentration Ratio (CR3, CR5 and CR10) & (2018-2023)
- 3.6 New Products and Potential Entrants
- 3.7 Mergers & Acquisitions, Expansion

4 WORLD HISTORIC REVIEW FOR SULFAMATE WATER REDUCER BY GEOGRAPHIC REGION

- 4.1 World Historic Sulfamate Water Reducer Market Size by Geographic Region (2018-2023)
- 4.1.1 Global Sulfamate Water Reducer Annual Sales by Geographic Region (2018-2023)
- 4.1.2 Global Sulfamate Water Reducer Annual Revenue by Geographic Region (2018-2023)
- 4.2 World Historic Sulfamate Water Reducer Market Size by Country/Region (2018-2023)
 - 4.2.1 Global Sulfamate Water Reducer Annual Sales by Country/Region (2018-2023)
- 4.2.2 Global Sulfamate Water Reducer Annual Revenue by Country/Region (2018-2023)
- 4.3 Americas Sulfamate Water Reducer Sales Growth
- 4.4 APAC Sulfamate Water Reducer Sales Growth



- 4.5 Europe Sulfamate Water Reducer Sales Growth
- 4.6 Middle East & Africa Sulfamate Water Reducer Sales Growth

5 AMERICAS

- 5.1 Americas Sulfamate Water Reducer Sales by Country
 - 5.1.1 Americas Sulfamate Water Reducer Sales by Country (2018-2023)
- 5.1.2 Americas Sulfamate Water Reducer Revenue by Country (2018-2023)
- 5.2 Americas Sulfamate Water Reducer Sales by Type
- 5.3 Americas Sulfamate Water Reducer Sales by Application
- 5.4 United States
- 5.5 Canada
- 5.6 Mexico
- 5.7 Brazil

6 APAC

- 6.1 APAC Sulfamate Water Reducer Sales by Region
 - 6.1.1 APAC Sulfamate Water Reducer Sales by Region (2018-2023)
 - 6.1.2 APAC Sulfamate Water Reducer Revenue by Region (2018-2023)
- 6.2 APAC Sulfamate Water Reducer Sales by Type
- 6.3 APAC Sulfamate Water Reducer Sales by Application
- 6.4 China
- 6.5 Japan
- 6.6 South Korea
- 6.7 Southeast Asia
- 6.8 India
- 6.9 Australia
- 6.10 China Taiwan

7 EUROPE

- 7.1 Europe Sulfamate Water Reducer by Country
- 7.1.1 Europe Sulfamate Water Reducer Sales by Country (2018-2023)
- 7.1.2 Europe Sulfamate Water Reducer Revenue by Country (2018-2023)
- 7.2 Europe Sulfamate Water Reducer Sales by Type
- 7.3 Europe Sulfamate Water Reducer Sales by Application
- 7.4 Germany
- 7.5 France



- 7.6 UK
- 7.7 Italy
- 7.8 Russia

8 MIDDLE EAST & AFRICA

- 8.1 Middle East & Africa Sulfamate Water Reducer by Country
 - 8.1.1 Middle East & Africa Sulfamate Water Reducer Sales by Country (2018-2023)
 - 8.1.2 Middle East & Africa Sulfamate Water Reducer Revenue by Country (2018-2023)
- 8.2 Middle East & Africa Sulfamate Water Reducer Sales by Type
- 8.3 Middle East & Africa Sulfamate Water Reducer Sales by Application
- 8.4 Egypt
- 8.5 South Africa
- 8.6 Israel
- 8.7 Turkey
- 8.8 GCC Countries

9 MARKET DRIVERS, CHALLENGES AND TRENDS

- 9.1 Market Drivers & Growth Opportunities
- 9.2 Market Challenges & Risks
- 9.3 Industry Trends

10 MANUFACTURING COST STRUCTURE ANALYSIS

- 10.1 Raw Material and Suppliers
- 10.2 Manufacturing Cost Structure Analysis of Sulfamate Water Reducer
- 10.3 Manufacturing Process Analysis of Sulfamate Water Reducer
- 10.4 Industry Chain Structure of Sulfamate Water Reducer

11 MARKETING, DISTRIBUTORS AND CUSTOMER

- 11.1 Sales Channel
 - 11.1.1 Direct Channels
 - 11.1.2 Indirect Channels
- 11.2 Sulfamate Water Reducer Distributors
- 11.3 Sulfamate Water Reducer Customer

12 WORLD FORECAST REVIEW FOR SULFAMATE WATER REDUCER BY



GEOGRAPHIC REGION

- 12.1 Global Sulfamate Water Reducer Market Size Forecast by Region
 - 12.1.1 Global Sulfamate Water Reducer Forecast by Region (2024-2029)
- 12.1.2 Global Sulfamate Water Reducer Annual Revenue Forecast by Region (2024-2029)
- 12.2 Americas Forecast by Country
- 12.3 APAC Forecast by Region
- 12.4 Europe Forecast by Country
- 12.5 Middle East & Africa Forecast by Country
- 12.6 Global Sulfamate Water Reducer Forecast by Type
- 12.7 Global Sulfamate Water Reducer Forecast by Application

13 KEY PLAYERS ANALYSIS

- 13.1 BASF
 - 13.1.1 BASF Company Information
 - 13.1.2 BASF Sulfamate Water Reducer Product Portfolios and Specifications
- 13.1.3 BASF Sulfamate Water Reducer Sales, Revenue, Price and Gross Margin (2018-2023)
 - 13.1.4 BASF Main Business Overview
 - 13.1.5 BASF Latest Developments
- 13.2 Sika Group
 - 13.2.1 Sika Group Company Information
 - 13.2.2 Sika Group Sulfamate Water Reducer Product Portfolios and Specifications
- 13.2.3 Sika Group Sulfamate Water Reducer Sales, Revenue, Price and Gross Margin (2018-2023)
 - 13.2.4 Sika Group Main Business Overview
 - 13.2.5 Sika Group Latest Developments
- 13.3 MUHU
 - 13.3.1 MUHU Company Information
 - 13.3.2 MUHU Sulfamate Water Reducer Product Portfolios and Specifications
- 13.3.3 MUHU Sulfamate Water Reducer Sales, Revenue, Price and Gross Margin (2018-2023)
 - 13.3.4 MUHU Main Business Overview
 - 13.3.5 MUHU Latest Developments
- 13.4 Kao Corporation
 - 13.4.1 Kao Corporation Company Information
 - 13.4.2 Kao Corporation Sulfamate Water Reducer Product Portfolios and



Specifications

- 13.4.3 Kao Corporation Sulfamate Water Reducer Sales, Revenue, Price and Gross Margin (2018-2023)
 - 13.4.4 Kao Corporation Main Business Overview
 - 13.4.5 Kao Corporation Latest Developments
- 13.5 Chryso Group
 - 13.5.1 Chryso Group Company Information
 - 13.5.2 Chryso Group Sulfamate Water Reducer Product Portfolios and Specifications
- 13.5.3 Chryso Group Sulfamate Water Reducer Sales, Revenue, Price and Gross Margin (2018-2023)
 - 13.5.4 Chryso Group Main Business Overview
 - 13.5.5 Chryso Group Latest Developments
- 13.6 Master Builders Solutions
- 13.6.1 Master Builders Solutions Company Information
- 13.6.2 Master Builders Solutions Sulfamate Water Reducer Product Portfolios and Specifications
- 13.6.3 Master Builders Solutions Sulfamate Water Reducer Sales, Revenue, Price and Gross Margin (2018-2023)
 - 13.6.4 Master Builders Solutions Main Business Overview
 - 13.6.5 Master Builders Solutions Latest Developments
- 13.7 Fosroc International
- 13.7.1 Fosroc International Company Information
- 13.7.2 Fosroc International Sulfamate Water Reducer Product Portfolios and Specifications
- 13.7.3 Fosroc International Sulfamate Water Reducer Sales, Revenue, Price and Gross Margin (2018-2023)
 - 13.7.4 Fosroc International Main Business Overview
 - 13.7.5 Fosroc International Latest Developments
- 13.8 Cormix International
 - 13.8.1 Cormix International Company Information
- 13.8.2 Cormix International Sulfamate Water Reducer Product Portfolios and Specifications
- 13.8.3 Cormix International Sulfamate Water Reducer Sales, Revenue, Price and Gross Margin (2018-2023)
 - 13.8.4 Cormix International Main Business Overview
 - 13.8.5 Cormix International Latest Developments
- 13.9 Arkema
 - 13.9.1 Arkema Company Information
 - 13.9.2 Arkema Sulfamate Water Reducer Product Portfolios and Specifications



- 13.9.3 Arkema Sulfamate Water Reducer Sales, Revenue, Price and Gross Margin (2018-2023)
 - 13.9.4 Arkema Main Business Overview
 - 13.9.5 Arkema Latest Developments
- 13.10 Takemoto
 - 13.10.1 Takemoto Company Information
 - 13.10.2 Takemoto Sulfamate Water Reducer Product Portfolios and Specifications
- 13.10.3 Takemoto Sulfamate Water Reducer Sales, Revenue, Price and Gross Margin (2018-2023)
 - 13.10.4 Takemoto Main Business Overview
 - 13.10.5 Takemoto Latest Developments
- 13.11 KZJ New Materials
- 13.11.1 KZJ New Materials Company Information
- 13.11.2 KZJ New Materials Sulfamate Water Reducer Product Portfolios and Specifications
- 13.11.3 KZJ New Materials Sulfamate Water Reducer Sales, Revenue, Price and Gross Margin (2018-2023)
 - 13.11.4 KZJ New Materials Main Business Overview
 - 13.11.5 KZJ New Materials Latest Developments
- 13.12 Mapei
 - 13.12.1 Mapei Company Information
 - 13.12.2 Mapei Sulfamate Water Reducer Product Portfolios and Specifications
- 13.12.3 Mapei Sulfamate Water Reducer Sales, Revenue, Price and Gross Margin (2018-2023)
 - 13.12.4 Mapei Main Business Overview
 - 13.12.5 Mapei Latest Developments
- 13.13 Normet
 - 13.13.1 Normet Company Information
 - 13.13.2 Normet Sulfamate Water Reducer Product Portfolios and Specifications
- 13.13.3 Normet Sulfamate Water Reducer Sales, Revenue, Price and Gross Margin (2018-2023)
 - 13.13.4 Normet Main Business Overview
 - 13.13.5 Normet Latest Developments
- 13.14 Mccody
 - 13.14.1 Mccody Company Information
 - 13.14.2 Mccody Sulfamate Water Reducer Product Portfolios and Specifications
- 13.14.3 Mccody Sulfamate Water Reducer Sales, Revenue, Price and Gross Margin (2018-2023)
 - 13.14.4 Mccody Main Business Overview



- 13.14.5 Mccody Latest Developments
- 13.15 Zibo Nature New Materials
 - 13.15.1 Zibo Nature New Materials Company Information
- 13.15.2 Zibo Nature New Materials Sulfamate Water Reducer Product Portfolios and Specifications
- 13.15.3 Zibo Nature New Materials Sulfamate Water Reducer Sales, Revenue, Price and Gross Margin (2018-2023)
 - 13.15.4 Zibo Nature New Materials Main Business Overview
 - 13.15.5 Zibo Nature New Materials Latest Developments
- 13.16 Anhui Elite Industrial
- 13.16.1 Anhui Elite Industrial Company Information
- 13.16.2 Anhui Elite Industrial Sulfamate Water Reducer Product Portfolios and Specifications
- 13.16.3 Anhui Elite Industrial Sulfamate Water Reducer Sales, Revenue, Price and Gross Margin (2018-2023)
 - 13.16.4 Anhui Elite Industrial Main Business Overview
 - 13.16.5 Anhui Elite Industrial Latest Developments

14 RESEARCH FINDINGS AND CONCLUSION



List Of Tables

LIST OF TABLES

- Table 1. Sulfamate Water Reducer Annual Sales CAGR by Geographic Region (2018, 2022 & 2029) & (\$ millions)
- Table 2. Sulfamate Water Reducer Annual Sales CAGR by Country/Region (2018, 2022 & 2029) & (\$ millions)
- Table 3. Major Players of Liquid
- Table 4. Major Players of Powder
- Table 5. Global Sulfamate Water Reducer Sales by Type (2018-2023) & (Tons)
- Table 6. Global Sulfamate Water Reducer Sales Market Share by Type (2018-2023)
- Table 7. Global Sulfamate Water Reducer Revenue by Type (2018-2023) & (\$ million)
- Table 8. Global Sulfamate Water Reducer Revenue Market Share by Type (2018-2023)
- Table 9. Global Sulfamate Water Reducer Sale Price by Type (2018-2023) & (US\$/Ton)
- Table 10. Global Sulfamate Water Reducer Sales by Application (2018-2023) & (Tons)
- Table 11. Global Sulfamate Water Reducer Sales Market Share by Application (2018-2023)
- Table 12. Global Sulfamate Water Reducer Revenue by Application (2018-2023)
- Table 13. Global Sulfamate Water Reducer Revenue Market Share by Application (2018-2023)
- Table 14. Global Sulfamate Water Reducer Sale Price by Application (2018-2023) & (US\$/Ton)
- Table 15. Global Sulfamate Water Reducer Sales by Company (2018-2023) & (Tons)
- Table 16. Global Sulfamate Water Reducer Sales Market Share by Company (2018-2023)
- Table 17. Global Sulfamate Water Reducer Revenue by Company (2018-2023) (\$ Millions)
- Table 18. Global Sulfamate Water Reducer Revenue Market Share by Company (2018-2023)
- Table 19. Global Sulfamate Water Reducer Sale Price by Company (2018-2023) & (US\$/Ton)
- Table 20. Key Manufacturers Sulfamate Water Reducer Producing Area Distribution and Sales Area
- Table 21. Players Sulfamate Water Reducer Products Offered
- Table 22. Sulfamate Water Reducer Concentration Ratio (CR3, CR5 and CR10) & (2018-2023)
- Table 23. New Products and Potential Entrants
- Table 24. Mergers & Acquisitions, Expansion



- Table 25. Global Sulfamate Water Reducer Sales by Geographic Region (2018-2023) & (Tons)
- Table 26. Global Sulfamate Water Reducer Sales Market Share Geographic Region (2018-2023)
- Table 27. Global Sulfamate Water Reducer Revenue by Geographic Region (2018-2023) & (\$ millions)
- Table 28. Global Sulfamate Water Reducer Revenue Market Share by Geographic Region (2018-2023)
- Table 29. Global Sulfamate Water Reducer Sales by Country/Region (2018-2023) & (Tons)
- Table 30. Global Sulfamate Water Reducer Sales Market Share by Country/Region (2018-2023)
- Table 31. Global Sulfamate Water Reducer Revenue by Country/Region (2018-2023) & (\$ millions)
- Table 32. Global Sulfamate Water Reducer Revenue Market Share by Country/Region (2018-2023)
- Table 33. Americas Sulfamate Water Reducer Sales by Country (2018-2023) & (Tons)
- Table 34. Americas Sulfamate Water Reducer Sales Market Share by Country (2018-2023)
- Table 35. Americas Sulfamate Water Reducer Revenue by Country (2018-2023) & (\$ Millions)
- Table 36. Americas Sulfamate Water Reducer Revenue Market Share by Country (2018-2023)
- Table 37. Americas Sulfamate Water Reducer Sales by Type (2018-2023) & (Tons)
- Table 38. Americas Sulfamate Water Reducer Sales by Application (2018-2023) & (Tons)
- Table 39. APAC Sulfamate Water Reducer Sales by Region (2018-2023) & (Tons)
- Table 40. APAC Sulfamate Water Reducer Sales Market Share by Region (2018-2023)
- Table 41. APAC Sulfamate Water Reducer Revenue by Region (2018-2023) & (\$ Millions)
- Table 42. APAC Sulfamate Water Reducer Revenue Market Share by Region (2018-2023)
- Table 43. APAC Sulfamate Water Reducer Sales by Type (2018-2023) & (Tons)
- Table 44. APAC Sulfamate Water Reducer Sales by Application (2018-2023) & (Tons)
- Table 45. Europe Sulfamate Water Reducer Sales by Country (2018-2023) & (Tons)
- Table 46. Europe Sulfamate Water Reducer Sales Market Share by Country (2018-2023)
- Table 47. Europe Sulfamate Water Reducer Revenue by Country (2018-2023) & (\$ Millions)



- Table 48. Europe Sulfamate Water Reducer Revenue Market Share by Country (2018-2023)
- Table 49. Europe Sulfamate Water Reducer Sales by Type (2018-2023) & (Tons)
- Table 50. Europe Sulfamate Water Reducer Sales by Application (2018-2023) & (Tons)
- Table 51. Middle East & Africa Sulfamate Water Reducer Sales by Country (2018-2023) & (Tons)
- Table 52. Middle East & Africa Sulfamate Water Reducer Sales Market Share by Country (2018-2023)
- Table 53. Middle East & Africa Sulfamate Water Reducer Revenue by Country (2018-2023) & (\$ Millions)
- Table 54. Middle East & Africa Sulfamate Water Reducer Revenue Market Share by Country (2018-2023)
- Table 55. Middle East & Africa Sulfamate Water Reducer Sales by Type (2018-2023) & (Tons)
- Table 56. Middle East & Africa Sulfamate Water Reducer Sales by Application (2018-2023) & (Tons)
- Table 57. Key Market Drivers & Growth Opportunities of Sulfamate Water Reducer
- Table 58. Key Market Challenges & Risks of Sulfamate Water Reducer
- Table 59. Key Industry Trends of Sulfamate Water Reducer
- Table 60. Sulfamate Water Reducer Raw Material
- Table 61. Key Suppliers of Raw Materials
- Table 62. Sulfamate Water Reducer Distributors List
- Table 63. Sulfamate Water Reducer Customer List
- Table 64. Global Sulfamate Water Reducer Sales Forecast by Region (2024-2029) & (Tons)
- Table 65. Global Sulfamate Water Reducer Revenue Forecast by Region (2024-2029) & (\$ millions)
- Table 66. Americas Sulfamate Water Reducer Sales Forecast by Country (2024-2029) & (Tons)
- Table 67. Americas Sulfamate Water Reducer Revenue Forecast by Country (2024-2029) & (\$ millions)
- Table 68. APAC Sulfamate Water Reducer Sales Forecast by Region (2024-2029) & (Tons)
- Table 69. APAC Sulfamate Water Reducer Revenue Forecast by Region (2024-2029) & (\$ millions)
- Table 70. Europe Sulfamate Water Reducer Sales Forecast by Country (2024-2029) & (Tons)
- Table 71. Europe Sulfamate Water Reducer Revenue Forecast by Country (2024-2029) & (\$ millions)



Table 72. Middle East & Africa Sulfamate Water Reducer Sales Forecast by Country (2024-2029) & (Tons)

Table 73. Middle East & Africa Sulfamate Water Reducer Revenue Forecast by Country (2024-2029) & (\$ millions)

Table 74. Global Sulfamate Water Reducer Sales Forecast by Type (2024-2029) & (Tons)

Table 75. Global Sulfamate Water Reducer Revenue Forecast by Type (2024-2029) & (\$ Millions)

Table 76. Global Sulfamate Water Reducer Sales Forecast by Application (2024-2029) & (Tons)

Table 77. Global Sulfamate Water Reducer Revenue Forecast by Application (2024-2029) & (\$ Millions)

Table 78. BASF Basic Information, Sulfamate Water Reducer Manufacturing Base, Sales Area and Its Competitors

Table 79. BASF Sulfamate Water Reducer Product Portfolios and Specifications

Table 80. BASF Sulfamate Water Reducer Sales (Tons), Revenue (\$ Million), Price (US\$/Ton) and Gross Margin (2018-2023)

Table 81. BASF Main Business

Table 82. BASF Latest Developments

Table 83. Sika Group Basic Information, Sulfamate Water Reducer Manufacturing Base, Sales Area and Its Competitors

Table 84. Sika Group Sulfamate Water Reducer Product Portfolios and Specifications

Table 85. Sika Group Sulfamate Water Reducer Sales (Tons), Revenue (\$ Million),

Price (US\$/Ton) and Gross Margin (2018-2023)

Table 86. Sika Group Main Business

Table 87. Sika Group Latest Developments

Table 88. MUHU Basic Information, Sulfamate Water Reducer Manufacturing Base,

Sales Area and Its Competitors

Table 89. MUHU Sulfamate Water Reducer Product Portfolios and Specifications

Table 90. MUHU Sulfamate Water Reducer Sales (Tons), Revenue (\$ Million), Price (US\$/Ton) and Gross Margin (2018-2023)

Table 91. MUHU Main Business

Table 92. MUHU Latest Developments

Table 93. Kao Corporation Basic Information, Sulfamate Water Reducer Manufacturing Base, Sales Area and Its Competitors

Table 94. Kao Corporation Sulfamate Water Reducer Product Portfolios and Specifications

Table 95. Kao Corporation Sulfamate Water Reducer Sales (Tons), Revenue (\$ Million), Price (US\$/Ton) and Gross Margin (2018-2023)



Table 96. Kao Corporation Main Business

Table 97. Kao Corporation Latest Developments

Table 98. Chryso Group Basic Information, Sulfamate Water Reducer Manufacturing

Base, Sales Area and Its Competitors

Table 99. Chryso Group Sulfamate Water Reducer Product Portfolios and Specifications

Table 100. Chryso Group Sulfamate Water Reducer Sales (Tons), Revenue (\$ Million),

Price (US\$/Ton) and Gross Margin (2018-2023)

Table 101. Chryso Group Main Business

Table 102. Chryso Group Latest Developments

Table 103. Master Builders Solutions Basic Information, Sulfamate Water Reducer

Manufacturing Base, Sales Area and Its Competitors

Table 104. Master Builders Solutions Sulfamate Water Reducer Product Portfolios and Specifications

Table 105. Master Builders Solutions Sulfamate Water Reducer Sales (Tons), Revenue

(\$ Million), Price (US\$/Ton) and Gross Margin (2018-2023)

Table 106. Master Builders Solutions Main Business

Table 107. Master Builders Solutions Latest Developments

Table 108. Fosroc International Basic Information, Sulfamate Water Reducer

Manufacturing Base, Sales Area and Its Competitors

Table 109. Fosroc International Sulfamate Water Reducer Product Portfolios and Specifications

Table 110. Fosroc International Sulfamate Water Reducer Sales (Tons), Revenue (\$

Million), Price (US\$/Ton) and Gross Margin (2018-2023)

Table 111. Fosroc International Main Business

Table 112. Fosroc International Latest Developments

Table 113. Cormix International Basic Information, Sulfamate Water Reducer

Manufacturing Base, Sales Area and Its Competitors

Table 114. Cormix International Sulfamate Water Reducer Product Portfolios and Specifications

Table 115. Cormix International Sulfamate Water Reducer Sales (Tons), Revenue (\$

Million), Price (US\$/Ton) and Gross Margin (2018-2023)

Table 116. Cormix International Main Business

Table 117. Cormix International Latest Developments

Table 118. Arkema Basic Information, Sulfamate Water Reducer Manufacturing Base,

Sales Area and Its Competitors

Table 119. Arkema Sulfamate Water Reducer Product Portfolios and Specifications

Table 120. Arkema Sulfamate Water Reducer Sales (Tons), Revenue (\$ Million), Price

(US\$/Ton) and Gross Margin (2018-2023)



Table 121. Arkema Main Business

Table 122. Arkema Latest Developments

Table 123. Takemoto Basic Information, Sulfamate Water Reducer Manufacturing Base,

Sales Area and Its Competitors

Table 124. Takemoto Sulfamate Water Reducer Product Portfolios and Specifications

Table 125. Takemoto Sulfamate Water Reducer Sales (Tons), Revenue (\$ Million),

Price (US\$/Ton) and Gross Margin (2018-2023)

Table 126. Takemoto Main Business

Table 127. Takemoto Latest Developments

Table 128. KZJ New Materials Basic Information, Sulfamate Water Reducer

Manufacturing Base, Sales Area and Its Competitors

Table 129. KZJ New Materials Sulfamate Water Reducer Product Portfolios and Specifications

Table 130. KZJ New Materials Sulfamate Water Reducer Sales (Tons), Revenue (\$

Million), Price (US\$/Ton) and Gross Margin (2018-2023)

Table 131. KZJ New Materials Main Business

Table 132. KZJ New Materials Latest Developments

Table 133. Mapei Basic Information, Sulfamate Water Reducer Manufacturing Base,

Sales Area and Its Competitors

Table 134. Mapei Sulfamate Water Reducer Product Portfolios and Specifications

Table 135. Mapei Sulfamate Water Reducer Sales (Tons), Revenue (\$ Million), Price

(US\$/Ton) and Gross Margin (2018-2023)

Table 136. Mapei Main Business

Table 137. Mapei Latest Developments

Table 138. Normet Basic Information, Sulfamate Water Reducer Manufacturing Base,

Sales Area and Its Competitors

Table 139. Normet Sulfamate Water Reducer Product Portfolios and Specifications

Table 140. Normet Sulfamate Water Reducer Sales (Tons), Revenue (\$ Million), Price

(US\$/Ton) and Gross Margin (2018-2023)

Table 141. Normet Main Business

Table 142. Normet Latest Developments

Table 143. Mccody Basic Information, Sulfamate Water Reducer Manufacturing Base,

Sales Area and Its Competitors

Table 144. Mccody Sulfamate Water Reducer Product Portfolios and Specifications

Table 145. Mccody Sulfamate Water Reducer Sales (Tons), Revenue (\$ Million), Price

(US\$/Ton) and Gross Margin (2018-2023)

Table 146. Mccody Main Business

Table 147. Mccody Latest Developments

Table 148. Zibo Nature New Materials Basic Information, Sulfamate Water Reducer



Manufacturing Base, Sales Area and Its Competitors

Table 149. Zibo Nature New Materials Sulfamate Water Reducer Product Portfolios and Specifications

Table 150. Zibo Nature New Materials Sulfamate Water Reducer Sales (Tons),

Revenue (\$ Million), Price (US\$/Ton) and Gross Margin (2018-2023)

Table 151. Zibo Nature New Materials Main Business

Table 152. Zibo Nature New Materials Latest Developments

Table 153. Anhui Elite Industrial Basic Information, Sulfamate Water Reducer

Manufacturing Base, Sales Area and Its Competitors

Table 154. Anhui Elite Industrial Sulfamate Water Reducer Product Portfolios and Specifications

Table 155. Anhui Elite Industrial Sulfamate Water Reducer Sales (Tons), Revenue (\$ Million), Price (US\$/Ton) and Gross Margin (2018-2023)

Table 156. Anhui Elite Industrial Main Business

Table 157. Anhui Elite Industrial Latest Developments



List Of Figures

LIST OF FIGURES

- Figure 1. Picture of Sulfamate Water Reducer
- Figure 2. Sulfamate Water Reducer Report Years Considered
- Figure 3. Research Objectives
- Figure 4. Research Methodology
- Figure 5. Research Process and Data Source
- Figure 6. Global Sulfamate Water Reducer Sales Growth Rate 2018-2029 (Tons)
- Figure 7. Global Sulfamate Water Reducer Revenue Growth Rate 2018-2029 (\$ Millions)
- Figure 8. Sulfamate Water Reducer Sales by Region (2018, 2022 & 2029) & (\$ Millions)
- Figure 9. Product Picture of Liquid
- Figure 10. Product Picture of Powder
- Figure 11. Global Sulfamate Water Reducer Sales Market Share by Type in 2022
- Figure 12. Global Sulfamate Water Reducer Revenue Market Share by Type (2018-2023)
- Figure 13. Sulfamate Water Reducer Consumed in Bridge
- Figure 14. Global Sulfamate Water Reducer Market: Bridge (2018-2023) & (Tons)
- Figure 15. Sulfamate Water Reducer Consumed in Dam
- Figure 16. Global Sulfamate Water Reducer Market: Dam (2018-2023) & (Tons)
- Figure 17. Sulfamate Water Reducer Consumed in Highway
- Figure 18. Global Sulfamate Water Reducer Market: Highway (2018-2023) & (Tons)
- Figure 19. Sulfamate Water Reducer Consumed in Tunnel
- Figure 20. Global Sulfamate Water Reducer Market: Tunnel (2018-2023) & (Tons)
- Figure 21. Sulfamate Water Reducer Consumed in High Rise Building
- Figure 22. Global Sulfamate Water Reducer Market: High Rise Building (2018-2023) & (Tons)
- Figure 23. Sulfamate Water Reducer Consumed in Others
- Figure 24. Global Sulfamate Water Reducer Market: Others (2018-2023) & (Tons)
- Figure 25. Global Sulfamate Water Reducer Sales Market Share by Application (2022)
- Figure 26. Global Sulfamate Water Reducer Revenue Market Share by Application in 2022
- Figure 27. Sulfamate Water Reducer Sales Market by Company in 2022 (Tons)
- Figure 28. Global Sulfamate Water Reducer Sales Market Share by Company in 2022
- Figure 29. Sulfamate Water Reducer Revenue Market by Company in 2022 (\$ Million)
- Figure 30. Global Sulfamate Water Reducer Revenue Market Share by Company in 2022



- Figure 31. Global Sulfamate Water Reducer Sales Market Share by Geographic Region (2018-2023)
- Figure 32. Global Sulfamate Water Reducer Revenue Market Share by Geographic Region in 2022
- Figure 33. Americas Sulfamate Water Reducer Sales 2018-2023 (Tons)
- Figure 34. Americas Sulfamate Water Reducer Revenue 2018-2023 (\$ Millions)
- Figure 35. APAC Sulfamate Water Reducer Sales 2018-2023 (Tons)
- Figure 36. APAC Sulfamate Water Reducer Revenue 2018-2023 (\$ Millions)
- Figure 37. Europe Sulfamate Water Reducer Sales 2018-2023 (Tons)
- Figure 38. Europe Sulfamate Water Reducer Revenue 2018-2023 (\$ Millions)
- Figure 39. Middle East & Africa Sulfamate Water Reducer Sales 2018-2023 (Tons)
- Figure 40. Middle East & Africa Sulfamate Water Reducer Revenue 2018-2023 (\$ Millions)
- Figure 41. Americas Sulfamate Water Reducer Sales Market Share by Country in 2022
- Figure 42. Americas Sulfamate Water Reducer Revenue Market Share by Country in 2022
- Figure 43. Americas Sulfamate Water Reducer Sales Market Share by Type (2018-2023)
- Figure 44. Americas Sulfamate Water Reducer Sales Market Share by Application (2018-2023)
- Figure 45. United States Sulfamate Water Reducer Revenue Growth 2018-2023 (\$ Millions)
- Figure 46. Canada Sulfamate Water Reducer Revenue Growth 2018-2023 (\$ Millions)
- Figure 47. Mexico Sulfamate Water Reducer Revenue Growth 2018-2023 (\$ Millions)
- Figure 48. Brazil Sulfamate Water Reducer Revenue Growth 2018-2023 (\$ Millions)
- Figure 49. APAC Sulfamate Water Reducer Sales Market Share by Region in 2022
- Figure 50. APAC Sulfamate Water Reducer Revenue Market Share by Regions in 2022
- Figure 51. APAC Sulfamate Water Reducer Sales Market Share by Type (2018-2023)
- Figure 52. APAC Sulfamate Water Reducer Sales Market Share by Application (2018-2023)
- Figure 53. China Sulfamate Water Reducer Revenue Growth 2018-2023 (\$ Millions)
- Figure 54. Japan Sulfamate Water Reducer Revenue Growth 2018-2023 (\$ Millions)
- Figure 55. South Korea Sulfamate Water Reducer Revenue Growth 2018-2023 (\$ Millions)
- Figure 56. Southeast Asia Sulfamate Water Reducer Revenue Growth 2018-2023 (\$ Millions)
- Figure 57. India Sulfamate Water Reducer Revenue Growth 2018-2023 (\$ Millions)
- Figure 58. Australia Sulfamate Water Reducer Revenue Growth 2018-2023 (\$ Millions)
- Figure 59. China Taiwan Sulfamate Water Reducer Revenue Growth 2018-2023 (\$



Millions)

- Figure 60. Europe Sulfamate Water Reducer Sales Market Share by Country in 2022
- Figure 61. Europe Sulfamate Water Reducer Revenue Market Share by Country in 2022
- Figure 62. Europe Sulfamate Water Reducer Sales Market Share by Type (2018-2023)
- Figure 63. Europe Sulfamate Water Reducer Sales Market Share by Application (2018-2023)
- Figure 64. Germany Sulfamate Water Reducer Revenue Growth 2018-2023 (\$ Millions)
- Figure 65. France Sulfamate Water Reducer Revenue Growth 2018-2023 (\$ Millions)
- Figure 66. UK Sulfamate Water Reducer Revenue Growth 2018-2023 (\$ Millions)
- Figure 67. Italy Sulfamate Water Reducer Revenue Growth 2018-2023 (\$ Millions)
- Figure 68. Russia Sulfamate Water Reducer Revenue Growth 2018-2023 (\$ Millions)
- Figure 69. Middle East & Africa Sulfamate Water Reducer Sales Market Share by Country in 2022
- Figure 70. Middle East & Africa Sulfamate Water Reducer Revenue Market Share by Country in 2022
- Figure 71. Middle East & Africa Sulfamate Water Reducer Sales Market Share by Type (2018-2023)
- Figure 72. Middle East & Africa Sulfamate Water Reducer Sales Market Share by Application (2018-2023)
- Figure 73. Egypt Sulfamate Water Reducer Revenue Growth 2018-2023 (\$ Millions)
- Figure 74. South Africa Sulfamate Water Reducer Revenue Growth 2018-2023 (\$ Millions)
- Figure 75. Israel Sulfamate Water Reducer Revenue Growth 2018-2023 (\$ Millions)
- Figure 76. Turkey Sulfamate Water Reducer Revenue Growth 2018-2023 (\$ Millions)
- Figure 77. GCC Country Sulfamate Water Reducer Revenue Growth 2018-2023 (\$ Millions)
- Figure 78. Manufacturing Cost Structure Analysis of Sulfamate Water Reducer in 2022
- Figure 79. Manufacturing Process Analysis of Sulfamate Water Reducer
- Figure 80. Industry Chain Structure of Sulfamate Water Reducer
- Figure 81. Channels of Distribution
- Figure 82. Global Sulfamate Water Reducer Sales Market Forecast by Region (2024-2029)
- Figure 83. Global Sulfamate Water Reducer Revenue Market Share Forecast by Region (2024-2029)
- Figure 84. Global Sulfamate Water Reducer Sales Market Share Forecast by Type (2024-2029)
- Figure 85. Global Sulfamate Water Reducer Revenue Market Share Forecast by Type (2024-2029)



Figure 86. Global Sulfamate Water Reducer Sales Market Share Forecast by Application (2024-2029)

Figure 87. Global Sulfamate Water Reducer Revenue Market Share Forecast by Application (2024-2029)



I would like to order

Product name: Global Sulfamate Water Reducer Market Growth 2023-2029

Product link: https://marketpublishers.com/r/G57EAFFE33FCEN.html

Price: US\$ 3,660.00 (Single User License / Electronic Delivery)

If you want to order Corporate License or Hard Copy, please, contact our Customer

Service:

info@marketpublishers.com

Payment

First name:

To pay by Credit Card (Visa, MasterCard, American Express, PayPal), please, click button on product page https://marketpublishers.com/r/G57EAFFE33FCEN.html

To pay by Wire Transfer, please, fill in your contact details in the form below:

Last name:	
Email:	
Company:	
Address:	
City:	
Zip code:	
Country:	
Tel:	
Fax:	
Your message:	
	**All fields are required
	Custumer signature

Please, note that by ordering from marketpublishers.com you are agreeing to our Terms & Conditions at https://marketpublishers.com/docs/terms.html

To place an order via fax simply print this form, fill in the information below and fax the completed form to +44 20 7900 3970