

Global Sugar Cane Sugar Equipment Market Growth 2023-2029

https://marketpublishers.com/r/GBB6D7516EA3EN.html

Date: March 2023

Pages: 119

Price: US\$ 3,660.00 (Single User License)

ID: GBB6D7516EA3EN

Abstracts

The report requires updating with new data and is sent in 48 hours after order is placed.

The global Sugar Cane Sugar Equipment market size is projected to grow from US\$ million in 2022 to US\$ million in 2029; it is expected to grow at a CAGR of % from 2023 to 2029.

United States market for Sugar Cane Sugar Equipment is estimated to increase from US\$ million in 2022 to US\$ million by 2029, at a CAGR of % from 2023 through 2029.

China market for Sugar Cane Sugar Equipment is estimated to increase from US\$ million in 2022 to US\$ million by 2029, at a CAGR of % from 2023 through 2029.

Europe market for Sugar Cane Sugar Equipment is estimated to increase from US\$ million in 2022 to US\$ million by 2029, at a CAGR of % from 2023 through 2029.

Global key Sugar Cane Sugar Equipment players cover Alfa Laval, BMA, Bosch Rexroth, Bucher Industries, Cail & Fletcher, Fives Group, Flottweg SE, GEA Group and Hilliard Corporation, etc. In terms of revenue, the global two largest companies occupied for a share nearly % in 2022.

Sugar cane sugar equipment is a set of machinery and equipment used in the production process of sugar from sugarcane. This equipment includes various machines and devices used to extract juice from sugarcane, clarify the juice, concentrate the juice by boiling, and crystallize the sugar. The equipment may also include centrifuges, filters, evaporators, crystallizers, and packaging machines.



The process of sugar production from sugarcane involves several stages, and the equipment used in each stage can vary depending on the specific production method and the scale of the operation. However, the goal of the equipment is to extract the maximum amount of sugar from the sugarcane, while minimizing the loss of juice and other valuable components.

Overall, sugar cane sugar complete equipment is an essential part of the sugar production process, and plays a crucial role in producing high-quality sugar efficiently and cost-effectively.

LPI (LP Information)' newest research report, the "Sugar Cane Sugar Equipment Industry Forecast" looks at past sales and reviews total world Sugar Cane Sugar Equipment sales in 2022, providing a comprehensive analysis by region and market sector of projected Sugar Cane Sugar Equipment sales for 2023 through 2029. With Sugar Cane Sugar Equipment sales broken down by region, market sector and subsector, this report provides a detailed analysis in US\$ millions of the world Sugar Cane Sugar Equipment industry.

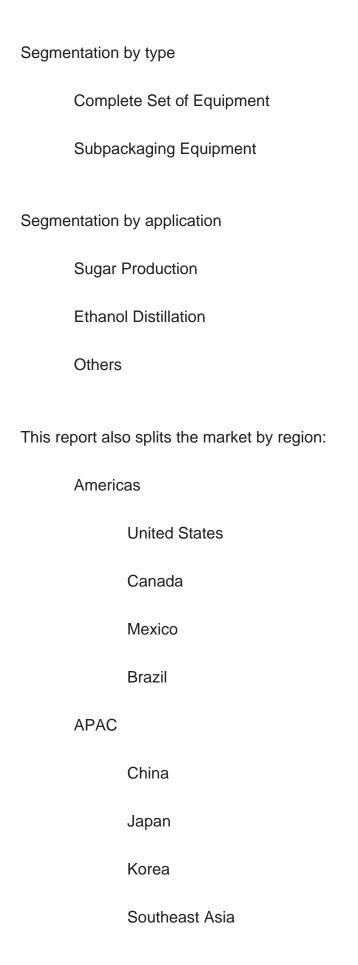
This Insight Report provides a comprehensive analysis of the global Sugar Cane Sugar Equipment landscape and highlights key trends related to product segmentation, company formation, revenue, and market share, latest development, and M&A activity. This report also analyzes the strategies of leading global companies with a focus on Sugar Cane Sugar Equipment portfolios and capabilities, market entry strategies, market positions, and geographic footprints, to better understand these firms' unique position in an accelerating global Sugar Cane Sugar Equipment market.

This Insight Report evaluates the key market trends, drivers, and affecting factors shaping the global outlook for Sugar Cane Sugar Equipment and breaks down the forecast by type, by application, geography, and market size to highlight emerging pockets of opportunity. With a transparent methodology based on hundreds of bottom-up qualitative and quantitative market inputs, this study forecast offers a highly nuanced view of the current state and future trajectory in the global Sugar Cane Sugar Equipment.

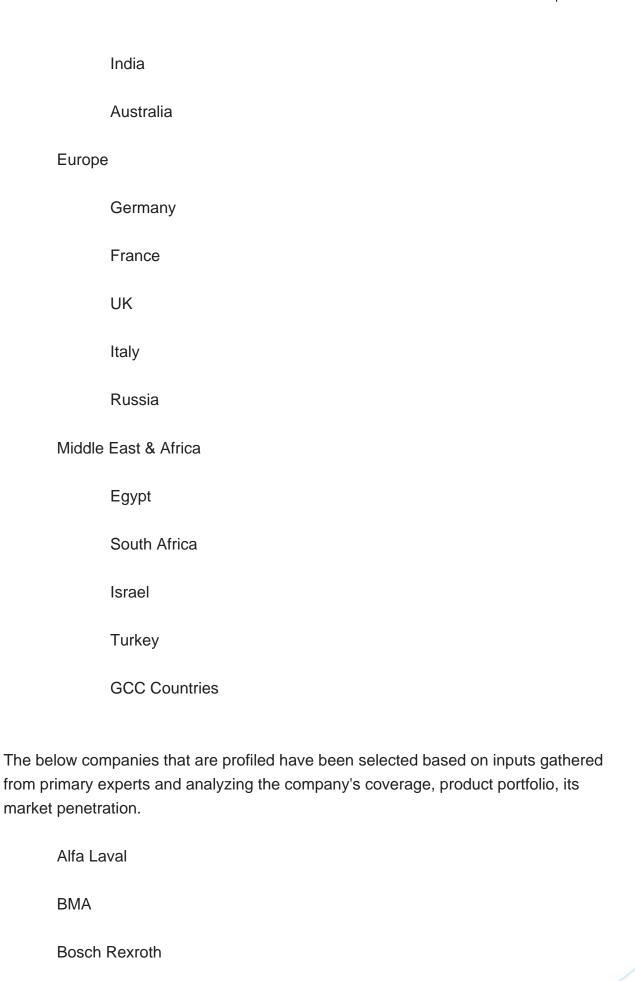
This report presents a comprehensive overview, market shares, and growth opportunities of Sugar Cane Sugar Equipment market by product type, application, key manufacturers and key regions and countries.

Market Segmentation:

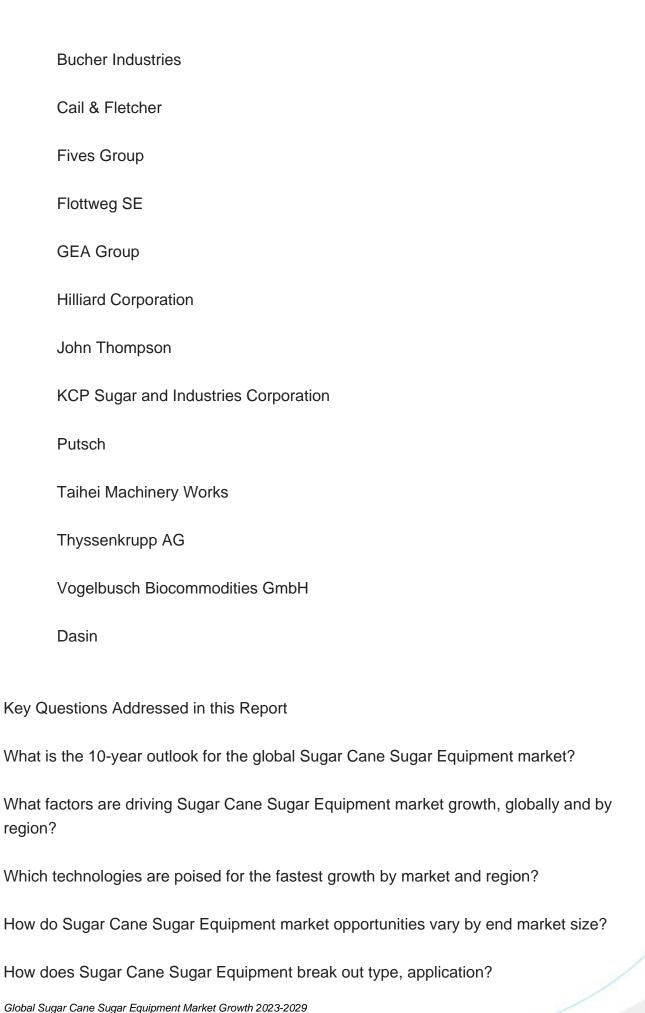














What are the influences of COVID-19 and Russia-Ukraine war?



Contents

1 SCOPE OF THE REPORT

- 1.1 Market Introduction
- 1.2 Years Considered
- 1.3 Research Objectives
- 1.4 Market Research Methodology
- 1.5 Research Process and Data Source
- 1.6 Economic Indicators
- 1.7 Currency Considered
- 1.8 Market Estimation Caveats

2 EXECUTIVE SUMMARY

- 2.1 World Market Overview
- 2.1.1 Global Sugar Cane Sugar Equipment Annual Sales 2018-2029
- 2.1.2 World Current & Future Analysis for Sugar Cane Sugar Equipment by Geographic Region, 2018, 2022 & 2029
- 2.1.3 World Current & Future Analysis for Sugar Cane Sugar Equipment by Country/Region, 2018, 2022 & 2029
- 2.2 Sugar Cane Sugar Equipment Segment by Type
 - 2.2.1 Complete Set of Equipment
 - 2.2.2 Subpackaging Equipment
- 2.3 Sugar Cane Sugar Equipment Sales by Type
 - 2.3.1 Global Sugar Cane Sugar Equipment Sales Market Share by Type (2018-2023)
- 2.3.2 Global Sugar Cane Sugar Equipment Revenue and Market Share by Type (2018-2023)
- 2.3.3 Global Sugar Cane Sugar Equipment Sale Price by Type (2018-2023)
- 2.4 Sugar Cane Sugar Equipment Segment by Application
 - 2.4.1 Sugar Production
 - 2.4.2 Ethanol Distillation
 - 2.4.3 Others
- 2.5 Sugar Cane Sugar Equipment Sales by Application
- 2.5.1 Global Sugar Cane Sugar Equipment Sale Market Share by Application (2018-2023)
- 2.5.2 Global Sugar Cane Sugar Equipment Revenue and Market Share by Application (2018-2023)
- 2.5.3 Global Sugar Cane Sugar Equipment Sale Price by Application (2018-2023)



3 GLOBAL SUGAR CANE SUGAR EQUIPMENT BY COMPANY

- 3.1 Global Sugar Cane Sugar Equipment Breakdown Data by Company
 - 3.1.1 Global Sugar Cane Sugar Equipment Annual Sales by Company (2018-2023)
- 3.1.2 Global Sugar Cane Sugar Equipment Sales Market Share by Company (2018-2023)
- 3.2 Global Sugar Cane Sugar Equipment Annual Revenue by Company (2018-2023)
 - 3.2.1 Global Sugar Cane Sugar Equipment Revenue by Company (2018-2023)
- 3.2.2 Global Sugar Cane Sugar Equipment Revenue Market Share by Company (2018-2023)
- 3.3 Global Sugar Cane Sugar Equipment Sale Price by Company
- 3.4 Key Manufacturers Sugar Cane Sugar Equipment Producing Area Distribution, Sales Area, Product Type
- 3.4.1 Key Manufacturers Sugar Cane Sugar Equipment Product Location Distribution
- 3.4.2 Players Sugar Cane Sugar Equipment Products Offered
- 3.5 Market Concentration Rate Analysis
 - 3.5.1 Competition Landscape Analysis
 - 3.5.2 Concentration Ratio (CR3, CR5 and CR10) & (2018-2023)
- 3.6 New Products and Potential Entrants
- 3.7 Mergers & Acquisitions, Expansion

4 WORLD HISTORIC REVIEW FOR SUGAR CANE SUGAR EQUIPMENT BY GEOGRAPHIC REGION

- 4.1 World Historic Sugar Cane Sugar Equipment Market Size by Geographic Region (2018-2023)
- 4.1.1 Global Sugar Cane Sugar Equipment Annual Sales by Geographic Region (2018-2023)
- 4.1.2 Global Sugar Cane Sugar Equipment Annual Revenue by Geographic Region (2018-2023)
- 4.2 World Historic Sugar Cane Sugar Equipment Market Size by Country/Region (2018-2023)
- 4.2.1 Global Sugar Cane Sugar Equipment Annual Sales by Country/Region (2018-2023)
- 4.2.2 Global Sugar Cane Sugar Equipment Annual Revenue by Country/Region (2018-2023)
- 4.3 Americas Sugar Cane Sugar Equipment Sales Growth
- 4.4 APAC Sugar Cane Sugar Equipment Sales Growth



- 4.5 Europe Sugar Cane Sugar Equipment Sales Growth
- 4.6 Middle East & Africa Sugar Cane Sugar Equipment Sales Growth

5 AMERICAS

- 5.1 Americas Sugar Cane Sugar Equipment Sales by Country
 - 5.1.1 Americas Sugar Cane Sugar Equipment Sales by Country (2018-2023)
 - 5.1.2 Americas Sugar Cane Sugar Equipment Revenue by Country (2018-2023)
- 5.2 Americas Sugar Cane Sugar Equipment Sales by Type
- 5.3 Americas Sugar Cane Sugar Equipment Sales by Application
- 5.4 United States
- 5.5 Canada
- 5.6 Mexico
- 5.7 Brazil

6 APAC

- 6.1 APAC Sugar Cane Sugar Equipment Sales by Region
 - 6.1.1 APAC Sugar Cane Sugar Equipment Sales by Region (2018-2023)
 - 6.1.2 APAC Sugar Cane Sugar Equipment Revenue by Region (2018-2023)
- 6.2 APAC Sugar Cane Sugar Equipment Sales by Type
- 6.3 APAC Sugar Cane Sugar Equipment Sales by Application
- 6.4 China
- 6.5 Japan
- 6.6 South Korea
- 6.7 Southeast Asia
- 6.8 India
- 6.9 Australia
- 6.10 China Taiwan

7 EUROPE

- 7.1 Europe Sugar Cane Sugar Equipment by Country
 - 7.1.1 Europe Sugar Cane Sugar Equipment Sales by Country (2018-2023)
 - 7.1.2 Europe Sugar Cane Sugar Equipment Revenue by Country (2018-2023)
- 7.2 Europe Sugar Cane Sugar Equipment Sales by Type
- 7.3 Europe Sugar Cane Sugar Equipment Sales by Application
- 7.4 Germany
- 7.5 France



- 7.6 UK
- 7.7 Italy
- 7.8 Russia

8 MIDDLE EAST & AFRICA

- 8.1 Middle East & Africa Sugar Cane Sugar Equipment by Country
- 8.1.1 Middle East & Africa Sugar Cane Sugar Equipment Sales by Country (2018-2023)
- 8.1.2 Middle East & Africa Sugar Cane Sugar Equipment Revenue by Country (2018-2023)
- 8.2 Middle East & Africa Sugar Cane Sugar Equipment Sales by Type
- 8.3 Middle East & Africa Sugar Cane Sugar Equipment Sales by Application
- 8.4 Egypt
- 8.5 South Africa
- 8.6 Israel
- 8.7 Turkey
- 8.8 GCC Countries

9 MARKET DRIVERS, CHALLENGES AND TRENDS

- 9.1 Market Drivers & Growth Opportunities
- 9.2 Market Challenges & Risks
- 9.3 Industry Trends

10 MANUFACTURING COST STRUCTURE ANALYSIS

- 10.1 Raw Material and Suppliers
- 10.2 Manufacturing Cost Structure Analysis of Sugar Cane Sugar Equipment
- 10.3 Manufacturing Process Analysis of Sugar Cane Sugar Equipment
- 10.4 Industry Chain Structure of Sugar Cane Sugar Equipment

11 MARKETING, DISTRIBUTORS AND CUSTOMER

- 11.1 Sales Channel
 - 11.1.1 Direct Channels
 - 11.1.2 Indirect Channels
- 11.2 Sugar Cane Sugar Equipment Distributors
- 11.3 Sugar Cane Sugar Equipment Customer



12 WORLD FORECAST REVIEW FOR SUGAR CANE SUGAR EQUIPMENT BY GEOGRAPHIC REGION

- 12.1 Global Sugar Cane Sugar Equipment Market Size Forecast by Region
 - 12.1.1 Global Sugar Cane Sugar Equipment Forecast by Region (2024-2029)
- 12.1.2 Global Sugar Cane Sugar Equipment Annual Revenue Forecast by Region (2024-2029)
- 12.2 Americas Forecast by Country
- 12.3 APAC Forecast by Region
- 12.4 Europe Forecast by Country
- 12.5 Middle East & Africa Forecast by Country
- 12.6 Global Sugar Cane Sugar Equipment Forecast by Type
- 12.7 Global Sugar Cane Sugar Equipment Forecast by Application

13 KEY PLAYERS ANALYSIS

- 13.1 Alfa Laval
 - 13.1.1 Alfa Laval Company Information
 - 13.1.2 Alfa Laval Sugar Cane Sugar Equipment Product Portfolios and Specifications
- 13.1.3 Alfa Laval Sugar Cane Sugar Equipment Sales, Revenue, Price and Gross Margin (2018-2023)
 - 13.1.4 Alfa Laval Main Business Overview
 - 13.1.5 Alfa Laval Latest Developments
- 13.2 BMA
 - 13.2.1 BMA Company Information
 - 13.2.2 BMA Sugar Cane Sugar Equipment Product Portfolios and Specifications
- 13.2.3 BMA Sugar Cane Sugar Equipment Sales, Revenue, Price and Gross Margin (2018-2023)
 - 13.2.4 BMA Main Business Overview
 - 13.2.5 BMA Latest Developments
- 13.3 Bosch Rexroth
 - 13.3.1 Bosch Rexroth Company Information
- 13.3.2 Bosch Rexroth Sugar Cane Sugar Equipment Product Portfolios and Specifications
- 13.3.3 Bosch Rexroth Sugar Cane Sugar Equipment Sales, Revenue, Price and Gross Margin (2018-2023)
 - 13.3.4 Bosch Rexroth Main Business Overview
 - 13.3.5 Bosch Rexroth Latest Developments



- 13.4 Bucher Industries
 - 13.4.1 Bucher Industries Company Information
- 13.4.2 Bucher Industries Sugar Cane Sugar Equipment Product Portfolios and Specifications
- 13.4.3 Bucher Industries Sugar Cane Sugar Equipment Sales, Revenue, Price and Gross Margin (2018-2023)
 - 13.4.4 Bucher Industries Main Business Overview
 - 13.4.5 Bucher Industries Latest Developments
- 13.5 Cail & Fletcher
 - 13.5.1 Cail & Fletcher Company Information
- 13.5.2 Cail & Fletcher Sugar Cane Sugar Equipment Product Portfolios and Specifications
- 13.5.3 Cail & Fletcher Sugar Cane Sugar Equipment Sales, Revenue, Price and Gross Margin (2018-2023)
 - 13.5.4 Cail & Fletcher Main Business Overview
 - 13.5.5 Cail & Fletcher Latest Developments
- 13.6 Fives Group
 - 13.6.1 Fives Group Company Information
- 13.6.2 Fives Group Sugar Cane Sugar Equipment Product Portfolios and Specifications
- 13.6.3 Fives Group Sugar Cane Sugar Equipment Sales, Revenue, Price and Gross Margin (2018-2023)
 - 13.6.4 Fives Group Main Business Overview
 - 13.6.5 Fives Group Latest Developments
- 13.7 Flottweg SE
 - 13.7.1 Flottweg SE Company Information
- 13.7.2 Flottweg SE Sugar Cane Sugar Equipment Product Portfolios and
- Specifications
- 13.7.3 Flottweg SE Sugar Cane Sugar Equipment Sales, Revenue, Price and Gross Margin (2018-2023)
 - 13.7.4 Flottweg SE Main Business Overview
 - 13.7.5 Flottweg SE Latest Developments
- 13.8 GEA Group
 - 13.8.1 GEA Group Company Information
 - 13.8.2 GEA Group Sugar Cane Sugar Equipment Product Portfolios and Specifications
- 13.8.3 GEA Group Sugar Cane Sugar Equipment Sales, Revenue, Price and Gross
- Margin (2018-2023)
 - 13.8.4 GEA Group Main Business Overview
 - 13.8.5 GEA Group Latest Developments



- 13.9 Hilliard Corporation
 - 13.9.1 Hilliard Corporation Company Information
- 13.9.2 Hilliard Corporation Sugar Cane Sugar Equipment Product Portfolios and Specifications
- 13.9.3 Hilliard Corporation Sugar Cane Sugar Equipment Sales, Revenue, Price and Gross Margin (2018-2023)
 - 13.9.4 Hilliard Corporation Main Business Overview
 - 13.9.5 Hilliard Corporation Latest Developments
- 13.10 John Thompson
 - 13.10.1 John Thompson Company Information
- 13.10.2 John Thompson Sugar Cane Sugar Equipment Product Portfolios and Specifications
- 13.10.3 John Thompson Sugar Cane Sugar Equipment Sales, Revenue, Price and Gross Margin (2018-2023)
 - 13.10.4 John Thompson Main Business Overview
 - 13.10.5 John Thompson Latest Developments
- 13.11 KCP Sugar and Industries Corporation
- 13.11.1 KCP Sugar and Industries Corporation Company Information
- 13.11.2 KCP Sugar and Industries Corporation Sugar Cane Sugar Equipment Product Portfolios and Specifications
- 13.11.3 KCP Sugar and Industries Corporation Sugar Cane Sugar Equipment Sales, Revenue, Price and Gross Margin (2018-2023)
 - 13.11.4 KCP Sugar and Industries Corporation Main Business Overview
- 13.11.5 KCP Sugar and Industries Corporation Latest Developments
- 13.12 Putsch
 - 13.12.1 Putsch Company Information
 - 13.12.2 Putsch Sugar Cane Sugar Equipment Product Portfolios and Specifications
- 13.12.3 Putsch Sugar Cane Sugar Equipment Sales, Revenue, Price and Gross Margin (2018-2023)
 - 13.12.4 Putsch Main Business Overview
 - 13.12.5 Putsch Latest Developments
- 13.13 Taihei Machinery Works
 - 13.13.1 Taihei Machinery Works Company Information
- 13.13.2 Taihei Machinery Works Sugar Cane Sugar Equipment Product Portfolios and Specifications
- 13.13.3 Taihei Machinery Works Sugar Cane Sugar Equipment Sales, Revenue, Price and Gross Margin (2018-2023)
 - 13.13.4 Taihei Machinery Works Main Business Overview
 - 13.13.5 Taihei Machinery Works Latest Developments



- 13.14 Thyssenkrupp AG
 - 13.14.1 Thyssenkrupp AG Company Information
- 13.14.2 Thyssenkrupp AG Sugar Cane Sugar Equipment Product Portfolios and Specifications
- 13.14.3 Thyssenkrupp AG Sugar Cane Sugar Equipment Sales, Revenue, Price and Gross Margin (2018-2023)
 - 13.14.4 Thyssenkrupp AG Main Business Overview
 - 13.14.5 Thyssenkrupp AG Latest Developments
- 13.15 Vogelbusch Biocommodities GmbH
 - 13.15.1 Vogelbusch Biocommodities GmbH Company Information
- 13.15.2 Vogelbusch Biocommodities GmbH Sugar Cane Sugar Equipment Product Portfolios and Specifications
- 13.15.3 Vogelbusch Biocommodities GmbH Sugar Cane Sugar Equipment Sales, Revenue, Price and Gross Margin (2018-2023)
 - 13.15.4 Vogelbusch Biocommodities GmbH Main Business Overview
 - 13.15.5 Vogelbusch Biocommodities GmbH Latest Developments
- 13.16 Dasin
 - 13.16.1 Dasin Company Information
 - 13.16.2 Dasin Sugar Cane Sugar Equipment Product Portfolios and Specifications
- 13.16.3 Dasin Sugar Cane Sugar Equipment Sales, Revenue, Price and Gross Margin (2018-2023)
 - 13.16.4 Dasin Main Business Overview
 - 13.16.5 Dasin Latest Developments

14 RESEARCH FINDINGS AND CONCLUSION



List Of Tables

LIST OF TABLES

- Table 1. Sugar Cane Sugar Equipment Annual Sales CAGR by Geographic Region (2018, 2022 & 2029) & (\$ millions)
- Table 2. Sugar Cane Sugar Equipment Annual Sales CAGR by Country/Region (2018, 2022 & 2029) & (\$ millions)
- Table 3. Major Players of Complete Set of Equipment
- Table 4. Major Players of Subpackaging Equipment
- Table 5. Global Sugar Cane Sugar Equipment Sales by Type (2018-2023) & (K Units)
- Table 6. Global Sugar Cane Sugar Equipment Sales Market Share by Type (2018-2023)
- Table 7. Global Sugar Cane Sugar Equipment Revenue by Type (2018-2023) & (\$million)
- Table 8. Global Sugar Cane Sugar Equipment Revenue Market Share by Type (2018-2023)
- Table 9. Global Sugar Cane Sugar Equipment Sale Price by Type (2018-2023) & (US\$/Unit)
- Table 10. Global Sugar Cane Sugar Equipment Sales by Application (2018-2023) & (K Units)
- Table 11. Global Sugar Cane Sugar Equipment Sales Market Share by Application (2018-2023)
- Table 12. Global Sugar Cane Sugar Equipment Revenue by Application (2018-2023)
- Table 13. Global Sugar Cane Sugar Equipment Revenue Market Share by Application (2018-2023)
- Table 14. Global Sugar Cane Sugar Equipment Sale Price by Application (2018-2023) & (US\$/Unit)
- Table 15. Global Sugar Cane Sugar Equipment Sales by Company (2018-2023) & (K Units)
- Table 16. Global Sugar Cane Sugar Equipment Sales Market Share by Company (2018-2023)
- Table 17. Global Sugar Cane Sugar Equipment Revenue by Company (2018-2023) (\$ Millions)
- Table 18. Global Sugar Cane Sugar Equipment Revenue Market Share by Company (2018-2023)
- Table 19. Global Sugar Cane Sugar Equipment Sale Price by Company (2018-2023) & (US\$/Unit)
- Table 20. Key Manufacturers Sugar Cane Sugar Equipment Producing Area Distribution



- and Sales Area
- Table 21. Players Sugar Cane Sugar Equipment Products Offered
- Table 22. Sugar Cane Sugar Equipment Concentration Ratio (CR3, CR5 and CR10) & (2018-2023)
- Table 23. New Products and Potential Entrants
- Table 24. Mergers & Acquisitions, Expansion
- Table 25. Global Sugar Cane Sugar Equipment Sales by Geographic Region (2018-2023) & (K Units)
- Table 26. Global Sugar Cane Sugar Equipment Sales Market Share Geographic Region (2018-2023)
- Table 27. Global Sugar Cane Sugar Equipment Revenue by Geographic Region (2018-2023) & (\$ millions)
- Table 28. Global Sugar Cane Sugar Equipment Revenue Market Share by Geographic Region (2018-2023)
- Table 29. Global Sugar Cane Sugar Equipment Sales by Country/Region (2018-2023) & (K Units)
- Table 30. Global Sugar Cane Sugar Equipment Sales Market Share by Country/Region (2018-2023)
- Table 31. Global Sugar Cane Sugar Equipment Revenue by Country/Region (2018-2023) & (\$ millions)
- Table 32. Global Sugar Cane Sugar Equipment Revenue Market Share by Country/Region (2018-2023)
- Table 33. Americas Sugar Cane Sugar Equipment Sales by Country (2018-2023) & (K Units)
- Table 34. Americas Sugar Cane Sugar Equipment Sales Market Share by Country (2018-2023)
- Table 35. Americas Sugar Cane Sugar Equipment Revenue by Country (2018-2023) & (\$ Millions)
- Table 36. Americas Sugar Cane Sugar Equipment Revenue Market Share by Country (2018-2023)
- Table 37. Americas Sugar Cane Sugar Equipment Sales by Type (2018-2023) & (K Units)
- Table 38. Americas Sugar Cane Sugar Equipment Sales by Application (2018-2023) & (K Units)
- Table 39. APAC Sugar Cane Sugar Equipment Sales by Region (2018-2023) & (K Units)
- Table 40. APAC Sugar Cane Sugar Equipment Sales Market Share by Region (2018-2023)
- Table 41. APAC Sugar Cane Sugar Equipment Revenue by Region (2018-2023) & (\$



Millions)

- Table 42. APAC Sugar Cane Sugar Equipment Revenue Market Share by Region (2018-2023)
- Table 43. APAC Sugar Cane Sugar Equipment Sales by Type (2018-2023) & (K Units)
- Table 44. APAC Sugar Cane Sugar Equipment Sales by Application (2018-2023) & (K Units)
- Table 45. Europe Sugar Cane Sugar Equipment Sales by Country (2018-2023) & (K Units)
- Table 46. Europe Sugar Cane Sugar Equipment Sales Market Share by Country (2018-2023)
- Table 47. Europe Sugar Cane Sugar Equipment Revenue by Country (2018-2023) & (\$ Millions)
- Table 48. Europe Sugar Cane Sugar Equipment Revenue Market Share by Country (2018-2023)
- Table 49. Europe Sugar Cane Sugar Equipment Sales by Type (2018-2023) & (K Units)
- Table 50. Europe Sugar Cane Sugar Equipment Sales by Application (2018-2023) & (K Units)
- Table 51. Middle East & Africa Sugar Cane Sugar Equipment Sales by Country (2018-2023) & (K Units)
- Table 52. Middle East & Africa Sugar Cane Sugar Equipment Sales Market Share by Country (2018-2023)
- Table 53. Middle East & Africa Sugar Cane Sugar Equipment Revenue by Country (2018-2023) & (\$ Millions)
- Table 54. Middle East & Africa Sugar Cane Sugar Equipment Revenue Market Share by Country (2018-2023)
- Table 55. Middle East & Africa Sugar Cane Sugar Equipment Sales by Type (2018-2023) & (K Units)
- Table 56. Middle East & Africa Sugar Cane Sugar Equipment Sales by Application (2018-2023) & (K Units)
- Table 57. Key Market Drivers & Growth Opportunities of Sugar Cane Sugar Equipment
- Table 58. Key Market Challenges & Risks of Sugar Cane Sugar Equipment
- Table 59. Key Industry Trends of Sugar Cane Sugar Equipment
- Table 60. Sugar Cane Sugar Equipment Raw Material
- Table 61. Key Suppliers of Raw Materials
- Table 62. Sugar Cane Sugar Equipment Distributors List
- Table 63. Sugar Cane Sugar Equipment Customer List
- Table 64. Global Sugar Cane Sugar Equipment Sales Forecast by Region (2024-2029) & (K Units)
- Table 65. Global Sugar Cane Sugar Equipment Revenue Forecast by Region



(2024-2029) & (\$ millions)

Table 66. Americas Sugar Cane Sugar Equipment Sales Forecast by Country (2024-2029) & (K Units)

Table 67. Americas Sugar Cane Sugar Equipment Revenue Forecast by Country (2024-2029) & (\$ millions)

Table 68. APAC Sugar Cane Sugar Equipment Sales Forecast by Region (2024-2029) & (K Units)

Table 69. APAC Sugar Cane Sugar Equipment Revenue Forecast by Region (2024-2029) & (\$ millions)

Table 70. Europe Sugar Cane Sugar Equipment Sales Forecast by Country (2024-2029) & (K Units)

Table 71. Europe Sugar Cane Sugar Equipment Revenue Forecast by Country (2024-2029) & (\$ millions)

Table 72. Middle East & Africa Sugar Cane Sugar Equipment Sales Forecast by Country (2024-2029) & (K Units)

Table 73. Middle East & Africa Sugar Cane Sugar Equipment Revenue Forecast by Country (2024-2029) & (\$ millions)

Table 74. Global Sugar Cane Sugar Equipment Sales Forecast by Type (2024-2029) & (K Units)

Table 75. Global Sugar Cane Sugar Equipment Revenue Forecast by Type (2024-2029) & (\$ Millions)

Table 76. Global Sugar Cane Sugar Equipment Sales Forecast by Application (2024-2029) & (K Units)

Table 77. Global Sugar Cane Sugar Equipment Revenue Forecast by Application (2024-2029) & (\$ Millions)

Table 78. Alfa Laval Basic Information, Sugar Cane Sugar Equipment Manufacturing Base, Sales Area and Its Competitors

Table 79. Alfa Laval Sugar Cane Sugar Equipment Product Portfolios and Specifications

Table 80. Alfa Laval Sugar Cane Sugar Equipment Sales (K Units), Revenue (\$ Million), Price (US\$/Unit) and Gross Margin (2018-2023)

Table 81. Alfa Laval Main Business

Table 82. Alfa Laval Latest Developments

Table 83. BMA Basic Information, Sugar Cane Sugar Equipment Manufacturing Base, Sales Area and Its Competitors

Table 84. BMA Sugar Cane Sugar Equipment Product Portfolios and Specifications

Table 85. BMA Sugar Cane Sugar Equipment Sales (K Units), Revenue (\$ Million),

Price (US\$/Unit) and Gross Margin (2018-2023)

Table 86. BMA Main Business



Table 87. BMA Latest Developments

Table 88. Bosch Rexroth Basic Information, Sugar Cane Sugar Equipment

Manufacturing Base, Sales Area and Its Competitors

Table 89. Bosch Rexroth Sugar Cane Sugar Equipment Product Portfolios and Specifications

Table 90. Bosch Rexroth Sugar Cane Sugar Equipment Sales (K Units), Revenue (\$ Million), Price (US\$/Unit) and Gross Margin (2018-2023)

Table 91. Bosch Rexroth Main Business

Table 92. Bosch Rexroth Latest Developments

Table 93. Bucher Industries Basic Information, Sugar Cane Sugar Equipment

Manufacturing Base, Sales Area and Its Competitors

Table 94. Bucher Industries Sugar Cane Sugar Equipment Product Portfolios and Specifications

Table 95. Bucher Industries Sugar Cane Sugar Equipment Sales (K Units), Revenue (\$ Million), Price (US\$/Unit) and Gross Margin (2018-2023)

Table 96. Bucher Industries Main Business

Table 97. Bucher Industries Latest Developments

Table 98. Cail & Fletcher Basic Information, Sugar Cane Sugar Equipment

Manufacturing Base, Sales Area and Its Competitors

Table 99. Cail & Fletcher Sugar Cane Sugar Equipment Product Portfolios and Specifications

Table 100. Cail & Fletcher Sugar Cane Sugar Equipment Sales (K Units), Revenue (\$ Million), Price (US\$/Unit) and Gross Margin (2018-2023)

Table 101. Cail & Fletcher Main Business

Table 102. Cail & Fletcher Latest Developments

Table 103. Fives Group Basic Information, Sugar Cane Sugar Equipment Manufacturing Base, Sales Area and Its Competitors

Table 104. Fives Group Sugar Cane Sugar Equipment Product Portfolios and Specifications

Table 105. Fives Group Sugar Cane Sugar Equipment Sales (K Units), Revenue (\$ Million), Price (US\$/Unit) and Gross Margin (2018-2023)

Table 106. Fives Group Main Business

Table 107. Fives Group Latest Developments

Table 108. Flottweg SE Basic Information, Sugar Cane Sugar Equipment Manufacturing Base, Sales Area and Its Competitors

Table 109. Flottweg SE Sugar Cane Sugar Equipment Product Portfolios and Specifications

Table 110. Flottweg SE Sugar Cane Sugar Equipment Sales (K Units), Revenue (\$ Million), Price (US\$/Unit) and Gross Margin (2018-2023)



Table 111. Flottweg SE Main Business

Table 112. Flottweg SE Latest Developments

Table 113. GEA Group Basic Information, Sugar Cane Sugar Equipment Manufacturing

Base, Sales Area and Its Competitors

Table 114. GEA Group Sugar Cane Sugar Equipment Product Portfolios and Specifications

Table 115. GEA Group Sugar Cane Sugar Equipment Sales (K Units), Revenue (\$

Million), Price (US\$/Unit) and Gross Margin (2018-2023)

Table 116. GEA Group Main Business

Table 117. GEA Group Latest Developments

Table 118. Hilliard Corporation Basic Information, Sugar Cane Sugar Equipment

Manufacturing Base, Sales Area and Its Competitors

Table 119. Hilliard Corporation Sugar Cane Sugar Equipment Product Portfolios and Specifications

Table 120. Hilliard Corporation Sugar Cane Sugar Equipment Sales (K Units), Revenue

(\$ Million), Price (US\$/Unit) and Gross Margin (2018-2023)

Table 121. Hilliard Corporation Main Business

Table 122. Hilliard Corporation Latest Developments

Table 123. John Thompson Basic Information, Sugar Cane Sugar Equipment

Manufacturing Base, Sales Area and Its Competitors

Table 124. John Thompson Sugar Cane Sugar Equipment Product Portfolios and Specifications

Table 125. John Thompson Sugar Cane Sugar Equipment Sales (K Units), Revenue (\$

Million), Price (US\$/Unit) and Gross Margin (2018-2023)

Table 126. John Thompson Main Business

Table 127. John Thompson Latest Developments

Table 128. KCP Sugar and Industries Corporation Basic Information, Sugar Cane Sugar

Equipment Manufacturing Base, Sales Area and Its Competitors

Table 129. KCP Sugar and Industries Corporation Sugar Cane Sugar Equipment

Product Portfolios and Specifications

Table 130. KCP Sugar and Industries Corporation Sugar Cane Sugar Equipment Sales

(K Units), Revenue (\$ Million), Price (US\$/Unit) and Gross Margin (2018-2023)

Table 131. KCP Sugar and Industries Corporation Main Business

Table 132. KCP Sugar and Industries Corporation Latest Developments

Table 133. Putsch Basic Information, Sugar Cane Sugar Equipment Manufacturing

Base, Sales Area and Its Competitors

Table 134. Putsch Sugar Cane Sugar Equipment Product Portfolios and Specifications

Table 135. Putsch Sugar Cane Sugar Equipment Sales (K Units), Revenue (\$ Million),

Price (US\$/Unit) and Gross Margin (2018-2023)



Table 136. Putsch Main Business

Table 137. Putsch Latest Developments

Table 138. Taihei Machinery Works Basic Information, Sugar Cane Sugar Equipment Manufacturing Base, Sales Area and Its Competitors

Table 139. Taihei Machinery Works Sugar Cane Sugar Equipment Product Portfolios and Specifications

Table 140. Taihei Machinery Works Sugar Cane Sugar Equipment Sales (K Units),

Revenue (\$ Million), Price (US\$/Unit) and Gross Margin (2018-2023)

Table 141. Taihei Machinery Works Main Business

Table 142. Taihei Machinery Works Latest Developments

Table 143. Thyssenkrupp AG Basic Information, Sugar Cane Sugar Equipment

Manufacturing Base, Sales Area and Its Competitors

Table 144. Thyssenkrupp AG Sugar Cane Sugar Equipment Product Portfolios and Specifications

Table 145. Thyssenkrupp AG Sugar Cane Sugar Equipment Sales (K Units), Revenue (\$ Million), Price (US\$/Unit) and Gross Margin (2018-2023)

Table 146. Thyssenkrupp AG Main Business

Table 147. Thyssenkrupp AG Latest Developments

Table 148. Vogelbusch Biocommodities GmbH Basic Information, Sugar Cane Sugar

Equipment Manufacturing Base, Sales Area and Its Competitors

Table 149. Vogelbusch Biocommodities GmbH Sugar Cane Sugar Equipment Product Portfolios and Specifications

Table 150. Vogelbusch Biocommodities GmbH Sugar Cane Sugar Equipment Sales (K

Units), Revenue (\$ Million), Price (US\$/Unit) and Gross Margin (2018-2023)

Table 151. Vogelbusch Biocommodities GmbH Main Business

Table 152. Vogelbusch Biocommodities GmbH Latest Developments

Table 153. Dasin Basic Information, Sugar Cane Sugar Equipment Manufacturing Base,

Sales Area and Its Competitors

Table 154. Dasin Sugar Cane Sugar Equipment Product Portfolios and Specifications

Table 155. Dasin Sugar Cane Sugar Equipment Sales (K Units), Revenue (\$ Million),

Price (US\$/Unit) and Gross Margin (2018-2023)

Table 156. Dasin Main Business

Table 157. Dasin Latest Developments



List Of Figures

LIST OF FIGURES

- Figure 1. Picture of Sugar Cane Sugar Equipment
- Figure 2. Sugar Cane Sugar Equipment Report Years Considered
- Figure 3. Research Objectives
- Figure 4. Research Methodology
- Figure 5. Research Process and Data Source
- Figure 6. Global Sugar Cane Sugar Equipment Sales Growth Rate 2018-2029 (K Units)
- Figure 7. Global Sugar Cane Sugar Equipment Revenue Growth Rate 2018-2029 (\$ Millions)
- Figure 8. Sugar Cane Sugar Equipment Sales by Region (2018, 2022 & 2029) & (\$ Millions)
- Figure 9. Product Picture of Complete Set of Equipment
- Figure 10. Product Picture of Subpackaging Equipment
- Figure 11. Global Sugar Cane Sugar Equipment Sales Market Share by Type in 2022
- Figure 12. Global Sugar Cane Sugar Equipment Revenue Market Share by Type (2018-2023)
- Figure 13. Sugar Cane Sugar Equipment Consumed in Sugar Production
- Figure 14. Global Sugar Cane Sugar Equipment Market: Sugar Production (2018-2023) & (K Units)
- Figure 15. Sugar Cane Sugar Equipment Consumed in Ethanol Distillation
- Figure 16. Global Sugar Cane Sugar Equipment Market: Ethanol Distillation (2018-2023) & (K Units)
- Figure 17. Sugar Cane Sugar Equipment Consumed in Others
- Figure 18. Global Sugar Cane Sugar Equipment Market: Others (2018-2023) & (K Units)
- Figure 19. Global Sugar Cane Sugar Equipment Sales Market Share by Application (2022)
- Figure 20. Global Sugar Cane Sugar Equipment Revenue Market Share by Application in 2022
- Figure 21. Sugar Cane Sugar Equipment Sales Market by Company in 2022 (K Units)
- Figure 22. Global Sugar Cane Sugar Equipment Sales Market Share by Company in 2022
- Figure 23. Sugar Cane Sugar Equipment Revenue Market by Company in 2022 (\$ Million)
- Figure 24. Global Sugar Cane Sugar Equipment Revenue Market Share by Company in 2022



- Figure 25. Global Sugar Cane Sugar Equipment Sales Market Share by Geographic Region (2018-2023)
- Figure 26. Global Sugar Cane Sugar Equipment Revenue Market Share by Geographic Region in 2022
- Figure 27. Americas Sugar Cane Sugar Equipment Sales 2018-2023 (K Units)
- Figure 28. Americas Sugar Cane Sugar Equipment Revenue 2018-2023 (\$ Millions)
- Figure 29. APAC Sugar Cane Sugar Equipment Sales 2018-2023 (K Units)
- Figure 30. APAC Sugar Cane Sugar Equipment Revenue 2018-2023 (\$ Millions)
- Figure 31. Europe Sugar Cane Sugar Equipment Sales 2018-2023 (K Units)
- Figure 32. Europe Sugar Cane Sugar Equipment Revenue 2018-2023 (\$ Millions)
- Figure 33. Middle East & Africa Sugar Cane Sugar Equipment Sales 2018-2023 (K Units)
- Figure 34. Middle East & Africa Sugar Cane Sugar Equipment Revenue 2018-2023 (\$ Millions)
- Figure 35. Americas Sugar Cane Sugar Equipment Sales Market Share by Country in 2022
- Figure 36. Americas Sugar Cane Sugar Equipment Revenue Market Share by Country in 2022
- Figure 37. Americas Sugar Cane Sugar Equipment Sales Market Share by Type (2018-2023)
- Figure 38. Americas Sugar Cane Sugar Equipment Sales Market Share by Application (2018-2023)
- Figure 39. United States Sugar Cane Sugar Equipment Revenue Growth 2018-2023 (\$ Millions)
- Figure 40. Canada Sugar Cane Sugar Equipment Revenue Growth 2018-2023 (\$ Millions)
- Figure 41. Mexico Sugar Cane Sugar Equipment Revenue Growth 2018-2023 (\$ Millions)
- Figure 42. Brazil Sugar Cane Sugar Equipment Revenue Growth 2018-2023 (\$ Millions)
- Figure 43. APAC Sugar Cane Sugar Equipment Sales Market Share by Region in 2022
- Figure 44. APAC Sugar Cane Sugar Equipment Revenue Market Share by Regions in 2022
- Figure 45. APAC Sugar Cane Sugar Equipment Sales Market Share by Type (2018-2023)
- Figure 46. APAC Sugar Cane Sugar Equipment Sales Market Share by Application (2018-2023)
- Figure 47. China Sugar Cane Sugar Equipment Revenue Growth 2018-2023 (\$ Millions)
- Figure 48. Japan Sugar Cane Sugar Equipment Revenue Growth 2018-2023 (\$ Millions)



- Figure 49. South Korea Sugar Cane Sugar Equipment Revenue Growth 2018-2023 (\$ Millions)
- Figure 50. Southeast Asia Sugar Cane Sugar Equipment Revenue Growth 2018-2023 (\$ Millions)
- Figure 51. India Sugar Cane Sugar Equipment Revenue Growth 2018-2023 (\$ Millions)
- Figure 52. Australia Sugar Cane Sugar Equipment Revenue Growth 2018-2023 (\$ Millions)
- Figure 53. China Taiwan Sugar Cane Sugar Equipment Revenue Growth 2018-2023 (\$ Millions)
- Figure 54. Europe Sugar Cane Sugar Equipment Sales Market Share by Country in 2022
- Figure 55. Europe Sugar Cane Sugar Equipment Revenue Market Share by Country in 2022
- Figure 56. Europe Sugar Cane Sugar Equipment Sales Market Share by Type (2018-2023)
- Figure 57. Europe Sugar Cane Sugar Equipment Sales Market Share by Application (2018-2023)
- Figure 58. Germany Sugar Cane Sugar Equipment Revenue Growth 2018-2023 (\$ Millions)
- Figure 59. France Sugar Cane Sugar Equipment Revenue Growth 2018-2023 (\$ Millions)
- Figure 60. UK Sugar Cane Sugar Equipment Revenue Growth 2018-2023 (\$ Millions)
- Figure 61. Italy Sugar Cane Sugar Equipment Revenue Growth 2018-2023 (\$ Millions)
- Figure 62. Russia Sugar Cane Sugar Equipment Revenue Growth 2018-2023 (\$ Millions)
- Figure 63. Middle East & Africa Sugar Cane Sugar Equipment Sales Market Share by Country in 2022
- Figure 64. Middle East & Africa Sugar Cane Sugar Equipment Revenue Market Share by Country in 2022
- Figure 65. Middle East & Africa Sugar Cane Sugar Equipment Sales Market Share by Type (2018-2023)
- Figure 66. Middle East & Africa Sugar Cane Sugar Equipment Sales Market Share by Application (2018-2023)
- Figure 67. Egypt Sugar Cane Sugar Equipment Revenue Growth 2018-2023 (\$ Millions)
- Figure 68. South Africa Sugar Cane Sugar Equipment Revenue Growth 2018-2023 (\$ Millions)
- Figure 69. Israel Sugar Cane Sugar Equipment Revenue Growth 2018-2023 (\$ Millions)
- Figure 70. Turkey Sugar Cane Sugar Equipment Revenue Growth 2018-2023 (\$ Millions)



- Figure 71. GCC Country Sugar Cane Sugar Equipment Revenue Growth 2018-2023 (\$ Millions)
- Figure 72. Manufacturing Cost Structure Analysis of Sugar Cane Sugar Equipment in 2022
- Figure 73. Manufacturing Process Analysis of Sugar Cane Sugar Equipment
- Figure 74. Industry Chain Structure of Sugar Cane Sugar Equipment
- Figure 75. Channels of Distribution
- Figure 76. Global Sugar Cane Sugar Equipment Sales Market Forecast by Region (2024-2029)
- Figure 77. Global Sugar Cane Sugar Equipment Revenue Market Share Forecast by Region (2024-2029)
- Figure 78. Global Sugar Cane Sugar Equipment Sales Market Share Forecast by Type (2024-2029)
- Figure 79. Global Sugar Cane Sugar Equipment Revenue Market Share Forecast by Type (2024-2029)
- Figure 80. Global Sugar Cane Sugar Equipment Sales Market Share Forecast by Application (2024-2029)
- Figure 81. Global Sugar Cane Sugar Equipment Revenue Market Share Forecast by Application (2024-2029)



I would like to order

Product name: Global Sugar Cane Sugar Equipment Market Growth 2023-2029

Product link: https://marketpublishers.com/r/GBB6D7516EA3EN.html

Price: US\$ 3,660.00 (Single User License / Electronic Delivery)

If you want to order Corporate License or Hard Copy, please, contact our Customer

Service:

info@marketpublishers.com

Payment

To pay by Credit Card (Visa, MasterCard, American Express, PayPal), please, click button on product page https://marketpublishers.com/r/GBB6D7516EA3EN.html

To pay by Wire Transfer, please, fill in your contact details in the form below:

First name:	
Last name:	
Email:	
Company:	
Address:	
City:	
Zip code:	
Country:	
Tel:	
Fax:	
Your message:	
	**All fields are required
	Custumer signature

Please, note that by ordering from marketpublishers.com you are agreeing to our Terms & Conditions at https://marketpublishers.com/docs/terms.html

To place an order via fax simply print this form, fill in the information below and fax the completed form to +44 20 7900 3970