

# Global Strobe Beacon Market Growth 2024-2030

https://marketpublishers.com/r/G5C289805EF3EN.html

Date: June 2024

Pages: 113

Price: US\$ 3,660.00 (Single User License)

ID: G5C289805EF3EN

# **Abstracts**

The report requires updating with new data and is sent in 48 hours after order is placed.

According to our LPI (LP Information) latest study, the global Strobe Beacon market size was valued at US\$ million in 2023. With growing demand in downstream market, the Strobe Beacon is forecast to a readjusted size of US\$ million by 2030 with a CAGR of % during review period.

The research report highlights the growth potential of the global Strobe Beacon market. Strobe Beacon are expected to show stable growth in the future market. However, product differentiation, reducing costs, and supply chain optimization remain crucial for the widespread adoption of Strobe Beacon. Market players need to invest in research and development, forge strategic partnerships, and align their offerings with evolving consumer preferences to capitalize on the immense opportunities presented by the Strobe Beacon market.

A strobe beacon is a flashing electric lamp used in a variety of industries as an attentiongetting device, either to warn of possible hazards, or to attract potential customers.

#### Key Features:

The report on Strobe Beacon market reflects various aspects and provide valuable insights into the industry.

Market Size and Growth: The research report provide an overview of the current size and growth of the Strobe Beacon market. It may include historical data, market segmentation by Type (e.g., Gas Strobe Beacon, LED Strobe Beacon), and regional breakdowns.



Market Drivers and Challenges: The report can identify and analyse the factors driving the growth of the Strobe Beacon market, such as government regulations, environmental concerns, technological advancements, and changing consumer preferences. It can also highlight the challenges faced by the industry, including infrastructure limitations, range anxiety, and high upfront costs.

Competitive Landscape: The research report provides analysis of the competitive landscape within the Strobe Beacon market. It includes profiles of key players, their market share, strategies, and product offerings. The report can also highlight emerging players and their potential impact on the market.

Technological Developments: The research report can delve into the latest technological developments in the Strobe Beacon industry. This include advancements in Strobe Beacon technology, Strobe Beacon new entrants, Strobe Beacon new investment, and other innovations that are shaping the future of Strobe Beacon.

Downstream Procumbent Preference: The report can shed light on customer procumbent behaviour and adoption trends in the Strobe Beacon market. It includes factors influencing customer 'purchasing decisions, preferences for Strobe Beacon product.

Government Policies and Incentives: The research report analyse the impact of government policies and incentives on the Strobe Beacon market. This may include an assessment of regulatory frameworks, subsidies, tax incentives, and other measures aimed at promoting Strobe Beacon market. The report also evaluates the effectiveness of these policies in driving market growth.

Environmental Impact and Sustainability: The research report assess the environmental impact and sustainability aspects of the Strobe Beacon market.

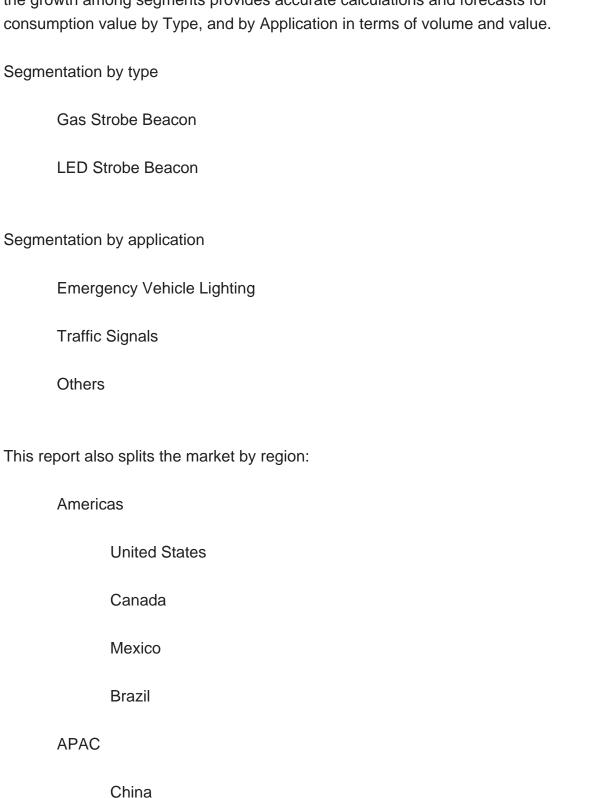
Market Forecasts and Future Outlook: Based on the analysis conducted, the research report provide market forecasts and outlook for the Strobe Beacon industry. This includes projections of market size, growth rates, regional trends, and predictions on technological advancements and policy developments.

Recommendations and Opportunities: The report conclude with recommendations for industry stakeholders, policymakers, and investors. It highlights potential opportunities for market players to capitalize on emerging trends, overcome challenges, and contribute to the growth and development of the Strobe Beacon market.

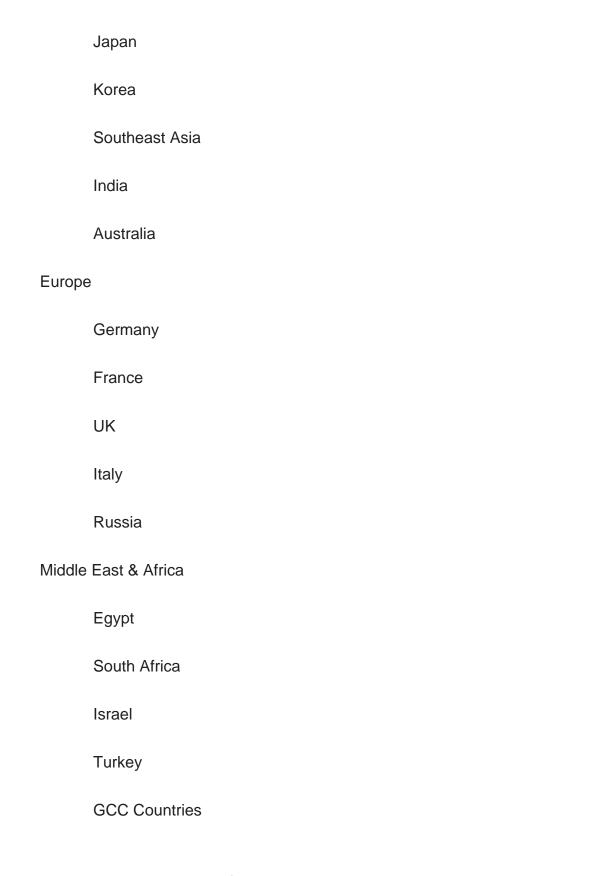


# Market Segmentation:

Strobe Beacon market is split by Type and by Application. For the period 2019-2030, the growth among segments provides accurate calculations and forecasts for consumption value by Type, and by Application in terms of volume and value.

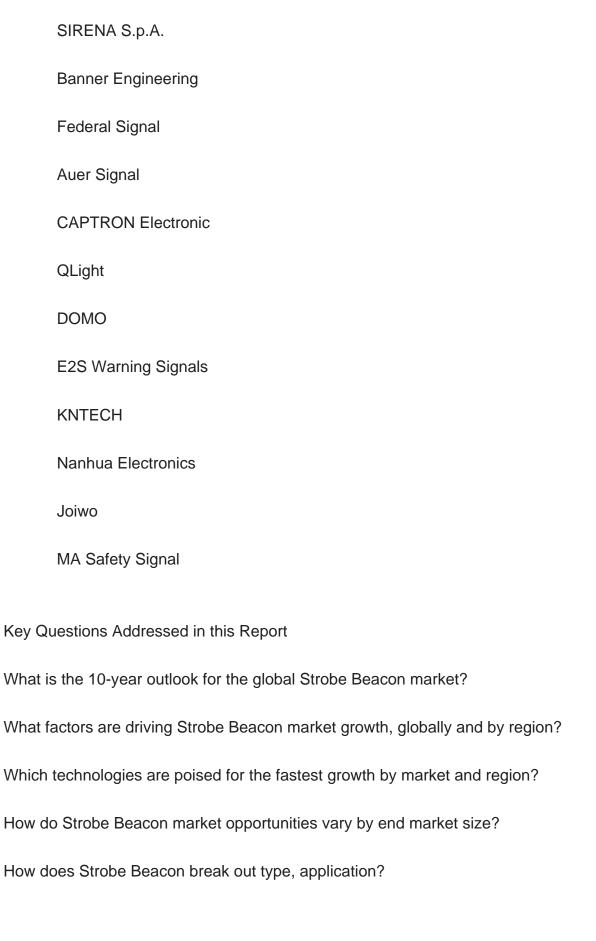






The below companies that are profiled have been selected based on inputs gathered from primary experts and analyzing the company's coverage, product portfolio, its market penetration.







# **Contents**

#### 1 SCOPE OF THE REPORT

- 1.1 Market Introduction
- 1.2 Years Considered
- 1.3 Research Objectives
- 1.4 Market Research Methodology
- 1.5 Research Process and Data Source
- 1.6 Economic Indicators
- 1.7 Currency Considered
- 1.8 Market Estimation Caveats

#### **2 EXECUTIVE SUMMARY**

- 2.1 World Market Overview
  - 2.1.1 Global Strobe Beacon Annual Sales 2019-2030
- 2.1.2 World Current & Future Analysis for Strobe Beacon by Geographic Region, 2019, 2023 & 2030
- 2.1.3 World Current & Future Analysis for Strobe Beacon by Country/Region, 2019, 2023 & 2030
- 2.2 Strobe Beacon Segment by Type
  - 2.2.1 Gas Strobe Beacon
  - 2.2.2 LED Strobe Beacon
- 2.3 Strobe Beacon Sales by Type
  - 2.3.1 Global Strobe Beacon Sales Market Share by Type (2019-2024)
  - 2.3.2 Global Strobe Beacon Revenue and Market Share by Type (2019-2024)
  - 2.3.3 Global Strobe Beacon Sale Price by Type (2019-2024)
- 2.4 Strobe Beacon Segment by Application
  - 2.4.1 Emergency Vehicle Lighting
  - 2.4.2 Traffic Signals
  - 2.4.3 Others
- 2.5 Strobe Beacon Sales by Application
  - 2.5.1 Global Strobe Beacon Sale Market Share by Application (2019-2024)
  - 2.5.2 Global Strobe Beacon Revenue and Market Share by Application (2019-2024)
  - 2.5.3 Global Strobe Beacon Sale Price by Application (2019-2024)

#### 3 GLOBAL STROBE BEACON BY COMPANY



- 3.1 Global Strobe Beacon Breakdown Data by Company
  - 3.1.1 Global Strobe Beacon Annual Sales by Company (2019-2024)
  - 3.1.2 Global Strobe Beacon Sales Market Share by Company (2019-2024)
- 3.2 Global Strobe Beacon Annual Revenue by Company (2019-2024)
  - 3.2.1 Global Strobe Beacon Revenue by Company (2019-2024)
  - 3.2.2 Global Strobe Beacon Revenue Market Share by Company (2019-2024)
- 3.3 Global Strobe Beacon Sale Price by Company
- 3.4 Key Manufacturers Strobe Beacon Producing Area Distribution, Sales Area, Product Type
  - 3.4.1 Key Manufacturers Strobe Beacon Product Location Distribution
  - 3.4.2 Players Strobe Beacon Products Offered
- 3.5 Market Concentration Rate Analysis
  - 3.5.1 Competition Landscape Analysis
  - 3.5.2 Concentration Ratio (CR3, CR5 and CR10) & (2019-2024)
- 3.6 New Products and Potential Entrants
- 3.7 Mergers & Acquisitions, Expansion

### 4 WORLD HISTORIC REVIEW FOR STROBE BEACON BY GEOGRAPHIC REGION

- 4.1 World Historic Strobe Beacon Market Size by Geographic Region (2019-2024)
  - 4.1.1 Global Strobe Beacon Annual Sales by Geographic Region (2019-2024)
- 4.1.2 Global Strobe Beacon Annual Revenue by Geographic Region (2019-2024)
- 4.2 World Historic Strobe Beacon Market Size by Country/Region (2019-2024)
- 4.2.1 Global Strobe Beacon Annual Sales by Country/Region (2019-2024)
- 4.2.2 Global Strobe Beacon Annual Revenue by Country/Region (2019-2024)
- 4.3 Americas Strobe Beacon Sales Growth
- 4.4 APAC Strobe Beacon Sales Growth
- 4.5 Europe Strobe Beacon Sales Growth
- 4.6 Middle East & Africa Strobe Beacon Sales Growth

## **5 AMERICAS**

- 5.1 Americas Strobe Beacon Sales by Country
  - 5.1.1 Americas Strobe Beacon Sales by Country (2019-2024)
  - 5.1.2 Americas Strobe Beacon Revenue by Country (2019-2024)
- 5.2 Americas Strobe Beacon Sales by Type
- 5.3 Americas Strobe Beacon Sales by Application
- 5.4 United States
- 5.5 Canada



- 5.6 Mexico
- 5.7 Brazil

#### 6 APAC

- 6.1 APAC Strobe Beacon Sales by Region
  - 6.1.1 APAC Strobe Beacon Sales by Region (2019-2024)
  - 6.1.2 APAC Strobe Beacon Revenue by Region (2019-2024)
- 6.2 APAC Strobe Beacon Sales by Type
- 6.3 APAC Strobe Beacon Sales by Application
- 6.4 China
- 6.5 Japan
- 6.6 South Korea
- 6.7 Southeast Asia
- 6.8 India
- 6.9 Australia
- 6.10 China Taiwan

#### **7 EUROPE**

- 7.1 Europe Strobe Beacon by Country
  - 7.1.1 Europe Strobe Beacon Sales by Country (2019-2024)
  - 7.1.2 Europe Strobe Beacon Revenue by Country (2019-2024)
- 7.2 Europe Strobe Beacon Sales by Type
- 7.3 Europe Strobe Beacon Sales by Application
- 7.4 Germany
- 7.5 France
- 7.6 UK
- 7.7 Italy
- 7.8 Russia

#### **8 MIDDLE EAST & AFRICA**

- 8.1 Middle East & Africa Strobe Beacon by Country
- 8.1.1 Middle East & Africa Strobe Beacon Sales by Country (2019-2024)
- 8.1.2 Middle East & Africa Strobe Beacon Revenue by Country (2019-2024)
- 8.2 Middle East & Africa Strobe Beacon Sales by Type
- 8.3 Middle East & Africa Strobe Beacon Sales by Application
- 8.4 Egypt



- 8.5 South Africa
- 8.6 Israel
- 8.7 Turkey
- 8.8 GCC Countries

# 9 MARKET DRIVERS, CHALLENGES AND TRENDS

- 9.1 Market Drivers & Growth Opportunities
- 9.2 Market Challenges & Risks
- 9.3 Industry Trends

## 10 MANUFACTURING COST STRUCTURE ANALYSIS

- 10.1 Raw Material and Suppliers
- 10.2 Manufacturing Cost Structure Analysis of Strobe Beacon
- 10.3 Manufacturing Process Analysis of Strobe Beacon
- 10.4 Industry Chain Structure of Strobe Beacon

# 11 MARKETING, DISTRIBUTORS AND CUSTOMER

- 11.1 Sales Channel
  - 11.1.1 Direct Channels
  - 11.1.2 Indirect Channels
- 11.2 Strobe Beacon Distributors
- 11.3 Strobe Beacon Customer

# 12 WORLD FORECAST REVIEW FOR STROBE BEACON BY GEOGRAPHIC REGION

- 12.1 Global Strobe Beacon Market Size Forecast by Region
- 12.1.1 Global Strobe Beacon Forecast by Region (2025-2030)
- 12.1.2 Global Strobe Beacon Annual Revenue Forecast by Region (2025-2030)
- 12.2 Americas Forecast by Country
- 12.3 APAC Forecast by Region
- 12.4 Europe Forecast by Country
- 12.5 Middle East & Africa Forecast by Country
- 12.6 Global Strobe Beacon Forecast by Type
- 12.7 Global Strobe Beacon Forecast by Application



#### 13 KEY PLAYERS ANALYSIS

- 13.1 SIRENA S.p.A.
  - 13.1.1 SIRENA S.p.A. Company Information
  - 13.1.2 SIRENA S.p.A. Strobe Beacon Product Portfolios and Specifications
- 13.1.3 SIRENA S.p.A. Strobe Beacon Sales, Revenue, Price and Gross Margin (2019-2024)
  - 13.1.4 SIRENA S.p.A. Main Business Overview
  - 13.1.5 SIRENA S.p.A. Latest Developments
- 13.2 Banner Engineering
  - 13.2.1 Banner Engineering Company Information
  - 13.2.2 Banner Engineering Strobe Beacon Product Portfolios and Specifications
- 13.2.3 Banner Engineering Strobe Beacon Sales, Revenue, Price and Gross Margin (2019-2024)
  - 13.2.4 Banner Engineering Main Business Overview
  - 13.2.5 Banner Engineering Latest Developments
- 13.3 Federal Signal
  - 13.3.1 Federal Signal Company Information
  - 13.3.2 Federal Signal Strobe Beacon Product Portfolios and Specifications
- 13.3.3 Federal Signal Strobe Beacon Sales, Revenue, Price and Gross Margin (2019-2024)
  - 13.3.4 Federal Signal Main Business Overview
  - 13.3.5 Federal Signal Latest Developments
- 13.4 Auer Signal
  - 13.4.1 Auer Signal Company Information
  - 13.4.2 Auer Signal Strobe Beacon Product Portfolios and Specifications
- 13.4.3 Auer Signal Strobe Beacon Sales, Revenue, Price and Gross Margin (2019-2024)
  - 13.4.4 Auer Signal Main Business Overview
  - 13.4.5 Auer Signal Latest Developments
- 13.5 CAPTRON Electronic
  - 13.5.1 CAPTRON Electronic Company Information
  - 13.5.2 CAPTRON Electronic Strobe Beacon Product Portfolios and Specifications
- 13.5.3 CAPTRON Electronic Strobe Beacon Sales, Revenue, Price and Gross Margin (2019-2024)
  - 13.5.4 CAPTRON Electronic Main Business Overview
  - 13.5.5 CAPTRON Electronic Latest Developments
- 13.6 QLight
  - 13.6.1 QLight Company Information



- 13.6.2 QLight Strobe Beacon Product Portfolios and Specifications
- 13.6.3 QLight Strobe Beacon Sales, Revenue, Price and Gross Margin (2019-2024)
- 13.6.4 QLight Main Business Overview
- 13.6.5 QLight Latest Developments
- 13.7 DOMO
  - 13.7.1 DOMO Company Information
  - 13.7.2 DOMO Strobe Beacon Product Portfolios and Specifications
  - 13.7.3 DOMO Strobe Beacon Sales, Revenue, Price and Gross Margin (2019-2024)
  - 13.7.4 DOMO Main Business Overview
  - 13.7.5 DOMO Latest Developments
- 13.8 E2S Warning Signals
- 13.8.1 E2S Warning Signals Company Information
- 13.8.2 E2S Warning Signals Strobe Beacon Product Portfolios and Specifications
- 13.8.3 E2S Warning Signals Strobe Beacon Sales, Revenue, Price and Gross Margin (2019-2024)
  - 13.8.4 E2S Warning Signals Main Business Overview
  - 13.8.5 E2S Warning Signals Latest Developments
- **13.9 KNTECH** 
  - 13.9.1 KNTECH Company Information
  - 13.9.2 KNTECH Strobe Beacon Product Portfolios and Specifications
  - 13.9.3 KNTECH Strobe Beacon Sales, Revenue, Price and Gross Margin (2019-2024)
  - 13.9.4 KNTECH Main Business Overview
  - 13.9.5 KNTECH Latest Developments
- 13.10 Nanhua Electronics
  - 13.10.1 Nanhua Electronics Company Information
  - 13.10.2 Nanhua Electronics Strobe Beacon Product Portfolios and Specifications
- 13.10.3 Nanhua Electronics Strobe Beacon Sales, Revenue, Price and Gross Margin (2019-2024)
  - 13.10.4 Nanhua Electronics Main Business Overview
  - 13.10.5 Nanhua Electronics Latest Developments
- 13.11 Joiwo
  - 13.11.1 Joiwo Company Information
  - 13.11.2 Joiwo Strobe Beacon Product Portfolios and Specifications
  - 13.11.3 Joiwo Strobe Beacon Sales, Revenue, Price and Gross Margin (2019-2024)
  - 13.11.4 Joiwo Main Business Overview
  - 13.11.5 Joiwo Latest Developments
- 13.12 MA Safety Signal
- 13.12.1 MA Safety Signal Company Information
- 13.12.2 MA Safety Signal Strobe Beacon Product Portfolios and Specifications



- 13.12.3 MA Safety Signal Strobe Beacon Sales, Revenue, Price and Gross Margin (2019-2024)
  - 13.12.4 MA Safety Signal Main Business Overview
  - 13.12.5 MA Safety Signal Latest Developments

# 14 RESEARCH FINDINGS AND CONCLUSION



# **List Of Tables**

#### LIST OF TABLES

- Table 1. Strobe Beacon Annual Sales CAGR by Geographic Region (2019, 2023 &
- 2030) & (\$ millions)
- Table 2. Strobe Beacon Annual Sales CAGR by Country/Region (2019, 2023 & 2030) & (\$ millions)
- Table 3. Major Players of Gas Strobe Beacon
- Table 4. Major Players of LED Strobe Beacon
- Table 5. Global Strobe Beacon Sales by Type (2019-2024) & (K Units)
- Table 6. Global Strobe Beacon Sales Market Share by Type (2019-2024)
- Table 7. Global Strobe Beacon Revenue by Type (2019-2024) & (\$ million)
- Table 8. Global Strobe Beacon Revenue Market Share by Type (2019-2024)
- Table 9. Global Strobe Beacon Sale Price by Type (2019-2024) & (US\$/Unit)
- Table 10. Global Strobe Beacon Sales by Application (2019-2024) & (K Units)
- Table 11. Global Strobe Beacon Sales Market Share by Application (2019-2024)
- Table 12. Global Strobe Beacon Revenue by Application (2019-2024)
- Table 13. Global Strobe Beacon Revenue Market Share by Application (2019-2024)
- Table 14. Global Strobe Beacon Sale Price by Application (2019-2024) & (US\$/Unit)
- Table 15. Global Strobe Beacon Sales by Company (2019-2024) & (K Units)
- Table 16. Global Strobe Beacon Sales Market Share by Company (2019-2024)
- Table 17. Global Strobe Beacon Revenue by Company (2019-2024) (\$ Millions)
- Table 18. Global Strobe Beacon Revenue Market Share by Company (2019-2024)
- Table 19. Global Strobe Beacon Sale Price by Company (2019-2024) & (US\$/Unit)
- Table 20. Key Manufacturers Strobe Beacon Producing Area Distribution and Sales Area
- Table 21. Players Strobe Beacon Products Offered
- Table 22. Strobe Beacon Concentration Ratio (CR3, CR5 and CR10) & (2019-2024)
- Table 23. New Products and Potential Entrants
- Table 24. Mergers & Acquisitions, Expansion
- Table 25. Global Strobe Beacon Sales by Geographic Region (2019-2024) & (K Units)
- Table 26. Global Strobe Beacon Sales Market Share Geographic Region (2019-2024)
- Table 27. Global Strobe Beacon Revenue by Geographic Region (2019-2024) & (\$ millions)
- Table 28. Global Strobe Beacon Revenue Market Share by Geographic Region (2019-2024)
- Table 29. Global Strobe Beacon Sales by Country/Region (2019-2024) & (K Units)
- Table 30. Global Strobe Beacon Sales Market Share by Country/Region (2019-2024)



- Table 31. Global Strobe Beacon Revenue by Country/Region (2019-2024) & (\$ millions)
- Table 32. Global Strobe Beacon Revenue Market Share by Country/Region (2019-2024)
- Table 33. Americas Strobe Beacon Sales by Country (2019-2024) & (K Units)
- Table 34. Americas Strobe Beacon Sales Market Share by Country (2019-2024)
- Table 35. Americas Strobe Beacon Revenue by Country (2019-2024) & (\$ Millions)
- Table 36. Americas Strobe Beacon Revenue Market Share by Country (2019-2024)
- Table 37. Americas Strobe Beacon Sales by Type (2019-2024) & (K Units)
- Table 38. Americas Strobe Beacon Sales by Application (2019-2024) & (K Units)
- Table 39. APAC Strobe Beacon Sales by Region (2019-2024) & (K Units)
- Table 40. APAC Strobe Beacon Sales Market Share by Region (2019-2024)
- Table 41. APAC Strobe Beacon Revenue by Region (2019-2024) & (\$ Millions)
- Table 42. APAC Strobe Beacon Revenue Market Share by Region (2019-2024)
- Table 43. APAC Strobe Beacon Sales by Type (2019-2024) & (K Units)
- Table 44. APAC Strobe Beacon Sales by Application (2019-2024) & (K Units)
- Table 45. Europe Strobe Beacon Sales by Country (2019-2024) & (K Units)
- Table 46. Europe Strobe Beacon Sales Market Share by Country (2019-2024)
- Table 47. Europe Strobe Beacon Revenue by Country (2019-2024) & (\$ Millions)
- Table 48. Europe Strobe Beacon Revenue Market Share by Country (2019-2024)
- Table 49. Europe Strobe Beacon Sales by Type (2019-2024) & (K Units)
- Table 50. Europe Strobe Beacon Sales by Application (2019-2024) & (K Units)
- Table 51. Middle East & Africa Strobe Beacon Sales by Country (2019-2024) & (K Units)
- Table 52. Middle East & Africa Strobe Beacon Sales Market Share by Country (2019-2024)
- Table 53. Middle East & Africa Strobe Beacon Revenue by Country (2019-2024) & (\$ Millions)
- Table 54. Middle East & Africa Strobe Beacon Revenue Market Share by Country (2019-2024)
- Table 55. Middle East & Africa Strobe Beacon Sales by Type (2019-2024) & (K Units)
- Table 56. Middle East & Africa Strobe Beacon Sales by Application (2019-2024) & (K Units)
- Table 57. Key Market Drivers & Growth Opportunities of Strobe Beacon
- Table 58. Key Market Challenges & Risks of Strobe Beacon
- Table 59. Key Industry Trends of Strobe Beacon
- Table 60. Strobe Beacon Raw Material
- Table 61. Key Suppliers of Raw Materials
- Table 62. Strobe Beacon Distributors List
- Table 63. Strobe Beacon Customer List



- Table 64. Global Strobe Beacon Sales Forecast by Region (2025-2030) & (K Units)
- Table 65. Global Strobe Beacon Revenue Forecast by Region (2025-2030) & (\$ millions)
- Table 66. Americas Strobe Beacon Sales Forecast by Country (2025-2030) & (K Units)
- Table 67. Americas Strobe Beacon Revenue Forecast by Country (2025-2030) & (\$ millions)
- Table 68. APAC Strobe Beacon Sales Forecast by Region (2025-2030) & (K Units)
- Table 69. APAC Strobe Beacon Revenue Forecast by Region (2025-2030) & (\$ millions)
- Table 70. Europe Strobe Beacon Sales Forecast by Country (2025-2030) & (K Units)
- Table 71. Europe Strobe Beacon Revenue Forecast by Country (2025-2030) & (\$ millions)
- Table 72. Middle East & Africa Strobe Beacon Sales Forecast by Country (2025-2030) & (K Units)
- Table 73. Middle East & Africa Strobe Beacon Revenue Forecast by Country (2025-2030) & (\$ millions)
- Table 74. Global Strobe Beacon Sales Forecast by Type (2025-2030) & (K Units)
- Table 75. Global Strobe Beacon Revenue Forecast by Type (2025-2030) & (\$ Millions)
- Table 76. Global Strobe Beacon Sales Forecast by Application (2025-2030) & (K Units)
- Table 77. Global Strobe Beacon Revenue Forecast by Application (2025-2030) & (\$ Millions)
- Table 78. SIRENA S.p.A. Basic Information, Strobe Beacon Manufacturing Base, Sales Area and Its Competitors
- Table 79. SIRENA S.p.A. Strobe Beacon Product Portfolios and Specifications
- Table 80. SIRENA S.p.A. Strobe Beacon Sales (K Units), Revenue (\$ Million), Price (US\$/Unit) and Gross Margin (2019-2024)
- Table 81. SIRENA S.p.A. Main Business
- Table 82. SIRENA S.p.A. Latest Developments
- Table 83. Banner Engineering Basic Information, Strobe Beacon Manufacturing Base, Sales Area and Its Competitors
- Table 84. Banner Engineering Strobe Beacon Product Portfolios and Specifications
- Table 85. Banner Engineering Strobe Beacon Sales (K Units), Revenue (\$ Million),
- Price (US\$/Unit) and Gross Margin (2019-2024)
- Table 86. Banner Engineering Main Business
- Table 87. Banner Engineering Latest Developments
- Table 88. Federal Signal Basic Information, Strobe Beacon Manufacturing Base, Sales Area and Its Competitors
- Table 89. Federal Signal Strobe Beacon Product Portfolios and Specifications
- Table 90. Federal Signal Strobe Beacon Sales (K Units), Revenue (\$ Million), Price



(US\$/Unit) and Gross Margin (2019-2024)

Table 91. Federal Signal Main Business

Table 92. Federal Signal Latest Developments

Table 93. Auer Signal Basic Information, Strobe Beacon Manufacturing Base, Sales Area and Its Competitors

Table 94. Auer Signal Strobe Beacon Product Portfolios and Specifications

Table 95. Auer Signal Strobe Beacon Sales (K Units), Revenue (\$ Million), Price

(US\$/Unit) and Gross Margin (2019-2024)

Table 96. Auer Signal Main Business

Table 97. Auer Signal Latest Developments

Table 98. CAPTRON Electronic Basic Information, Strobe Beacon Manufacturing Base,

Sales Area and Its Competitors

Table 99. CAPTRON Electronic Strobe Beacon Product Portfolios and Specifications

Table 100. CAPTRON Electronic Strobe Beacon Sales (K Units), Revenue (\$ Million),

Price (US\$/Unit) and Gross Margin (2019-2024)

Table 101. CAPTRON Electronic Main Business

Table 102. CAPTRON Electronic Latest Developments

Table 103. QLight Basic Information, Strobe Beacon Manufacturing Base, Sales Area and Its Competitors

Table 104. QLight Strobe Beacon Product Portfolios and Specifications

Table 105. QLight Strobe Beacon Sales (K Units), Revenue (\$ Million), Price (US\$/Unit) and Gross Margin (2019-2024)

Table 106. QLight Main Business

Table 107. QLight Latest Developments

Table 108. DOMO Basic Information, Strobe Beacon Manufacturing Base, Sales Area and Its Competitors

Table 109. DOMO Strobe Beacon Product Portfolios and Specifications

Table 110. DOMO Strobe Beacon Sales (K Units), Revenue (\$ Million), Price (US\$/Unit) and Gross Margin (2019-2024)

Table 111. DOMO Main Business

Table 112. DOMO Latest Developments

Table 113. E2S Warning Signals Basic Information, Strobe Beacon Manufacturing

Base, Sales Area and Its Competitors

Table 114. E2S Warning Signals Strobe Beacon Product Portfolios and Specifications

Table 115. E2S Warning Signals Strobe Beacon Sales (K Units), Revenue (\$ Million),

Price (US\$/Unit) and Gross Margin (2019-2024)

Table 116. E2S Warning Signals Main Business

Table 117. E2S Warning Signals Latest Developments

Table 118. KNTECH Basic Information, Strobe Beacon Manufacturing Base, Sales Area



# and Its Competitors

Table 119. KNTECH Strobe Beacon Product Portfolios and Specifications

Table 120. KNTECH Strobe Beacon Sales (K Units), Revenue (\$ Million), Price

(US\$/Unit) and Gross Margin (2019-2024)

Table 121. KNTECH Main Business

Table 122. KNTECH Latest Developments

Table 123. Nanhua Electronics Basic Information, Strobe Beacon Manufacturing Base,

Sales Area and Its Competitors

Table 124. Nanhua Electronics Strobe Beacon Product Portfolios and Specifications

Table 125. Nanhua Electronics Strobe Beacon Sales (K Units), Revenue (\$ Million),

Price (US\$/Unit) and Gross Margin (2019-2024)

Table 126. Nanhua Electronics Main Business

Table 127. Nanhua Electronics Latest Developments

Table 128. Joiwo Basic Information, Strobe Beacon Manufacturing Base, Sales Area and Its Competitors

Table 129. Joiwo Strobe Beacon Product Portfolios and Specifications

Table 130. Joiwo Strobe Beacon Sales (K Units), Revenue (\$ Million), Price (US\$/Unit) and Gross Margin (2019-2024)

Table 131. Joiwo Main Business

Table 132. Joiwo Latest Developments

Table 133. MA Safety Signal Basic Information, Strobe Beacon Manufacturing Base,

Sales Area and Its Competitors

Table 134. MA Safety Signal Strobe Beacon Product Portfolios and Specifications

Table 135. MA Safety Signal Strobe Beacon Sales (K Units), Revenue (\$ Million), Price

(US\$/Unit) and Gross Margin (2019-2024)

Table 136. MA Safety Signal Main Business

Table 137. MA Safety Signal Latest Developments



# **List Of Figures**

#### LIST OF FIGURES

- Figure 1. Picture of Strobe Beacon
- Figure 2. Strobe Beacon Report Years Considered
- Figure 3. Research Objectives
- Figure 4. Research Methodology
- Figure 5. Research Process and Data Source
- Figure 6. Global Strobe Beacon Sales Growth Rate 2019-2030 (K Units)
- Figure 7. Global Strobe Beacon Revenue Growth Rate 2019-2030 (\$ Millions)
- Figure 8. Strobe Beacon Sales by Region (2019, 2023 & 2030) & (\$ Millions)
- Figure 9. Product Picture of Gas Strobe Beacon
- Figure 10. Product Picture of LED Strobe Beacon
- Figure 11. Global Strobe Beacon Sales Market Share by Type in 2023
- Figure 12. Global Strobe Beacon Revenue Market Share by Type (2019-2024)
- Figure 13. Strobe Beacon Consumed in Emergency Vehicle Lighting
- Figure 14. Global Strobe Beacon Market: Emergency Vehicle Lighting (2019-2024) & (K Units)
- Figure 15. Strobe Beacon Consumed in Traffic Signals
- Figure 16. Global Strobe Beacon Market: Traffic Signals (2019-2024) & (K Units)
- Figure 17. Strobe Beacon Consumed in Others
- Figure 18. Global Strobe Beacon Market: Others (2019-2024) & (K Units)
- Figure 19. Global Strobe Beacon Sales Market Share by Application (2023)
- Figure 20. Global Strobe Beacon Revenue Market Share by Application in 2023
- Figure 21. Strobe Beacon Sales Market by Company in 2023 (K Units)
- Figure 22. Global Strobe Beacon Sales Market Share by Company in 2023
- Figure 23. Strobe Beacon Revenue Market by Company in 2023 (\$ Million)
- Figure 24. Global Strobe Beacon Revenue Market Share by Company in 2023
- Figure 25. Global Strobe Beacon Sales Market Share by Geographic Region (2019-2024)
- Figure 26. Global Strobe Beacon Revenue Market Share by Geographic Region in 2023
- Figure 27. Americas Strobe Beacon Sales 2019-2024 (K Units)
- Figure 28. Americas Strobe Beacon Revenue 2019-2024 (\$ Millions)
- Figure 29. APAC Strobe Beacon Sales 2019-2024 (K Units)
- Figure 30. APAC Strobe Beacon Revenue 2019-2024 (\$ Millions)
- Figure 31. Europe Strobe Beacon Sales 2019-2024 (K Units)
- Figure 32. Europe Strobe Beacon Revenue 2019-2024 (\$ Millions)
- Figure 33. Middle East & Africa Strobe Beacon Sales 2019-2024 (K Units)



- Figure 34. Middle East & Africa Strobe Beacon Revenue 2019-2024 (\$ Millions)
- Figure 35. Americas Strobe Beacon Sales Market Share by Country in 2023
- Figure 36. Americas Strobe Beacon Revenue Market Share by Country in 2023
- Figure 37. Americas Strobe Beacon Sales Market Share by Type (2019-2024)
- Figure 38. Americas Strobe Beacon Sales Market Share by Application (2019-2024)
- Figure 39. United States Strobe Beacon Revenue Growth 2019-2024 (\$ Millions)
- Figure 40. Canada Strobe Beacon Revenue Growth 2019-2024 (\$ Millions)
- Figure 41. Mexico Strobe Beacon Revenue Growth 2019-2024 (\$ Millions)
- Figure 42. Brazil Strobe Beacon Revenue Growth 2019-2024 (\$ Millions)
- Figure 43. APAC Strobe Beacon Sales Market Share by Region in 2023
- Figure 44. APAC Strobe Beacon Revenue Market Share by Regions in 2023
- Figure 45. APAC Strobe Beacon Sales Market Share by Type (2019-2024)
- Figure 46. APAC Strobe Beacon Sales Market Share by Application (2019-2024)
- Figure 47. China Strobe Beacon Revenue Growth 2019-2024 (\$ Millions)
- Figure 48. Japan Strobe Beacon Revenue Growth 2019-2024 (\$ Millions)
- Figure 49. South Korea Strobe Beacon Revenue Growth 2019-2024 (\$ Millions)
- Figure 50. Southeast Asia Strobe Beacon Revenue Growth 2019-2024 (\$ Millions)
- Figure 51. India Strobe Beacon Revenue Growth 2019-2024 (\$ Millions)
- Figure 52. Australia Strobe Beacon Revenue Growth 2019-2024 (\$ Millions)
- Figure 53. China Taiwan Strobe Beacon Revenue Growth 2019-2024 (\$ Millions)
- Figure 54. Europe Strobe Beacon Sales Market Share by Country in 2023
- Figure 55. Europe Strobe Beacon Revenue Market Share by Country in 2023
- Figure 56. Europe Strobe Beacon Sales Market Share by Type (2019-2024)
- Figure 57. Europe Strobe Beacon Sales Market Share by Application (2019-2024)
- Figure 58. Germany Strobe Beacon Revenue Growth 2019-2024 (\$ Millions)
- Figure 59. France Strobe Beacon Revenue Growth 2019-2024 (\$ Millions)
- Figure 60. UK Strobe Beacon Revenue Growth 2019-2024 (\$ Millions)
- Figure 61. Italy Strobe Beacon Revenue Growth 2019-2024 (\$ Millions)
- Figure 62. Russia Strobe Beacon Revenue Growth 2019-2024 (\$ Millions)
- Figure 63. Middle East & Africa Strobe Beacon Sales Market Share by Country in 2023
- Figure 64. Middle East & Africa Strobe Beacon Revenue Market Share by Country in 2023
- Figure 65. Middle East & Africa Strobe Beacon Sales Market Share by Type (2019-2024)
- Figure 66. Middle East & Africa Strobe Beacon Sales Market Share by Application (2019-2024)
- Figure 67. Egypt Strobe Beacon Revenue Growth 2019-2024 (\$ Millions)
- Figure 68. South Africa Strobe Beacon Revenue Growth 2019-2024 (\$ Millions)
- Figure 69. Israel Strobe Beacon Revenue Growth 2019-2024 (\$ Millions)



- Figure 70. Turkey Strobe Beacon Revenue Growth 2019-2024 (\$ Millions)
- Figure 71. GCC Country Strobe Beacon Revenue Growth 2019-2024 (\$ Millions)
- Figure 72. Manufacturing Cost Structure Analysis of Strobe Beacon in 2023
- Figure 73. Manufacturing Process Analysis of Strobe Beacon
- Figure 74. Industry Chain Structure of Strobe Beacon
- Figure 75. Channels of Distribution
- Figure 76. Global Strobe Beacon Sales Market Forecast by Region (2025-2030)
- Figure 77. Global Strobe Beacon Revenue Market Share Forecast by Region (2025-2030)
- Figure 78. Global Strobe Beacon Sales Market Share Forecast by Type (2025-2030)
- Figure 79. Global Strobe Beacon Revenue Market Share Forecast by Type (2025-2030)
- Figure 80. Global Strobe Beacon Sales Market Share Forecast by Application (2025-2030)
- Figure 81. Global Strobe Beacon Revenue Market Share Forecast by Application (2025-2030)



## I would like to order

Product name: Global Strobe Beacon Market Growth 2024-2030

Product link: <a href="https://marketpublishers.com/r/G5C289805EF3EN.html">https://marketpublishers.com/r/G5C289805EF3EN.html</a>

Price: US\$ 3,660.00 (Single User License / Electronic Delivery)

If you want to order Corporate License or Hard Copy, please, contact our Customer

Service:

info@marketpublishers.com

# **Payment**

To pay by Credit Card (Visa, MasterCard, American Express, PayPal), please, click button on product page <a href="https://marketpublishers.com/r/G5C289805EF3EN.html">https://marketpublishers.com/r/G5C289805EF3EN.html</a>

To pay by Wire Transfer, please, fill in your contact details in the form below:

First name:	
Last name:	
Email:	
Company:	
Address:	
City:	
Zip code:	
Country:	
Tel:	
Fax:	
Your message:	
	**All fields are required
	Custumer signature

Please, note that by ordering from marketpublishers.com you are agreeing to our Terms & Conditions at <a href="https://marketpublishers.com/docs/terms.html">https://marketpublishers.com/docs/terms.html</a>

To place an order via fax simply print this form, fill in the information below and fax the completed form to +44 20 7900 3970