

## Global Strawberry Fertilizer Market Growth 2023-2029

https://marketpublishers.com/r/G627763A3C66EN.html

Date: August 2023

Pages: 109

Price: US\$ 3,660.00 (Single User License)

ID: G627763A3C66EN

### **Abstracts**

The report requires updating with new data and is sent in 48 hours after order is placed.

According to our (LP Info Research) latest study, the global Strawberry Fertilizer market size was valued at US\$ 361 million in 2022. With growing demand in downstream market and recovery from influence of COVID-19 and the Russia-Ukraine War, the Strawberry Fertilizer is forecast to a readjusted size of US\$ 450.5 million by 2029 with a CAGR of 3.2% during review period.

The research report highlights the growth potential of the global Strawberry Fertilizer market. With recovery from influence of COVID-19 and the Russia-Ukraine War, Strawberry Fertilizer are expected to show stable growth in the future market. However, product differentiation, reducing costs, and supply chain optimization remain crucial for the widespread adoption of Strawberry Fertilizer. Market players need to invest in research and development, forge strategic partnerships, and align their offerings with evolving consumer preferences to capitalize on the immense opportunities presented by the Strawberry Fertilizer market.

#### Key Features:

The report on Strawberry Fertilizer market reflects various aspects and provide valuable insights into the industry.

Market Size and Growth: The research report provide an overview of the current size and growth of the Strawberry Fertilizer market. It may include historical data, market segmentation by Type (e.g., Naturally Prepared, Chemical Synthesis), and regional breakdowns.

Market Drivers and Challenges: The report can identify and analyse the factors driving



the growth of the Strawberry Fertilizer market, such as government regulations, environmental concerns, technological advancements, and changing consumer preferences. It can also highlight the challenges faced by the industry, including infrastructure limitations, range anxiety, and high upfront costs.

Competitive Landscape: The research report provides analysis of the competitive landscape within the Strawberry Fertilizer market. It includes profiles of key players, their market share, strategies, and product offerings. The report can also highlight emerging players and their potential impact on the market.

Technological Developments: The research report can delve into the latest technological developments in the Strawberry Fertilizer industry. This include advancements in Strawberry Fertilizer technology, Strawberry Fertilizer new entrants, Strawberry Fertilizer new investment, and other innovations that are shaping the future of Strawberry Fertilizer.

Downstream Procumbent Preference: The report can shed light on customer procumbent behaviour and adoption trends in the Strawberry Fertilizer market. It includes factors influencing customer 'purchasing decisions, preferences for Strawberry Fertilizer product.

Government Policies and Incentives: The research report analyse the impact of government policies and incentives on the Strawberry Fertilizer market. This may include an assessment of regulatory frameworks, subsidies, tax incentives, and other measures aimed at promoting Strawberry Fertilizer market. The report also evaluates the effectiveness of these policies in driving market growth.

Environmental Impact and Sustainability: The research report assess the environmental impact and sustainability aspects of the Strawberry Fertilizer market.

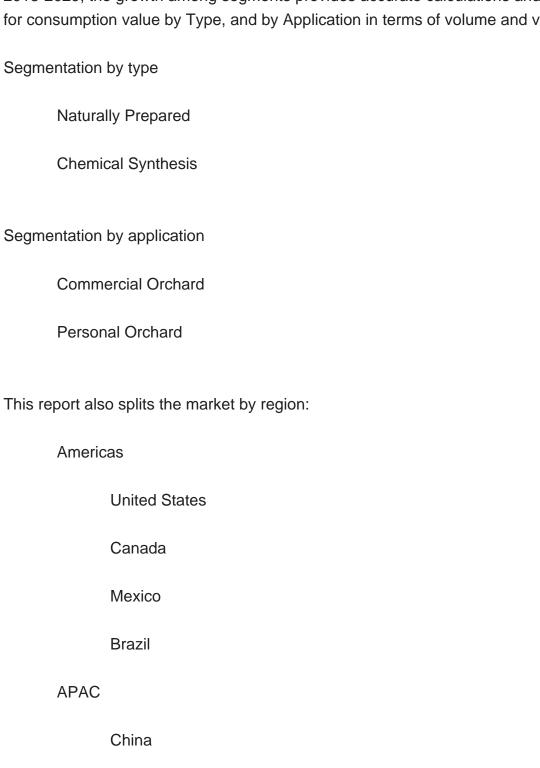
Market Forecasts and Future Outlook: Based on the analysis conducted, the research report provide market forecasts and outlook for the Strawberry Fertilizer industry. This includes projections of market size, growth rates, regional trends, and predictions on technological advancements and policy developments.

Recommendations and Opportunities: The report conclude with recommendations for industry stakeholders, policymakers, and investors. It highlights potential opportunities for market players to capitalize on emerging trends, overcome challenges, and contribute to the growth and development of the Strawberry Fertilizer market.



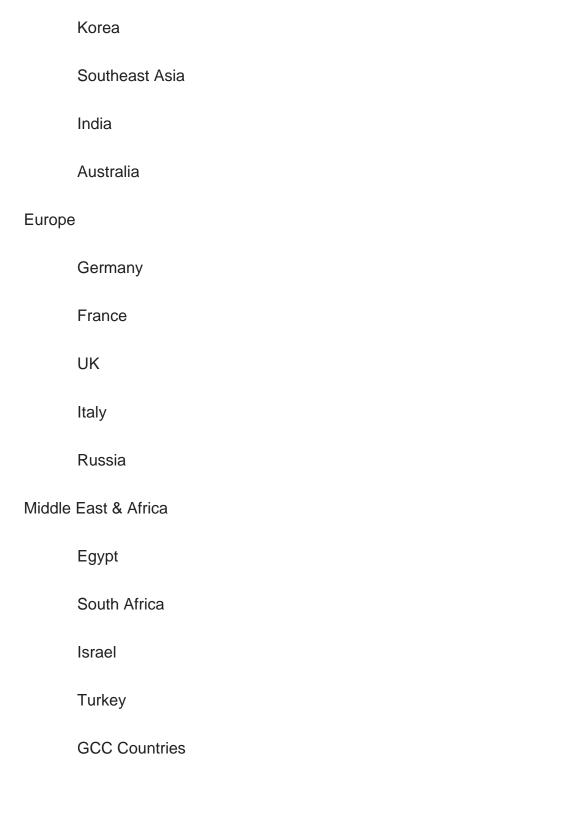
#### Market Segmentation:

Strawberry Fertilizer market is split by Type and by Application. For the period 2018-2029, the growth among segments provides accurate calculations and forecasts for consumption value by Type, and by Application in terms of volume and value.



Japan

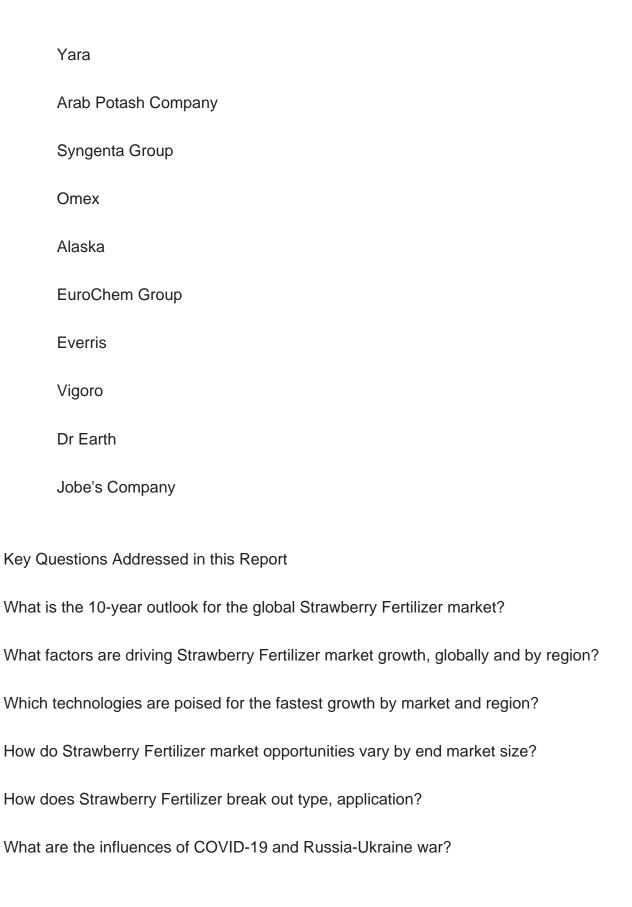




The below companies that are profiled have been selected based on inputs gathered from primary experts and analyzing the company's coverage, product portfolio, its market penetration.

Haifa Chemicals







#### **Contents**

#### 1 SCOPE OF THE REPORT

- 1.1 Market Introduction
- 1.2 Years Considered
- 1.3 Research Objectives
- 1.4 Market Research Methodology
- 1.5 Research Process and Data Source
- 1.6 Economic Indicators
- 1.7 Currency Considered
- 1.8 Market Estimation Caveats

#### **2 EXECUTIVE SUMMARY**

- 2.1 World Market Overview
  - 2.1.1 Global Strawberry Fertilizer Annual Sales 2018-2029
- 2.1.2 World Current & Future Analysis for Strawberry Fertilizer by Geographic Region, 2018, 2022 & 2029
- 2.1.3 World Current & Future Analysis for Strawberry Fertilizer by Country/Region, 2018, 2022 & 2029
- 2.2 Strawberry Fertilizer Segment by Type
  - 2.2.1 Naturally Prepared
  - 2.2.2 Chemical Synthesis
- 2.3 Strawberry Fertilizer Sales by Type
  - 2.3.1 Global Strawberry Fertilizer Sales Market Share by Type (2018-2023)
  - 2.3.2 Global Strawberry Fertilizer Revenue and Market Share by Type (2018-2023)
  - 2.3.3 Global Strawberry Fertilizer Sale Price by Type (2018-2023)
- 2.4 Strawberry Fertilizer Segment by Application
  - 2.4.1 Commercial Orchard
  - 2.4.2 Personal Orchard
- 2.5 Strawberry Fertilizer Sales by Application
  - 2.5.1 Global Strawberry Fertilizer Sale Market Share by Application (2018-2023)
- 2.5.2 Global Strawberry Fertilizer Revenue and Market Share by Application (2018-2023)
  - 2.5.3 Global Strawberry Fertilizer Sale Price by Application (2018-2023)

#### 3 GLOBAL STRAWBERRY FERTILIZER BY COMPANY



- 3.1 Global Strawberry Fertilizer Breakdown Data by Company
  - 3.1.1 Global Strawberry Fertilizer Annual Sales by Company (2018-2023)
  - 3.1.2 Global Strawberry Fertilizer Sales Market Share by Company (2018-2023)
- 3.2 Global Strawberry Fertilizer Annual Revenue by Company (2018-2023)
  - 3.2.1 Global Strawberry Fertilizer Revenue by Company (2018-2023)
  - 3.2.2 Global Strawberry Fertilizer Revenue Market Share by Company (2018-2023)
- 3.3 Global Strawberry Fertilizer Sale Price by Company
- 3.4 Key Manufacturers Strawberry Fertilizer Producing Area Distribution, Sales Area, Product Type
- 3.4.1 Key Manufacturers Strawberry Fertilizer Product Location Distribution
- 3.4.2 Players Strawberry Fertilizer Products Offered
- 3.5 Market Concentration Rate Analysis
  - 3.5.1 Competition Landscape Analysis
  - 3.5.2 Concentration Ratio (CR3, CR5 and CR10) & (2018-2023)
- 3.6 New Products and Potential Entrants
- 3.7 Mergers & Acquisitions, Expansion

# 4 WORLD HISTORIC REVIEW FOR STRAWBERRY FERTILIZER BY GEOGRAPHIC REGION

- 4.1 World Historic Strawberry Fertilizer Market Size by Geographic Region (2018-2023)
- 4.1.1 Global Strawberry Fertilizer Annual Sales by Geographic Region (2018-2023)
- 4.1.2 Global Strawberry Fertilizer Annual Revenue by Geographic Region (2018-2023)
- 4.2 World Historic Strawberry Fertilizer Market Size by Country/Region (2018-2023)
  - 4.2.1 Global Strawberry Fertilizer Annual Sales by Country/Region (2018-2023)
  - 4.2.2 Global Strawberry Fertilizer Annual Revenue by Country/Region (2018-2023)
- 4.3 Americas Strawberry Fertilizer Sales Growth
- 4.4 APAC Strawberry Fertilizer Sales Growth
- 4.5 Europe Strawberry Fertilizer Sales Growth
- 4.6 Middle East & Africa Strawberry Fertilizer Sales Growth

#### **5 AMERICAS**

- 5.1 Americas Strawberry Fertilizer Sales by Country
  - 5.1.1 Americas Strawberry Fertilizer Sales by Country (2018-2023)
  - 5.1.2 Americas Strawberry Fertilizer Revenue by Country (2018-2023)
- 5.2 Americas Strawberry Fertilizer Sales by Type
- 5.3 Americas Strawberry Fertilizer Sales by Application
- 5.4 United States



- 5.5 Canada
- 5.6 Mexico
- 5.7 Brazil

#### 6 APAC

- 6.1 APAC Strawberry Fertilizer Sales by Region
  - 6.1.1 APAC Strawberry Fertilizer Sales by Region (2018-2023)
  - 6.1.2 APAC Strawberry Fertilizer Revenue by Region (2018-2023)
- 6.2 APAC Strawberry Fertilizer Sales by Type
- 6.3 APAC Strawberry Fertilizer Sales by Application
- 6.4 China
- 6.5 Japan
- 6.6 South Korea
- 6.7 Southeast Asia
- 6.8 India
- 6.9 Australia
- 6.10 China Taiwan

#### **7 EUROPE**

- 7.1 Europe Strawberry Fertilizer by Country
  - 7.1.1 Europe Strawberry Fertilizer Sales by Country (2018-2023)
  - 7.1.2 Europe Strawberry Fertilizer Revenue by Country (2018-2023)
- 7.2 Europe Strawberry Fertilizer Sales by Type
- 7.3 Europe Strawberry Fertilizer Sales by Application
- 7.4 Germany
- 7.5 France
- 7.6 UK
- 7.7 Italy
- 7.8 Russia

#### **8 MIDDLE EAST & AFRICA**

- 8.1 Middle East & Africa Strawberry Fertilizer by Country
  - 8.1.1 Middle East & Africa Strawberry Fertilizer Sales by Country (2018-2023)
  - 8.1.2 Middle East & Africa Strawberry Fertilizer Revenue by Country (2018-2023)
- 8.2 Middle East & Africa Strawberry Fertilizer Sales by Type
- 8.3 Middle East & Africa Strawberry Fertilizer Sales by Application



- 8.4 Egypt
- 8.5 South Africa
- 8.6 Israel
- 8.7 Turkey
- 8.8 GCC Countries

#### 9 MARKET DRIVERS, CHALLENGES AND TRENDS

- 9.1 Market Drivers & Growth Opportunities
- 9.2 Market Challenges & Risks
- 9.3 Industry Trends

#### 10 MANUFACTURING COST STRUCTURE ANALYSIS

- 10.1 Raw Material and Suppliers
- 10.2 Manufacturing Cost Structure Analysis of Strawberry Fertilizer
- 10.3 Manufacturing Process Analysis of Strawberry Fertilizer
- 10.4 Industry Chain Structure of Strawberry Fertilizer

#### 11 MARKETING, DISTRIBUTORS AND CUSTOMER

- 11.1 Sales Channel
  - 11.1.1 Direct Channels
  - 11.1.2 Indirect Channels
- 11.2 Strawberry Fertilizer Distributors
- 11.3 Strawberry Fertilizer Customer

## 12 WORLD FORECAST REVIEW FOR STRAWBERRY FERTILIZER BY GEOGRAPHIC REGION

- 12.1 Global Strawberry Fertilizer Market Size Forecast by Region
  - 12.1.1 Global Strawberry Fertilizer Forecast by Region (2024-2029)
  - 12.1.2 Global Strawberry Fertilizer Annual Revenue Forecast by Region (2024-2029)
- 12.2 Americas Forecast by Country
- 12.3 APAC Forecast by Region
- 12.4 Europe Forecast by Country
- 12.5 Middle East & Africa Forecast by Country
- 12.6 Global Strawberry Fertilizer Forecast by Type
- 12.7 Global Strawberry Fertilizer Forecast by Application



#### 13 KEY PLAYERS ANALYSIS

- 13.1 Haifa Chemicals
  - 13.1.1 Haifa Chemicals Company Information
  - 13.1.2 Haifa Chemicals Strawberry Fertilizer Product Portfolios and Specifications
- 13.1.3 Haifa Chemicals Strawberry Fertilizer Sales, Revenue, Price and Gross Margin (2018-2023)
  - 13.1.4 Haifa Chemicals Main Business Overview
  - 13.1.5 Haifa Chemicals Latest Developments
- 13.2 Yara
  - 13.2.1 Yara Company Information
  - 13.2.2 Yara Strawberry Fertilizer Product Portfolios and Specifications
- 13.2.3 Yara Strawberry Fertilizer Sales, Revenue, Price and Gross Margin (2018-2023)
  - 13.2.4 Yara Main Business Overview
  - 13.2.5 Yara Latest Developments
- 13.3 Arab Potash Company
  - 13.3.1 Arab Potash Company Company Information
- 13.3.2 Arab Potash Company Strawberry Fertilizer Product Portfolios and Specifications
- 13.3.3 Arab Potash Company Strawberry Fertilizer Sales, Revenue, Price and Gross Margin (2018-2023)
  - 13.3.4 Arab Potash Company Main Business Overview
  - 13.3.5 Arab Potash Company Latest Developments
- 13.4 Syngenta Group
  - 13.4.1 Syngenta Group Company Information
  - 13.4.2 Syngenta Group Strawberry Fertilizer Product Portfolios and Specifications
- 13.4.3 Syngenta Group Strawberry Fertilizer Sales, Revenue, Price and Gross Margin (2018-2023)
  - 13.4.4 Syngenta Group Main Business Overview
  - 13.4.5 Syngenta Group Latest Developments
- 13.5 Omex
  - 13.5.1 Omex Company Information
  - 13.5.2 Omex Strawberry Fertilizer Product Portfolios and Specifications
- 13.5.3 Omex Strawberry Fertilizer Sales, Revenue, Price and Gross Margin (2018-2023)
  - 13.5.4 Omex Main Business Overview
  - 13.5.5 Omex Latest Developments



- 13.6 Alaska
  - 13.6.1 Alaska Company Information
  - 13.6.2 Alaska Strawberry Fertilizer Product Portfolios and Specifications
- 13.6.3 Alaska Strawberry Fertilizer Sales, Revenue, Price and Gross Margin (2018-2023)
  - 13.6.4 Alaska Main Business Overview
  - 13.6.5 Alaska Latest Developments
- 13.7 EuroChem Group
  - 13.7.1 EuroChem Group Company Information
  - 13.7.2 EuroChem Group Strawberry Fertilizer Product Portfolios and Specifications
- 13.7.3 EuroChem Group Strawberry Fertilizer Sales, Revenue, Price and Gross Margin (2018-2023)
  - 13.7.4 EuroChem Group Main Business Overview
  - 13.7.5 EuroChem Group Latest Developments
- 13.8 Everris
  - 13.8.1 Everris Company Information
  - 13.8.2 Everris Strawberry Fertilizer Product Portfolios and Specifications
- 13.8.3 Everris Strawberry Fertilizer Sales, Revenue, Price and Gross Margin (2018-2023)
  - 13.8.4 Everris Main Business Overview
  - 13.8.5 Everris Latest Developments
- 13.9 Vigoro
  - 13.9.1 Vigoro Company Information
- 13.9.2 Vigoro Strawberry Fertilizer Product Portfolios and Specifications
- 13.9.3 Vigoro Strawberry Fertilizer Sales, Revenue, Price and Gross Margin (2018-2023)
  - 13.9.4 Vigoro Main Business Overview
  - 13.9.5 Vigoro Latest Developments
- 13.10 Dr Earth
  - 13.10.1 Dr Earth Company Information
  - 13.10.2 Dr Earth Strawberry Fertilizer Product Portfolios and Specifications
- 13.10.3 Dr Earth Strawberry Fertilizer Sales, Revenue, Price and Gross Margin (2018-2023)
  - 13.10.4 Dr Earth Main Business Overview
  - 13.10.5 Dr Earth Latest Developments
- 13.11 Jobe's Company
  - 13.11.1 Jobe's Company Company Information
- 13.11.2 Jobe's Company Strawberry Fertilizer Product Portfolios and Specifications
- 13.11.3 Jobe's Company Strawberry Fertilizer Sales, Revenue, Price and Gross



Margin (2018-2023)

13.11.4 Jobe's Company Main Business Overview13.11.5 Jobe's Company Latest Developments

#### 14 RESEARCH FINDINGS AND CONCLUSION



#### **List Of Tables**

#### LIST OF TABLES

- Table 1. Strawberry Fertilizer Annual Sales CAGR by Geographic Region (2018, 2022 &
- 2029) & (\$ millions)
- Table 2. Strawberry Fertilizer Annual Sales CAGR by Country/Region (2018, 2022 &
- 2029) & (\$ millions)
- Table 3. Major Players of Naturally Prepared
- Table 4. Major Players of Chemical Synthesis
- Table 5. Global Strawberry Fertilizer Sales by Type (2018-2023) & (Tons)
- Table 6. Global Strawberry Fertilizer Sales Market Share by Type (2018-2023)
- Table 7. Global Strawberry Fertilizer Revenue by Type (2018-2023) & (\$ million)
- Table 8. Global Strawberry Fertilizer Revenue Market Share by Type (2018-2023)
- Table 9. Global Strawberry Fertilizer Sale Price by Type (2018-2023) & (US\$/Ton)
- Table 10. Global Strawberry Fertilizer Sales by Application (2018-2023) & (Tons)
- Table 11. Global Strawberry Fertilizer Sales Market Share by Application (2018-2023)
- Table 12. Global Strawberry Fertilizer Revenue by Application (2018-2023)
- Table 13. Global Strawberry Fertilizer Revenue Market Share by Application (2018-2023)
- Table 14. Global Strawberry Fertilizer Sale Price by Application (2018-2023) & (US\$/Ton)
- Table 15. Global Strawberry Fertilizer Sales by Company (2018-2023) & (Tons)
- Table 16. Global Strawberry Fertilizer Sales Market Share by Company (2018-2023)
- Table 17. Global Strawberry Fertilizer Revenue by Company (2018-2023) (\$ Millions)
- Table 18. Global Strawberry Fertilizer Revenue Market Share by Company (2018-2023)
- Table 19. Global Strawberry Fertilizer Sale Price by Company (2018-2023) & (US\$/Ton)
- Table 20. Key Manufacturers Strawberry Fertilizer Producing Area Distribution and Sales Area
- Table 21. Players Strawberry Fertilizer Products Offered
- Table 22. Strawberry Fertilizer Concentration Ratio (CR3, CR5 and CR10) & (2018-2023)
- Table 23. New Products and Potential Entrants
- Table 24. Mergers & Acquisitions, Expansion
- Table 25. Global Strawberry Fertilizer Sales by Geographic Region (2018-2023) & (Tons)
- Table 26. Global Strawberry Fertilizer Sales Market Share Geographic Region (2018-2023)
- Table 27. Global Strawberry Fertilizer Revenue by Geographic Region (2018-2023) & (\$



#### millions)

- Table 28. Global Strawberry Fertilizer Revenue Market Share by Geographic Region (2018-2023)
- Table 29. Global Strawberry Fertilizer Sales by Country/Region (2018-2023) & (Tons)
- Table 30. Global Strawberry Fertilizer Sales Market Share by Country/Region (2018-2023)
- Table 31. Global Strawberry Fertilizer Revenue by Country/Region (2018-2023) & (\$ millions)
- Table 32. Global Strawberry Fertilizer Revenue Market Share by Country/Region (2018-2023)
- Table 33. Americas Strawberry Fertilizer Sales by Country (2018-2023) & (Tons)
- Table 34. Americas Strawberry Fertilizer Sales Market Share by Country (2018-2023)
- Table 35. Americas Strawberry Fertilizer Revenue by Country (2018-2023) & (\$ Millions)
- Table 36. Americas Strawberry Fertilizer Revenue Market Share by Country (2018-2023)
- Table 37. Americas Strawberry Fertilizer Sales by Type (2018-2023) & (Tons)
- Table 38. Americas Strawberry Fertilizer Sales by Application (2018-2023) & (Tons)
- Table 39. APAC Strawberry Fertilizer Sales by Region (2018-2023) & (Tons)
- Table 40. APAC Strawberry Fertilizer Sales Market Share by Region (2018-2023)
- Table 41. APAC Strawberry Fertilizer Revenue by Region (2018-2023) & (\$ Millions)
- Table 42. APAC Strawberry Fertilizer Revenue Market Share by Region (2018-2023)
- Table 43. APAC Strawberry Fertilizer Sales by Type (2018-2023) & (Tons)
- Table 44. APAC Strawberry Fertilizer Sales by Application (2018-2023) & (Tons)
- Table 45. Europe Strawberry Fertilizer Sales by Country (2018-2023) & (Tons)
- Table 46. Europe Strawberry Fertilizer Sales Market Share by Country (2018-2023)
- Table 47. Europe Strawberry Fertilizer Revenue by Country (2018-2023) & (\$ Millions)
- Table 48. Europe Strawberry Fertilizer Revenue Market Share by Country (2018-2023)
- Table 49. Europe Strawberry Fertilizer Sales by Type (2018-2023) & (Tons)
- Table 50. Europe Strawberry Fertilizer Sales by Application (2018-2023) & (Tons)
- Table 51. Middle East & Africa Strawberry Fertilizer Sales by Country (2018-2023) & (Tons)
- Table 52. Middle East & Africa Strawberry Fertilizer Sales Market Share by Country (2018-2023)
- Table 53. Middle East & Africa Strawberry Fertilizer Revenue by Country (2018-2023) & (\$ Millions)
- Table 54. Middle East & Africa Strawberry Fertilizer Revenue Market Share by Country (2018-2023)
- Table 55. Middle East & Africa Strawberry Fertilizer Sales by Type (2018-2023) &



#### (Tons)

- Table 56. Middle East & Africa Strawberry Fertilizer Sales by Application (2018-2023) & (Tons)
- Table 57. Key Market Drivers & Growth Opportunities of Strawberry Fertilizer
- Table 58. Key Market Challenges & Risks of Strawberry Fertilizer
- Table 59. Key Industry Trends of Strawberry Fertilizer
- Table 60. Strawberry Fertilizer Raw Material
- Table 61. Key Suppliers of Raw Materials
- Table 62. Strawberry Fertilizer Distributors List
- Table 63. Strawberry Fertilizer Customer List
- Table 64. Global Strawberry Fertilizer Sales Forecast by Region (2024-2029) & (Tons)
- Table 65. Global Strawberry Fertilizer Revenue Forecast by Region (2024-2029) & (\$ millions)
- Table 66. Americas Strawberry Fertilizer Sales Forecast by Country (2024-2029) & (Tons)
- Table 67. Americas Strawberry Fertilizer Revenue Forecast by Country (2024-2029) & (\$ millions)
- Table 68. APAC Strawberry Fertilizer Sales Forecast by Region (2024-2029) & (Tons)
- Table 69. APAC Strawberry Fertilizer Revenue Forecast by Region (2024-2029) & (\$ millions)
- Table 70. Europe Strawberry Fertilizer Sales Forecast by Country (2024-2029) & (Tons)
- Table 71. Europe Strawberry Fertilizer Revenue Forecast by Country (2024-2029) & (\$ millions)
- Table 72. Middle East & Africa Strawberry Fertilizer Sales Forecast by Country (2024-2029) & (Tons)
- Table 73. Middle East & Africa Strawberry Fertilizer Revenue Forecast by Country (2024-2029) & (\$ millions)
- Table 74. Global Strawberry Fertilizer Sales Forecast by Type (2024-2029) & (Tons)
- Table 75. Global Strawberry Fertilizer Revenue Forecast by Type (2024-2029) & (\$ Millions)
- Table 76. Global Strawberry Fertilizer Sales Forecast by Application (2024-2029) & (Tons)
- Table 77. Global Strawberry Fertilizer Revenue Forecast by Application (2024-2029) & (\$ Millions)
- Table 78. Haifa Chemicals Basic Information, Strawberry Fertilizer Manufacturing Base, Sales Area and Its Competitors
- Table 79. Haifa Chemicals Strawberry Fertilizer Product Portfolios and Specifications
- Table 80. Haifa Chemicals Strawberry Fertilizer Sales (Tons), Revenue (\$ Million), Price (US\$/Ton) and Gross Margin (2018-2023)



Table 81. Haifa Chemicals Main Business

Table 82. Haifa Chemicals Latest Developments

Table 83. Yara Basic Information, Strawberry Fertilizer Manufacturing Base, Sales Area and Its Competitors

Table 84. Yara Strawberry Fertilizer Product Portfolios and Specifications

Table 85. Yara Strawberry Fertilizer Sales (Tons), Revenue (\$ Million), Price (US\$/Ton) and Gross Margin (2018-2023)

Table 86. Yara Main Business

Table 87. Yara Latest Developments

Table 88. Arab Potash Company Basic Information, Strawberry Fertilizer Manufacturing Base, Sales Area and Its Competitors

Table 89. Arab Potash Company Strawberry Fertilizer Product Portfolios and Specifications

Table 90. Arab Potash Company Strawberry Fertilizer Sales (Tons), Revenue (\$ Million), Price (US\$/Ton) and Gross Margin (2018-2023)

Table 91. Arab Potash Company Main Business

Table 92. Arab Potash Company Latest Developments

Table 93. Syngenta Group Basic Information, Strawberry Fertilizer Manufacturing Base, Sales Area and Its Competitors

Table 94. Syngenta Group Strawberry Fertilizer Product Portfolios and Specifications

Table 95. Syngenta Group Strawberry Fertilizer Sales (Tons), Revenue (\$ Million), Price (US\$/Ton) and Gross Margin (2018-2023)

Table 96. Syngenta Group Main Business

Table 97. Syngenta Group Latest Developments

Table 98. Omex Basic Information, Strawberry Fertilizer Manufacturing Base, Sales Area and Its Competitors

Table 99. Omex Strawberry Fertilizer Product Portfolios and Specifications

Table 100. Omex Strawberry Fertilizer Sales (Tons), Revenue (\$ Million), Price

(US\$/Ton) and Gross Margin (2018-2023)

Table 101. Omex Main Business

Table 102. Omex Latest Developments

Table 103. Alaska Basic Information, Strawberry Fertilizer Manufacturing Base, Sales Area and Its Competitors

Table 104. Alaska Strawberry Fertilizer Product Portfolios and Specifications

Table 105. Alaska Strawberry Fertilizer Sales (Tons), Revenue (\$ Million), Price

(US\$/Ton) and Gross Margin (2018-2023)

Table 106. Alaska Main Business

Table 107. Alaska Latest Developments

Table 108. EuroChem Group Basic Information, Strawberry Fertilizer Manufacturing



Base, Sales Area and Its Competitors

Table 109. EuroChem Group Strawberry Fertilizer Product Portfolios and Specifications

Table 110. EuroChem Group Strawberry Fertilizer Sales (Tons), Revenue (\$ Million),

Price (US\$/Ton) and Gross Margin (2018-2023)

Table 111. EuroChem Group Main Business

Table 112. EuroChem Group Latest Developments

Table 113. Everris Basic Information, Strawberry Fertilizer Manufacturing Base, Sales Area and Its Competitors

Table 114. Everris Strawberry Fertilizer Product Portfolios and Specifications

Table 115. Everris Strawberry Fertilizer Sales (Tons), Revenue (\$ Million), Price

(US\$/Ton) and Gross Margin (2018-2023)

Table 116. Everris Main Business

Table 117. Everris Latest Developments

Table 118. Vigoro Basic Information, Strawberry Fertilizer Manufacturing Base, Sales Area and Its Competitors

Table 119. Vigoro Strawberry Fertilizer Product Portfolios and Specifications

Table 120. Vigoro Strawberry Fertilizer Sales (Tons), Revenue (\$ Million), Price

(US\$/Ton) and Gross Margin (2018-2023)

Table 121. Vigoro Main Business

Table 122. Vigoro Latest Developments

Table 123. Dr Earth Basic Information, Strawberry Fertilizer Manufacturing Base, Sales Area and Its Competitors

Table 124. Dr Earth Strawberry Fertilizer Product Portfolios and Specifications

Table 125. Dr Earth Strawberry Fertilizer Sales (Tons), Revenue (\$ Million), Price

(US\$/Ton) and Gross Margin (2018-2023)

Table 126. Dr Earth Main Business

Table 127. Dr Earth Latest Developments

Table 128. Jobe's Company Basic Information, Strawberry Fertilizer Manufacturing

Base, Sales Area and Its Competitors

Table 129. Jobe's Company Strawberry Fertilizer Product Portfolios and Specifications

Table 130. Jobe's Company Strawberry Fertilizer Sales (Tons), Revenue (\$ Million),

Price (US\$/Ton) and Gross Margin (2018-2023)

Table 131. Jobe's Company Main Business

Table 132. Jobe's Company Latest Developments



### **List Of Figures**

#### **LIST OF FIGURES**

- Figure 1. Picture of Strawberry Fertilizer
- Figure 2. Strawberry Fertilizer Report Years Considered
- Figure 3. Research Objectives
- Figure 4. Research Methodology
- Figure 5. Research Process and Data Source
- Figure 6. Global Strawberry Fertilizer Sales Growth Rate 2018-2029 (Tons)
- Figure 7. Global Strawberry Fertilizer Revenue Growth Rate 2018-2029 (\$ Millions)
- Figure 8. Strawberry Fertilizer Sales by Region (2018, 2022 & 2029) & (\$ Millions)
- Figure 9. Product Picture of Naturally Prepared
- Figure 10. Product Picture of Chemical Synthesis
- Figure 11. Global Strawberry Fertilizer Sales Market Share by Type in 2022
- Figure 12. Global Strawberry Fertilizer Revenue Market Share by Type (2018-2023)
- Figure 13. Strawberry Fertilizer Consumed in Commercial Orchard
- Figure 14. Global Strawberry Fertilizer Market: Commercial Orchard (2018-2023) & (Tons)
- Figure 15. Strawberry Fertilizer Consumed in Personal Orchard
- Figure 16. Global Strawberry Fertilizer Market: Personal Orchard (2018-2023) & (Tons)
- Figure 17. Global Strawberry Fertilizer Sales Market Share by Application (2022)
- Figure 18. Global Strawberry Fertilizer Revenue Market Share by Application in 2022
- Figure 19. Strawberry Fertilizer Sales Market by Company in 2022 (Tons)
- Figure 20. Global Strawberry Fertilizer Sales Market Share by Company in 2022
- Figure 21. Strawberry Fertilizer Revenue Market by Company in 2022 (\$ Million)
- Figure 22. Global Strawberry Fertilizer Revenue Market Share by Company in 2022
- Figure 23. Global Strawberry Fertilizer Sales Market Share by Geographic Region (2018-2023)
- Figure 24. Global Strawberry Fertilizer Revenue Market Share by Geographic Region in 2022
- Figure 25. Americas Strawberry Fertilizer Sales 2018-2023 (Tons)
- Figure 26. Americas Strawberry Fertilizer Revenue 2018-2023 (\$ Millions)
- Figure 27. APAC Strawberry Fertilizer Sales 2018-2023 (Tons)
- Figure 28. APAC Strawberry Fertilizer Revenue 2018-2023 (\$ Millions)
- Figure 29. Europe Strawberry Fertilizer Sales 2018-2023 (Tons)
- Figure 30. Europe Strawberry Fertilizer Revenue 2018-2023 (\$ Millions)
- Figure 31. Middle East & Africa Strawberry Fertilizer Sales 2018-2023 (Tons)
- Figure 32. Middle East & Africa Strawberry Fertilizer Revenue 2018-2023 (\$ Millions)



- Figure 33. Americas Strawberry Fertilizer Sales Market Share by Country in 2022
- Figure 34. Americas Strawberry Fertilizer Revenue Market Share by Country in 2022
- Figure 35. Americas Strawberry Fertilizer Sales Market Share by Type (2018-2023)
- Figure 36. Americas Strawberry Fertilizer Sales Market Share by Application (2018-2023)
- Figure 37. United States Strawberry Fertilizer Revenue Growth 2018-2023 (\$ Millions)
- Figure 38. Canada Strawberry Fertilizer Revenue Growth 2018-2023 (\$ Millions)
- Figure 39. Mexico Strawberry Fertilizer Revenue Growth 2018-2023 (\$ Millions)
- Figure 40. Brazil Strawberry Fertilizer Revenue Growth 2018-2023 (\$ Millions)
- Figure 41. APAC Strawberry Fertilizer Sales Market Share by Region in 2022
- Figure 42. APAC Strawberry Fertilizer Revenue Market Share by Regions in 2022
- Figure 43. APAC Strawberry Fertilizer Sales Market Share by Type (2018-2023)
- Figure 44. APAC Strawberry Fertilizer Sales Market Share by Application (2018-2023)
- Figure 45. China Strawberry Fertilizer Revenue Growth 2018-2023 (\$ Millions)
- Figure 46. Japan Strawberry Fertilizer Revenue Growth 2018-2023 (\$ Millions)
- Figure 47. South Korea Strawberry Fertilizer Revenue Growth 2018-2023 (\$ Millions)
- Figure 48. Southeast Asia Strawberry Fertilizer Revenue Growth 2018-2023 (\$ Millions)
- Figure 49. India Strawberry Fertilizer Revenue Growth 2018-2023 (\$ Millions)
- Figure 50. Australia Strawberry Fertilizer Revenue Growth 2018-2023 (\$ Millions)
- Figure 51. China Taiwan Strawberry Fertilizer Revenue Growth 2018-2023 (\$ Millions)
- Figure 52. Europe Strawberry Fertilizer Sales Market Share by Country in 2022
- Figure 53. Europe Strawberry Fertilizer Revenue Market Share by Country in 2022
- Figure 54. Europe Strawberry Fertilizer Sales Market Share by Type (2018-2023)
- Figure 55. Europe Strawberry Fertilizer Sales Market Share by Application (2018-2023)
- Figure 56. Germany Strawberry Fertilizer Revenue Growth 2018-2023 (\$ Millions)
- Figure 57. France Strawberry Fertilizer Revenue Growth 2018-2023 (\$ Millions)
- Figure 58. UK Strawberry Fertilizer Revenue Growth 2018-2023 (\$ Millions)
- Figure 59. Italy Strawberry Fertilizer Revenue Growth 2018-2023 (\$ Millions)
- Figure 60. Russia Strawberry Fertilizer Revenue Growth 2018-2023 (\$ Millions)
- Figure 61. Middle East & Africa Strawberry Fertilizer Sales Market Share by Country in 2022
- Figure 62. Middle East & Africa Strawberry Fertilizer Revenue Market Share by Country in 2022
- Figure 63. Middle East & Africa Strawberry Fertilizer Sales Market Share by Type (2018-2023)
- Figure 64. Middle East & Africa Strawberry Fertilizer Sales Market Share by Application (2018-2023)
- Figure 65. Egypt Strawberry Fertilizer Revenue Growth 2018-2023 (\$ Millions)
- Figure 66. South Africa Strawberry Fertilizer Revenue Growth 2018-2023 (\$ Millions)



- Figure 67. Israel Strawberry Fertilizer Revenue Growth 2018-2023 (\$ Millions)
- Figure 68. Turkey Strawberry Fertilizer Revenue Growth 2018-2023 (\$ Millions)
- Figure 69. GCC Country Strawberry Fertilizer Revenue Growth 2018-2023 (\$ Millions)
- Figure 70. Manufacturing Cost Structure Analysis of Strawberry Fertilizer in 2022
- Figure 71. Manufacturing Process Analysis of Strawberry Fertilizer
- Figure 72. Industry Chain Structure of Strawberry Fertilizer
- Figure 73. Channels of Distribution
- Figure 74. Global Strawberry Fertilizer Sales Market Forecast by Region (2024-2029)
- Figure 75. Global Strawberry Fertilizer Revenue Market Share Forecast by Region (2024-2029)
- Figure 76. Global Strawberry Fertilizer Sales Market Share Forecast by Type (2024-2029)
- Figure 77. Global Strawberry Fertilizer Revenue Market Share Forecast by Type (2024-2029)
- Figure 78. Global Strawberry Fertilizer Sales Market Share Forecast by Application (2024-2029)
- Figure 79. Global Strawberry Fertilizer Revenue Market Share Forecast by Application (2024-2029)



#### I would like to order

Product name: Global Strawberry Fertilizer Market Growth 2023-2029
Product link: <a href="https://marketpublishers.com/r/G627763A3C66EN.html">https://marketpublishers.com/r/G627763A3C66EN.html</a>

Price: US\$ 3,660.00 (Single User License / Electronic Delivery)

If you want to order Corporate License or Hard Copy, please, contact our Customer

Service:

info@marketpublishers.com

## **Payment**

To pay by Credit Card (Visa, MasterCard, American Express, PayPal), please, click button on product page <a href="https://marketpublishers.com/r/G627763A3C66EN.html">https://marketpublishers.com/r/G627763A3C66EN.html</a>

To pay by Wire Transfer, please, fill in your contact details in the form below:

First name:	
Last name:	
Email:	
Company:	
Address:	
City:	
Zip code:	
Country:	
Tel:	
Fax:	
Your message:	
	**All fields are required
	Custumer signature

Please, note that by ordering from marketpublishers.com you are agreeing to our Terms & Conditions at <a href="https://marketpublishers.com/docs/terms.html">https://marketpublishers.com/docs/terms.html</a>

To place an order via fax simply print this form, fill in the information below and fax the completed form to +44 20 7900 3970