

# Global Straight Dental Elevator Market Growth 2023-2029

https://marketpublishers.com/r/G826CB748A89EN.html

Date: November 2023

Pages: 118

Price: US\$ 3,660.00 (Single User License)

ID: G826CB748A89EN

# **Abstracts**

The report requires updating with new data and is sent in 48 hours after order is placed.

According to our LPI (LP Information) latest study, the global Straight Dental Elevator market size was valued at US\$ million in 2022. With growing demand in downstream market, the Straight Dental Elevator is forecast to a readjusted size of US\$ million by 2029 with a CAGR of % during review period.

The research report highlights the growth potential of the global Straight Dental Elevator market. Straight Dental Elevator are expected to show stable growth in the future market. However, product differentiation, reducing costs, and supply chain optimization remain crucial for the widespread adoption of Straight Dental Elevator. Market players need to invest in research and development, forge strategic partnerships, and align their offerings with evolving consumer preferences to capitalize on the immense opportunities presented by the Straight Dental Elevator market.

#### Key Features:

The report on Straight Dental Elevator market reflects various aspects and provide valuable insights into the industry.

Market Size and Growth: The research report provide an overview of the current size and growth of the Straight Dental Elevator market. It may include historical data, market segmentation by Head Width (e.g., 2 mm, 2.5 mm), and regional breakdowns.

Market Drivers and Challenges: The report can identify and analyse the factors driving the growth of the Straight Dental Elevator market, such as government regulations,



environmental concerns, technological advancements, and changing consumer preferences. It can also highlight the challenges faced by the industry, including infrastructure limitations, range anxiety, and high upfront costs.

Competitive Landscape: The research report provides analysis of the competitive landscape within the Straight Dental Elevator market. It includes profiles of key players, their market share, strategies, and product offerings. The report can also highlight emerging players and their potential impact on the market.

Technological Developments: The research report can delve into the latest technological developments in the Straight Dental Elevator industry. This include advancements in Straight Dental Elevator technology, Straight Dental Elevator new entrants, Straight Dental Elevator new investment, and other innovations that are shaping the future of Straight Dental Elevator.

Downstream Procumbent Preference: The report can shed light on customer procumbent behaviour and adoption trends in the Straight Dental Elevator market. It includes factors influencing customer 'purchasing decisions, preferences for Straight Dental Elevator product.

Government Policies and Incentives: The research report analyse the impact of government policies and incentives on the Straight Dental Elevator market. This may include an assessment of regulatory frameworks, subsidies, tax incentives, and other measures aimed at promoting Straight Dental Elevator market. The report also evaluates the effectiveness of these policies in driving market growth.

Environmental Impact and Sustainability: The research report assess the environmental impact and sustainability aspects of the Straight Dental Elevator market.

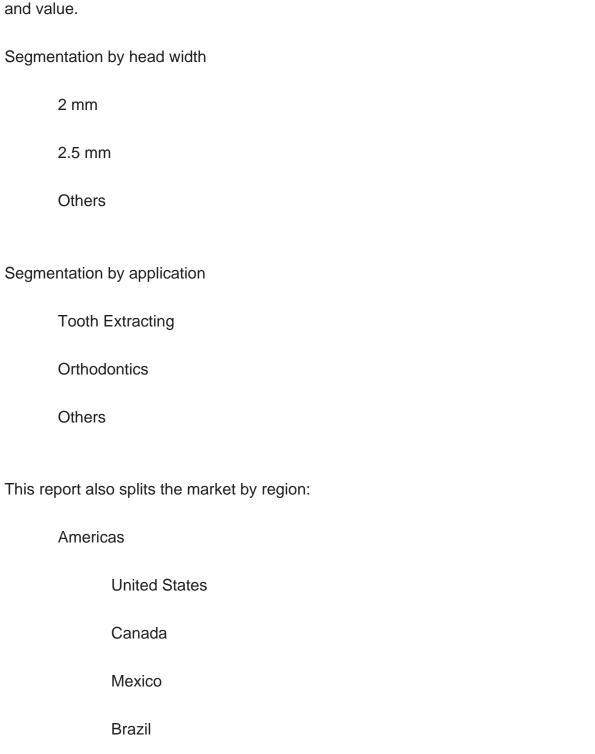
Market Forecasts and Future Outlook: Based on the analysis conducted, the research report provide market forecasts and outlook for the Straight Dental Elevator industry. This includes projections of market size, growth rates, regional trends, and predictions on technological advancements and policy developments.

Recommendations and Opportunities: The report conclude with recommendations for industry stakeholders, policymakers, and investors. It highlights potential opportunities for market players to capitalize on emerging trends, overcome challenges, and contribute to the growth and development of the Straight Dental Elevator market.

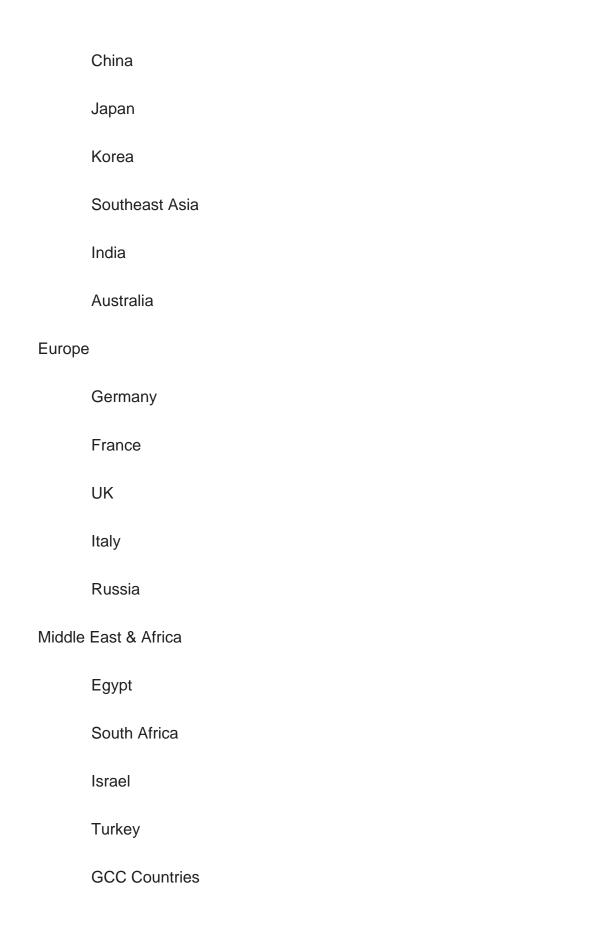


# Market Segmentation:

Straight Dental Elevator market is split by Head Width and by Application. For the period 2018-2029, the growth among segments provides accurate calculations and forecasts for consumption value by Head Width, and by Application in terms of volume and value.







The below companies that are profiled have been selected based on inputs gathered from primary experts and analyzing the company's coverage, product portfolio, its



market penetration.		
R&S Dental Products		
MEDESY		
HARFINS		
Thempson		
AR Instrumed Deutschland		
ASA DENTAL		
Phoenix Dental Instruments		
Nordent Manufacturing		
Jakobi Dental		
New Surgical Instruments		
CC Dental		
Shanghai LZQ Tool		
Shanghai Kangqiao Dental Instruments Factory		
Xinhua Surgical Instrument		
Key Questions Addressed in this Report		
What is the 10-year outlook for the global Straight Dental Elevator market?		
What factors are driving Straight Dental Elevator market growth, globally and by region?		
Which technologies are poised for the fastest growth by market and region?		



How do Straight Dental Elevator market opportunities vary by end market size?

How does Straight Dental Elevator break out head width, application?



## **Contents**

The report requires updating with new data and is sent in 48 hours after order is placed.

According to our LPI (LP Information) latest study, the global Straight Dental Elevator market size was valued at US\$ million in 2022. With growing demand in downstream market, the Straight Dental Elevator is forecast to a readjusted size of US\$ million by 2029 with a CAGR of % during review period.

The research report highlights the growth potential of the global Straight Dental Elevator market. Straight Dental Elevator are expected to show stable growth in the future market. However, product differentiation, reducing costs, and supply chain optimization remain crucial for the widespread adoption of Straight Dental Elevator. Market players need to invest in research and development, forge strategic partnerships, and align their offerings with evolving consumer preferences to capitalize on the immense opportunities presented by the Straight Dental Elevator market.

#### Key Features:

The report on Straight Dental Elevator market reflects various aspects and provide valuable insights into the industry.

Market Size and Growth: The research report provide an overview of the current size and growth of the Straight Dental Elevator market. It may include historical data, market segmentation by Head Width (e.g., 2 mm, 2.5 mm), and regional breakdowns.

Market Drivers and Challenges: The report can identify and analyse the factors driving the growth of the Straight Dental Elevator market, such as government regulations, environmental concerns, technological advancements, and changing consumer preferences. It can also highlight the challenges faced by the industry, including infrastructure limitations, range anxiety, and high upfront costs.

Competitive Landscape: The research report provides analysis of the competitive landscape within the Straight Dental Elevator market. It includes profiles of key players, their market share, strategies, and product offerings. The report can also highlight emerging players and their potential impact on the market.

Technological Developments: The research report can delve into the latest



technological developments in the Straight Dental Elevator industry. This include advancements in Straight Dental Elevator technology, Straight Dental Elevator new entrants, Straight Dental Elevator new investment, and other innovations that are shaping the future of Straight Dental Elevator.

Downstream Procumbent Preference: The report can shed light on customer procumbent behaviour and adoption trends in the Straight Dental Elevator market. It includes factors influencing customer 'purchasing decisions, preferences for Straight Dental Elevator product.

Government Policies and Incentives: The research report analyse the impact of government policies and incentives on the Straight Dental Elevator market. This may include an assessment of regulatory frameworks, subsidies, tax incentives, and other measures aimed at promoting Straight Dental Elevator market. The report also evaluates the effectiveness of these policies in driving market growth.

Environmental Impact and Sustainability: The research report assess the environmental impact and sustainability aspects of the Straight Dental Elevator market.

Market Forecasts and Future Outlook: Based on the analysis conducted, the research report provide market forecasts and outlook for the Straight Dental Elevator industry. This includes projections of market size, growth rates, regional trends, and predictions on technological advancements and policy developments.

Recommendations and Opportunities: The report conclude with recommendations for industry stakeholders, policymakers, and investors. It highlights potential opportunities for market players to capitalize on emerging trends, overcome challenges, and contribute to the growth and development of the Straight Dental Elevator market.

### Market Segmentation:

Straight Dental Elevator market is split by Head Width and by Application. For the period 2018-2029, the growth among segments provides accurate calculations and forecasts for consumption value by Head Width, and by Application in terms of volume and value.

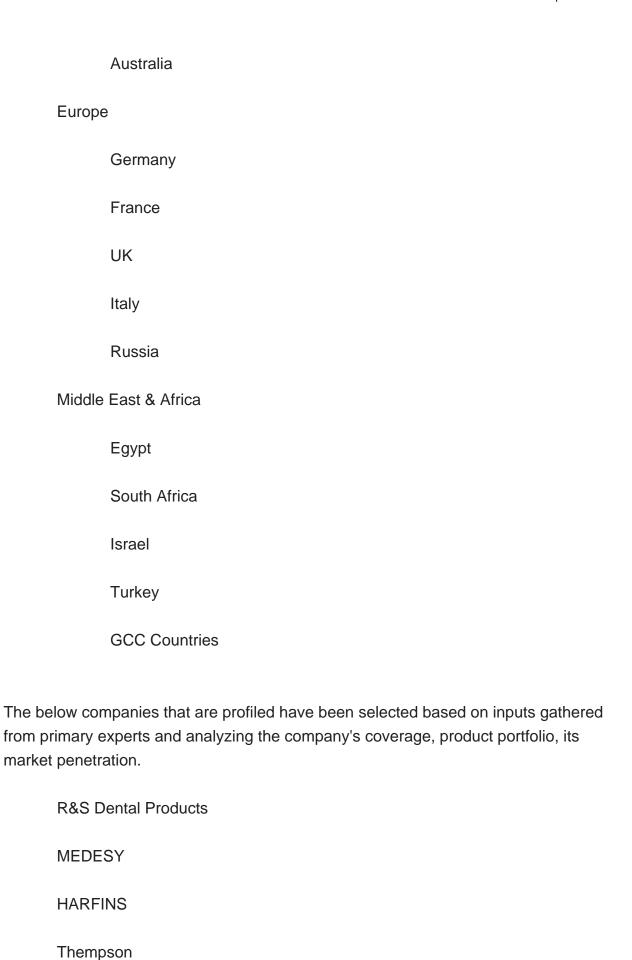
Segmentation by head width

2 mm



2.5 mı	n
Others	3
Segmentation	by application
Tooth	Extracting
Orthod	dontics
Others	3
This report als	so splits the market by region:
Ameri	cas
	United States
	Canada
	Mexico
	Brazil
APAC	
	China
	Japan
	Korea
	Southeast Asia
	India







AR Instrumed Deutschland

ASA DENTAL

Phoenix Dental Instruments

Nordent Manufacturing

Jakobi Dental

**New Surgical Instruments** 

CC Dental

Shanghai LZQ Tool

Shanghai Kangqiao Dental Instruments Factory

Xinhua Surgical Instrument

Key Questions Addressed in this Report

What is the 10-year outlook for the global Straight Dental Elevator market?

What factors are driving Straight Dental Elevator market growth, globally and by region?

Which technologies are poised for the fastest growth by market and region?

How do Straight Dental Elevator market opportunities vary by end market size?

How does Straight Dental Elevator break out head width, application?



## **List Of Tables**

#### LIST OF TABLES

- Table 1. Straight Dental Elevator Annual Sales CAGR by Geographic Region (2018, 2022 & 2029) & (\$ millions)
- Table 2. Straight Dental Elevator Annual Sales CAGR by Country/Region (2018, 2022 & 2029) & (\$ millions)
- Table 3. Major Players of 2 mm
- Table 4. Major Players of 2.5 mm
- Table 5. Major Players of Others
- Table 6. Global Straight Dental Elevator Sales by Head Width (2018-2023) & (K Units)
- Table 7. Global Straight Dental Elevator Sales Market Share by Head Width (2018-2023)
- Table 8. Global Straight Dental Elevator Revenue by Head Width (2018-2023) & (\$ million)
- Table 9. Global Straight Dental Elevator Revenue Market Share by Head Width (2018-2023)
- Table 10. Global Straight Dental Elevator Sale Price by Head Width (2018-2023) & (US\$/Unit)
- Table 11. Global Straight Dental Elevator Sales by Application (2018-2023) & (K Units)
- Table 12. Global Straight Dental Elevator Sales Market Share by Application (2018-2023)
- Table 13. Global Straight Dental Elevator Revenue by Application (2018-2023)
- Table 14. Global Straight Dental Elevator Revenue Market Share by Application (2018-2023)
- Table 15. Global Straight Dental Elevator Sale Price by Application (2018-2023) & (US\$/Unit)
- Table 16. Global Straight Dental Elevator Sales by Company (2018-2023) & (K Units)
- Table 17. Global Straight Dental Elevator Sales Market Share by Company (2018-2023)
- Table 18. Global Straight Dental Elevator Revenue by Company (2018-2023) (\$ Millions)
- Table 19. Global Straight Dental Elevator Revenue Market Share by Company (2018-2023)
- Table 20. Global Straight Dental Elevator Sale Price by Company (2018-2023) & (US\$/Unit)
- Table 21. Key Manufacturers Straight Dental Elevator Producing Area Distribution and Sales Area
- Table 22. Players Straight Dental Elevator Products Offered



- Table 23. Straight Dental Elevator Concentration Ratio (CR3, CR5 and CR10) & (2018-2023)
- Table 24. New Products and Potential Entrants
- Table 25. Mergers & Acquisitions, Expansion
- Table 26. Global Straight Dental Elevator Sales by Geographic Region (2018-2023) & (K Units)
- Table 27. Global Straight Dental Elevator Sales Market Share Geographic Region (2018-2023)
- Table 28. Global Straight Dental Elevator Revenue by Geographic Region (2018-2023) & (\$ millions)
- Table 29. Global Straight Dental Elevator Revenue Market Share by Geographic Region (2018-2023)
- Table 30. Global Straight Dental Elevator Sales by Country/Region (2018-2023) & (K Units)
- Table 31. Global Straight Dental Elevator Sales Market Share by Country/Region (2018-2023)
- Table 32. Global Straight Dental Elevator Revenue by Country/Region (2018-2023) & (\$ millions)
- Table 33. Global Straight Dental Elevator Revenue Market Share by Country/Region (2018-2023)
- Table 34. Americas Straight Dental Elevator Sales by Country (2018-2023) & (K Units)
- Table 35. Americas Straight Dental Elevator Sales Market Share by Country (2018-2023)
- Table 36. Americas Straight Dental Elevator Revenue by Country (2018-2023) & (\$ Millions)
- Table 37. Americas Straight Dental Elevator Revenue Market Share by Country (2018-2023)
- Table 38. Americas Straight Dental Elevator Sales by Type (2018-2023) & (K Units)
- Table 39. Americas Straight Dental Elevator Sales by Application (2018-2023) & (K Units)
- Table 40. APAC Straight Dental Elevator Sales by Region (2018-2023) & (K Units)
- Table 41. APAC Straight Dental Elevator Sales Market Share by Region (2018-2023)
- Table 42. APAC Straight Dental Elevator Revenue by Region (2018-2023) & (\$ Millions)
- Table 43. APAC Straight Dental Elevator Revenue Market Share by Region (2018-2023)
- Table 44. APAC Straight Dental Elevator Sales by Head Width (2018-2023) & (K Units)
- Table 45. APAC Straight Dental Elevator Sales by Application (2018-2023) & (K Units)
- Table 46. Europe Straight Dental Elevator Sales by Country (2018-2023) & (K Units)
- Table 47. Europe Straight Dental Elevator Sales Market Share by Country (2018-2023)



- Table 48. Europe Straight Dental Elevator Revenue by Country (2018-2023) & (\$ Millions)
- Table 49. Europe Straight Dental Elevator Revenue Market Share by Country (2018-2023)
- Table 50. Europe Straight Dental Elevator Sales by Type (2018-2023) & (K Units)
- Table 51. Europe Straight Dental Elevator Sales by Application (2018-2023) & (K Units)
- Table 52. Middle East & Africa Straight Dental Elevator Sales by Country (2018-2023) & (K Units)
- Table 53. Middle East & Africa Straight Dental Elevator Sales Market Share by Country (2018-2023)
- Table 54. Middle East & Africa Straight Dental Elevator Revenue by Country (2018-2023) & (\$ Millions)
- Table 55. Middle East & Africa Straight Dental Elevator Revenue Market Share by Country (2018-2023)
- Table 56. Middle East & Africa Straight Dental Elevator Sales by Head Width (2018-2023) & (K Units)
- Table 57. Middle East & Africa Straight Dental Elevator Sales by Application (2018-2023) & (K Units)
- Table 58. Key Market Drivers & Growth Opportunities of Straight Dental Elevator
- Table 59. Key Market Challenges & Risks of Straight Dental Elevator
- Table 60. Key Industry Trends of Straight Dental Elevator
- Table 61. Straight Dental Elevator Raw Material
- Table 62. Key Suppliers of Raw Materials
- Table 63. Straight Dental Elevator Distributors List
- Table 64. Straight Dental Elevator Customer List
- Table 65. Global Straight Dental Elevator Sales Forecast by Region (2024-2029) & (K Units)
- Table 66. Global Straight Dental Elevator Revenue Forecast by Region (2024-2029) & (\$ millions)
- Table 67. Americas Straight Dental Elevator Sales Forecast by Country (2024-2029) & (K Units)
- Table 68. Americas Straight Dental Elevator Revenue Forecast by Country (2024-2029) & (\$ millions)
- Table 69. APAC Straight Dental Elevator Sales Forecast by Region (2024-2029) & (K Units)
- Table 70. APAC Straight Dental Elevator Revenue Forecast by Region (2024-2029) & (\$ millions)
- Table 71. Europe Straight Dental Elevator Sales Forecast by Country (2024-2029) & (K Units)



Table 72. Europe Straight Dental Elevator Revenue Forecast by Country (2024-2029) & (\$ millions)

Table 73. Middle East & Africa Straight Dental Elevator Sales Forecast by Country (2024-2029) & (K Units)

Table 74. Middle East & Africa Straight Dental Elevator Revenue Forecast by Country (2024-2029) & (\$ millions)

Table 75. Global Straight Dental Elevator Sales Forecast by Head Width (2024-2029) & (K Units)

Table 76. Global Straight Dental Elevator Revenue Forecast by Head Width (2024-2029) & (\$ Millions)

Table 77. Global Straight Dental Elevator Sales Forecast by Application (2024-2029) & (K Units)

Table 78. Global Straight Dental Elevator Revenue Forecast by Application (2024-2029) & (\$ Millions)

Table 79. R&S Dental Products Basic Information, Straight Dental Elevator Manufacturing Base, Sales Area and Its Competitors

Table 80. R&S Dental Products Straight Dental Elevator Product Portfolios and Specifications

Table 81. R&S Dental Products Straight Dental Elevator Sales (K Units), Revenue (\$ Million), Price (US\$/Unit) and Gross Margin (2018-2023)

Table 82. R&S Dental Products Main Business

Table 83. R&S Dental Products Latest Developments

Table 84. MEDESY Basic Information, Straight Dental Elevator Manufacturing Base, Sales Area and Its Competitors

Table 85. MEDESY Straight Dental Elevator Product Portfolios and Specifications

Table 86. MEDESY Straight Dental Elevator Sales (K Units), Revenue (\$ Million), Price (US\$/Unit) and Gross Margin (2018-2023)

Table 87. MEDESY Main Business

Table 88. MEDESY Latest Developments

Table 89. HARFINS Basic Information, Straight Dental Elevator Manufacturing Base, Sales Area and Its Competitors

Table 90. HARFINS Straight Dental Elevator Product Portfolios and Specifications

Table 91. HARFINS Straight Dental Elevator Sales (K Units), Revenue (\$ Million), Price (US\$/Unit) and Gross Margin (2018-2023)

Table 92. HARFINS Main Business

Table 93. HARFINS Latest Developments

Table 94. Thempson Basic Information, Straight Dental Elevator Manufacturing Base, Sales Area and Its Competitors

Table 95. Thempson Straight Dental Elevator Product Portfolios and Specifications



Table 96. Thempson Straight Dental Elevator Sales (K Units), Revenue (\$ Million), Price (US\$/Unit) and Gross Margin (2018-2023)

Table 97. Thempson Main Business

Table 98. Thempson Latest Developments

Table 99. AR Instrumed Deutschland Basic Information, Straight Dental Elevator

Manufacturing Base, Sales Area and Its Competitors

Table 100. AR Instrumed Deutschland Straight Dental Elevator Product Portfolios and Specifications

Table 101. AR Instrumed Deutschland Straight Dental Elevator Sales (K Units),

Revenue (\$ Million), Price (US\$/Unit) and Gross Margin (2018-2023)

Table 102. AR Instrumed Deutschland Main Business

Table 103. AR Instrumed Deutschland Latest Developments

Table 104. ASA DENTAL Basic Information, Straight Dental Elevator Manufacturing

Base, Sales Area and Its Competitors

Table 105. ASA DENTAL Straight Dental Elevator Product Portfolios and Specifications

Table 106. ASA DENTAL Straight Dental Elevator Sales (K Units), Revenue (\$ Million),

Price (US\$/Unit) and Gross Margin (2018-2023)

Table 107. ASA DENTAL Main Business

Table 108. ASA DENTAL Latest Developments

Table 109. Phoenix Dental Instruments Basic Information, Straight Dental Elevator

Manufacturing Base, Sales Area and Its Competitors

Table 110. Phoenix Dental Instruments Straight Dental Elevator Product Portfolios and Specifications

Table 111. Phoenix Dental Instruments Straight Dental Elevator Sales (K Units),

Revenue (\$ Million), Price (US\$/Unit) and Gross Margin (2018-2023)

Table 112. Phoenix Dental Instruments Main Business

Table 113. Phoenix Dental Instruments Latest Developments

Table 114. Nordent Manufacturing Basic Information, Straight Dental Elevator

Manufacturing Base, Sales Area and Its Competitors

Table 115. Nordent Manufacturing Straight Dental Elevator Product Portfolios and Specifications

Table 116. Nordent Manufacturing Straight Dental Elevator Sales (K Units), Revenue (\$

Million), Price (US\$/Unit) and Gross Margin (2018-2023)

Table 117. Nordent Manufacturing Main Business

Table 118. Nordent Manufacturing Latest Developments

Table 119. Jakobi Dental Basic Information, Straight Dental Elevator Manufacturing

Base, Sales Area and Its Competitors

Table 120. Jakobi Dental Straight Dental Elevator Product Portfolios and Specifications

Table 121. Jakobi Dental Straight Dental Elevator Sales (K Units), Revenue (\$ Million),



Price (US\$/Unit) and Gross Margin (2018-2023)

Table 122. Jakobi Dental Main Business

Table 123. Jakobi Dental Latest Developments

Table 124. New Surgical Instruments Basic Information, Straight Dental Elevator

Manufacturing Base, Sales Area and Its Competitors

Table 125. New Surgical Instruments Straight Dental Elevator Product Portfolios and Specifications

Table 126. New Surgical Instruments Straight Dental Elevator Sales (K Units), Revenue

(\$ Million), Price (US\$/Unit) and Gross Margin (2018-2023)

Table 127. New Surgical Instruments Main Business

Table 128. New Surgical Instruments Latest Developments

Table 129. CC Dental Basic Information, Straight Dental Elevator Manufacturing Base,

Sales Area and Its Competitors

Table 130. CC Dental Straight Dental Elevator Product Portfolios and Specifications

Table 131. CC Dental Straight Dental Elevator Sales (K Units), Revenue (\$ Million),

Price (US\$/Unit) and Gross Margin (2018-2023)

Table 132. CC Dental Main Business

Table 133. CC Dental Latest Developments

Table 134. Shanghai LZQ Tool Basic Information, Straight Dental Elevator

Manufacturing Base, Sales Area and Its Competitors

Table 135. Shanghai LZQ Tool Straight Dental Elevator Product Portfolios and Specifications

Table 136. Shanghai LZQ Tool Straight Dental Elevator Sales (K Units), Revenue (\$

Million), Price (US\$/Unit) and Gross Margin (2018-2023)

Table 137. Shanghai LZQ Tool Main Business

Table 138. Shanghai LZQ Tool Latest Developments

Table 139. Shanghai Kangqiao Dental Instruments Factory Basic Information, Straight

Dental Elevator Manufacturing Base, Sales Area and Its Competitors

Table 140. Shanghai Kanggiao Dental Instruments Factory Straight Dental Elevator

**Product Portfolios and Specifications** 

Table 141. Shanghai Kanggiao Dental Instruments Factory Straight Dental Elevator

Sales (K Units), Revenue (\$ Million), Price (US\$/Unit) and Gross Margin (2018-2023)

Table 142. Shanghai Kangqiao Dental Instruments Factory Main Business

Table 143. Shanghai Kangqiao Dental Instruments Factory Latest Developments

Table 144. Xinhua Surgical Instrument Basic Information, Straight Dental Elevator

Manufacturing Base, Sales Area and Its Competitors

Table 145. Xinhua Surgical Instrument Straight Dental Elevator Product Portfolios and Specifications

Table 146. Xinhua Surgical Instrument Straight Dental Elevator Sales (K Units),



Revenue (\$ Million), Price (US\$/Unit) and Gross Margin (2018-2023)

Table 147. Xinhua Surgical Instrument Main Business

Table 148. Xinhua Surgical Instrument Latest Developments



# **List Of Figures**

#### LIST OF FIGURES

- Figure 1. Picture of Straight Dental Elevator
- Figure 2. Straight Dental Elevator Report Years Considered
- Figure 3. Research Objectives
- Figure 4. Research Methodology
- Figure 5. Research Process and Data Source
- Figure 6. Global Straight Dental Elevator Sales Growth Rate 2018-2029 (K Units)
- Figure 7. Global Straight Dental Elevator Revenue Growth Rate 2018-2029 (\$ Millions)
- Figure 8. Straight Dental Elevator Sales by Region (2018, 2022 & 2029) & (\$ Millions)
- Figure 9. Product Picture of 2 mm
- Figure 10. Product Picture of 2.5 mm
- Figure 11. Product Picture of Others
- Figure 12. Global Straight Dental Elevator Sales Market Share by Head Width in 2022
- Figure 13. Global Straight Dental Elevator Revenue Market Share by Head Width (2018-2023)
- Figure 14. Straight Dental Elevator Consumed in Tooth Extracting
- Figure 15. Global Straight Dental Elevator Market: Tooth Extracting (2018-2023) & (K Units)
- Figure 16. Straight Dental Elevator Consumed in Orthodontics
- Figure 17. Global Straight Dental Elevator Market: Orthodontics (2018-2023) & (K Units)
- Figure 18. Straight Dental Elevator Consumed in Others
- Figure 19. Global Straight Dental Elevator Market: Others (2018-2023) & (K Units)
- Figure 20. Global Straight Dental Elevator Sales Market Share by Application (2022)
- Figure 21. Global Straight Dental Elevator Revenue Market Share by Application in 2022
- Figure 22. Straight Dental Elevator Sales Market by Company in 2022 (K Units)
- Figure 23. Global Straight Dental Elevator Sales Market Share by Company in 2022
- Figure 24. Straight Dental Elevator Revenue Market by Company in 2022 (\$ Million)
- Figure 25. Global Straight Dental Elevator Revenue Market Share by Company in 2022
- Figure 26. Global Straight Dental Elevator Sales Market Share by Geographic Region (2018-2023)
- Figure 27. Global Straight Dental Elevator Revenue Market Share by Geographic Region in 2022
- Figure 28. Americas Straight Dental Elevator Sales 2018-2023 (K Units)
- Figure 29. Americas Straight Dental Elevator Revenue 2018-2023 (\$ Millions)
- Figure 30. APAC Straight Dental Elevator Sales 2018-2023 (K Units)



- Figure 31. APAC Straight Dental Elevator Revenue 2018-2023 (\$ Millions)
- Figure 32. Europe Straight Dental Elevator Sales 2018-2023 (K Units)
- Figure 33. Europe Straight Dental Elevator Revenue 2018-2023 (\$ Millions)
- Figure 34. Middle East & Africa Straight Dental Elevator Sales 2018-2023 (K Units)
- Figure 35. Middle East & Africa Straight Dental Elevator Revenue 2018-2023 (\$ Millions)
- Figure 36. Americas Straight Dental Elevator Sales Market Share by Country in 2022
- Figure 37. Americas Straight Dental Elevator Revenue Market Share by Country in 2022
- Figure 38. Americas Straight Dental Elevator Sales Market Share by Head Width (2018-2023)
- Figure 39. Americas Straight Dental Elevator Sales Market Share by Application (2018-2023)
- Figure 40. United States Straight Dental Elevator Revenue Growth 2018-2023 (\$ Millions)
- Figure 41. Canada Straight Dental Elevator Revenue Growth 2018-2023 (\$ Millions)
- Figure 42. Mexico Straight Dental Elevator Revenue Growth 2018-2023 (\$ Millions)
- Figure 43. Brazil Straight Dental Elevator Revenue Growth 2018-2023 (\$ Millions)
- Figure 44. APAC Straight Dental Elevator Sales Market Share by Region in 2022
- Figure 45. APAC Straight Dental Elevator Revenue Market Share by Regions in 2022
- Figure 46. APAC Straight Dental Elevator Sales Market Share by Head Width (2018-2023)
- Figure 47. APAC Straight Dental Elevator Sales Market Share by Application (2018-2023)
- Figure 48. China Straight Dental Elevator Revenue Growth 2018-2023 (\$ Millions)
- Figure 49. Japan Straight Dental Elevator Revenue Growth 2018-2023 (\$ Millions)
- Figure 50. South Korea Straight Dental Elevator Revenue Growth 2018-2023 (\$ Millions)
- Figure 51. Southeast Asia Straight Dental Elevator Revenue Growth 2018-2023 (\$ Millions)
- Figure 52. India Straight Dental Elevator Revenue Growth 2018-2023 (\$ Millions)
- Figure 53. Australia Straight Dental Elevator Revenue Growth 2018-2023 (\$ Millions)
- Figure 54. China Taiwan Straight Dental Elevator Revenue Growth 2018-2023 (\$ Millions)
- Figure 55. Europe Straight Dental Elevator Sales Market Share by Country in 2022
- Figure 56. Europe Straight Dental Elevator Revenue Market Share by Country in 2022
- Figure 57. Europe Straight Dental Elevator Sales Market Share by Head Width (2018-2023)
- Figure 58. Europe Straight Dental Elevator Sales Market Share by Application



(2018-2023)

Figure 59. Germany Straight Dental Elevator Revenue Growth 2018-2023 (\$ Millions)

Figure 60. France Straight Dental Elevator Revenue Growth 2018-2023 (\$ Millions)

Figure 61. UK Straight Dental Elevator Revenue Growth 2018-2023 (\$ Millions)

Figure 62. Italy Straight Dental Elevator Revenue Growth 2018-2023 (\$ Millions)

Figure 63. Russia Straight Dental Elevator Revenue Growth 2018-2023 (\$ Millions)

Figure 64. Middle East & Africa Straight Dental Elevator Sales Market Share by Country in 2022

Figure 65. Middle East & Africa Straight Dental Elevator Revenue Market Share by Country in 2022

Figure 66. Middle East & Africa Straight Dental Elevator Sales Market Share by Head Width (2018-2023)

Figure 67. Middle East & Africa Straight Dental Elevator Sales Market Share by Application (2018-2023)

Figure 68. Egypt Straight Dental Elevator Revenue Growth 2018-2023 (\$ Millions)

Figure 69. South Africa Straight Dental Elevator Revenue Growth 2018-2023 (\$ Millions)

Figure 70. Israel Straight Dental Elevator Revenue Growth 2018-2023 (\$ Millions)

Figure 71. Turkey Straight Dental Elevator Revenue Growth 2018-2023 (\$ Millions)

Figure 72. GCC Country Straight Dental Elevator Revenue Growth 2018-2023 (\$ Millions)

Figure 73. Manufacturing Cost Structure Analysis of Straight Dental Elevator in 2022

Figure 74. Manufacturing Process Analysis of Straight Dental Elevator

Figure 75. Industry Chain Structure of Straight Dental Elevator

Figure 76. Channels of Distribution

Figure 77. Global Straight Dental Elevator Sales Market Forecast by Region (2024-2029)

Figure 78. Global Straight Dental Elevator Revenue Market Share Forecast by Region (2024-2029)

Figure 79. Global Straight Dental Elevator Sales Market Share Forecast by Head Width (2024-2029)

Figure 80. Global Straight Dental Elevator Revenue Market Share Forecast by Head Width (2024-2029)

Figure 81. Global Straight Dental Elevator Sales Market Share Forecast by Application (2024-2029)

Figure 82. Global Straight Dental Elevator Revenue Market Share Forecast by Application (2024-2029)



#### I would like to order

Product name: Global Straight Dental Elevator Market Growth 2023-2029

Product link: https://marketpublishers.com/r/G826CB748A89EN.html

Price: US\$ 3,660.00 (Single User License / Electronic Delivery)

If you want to order Corporate License or Hard Copy, please, contact our Customer

Service:

info@marketpublishers.com

# **Payment**

To pay by Credit Card (Visa, MasterCard, American Express, PayPal), please, click button on product page <a href="https://marketpublishers.com/r/G826CB748A89EN.html">https://marketpublishers.com/r/G826CB748A89EN.html</a>

To pay by Wire Transfer, please, fill in your contact details in the form below:

First name:	
Last name:	
Email:	
Company:	
Address:	
City:	
Zip code:	
Country:	
Tel:	
Fax:	
Your message:	
	**All fields are required
	Custumer signature

Please, note that by ordering from marketpublishers.com you are agreeing to our Terms & Conditions at <a href="https://marketpublishers.com/docs/terms.html">https://marketpublishers.com/docs/terms.html</a>

To place an order via fax simply print this form, fill in the information below and fax the completed form to +44 20 7900 3970