

Global Storage Basket Mould Market Growth 2023-2029

https://marketpublishers.com/r/GF49D6DC2DF8EN.html

Date: August 2023

Pages: 103

Price: US\$ 3,660.00 (Single User License)

ID: GF49D6DC2DF8EN

Abstracts

The report requires updating with new data and is sent in 48 hours after order is placed.

According to our (LP Info Research) latest study, the global Storage Basket Mould market size was valued at US\$ million in 2022. With growing demand in downstream market and recovery from influence of COVID-19 and the Russia-Ukraine War, the Storage Basket Mould is forecast to a readjusted size of US\$ million by 2029 with a CAGR of % during review period.

The research report highlights the growth potential of the global Storage Basket Mould market. With recovery from influence of COVID-19 and the Russia-Ukraine War, Storage Basket Mould are expected to show stable growth in the future market. However, product differentiation, reducing costs, and supply chain optimization remain crucial for the widespread adoption of Storage Basket Mould. Market players need to invest in research and development, forge strategic partnerships, and align their offerings with evolving consumer preferences to capitalize on the immense opportunities presented by the Storage Basket Mould market.

Key Features:

The report on Storage Basket Mould market reflects various aspects and provide valuable insights into the industry.

Market Size and Growth: The research report provide an overview of the current size and growth of the Storage Basket Mould market. It may include historical data, market segmentation by Type (e.g., Single Cavity, Multi Cavities), and regional breakdowns.



Market Drivers and Challenges: The report can identify and analyse the factors driving the growth of the Storage Basket Mould market, such as government regulations, environmental concerns, technological advancements, and changing consumer preferences. It can also highlight the challenges faced by the industry, including infrastructure limitations, range anxiety, and high upfront costs.

Competitive Landscape: The research report provides analysis of the competitive landscape within the Storage Basket Mould market. It includes profiles of key players, their market share, strategies, and product offerings. The report can also highlight emerging players and their potential impact on the market.

Technological Developments: The research report can delve into the latest technological developments in the Storage Basket Mould industry. This include advancements in Storage Basket Mould technology, Storage Basket Mould new entrants, Storage Basket Mould new investment, and other innovations that are shaping the future of Storage Basket Mould.

Downstream Procumbent Preference: The report can shed light on customer procumbent behaviour and adoption trends in the Storage Basket Mould market. It includes factors influencing customer ' purchasing decisions, preferences for Storage Basket Mould product.

Government Policies and Incentives: The research report analyse the impact of government policies and incentives on the Storage Basket Mould market. This may include an assessment of regulatory frameworks, subsidies, tax incentives, and other measures aimed at promoting Storage Basket Mould market. The report also evaluates the effectiveness of these policies in driving market growth.

Environmental Impact and Sustainability: The research report assess the environmental impact and sustainability aspects of the Storage Basket Mould market.

Market Forecasts and Future Outlook: Based on the analysis conducted, the research report provide market forecasts and outlook for the Storage Basket Mould industry. This includes projections of market size, growth rates, regional trends, and predictions on technological advancements and policy developments.

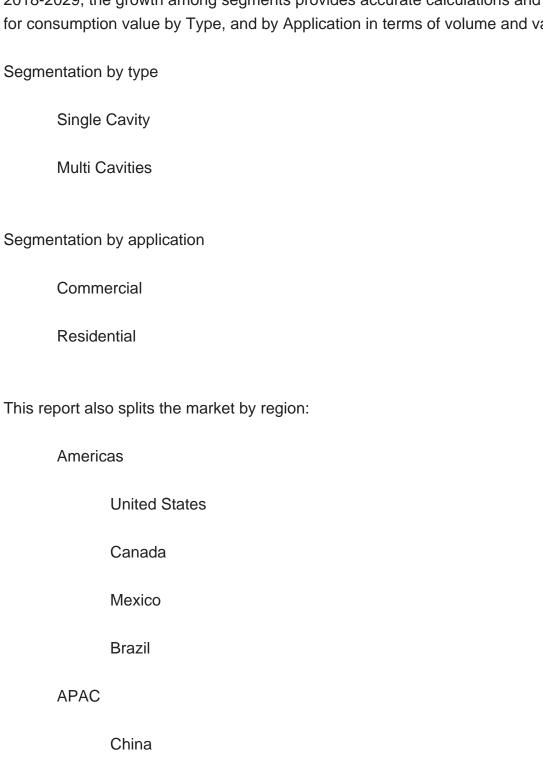
Recommendations and Opportunities: The report conclude with recommendations for industry stakeholders, policymakers, and investors. It highlights potential opportunities for market players to capitalize on emerging trends, overcome challenges, and



contribute to the growth and development of the Storage Basket Mould market.

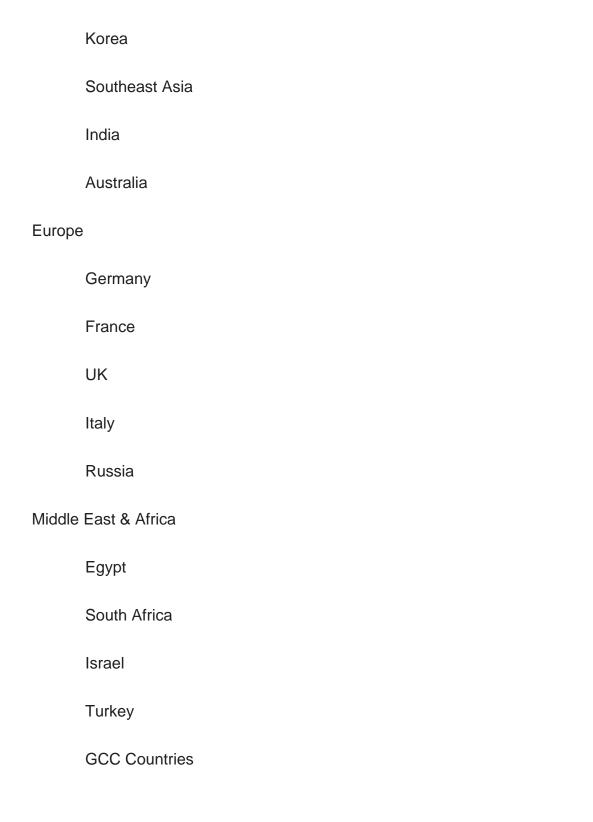
Market Segmentation:

Storage Basket Mould market is split by Type and by Application. For the period 2018-2029, the growth among segments provides accurate calculations and forecasts for consumption value by Type, and by Application in terms of volume and value.



Japan

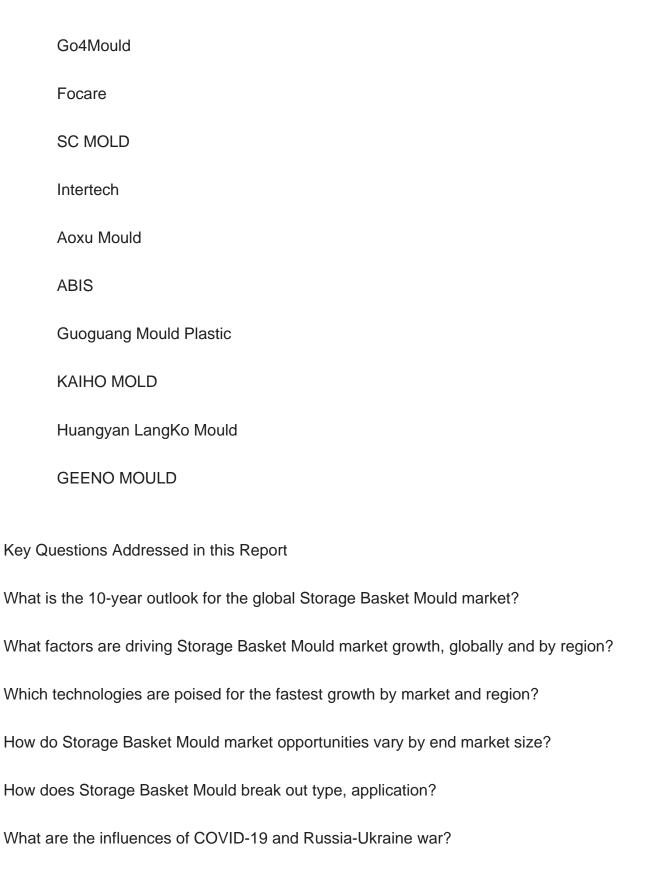




The below companies that are profiled have been selected based on inputs gathered from primary experts and analyzing the company's coverage, product portfolio, its market penetration.

R.D. Mould & Industry







Contents

1 SCOPE OF THE REPORT

- 1.1 Market Introduction
- 1.2 Years Considered
- 1.3 Research Objectives
- 1.4 Market Research Methodology
- 1.5 Research Process and Data Source
- 1.6 Economic Indicators
- 1.7 Currency Considered
- 1.8 Market Estimation Caveats

2 EXECUTIVE SUMMARY

- 2.1 World Market Overview
- 2.1.1 Global Storage Basket Mould Annual Sales 2018-2029
- 2.1.2 World Current & Future Analysis for Storage Basket Mould by Geographic Region, 2018, 2022 & 2029
- 2.1.3 World Current & Future Analysis for Storage Basket Mould by Country/Region, 2018, 2022 & 2029
- 2.2 Storage Basket Mould Segment by Type
 - 2.2.1 Single Cavity
 - 2.2.2 Multi Cavities
- 2.3 Storage Basket Mould Sales by Type
 - 2.3.1 Global Storage Basket Mould Sales Market Share by Type (2018-2023)
 - 2.3.2 Global Storage Basket Mould Revenue and Market Share by Type (2018-2023)
 - 2.3.3 Global Storage Basket Mould Sale Price by Type (2018-2023)
- 2.4 Storage Basket Mould Segment by Application
 - 2.4.1 Commercial
 - 2.4.2 Residential
- 2.5 Storage Basket Mould Sales by Application
 - 2.5.1 Global Storage Basket Mould Sale Market Share by Application (2018-2023)
- 2.5.2 Global Storage Basket Mould Revenue and Market Share by Application (2018-2023)
 - 2.5.3 Global Storage Basket Mould Sale Price by Application (2018-2023)

3 GLOBAL STORAGE BASKET MOULD BY COMPANY



- 3.1 Global Storage Basket Mould Breakdown Data by Company
 - 3.1.1 Global Storage Basket Mould Annual Sales by Company (2018-2023)
 - 3.1.2 Global Storage Basket Mould Sales Market Share by Company (2018-2023)
- 3.2 Global Storage Basket Mould Annual Revenue by Company (2018-2023)
- 3.2.1 Global Storage Basket Mould Revenue by Company (2018-2023)
- 3.2.2 Global Storage Basket Mould Revenue Market Share by Company (2018-2023)
- 3.3 Global Storage Basket Mould Sale Price by Company
- 3.4 Key Manufacturers Storage Basket Mould Producing Area Distribution, Sales Area, Product Type
 - 3.4.1 Key Manufacturers Storage Basket Mould Product Location Distribution
 - 3.4.2 Players Storage Basket Mould Products Offered
- 3.5 Market Concentration Rate Analysis
 - 3.5.1 Competition Landscape Analysis
 - 3.5.2 Concentration Ratio (CR3, CR5 and CR10) & (2018-2023)
- 3.6 New Products and Potential Entrants
- 3.7 Mergers & Acquisitions, Expansion

4 WORLD HISTORIC REVIEW FOR STORAGE BASKET MOULD BY GEOGRAPHIC REGION

- 4.1 World Historic Storage Basket Mould Market Size by Geographic Region (2018-2023)
 - 4.1.1 Global Storage Basket Mould Annual Sales by Geographic Region (2018-2023)
- 4.1.2 Global Storage Basket Mould Annual Revenue by Geographic Region (2018-2023)
- 4.2 World Historic Storage Basket Mould Market Size by Country/Region (2018-2023)
 - 4.2.1 Global Storage Basket Mould Annual Sales by Country/Region (2018-2023)
- 4.2.2 Global Storage Basket Mould Annual Revenue by Country/Region (2018-2023)
- 4.3 Americas Storage Basket Mould Sales Growth
- 4.4 APAC Storage Basket Mould Sales Growth
- 4.5 Europe Storage Basket Mould Sales Growth
- 4.6 Middle East & Africa Storage Basket Mould Sales Growth

5 AMERICAS

- 5.1 Americas Storage Basket Mould Sales by Country
 - 5.1.1 Americas Storage Basket Mould Sales by Country (2018-2023)
 - 5.1.2 Americas Storage Basket Mould Revenue by Country (2018-2023)
- 5.2 Americas Storage Basket Mould Sales by Type



- 5.3 Americas Storage Basket Mould Sales by Application
- 5.4 United States
- 5.5 Canada
- 5.6 Mexico
- 5.7 Brazil

6 APAC

- 6.1 APAC Storage Basket Mould Sales by Region
 - 6.1.1 APAC Storage Basket Mould Sales by Region (2018-2023)
 - 6.1.2 APAC Storage Basket Mould Revenue by Region (2018-2023)
- 6.2 APAC Storage Basket Mould Sales by Type
- 6.3 APAC Storage Basket Mould Sales by Application
- 6.4 China
- 6.5 Japan
- 6.6 South Korea
- 6.7 Southeast Asia
- 6.8 India
- 6.9 Australia
- 6.10 China Taiwan

7 EUROPE

- 7.1 Europe Storage Basket Mould by Country
 - 7.1.1 Europe Storage Basket Mould Sales by Country (2018-2023)
- 7.1.2 Europe Storage Basket Mould Revenue by Country (2018-2023)
- 7.2 Europe Storage Basket Mould Sales by Type
- 7.3 Europe Storage Basket Mould Sales by Application
- 7.4 Germany
- 7.5 France
- 7.6 UK
- 7.7 Italy
- 7.8 Russia

8 MIDDLE EAST & AFRICA

- 8.1 Middle East & Africa Storage Basket Mould by Country
 - 8.1.1 Middle East & Africa Storage Basket Mould Sales by Country (2018-2023)
 - 8.1.2 Middle East & Africa Storage Basket Mould Revenue by Country (2018-2023)



- 8.2 Middle East & Africa Storage Basket Mould Sales by Type
- 8.3 Middle East & Africa Storage Basket Mould Sales by Application
- 8.4 Egypt
- 8.5 South Africa
- 8.6 Israel
- 8.7 Turkey
- 8.8 GCC Countries

9 MARKET DRIVERS, CHALLENGES AND TRENDS

- 9.1 Market Drivers & Growth Opportunities
- 9.2 Market Challenges & Risks
- 9.3 Industry Trends

10 MANUFACTURING COST STRUCTURE ANALYSIS

- 10.1 Raw Material and Suppliers
- 10.2 Manufacturing Cost Structure Analysis of Storage Basket Mould
- 10.3 Manufacturing Process Analysis of Storage Basket Mould
- 10.4 Industry Chain Structure of Storage Basket Mould

11 MARKETING, DISTRIBUTORS AND CUSTOMER

- 11.1 Sales Channel
 - 11.1.1 Direct Channels
 - 11.1.2 Indirect Channels
- 11.2 Storage Basket Mould Distributors
- 11.3 Storage Basket Mould Customer

12 WORLD FORECAST REVIEW FOR STORAGE BASKET MOULD BY GEOGRAPHIC REGION

- 12.1 Global Storage Basket Mould Market Size Forecast by Region
 - 12.1.1 Global Storage Basket Mould Forecast by Region (2024-2029)
 - 12.1.2 Global Storage Basket Mould Annual Revenue Forecast by Region (2024-2029)
- 12.2 Americas Forecast by Country
- 12.3 APAC Forecast by Region
- 12.4 Europe Forecast by Country
- 12.5 Middle East & Africa Forecast by Country



- 12.6 Global Storage Basket Mould Forecast by Type
- 12.7 Global Storage Basket Mould Forecast by Application

13 KEY PLAYERS ANALYSIS

- 13.1 R.D. Mould & Industry
 - 13.1.1 R.D. Mould & Industry Company Information
- 13.1.2 R.D. Mould & Industry Storage Basket Mould Product Portfolios and Specifications
- 13.1.3 R.D. Mould & Industry Storage Basket Mould Sales, Revenue, Price and Gross Margin (2018-2023)
 - 13.1.4 R.D. Mould & Industry Main Business Overview
 - 13.1.5 R.D. Mould & Industry Latest Developments
- 13.2 Go4Mould
 - 13.2.1 Go4Mould Company Information
 - 13.2.2 Go4Mould Storage Basket Mould Product Portfolios and Specifications
- 13.2.3 Go4Mould Storage Basket Mould Sales, Revenue, Price and Gross Margin (2018-2023)
 - 13.2.4 Go4Mould Main Business Overview
 - 13.2.5 Go4Mould Latest Developments
- 13.3 Focare
- 13.3.1 Focare Company Information
- 13.3.2 Focare Storage Basket Mould Product Portfolios and Specifications
- 13.3.3 Focare Storage Basket Mould Sales, Revenue, Price and Gross Margin (2018-2023)
 - 13.3.4 Focare Main Business Overview
 - 13.3.5 Focare Latest Developments
- 13.4 SC MOLD
 - 13.4.1 SC MOLD Company Information
 - 13.4.2 SC MOLD Storage Basket Mould Product Portfolios and Specifications
- 13.4.3 SC MOLD Storage Basket Mould Sales, Revenue, Price and Gross Margin (2018-2023)
 - 13.4.4 SC MOLD Main Business Overview
 - 13.4.5 SC MOLD Latest Developments
- 13.5 Intertech
 - 13.5.1 Intertech Company Information
 - 13.5.2 Intertech Storage Basket Mould Product Portfolios and Specifications
- 13.5.3 Intertech Storage Basket Mould Sales, Revenue, Price and Gross Margin (2018-2023)



- 13.5.4 Intertech Main Business Overview
- 13.5.5 Intertech Latest Developments
- 13.6 Aoxu Mould
 - 13.6.1 Aoxu Mould Company Information
- 13.6.2 Aoxu Mould Storage Basket Mould Product Portfolios and Specifications
- 13.6.3 Aoxu Mould Storage Basket Mould Sales, Revenue, Price and Gross Margin (2018-2023)
 - 13.6.4 Aoxu Mould Main Business Overview
 - 13.6.5 Aoxu Mould Latest Developments
- 13.7 ABIS
- 13.7.1 ABIS Company Information
- 13.7.2 ABIS Storage Basket Mould Product Portfolios and Specifications
- 13.7.3 ABIS Storage Basket Mould Sales, Revenue, Price and Gross Margin (2018-2023)
 - 13.7.4 ABIS Main Business Overview
 - 13.7.5 ABIS Latest Developments
- 13.8 Guoguang Mould Plastic
 - 13.8.1 Guoguang Mould Plastic Company Information
- 13.8.2 Guoguang Mould Plastic Storage Basket Mould Product Portfolios and Specifications
- 13.8.3 Guoguang Mould Plastic Storage Basket Mould Sales, Revenue, Price and Gross Margin (2018-2023)
 - 13.8.4 Guoguang Mould Plastic Main Business Overview
 - 13.8.5 Guoguang Mould Plastic Latest Developments
- 13.9 KAIHO MOLD
 - 13.9.1 KAIHO MOLD Company Information
 - 13.9.2 KAIHO MOLD Storage Basket Mould Product Portfolios and Specifications
- 13.9.3 KAIHO MOLD Storage Basket Mould Sales, Revenue, Price and Gross Margin (2018-2023)
 - 13.9.4 KAIHO MOLD Main Business Overview
 - 13.9.5 KAIHO MOLD Latest Developments
- 13.10 Huangyan LangKo Mould
 - 13.10.1 Huangyan LangKo Mould Company Information
- 13.10.2 Huangyan LangKo Mould Storage Basket Mould Product Portfolios and Specifications
- 13.10.3 Huangyan LangKo Mould Storage Basket Mould Sales, Revenue, Price and Gross Margin (2018-2023)
 - 13.10.4 Huangyan LangKo Mould Main Business Overview
 - 13.10.5 Huangyan LangKo Mould Latest Developments



13.11 GEENO MOULD

- 13.11.1 GEENO MOULD Company Information
- 13.11.2 GEENO MOULD Storage Basket Mould Product Portfolios and Specifications
- 13.11.3 GEENO MOULD Storage Basket Mould Sales, Revenue, Price and Gross Margin (2018-2023)
 - 13.11.4 GEENO MOULD Main Business Overview
 - 13.11.5 GEENO MOULD Latest Developments

14 RESEARCH FINDINGS AND CONCLUSION



List Of Tables

LIST OF TABLES

- Table 1. Storage Basket Mould Annual Sales CAGR by Geographic Region (2018, 2022
- & 2029) & (\$ millions)
- Table 2. Storage Basket Mould Annual Sales CAGR by Country/Region (2018, 2022 &
- 2029) & (\$ millions)
- Table 3. Major Players of Single Cavity
- Table 4. Major Players of Multi Cavities
- Table 5. Global Storage Basket Mould Sales by Type (2018-2023) & (K Units)
- Table 6. Global Storage Basket Mould Sales Market Share by Type (2018-2023)
- Table 7. Global Storage Basket Mould Revenue by Type (2018-2023) & (\$ million)
- Table 8. Global Storage Basket Mould Revenue Market Share by Type (2018-2023)
- Table 9. Global Storage Basket Mould Sale Price by Type (2018-2023) & (US\$/Unit)
- Table 10. Global Storage Basket Mould Sales by Application (2018-2023) & (K Units)
- Table 11. Global Storage Basket Mould Sales Market Share by Application (2018-2023)
- Table 12. Global Storage Basket Mould Revenue by Application (2018-2023)
- Table 13. Global Storage Basket Mould Revenue Market Share by Application (2018-2023)
- Table 14. Global Storage Basket Mould Sale Price by Application (2018-2023) & (US\$/Unit)
- Table 15. Global Storage Basket Mould Sales by Company (2018-2023) & (K Units)
- Table 16. Global Storage Basket Mould Sales Market Share by Company (2018-2023)
- Table 17. Global Storage Basket Mould Revenue by Company (2018-2023) (\$ Millions)
- Table 18. Global Storage Basket Mould Revenue Market Share by Company (2018-2023)
- Table 19. Global Storage Basket Mould Sale Price by Company (2018-2023) & (US\$/Unit)
- Table 20. Key Manufacturers Storage Basket Mould Producing Area Distribution and Sales Area
- Table 21. Players Storage Basket Mould Products Offered
- Table 22. Storage Basket Mould Concentration Ratio (CR3, CR5 and CR10) & (2018-2023)
- Table 23. New Products and Potential Entrants
- Table 24. Mergers & Acquisitions, Expansion
- Table 25. Global Storage Basket Mould Sales by Geographic Region (2018-2023) & (K Units)
- Table 26. Global Storage Basket Mould Sales Market Share Geographic Region



(2018-2023)

- Table 27. Global Storage Basket Mould Revenue by Geographic Region (2018-2023) & (\$ millions)
- Table 28. Global Storage Basket Mould Revenue Market Share by Geographic Region (2018-2023)
- Table 29. Global Storage Basket Mould Sales by Country/Region (2018-2023) & (K Units)
- Table 30. Global Storage Basket Mould Sales Market Share by Country/Region (2018-2023)
- Table 31. Global Storage Basket Mould Revenue by Country/Region (2018-2023) & (\$ millions)
- Table 32. Global Storage Basket Mould Revenue Market Share by Country/Region (2018-2023)
- Table 33. Americas Storage Basket Mould Sales by Country (2018-2023) & (K Units)
- Table 34. Americas Storage Basket Mould Sales Market Share by Country (2018-2023)
- Table 35. Americas Storage Basket Mould Revenue by Country (2018-2023) & (\$ Millions)
- Table 36. Americas Storage Basket Mould Revenue Market Share by Country (2018-2023)
- Table 37. Americas Storage Basket Mould Sales by Type (2018-2023) & (K Units)
- Table 38. Americas Storage Basket Mould Sales by Application (2018-2023) & (K Units)
- Table 39. APAC Storage Basket Mould Sales by Region (2018-2023) & (K Units)
- Table 40. APAC Storage Basket Mould Sales Market Share by Region (2018-2023)
- Table 41. APAC Storage Basket Mould Revenue by Region (2018-2023) & (\$ Millions)
- Table 42. APAC Storage Basket Mould Revenue Market Share by Region (2018-2023)
- Table 43. APAC Storage Basket Mould Sales by Type (2018-2023) & (K Units)
- Table 44. APAC Storage Basket Mould Sales by Application (2018-2023) & (K Units)
- Table 45. Europe Storage Basket Mould Sales by Country (2018-2023) & (K Units)
- Table 46. Europe Storage Basket Mould Sales Market Share by Country (2018-2023)
- Table 47. Europe Storage Basket Mould Revenue by Country (2018-2023) & (\$ Millions)
- Table 48. Europe Storage Basket Mould Revenue Market Share by Country (2018-2023)
- Table 49. Europe Storage Basket Mould Sales by Type (2018-2023) & (K Units)
- Table 50. Europe Storage Basket Mould Sales by Application (2018-2023) & (K Units)
- Table 51. Middle East & Africa Storage Basket Mould Sales by Country (2018-2023) & (K Units)
- Table 52. Middle East & Africa Storage Basket Mould Sales Market Share by Country (2018-2023)
- Table 53. Middle East & Africa Storage Basket Mould Revenue by Country (2018-2023)



& (\$ Millions)

Table 54. Middle East & Africa Storage Basket Mould Revenue Market Share by Country (2018-2023)

Table 55. Middle East & Africa Storage Basket Mould Sales by Type (2018-2023) & (K Units)

Table 56. Middle East & Africa Storage Basket Mould Sales by Application (2018-2023) & (K Units)

Table 57. Key Market Drivers & Growth Opportunities of Storage Basket Mould

Table 58. Key Market Challenges & Risks of Storage Basket Mould

Table 59. Key Industry Trends of Storage Basket Mould

Table 60. Storage Basket Mould Raw Material

Table 61. Key Suppliers of Raw Materials

Table 62. Storage Basket Mould Distributors List

Table 63. Storage Basket Mould Customer List

Table 64. Global Storage Basket Mould Sales Forecast by Region (2024-2029) & (K Units)

Table 65. Global Storage Basket Mould Revenue Forecast by Region (2024-2029) & (\$ millions)

Table 66. Americas Storage Basket Mould Sales Forecast by Country (2024-2029) & (K Units)

Table 67. Americas Storage Basket Mould Revenue Forecast by Country (2024-2029) & (\$ millions)

Table 68. APAC Storage Basket Mould Sales Forecast by Region (2024-2029) & (K Units)

Table 69. APAC Storage Basket Mould Revenue Forecast by Region (2024-2029) & (\$ millions)

Table 70. Europe Storage Basket Mould Sales Forecast by Country (2024-2029) & (K Units)

Table 71. Europe Storage Basket Mould Revenue Forecast by Country (2024-2029) & (\$ millions)

Table 72. Middle East & Africa Storage Basket Mould Sales Forecast by Country (2024-2029) & (K Units)

Table 73. Middle East & Africa Storage Basket Mould Revenue Forecast by Country (2024-2029) & (\$ millions)

Table 74. Global Storage Basket Mould Sales Forecast by Type (2024-2029) & (K Units)

Table 75. Global Storage Basket Mould Revenue Forecast by Type (2024-2029) & (\$ Millions)

Table 76. Global Storage Basket Mould Sales Forecast by Application (2024-2029) & (K



Units)

Table 77. Global Storage Basket Mould Revenue Forecast by Application (2024-2029) & (\$ Millions)

Table 78. R.D. Mould & Industry Basic Information, Storage Basket Mould Manufacturing Base, Sales Area and Its Competitors

Table 79. R.D. Mould & Industry Storage Basket Mould Product Portfolios and Specifications

Table 80. R.D. Mould & Industry Storage Basket Mould Sales (K Units), Revenue (\$ Million), Price (US\$/Unit) and Gross Margin (2018-2023)

Table 81. R.D. Mould & Industry Main Business

Table 82. R.D. Mould & Industry Latest Developments

Table 83. Go4Mould Basic Information, Storage Basket Mould Manufacturing Base,

Sales Area and Its Competitors

Table 84. Go4Mould Storage Basket Mould Product Portfolios and Specifications

Table 85. Go4Mould Storage Basket Mould Sales (K Units), Revenue (\$ Million), Price (US\$/Unit) and Gross Margin (2018-2023)

Table 86. Go4Mould Main Business

Table 87. Go4Mould Latest Developments

Table 88. Focare Basic Information, Storage Basket Mould Manufacturing Base, Sales Area and Its Competitors

Table 89. Focare Storage Basket Mould Product Portfolios and Specifications

Table 90. Focare Storage Basket Mould Sales (K Units), Revenue (\$ Million), Price (US\$/Unit) and Gross Margin (2018-2023)

Table 91. Focare Main Business

Table 92. Focare Latest Developments

Table 93. SC MOLD Basic Information, Storage Basket Mould Manufacturing Base, Sales Area and Its Competitors

Table 94. SC MOLD Storage Basket Mould Product Portfolios and Specifications

Table 95. SC MOLD Storage Basket Mould Sales (K Units), Revenue (\$ Million), Price (US\$/Unit) and Gross Margin (2018-2023)

Table 96. SC MOLD Main Business

Table 97. SC MOLD Latest Developments

Table 98. Intertech Basic Information, Storage Basket Mould Manufacturing Base, Sales Area and Its Competitors

Table 99. Intertech Storage Basket Mould Product Portfolios and Specifications

Table 100. Intertech Storage Basket Mould Sales (K Units), Revenue (\$ Million), Price (US\$/Unit) and Gross Margin (2018-2023)

Table 101. Intertech Main Business

Table 102. Intertech Latest Developments



Table 103. Aoxu Mould Basic Information, Storage Basket Mould Manufacturing Base, Sales Area and Its Competitors

Table 104. Aoxu Mould Storage Basket Mould Product Portfolios and Specifications

Table 105. Aoxu Mould Storage Basket Mould Sales (K Units), Revenue (\$ Million),

Price (US\$/Unit) and Gross Margin (2018-2023)

Table 106. Aoxu Mould Main Business

Table 107. Aoxu Mould Latest Developments

Table 108. ABIS Basic Information, Storage Basket Mould Manufacturing Base, Sales Area and Its Competitors

Table 109. ABIS Storage Basket Mould Product Portfolios and Specifications

Table 110. ABIS Storage Basket Mould Sales (K Units), Revenue (\$ Million), Price (US\$/Unit) and Gross Margin (2018-2023)

Table 111. ABIS Main Business

Table 112. ABIS Latest Developments

Table 113. Guoguang Mould Plastic Basic Information, Storage Basket Mould Manufacturing Base, Sales Area and Its Competitors

Table 114. Guoguang Mould Plastic Storage Basket Mould Product Portfolios and Specifications

Table 115. Guoguang Mould Plastic Storage Basket Mould Sales (K Units), Revenue (\$ Million), Price (US\$/Unit) and Gross Margin (2018-2023)

Table 116. Guoguang Mould Plastic Main Business

Table 117. Guoguang Mould Plastic Latest Developments

Table 118. KAIHO MOLD Basic Information, Storage Basket Mould Manufacturing

Base, Sales Area and Its Competitors

Table 119. KAIHO MOLD Storage Basket Mould Product Portfolios and Specifications

Table 120. KAIHO MOLD Storage Basket Mould Sales (K Units), Revenue (\$ Million),

Price (US\$/Unit) and Gross Margin (2018-2023)

Table 121. KAIHO MOLD Main Business

Table 122. KAIHO MOLD Latest Developments

Table 123. Huangyan LangKo Mould Basic Information, Storage Basket Mould

Manufacturing Base, Sales Area and Its Competitors

Table 124. Huangyan LangKo Mould Storage Basket Mould Product Portfolios and Specifications

Table 125. Huangyan LangKo Mould Storage Basket Mould Sales (K Units), Revenue

(\$ Million), Price (US\$/Unit) and Gross Margin (2018-2023)

Table 126. Huangyan LangKo Mould Main Business

Table 127. Huangyan LangKo Mould Latest Developments

Table 128. GEENO MOULD Basic Information, Storage Basket Mould Manufacturing

Base, Sales Area and Its Competitors



Table 129. GEENO MOULD Storage Basket Mould Product Portfolios and Specifications

Table 130. GEENO MOULD Storage Basket Mould Sales (K Units), Revenue (\$ Million), Price (US\$/Unit) and Gross Margin (2018-2023)

Table 131. GEENO MOULD Main Business

Table 132. GEENO MOULD Latest Developments



List Of Figures

LIST OF FIGURES

- Figure 1. Picture of Storage Basket Mould
- Figure 2. Storage Basket Mould Report Years Considered
- Figure 3. Research Objectives
- Figure 4. Research Methodology
- Figure 5. Research Process and Data Source
- Figure 6. Global Storage Basket Mould Sales Growth Rate 2018-2029 (K Units)
- Figure 7. Global Storage Basket Mould Revenue Growth Rate 2018-2029 (\$ Millions)
- Figure 8. Storage Basket Mould Sales by Region (2018, 2022 & 2029) & (\$ Millions)
- Figure 9. Product Picture of Single Cavity
- Figure 10. Product Picture of Multi Cavities
- Figure 11. Global Storage Basket Mould Sales Market Share by Type in 2022
- Figure 12. Global Storage Basket Mould Revenue Market Share by Type (2018-2023)
- Figure 13. Storage Basket Mould Consumed in Commercial
- Figure 14. Global Storage Basket Mould Market: Commercial (2018-2023) & (K Units)
- Figure 15. Storage Basket Mould Consumed in Residential
- Figure 16. Global Storage Basket Mould Market: Residential (2018-2023) & (K Units)
- Figure 17. Global Storage Basket Mould Sales Market Share by Application (2022)
- Figure 18. Global Storage Basket Mould Revenue Market Share by Application in 2022
- Figure 19. Storage Basket Mould Sales Market by Company in 2022 (K Units)
- Figure 20. Global Storage Basket Mould Sales Market Share by Company in 2022
- Figure 21. Storage Basket Mould Revenue Market by Company in 2022 (\$ Million)
- Figure 22. Global Storage Basket Mould Revenue Market Share by Company in 2022.
- Figure 23. Global Storage Basket Mould Sales Market Share by Geographic Region (2018-2023)
- Figure 24. Global Storage Basket Mould Revenue Market Share by Geographic Region in 2022
- Figure 25. Americas Storage Basket Mould Sales 2018-2023 (K Units)
- Figure 26. Americas Storage Basket Mould Revenue 2018-2023 (\$ Millions)
- Figure 27. APAC Storage Basket Mould Sales 2018-2023 (K Units)
- Figure 28. APAC Storage Basket Mould Revenue 2018-2023 (\$ Millions)
- Figure 29. Europe Storage Basket Mould Sales 2018-2023 (K Units)
- Figure 30. Europe Storage Basket Mould Revenue 2018-2023 (\$ Millions)
- Figure 31. Middle East & Africa Storage Basket Mould Sales 2018-2023 (K Units)
- Figure 32. Middle East & Africa Storage Basket Mould Revenue 2018-2023 (\$ Millions)
- Figure 33. Americas Storage Basket Mould Sales Market Share by Country in 2022



- Figure 34. Americas Storage Basket Mould Revenue Market Share by Country in 2022
- Figure 35. Americas Storage Basket Mould Sales Market Share by Type (2018-2023)
- Figure 36. Americas Storage Basket Mould Sales Market Share by Application (2018-2023)
- Figure 37. United States Storage Basket Mould Revenue Growth 2018-2023 (\$ Millions)
- Figure 38. Canada Storage Basket Mould Revenue Growth 2018-2023 (\$ Millions)
- Figure 39. Mexico Storage Basket Mould Revenue Growth 2018-2023 (\$ Millions)
- Figure 40. Brazil Storage Basket Mould Revenue Growth 2018-2023 (\$ Millions)
- Figure 41. APAC Storage Basket Mould Sales Market Share by Region in 2022
- Figure 42. APAC Storage Basket Mould Revenue Market Share by Regions in 2022
- Figure 43. APAC Storage Basket Mould Sales Market Share by Type (2018-2023)
- Figure 44. APAC Storage Basket Mould Sales Market Share by Application (2018-2023)
- Figure 45. China Storage Basket Mould Revenue Growth 2018-2023 (\$ Millions)
- Figure 46. Japan Storage Basket Mould Revenue Growth 2018-2023 (\$ Millions)
- Figure 47. South Korea Storage Basket Mould Revenue Growth 2018-2023 (\$ Millions)
- Figure 48. Southeast Asia Storage Basket Mould Revenue Growth 2018-2023 (\$ Millions)
- Figure 49. India Storage Basket Mould Revenue Growth 2018-2023 (\$ Millions)
- Figure 50. Australia Storage Basket Mould Revenue Growth 2018-2023 (\$ Millions)
- Figure 51. China Taiwan Storage Basket Mould Revenue Growth 2018-2023 (\$ Millions)
- Figure 52. Europe Storage Basket Mould Sales Market Share by Country in 2022
- Figure 53. Europe Storage Basket Mould Revenue Market Share by Country in 2022
- Figure 54. Europe Storage Basket Mould Sales Market Share by Type (2018-2023)
- Figure 55. Europe Storage Basket Mould Sales Market Share by Application (2018-2023)
- Figure 56. Germany Storage Basket Mould Revenue Growth 2018-2023 (\$ Millions)
- Figure 57. France Storage Basket Mould Revenue Growth 2018-2023 (\$ Millions)
- Figure 58. UK Storage Basket Mould Revenue Growth 2018-2023 (\$ Millions)
- Figure 59. Italy Storage Basket Mould Revenue Growth 2018-2023 (\$ Millions)
- Figure 60. Russia Storage Basket Mould Revenue Growth 2018-2023 (\$ Millions)
- Figure 61. Middle East & Africa Storage Basket Mould Sales Market Share by Country in 2022
- Figure 62. Middle East & Africa Storage Basket Mould Revenue Market Share by Country in 2022
- Figure 63. Middle East & Africa Storage Basket Mould Sales Market Share by Type (2018-2023)
- Figure 64. Middle East & Africa Storage Basket Mould Sales Market Share by Application (2018-2023)
- Figure 65. Egypt Storage Basket Mould Revenue Growth 2018-2023 (\$ Millions)



- Figure 66. South Africa Storage Basket Mould Revenue Growth 2018-2023 (\$ Millions)
- Figure 67. Israel Storage Basket Mould Revenue Growth 2018-2023 (\$ Millions)
- Figure 68. Turkey Storage Basket Mould Revenue Growth 2018-2023 (\$ Millions)
- Figure 69. GCC Country Storage Basket Mould Revenue Growth 2018-2023 (\$ Millions)
- Figure 70. Manufacturing Cost Structure Analysis of Storage Basket Mould in 2022
- Figure 71. Manufacturing Process Analysis of Storage Basket Mould
- Figure 72. Industry Chain Structure of Storage Basket Mould
- Figure 73. Channels of Distribution
- Figure 74. Global Storage Basket Mould Sales Market Forecast by Region (2024-2029)
- Figure 75. Global Storage Basket Mould Revenue Market Share Forecast by Region (2024-2029)
- Figure 76. Global Storage Basket Mould Sales Market Share Forecast by Type (2024-2029)
- Figure 77. Global Storage Basket Mould Revenue Market Share Forecast by Type (2024-2029)
- Figure 78. Global Storage Basket Mould Sales Market Share Forecast by Application (2024-2029)
- Figure 79. Global Storage Basket Mould Revenue Market Share Forecast by Application (2024-2029)



I would like to order

Product name: Global Storage Basket Mould Market Growth 2023-2029
Product link: https://marketpublishers.com/r/GF49D6DC2DF8EN.html

Price: US\$ 3,660.00 (Single User License / Electronic Delivery)

If you want to order Corporate License or Hard Copy, please, contact our Customer

Service:

info@marketpublishers.com

Payment

To pay by Credit Card (Visa, MasterCard, American Express, PayPal), please, click button on product page https://marketpublishers.com/r/GF49D6DC2DF8EN.html

To pay by Wire Transfer, please, fill in your contact details in the form below:

First name:	
Last name:	
Email:	
Company:	
Address:	
City:	
Zip code:	
Country:	
Tel:	
Fax:	
Your message:	
	**All fields are required
	Custumer signature

Please, note that by ordering from marketpublishers.com you are agreeing to our Terms & Conditions at https://marketpublishers.com/docs/terms.html

To place an order via fax simply print this form, fill in the information below and fax the completed form to +44 20 7900 3970