

Global Sterile Suction Catheter Market Growth 2023-2029

https://marketpublishers.com/r/G26C2FCEDE7DEN.html

Date: December 2023

Pages: 122

Price: US\$ 3,660.00 (Single User License)

ID: G26C2FCEDE7DEN

Abstracts

The report requires updating with new data and is sent in 48 hours after order is placed.

According to our LPI (LP Information) latest study, the global Sterile Suction Catheter market size was valued at US\$ million in 2022. With growing demand in downstream market, the Sterile Suction Catheter is forecast to a readjusted size of US\$ million by 2029 with a CAGR of % during review period.

The research report highlights the growth potential of the global Sterile Suction Catheter market. Sterile Suction Catheter are expected to show stable growth in the future market. However, product differentiation, reducing costs, and supply chain optimization remain crucial for the widespread adoption of Sterile Suction Catheter. Market players need to invest in research and development, forge strategic partnerships, and align their offerings with evolving consumer preferences to capitalize on the immense opportunities presented by the Sterile Suction Catheter market.

Key Features:

The report on Sterile Suction Catheter market reflects various aspects and provide valuable insights into the industry.

Market Size and Growth: The research report provide an overview of the current size and growth of the Sterile Suction Catheter market. It may include historical data, market segmentation by Type (e.g., Beveled Type, Ideal Type), and regional breakdowns.

Market Drivers and Challenges: The report can identify and analyse the factors driving the growth of the Sterile Suction Catheter market, such as government regulations,



environmental concerns, technological advancements, and changing consumer preferences. It can also highlight the challenges faced by the industry, including infrastructure limitations, range anxiety, and high upfront costs.

Competitive Landscape: The research report provides analysis of the competitive landscape within the Sterile Suction Catheter market. It includes profiles of key players, their market share, strategies, and product offerings. The report can also highlight emerging players and their potential impact on the market.

Technological Developments: The research report can delve into the latest technological developments in the Sterile Suction Catheter industry. This include advancements in Sterile Suction Catheter technology, Sterile Suction Catheter new entrants, Sterile Suction Catheter new investment, and other innovations that are shaping the future of Sterile Suction Catheter.

Downstream Procumbent Preference: The report can shed light on customer procumbent behaviour and adoption trends in the Sterile Suction Catheter market. It includes factors influencing customer 'purchasing decisions, preferences for Sterile Suction Catheter product.

Government Policies and Incentives: The research report analyse the impact of government policies and incentives on the Sterile Suction Catheter market. This may include an assessment of regulatory frameworks, subsidies, tax incentives, and other measures aimed at promoting Sterile Suction Catheter market. The report also evaluates the effectiveness of these policies in driving market growth.

Environmental Impact and Sustainability: The research report assess the environmental impact and sustainability aspects of the Sterile Suction Catheter market.

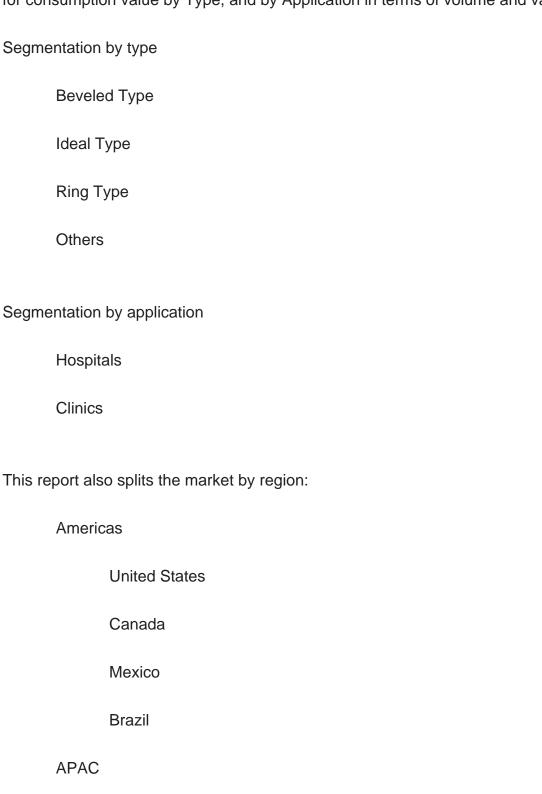
Market Forecasts and Future Outlook: Based on the analysis conducted, the research report provide market forecasts and outlook for the Sterile Suction Catheter industry. This includes projections of market size, growth rates, regional trends, and predictions on technological advancements and policy developments.

Recommendations and Opportunities: The report conclude with recommendations for industry stakeholders, policymakers, and investors. It highlights potential opportunities for market players to capitalize on emerging trends, overcome challenges, and contribute to the growth and development of the Sterile Suction Catheter market.



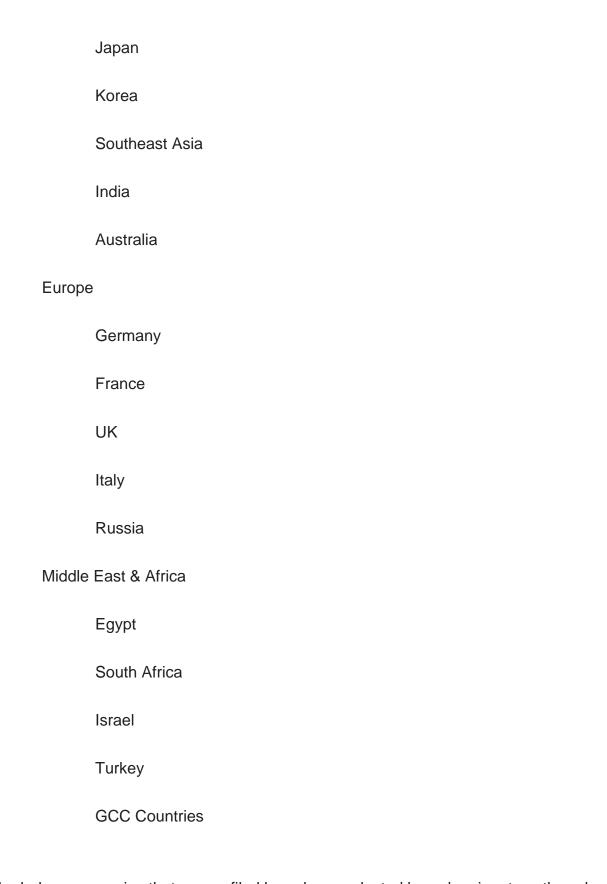
Market Segmentation:

Sterile Suction Catheter market is split by Type and by Application. For the period 2018-2029, the growth among segments provides accurate calculations and forecasts for consumption value by Type, and by Application in terms of volume and value.



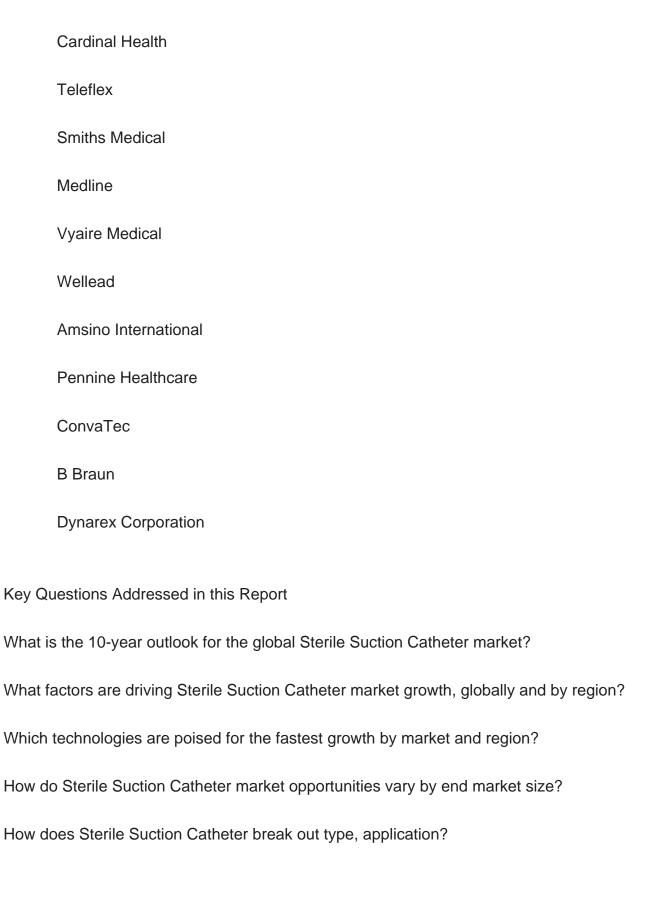
China





The below companies that are profiled have been selected based on inputs gathered from primary experts and analyzing the company's coverage, product portfolio, its market penetration.







Contents

1 SCOPE OF THE REPORT

- 1.1 Market Introduction
- 1.2 Years Considered
- 1.3 Research Objectives
- 1.4 Market Research Methodology
- 1.5 Research Process and Data Source
- 1.6 Economic Indicators
- 1.7 Currency Considered
- 1.8 Market Estimation Caveats

2 EXECUTIVE SUMMARY

- 2.1 World Market Overview
 - 2.1.1 Global Sterile Suction Catheter Annual Sales 2018-2029
- 2.1.2 World Current & Future Analysis for Sterile Suction Catheter by Geographic Region, 2018, 2022 & 2029
- 2.1.3 World Current & Future Analysis for Sterile Suction Catheter by Country/Region, 2018, 2022 & 2029
- 2.2 Sterile Suction Catheter Segment by Type
 - 2.2.1 Beveled Type
 - 2.2.2 Ideal Type
 - 2.2.3 Ring Type
 - 2.2.4 Others
- 2.3 Sterile Suction Catheter Sales by Type
 - 2.3.1 Global Sterile Suction Catheter Sales Market Share by Type (2018-2023)
 - 2.3.2 Global Sterile Suction Catheter Revenue and Market Share by Type (2018-2023)
 - 2.3.3 Global Sterile Suction Catheter Sale Price by Type (2018-2023)
- 2.4 Sterile Suction Catheter Segment by Application
 - 2.4.1 Hospitals
 - 2.4.2 Clinics
- 2.5 Sterile Suction Catheter Sales by Application
- 2.5.1 Global Sterile Suction Catheter Sale Market Share by Application (2018-2023)
- 2.5.2 Global Sterile Suction Catheter Revenue and Market Share by Application (2018-2023)
 - 2.5.3 Global Sterile Suction Catheter Sale Price by Application (2018-2023)



3 GLOBAL STERILE SUCTION CATHETER BY COMPANY

- 3.1 Global Sterile Suction Catheter Breakdown Data by Company
 - 3.1.1 Global Sterile Suction Catheter Annual Sales by Company (2018-2023)
 - 3.1.2 Global Sterile Suction Catheter Sales Market Share by Company (2018-2023)
- 3.2 Global Sterile Suction Catheter Annual Revenue by Company (2018-2023)
- 3.2.1 Global Sterile Suction Catheter Revenue by Company (2018-2023)
- 3.2.2 Global Sterile Suction Catheter Revenue Market Share by Company (2018-2023)
- 3.3 Global Sterile Suction Catheter Sale Price by Company
- 3.4 Key Manufacturers Sterile Suction Catheter Producing Area Distribution, Sales Area, Product Type
 - 3.4.1 Key Manufacturers Sterile Suction Catheter Product Location Distribution
 - 3.4.2 Players Sterile Suction Catheter Products Offered
- 3.5 Market Concentration Rate Analysis
 - 3.5.1 Competition Landscape Analysis
 - 3.5.2 Concentration Ratio (CR3, CR5 and CR10) & (2018-2023)
- 3.6 New Products and Potential Entrants
- 3.7 Mergers & Acquisitions, Expansion

4 WORLD HISTORIC REVIEW FOR STERILE SUCTION CATHETER BY GEOGRAPHIC REGION

- 4.1 World Historic Sterile Suction Catheter Market Size by Geographic Region (2018-2023)
 - 4.1.1 Global Sterile Suction Catheter Annual Sales by Geographic Region (2018-2023)
- 4.1.2 Global Sterile Suction Catheter Annual Revenue by Geographic Region (2018-2023)
- 4.2 World Historic Sterile Suction Catheter Market Size by Country/Region (2018-2023)
 - 4.2.1 Global Sterile Suction Catheter Annual Sales by Country/Region (2018-2023)
- 4.2.2 Global Sterile Suction Catheter Annual Revenue by Country/Region (2018-2023)
- 4.3 Americas Sterile Suction Catheter Sales Growth
- 4.4 APAC Sterile Suction Catheter Sales Growth
- 4.5 Europe Sterile Suction Catheter Sales Growth
- 4.6 Middle East & Africa Sterile Suction Catheter Sales Growth

5 AMERICAS

- 5.1 Americas Sterile Suction Catheter Sales by Country
 - 5.1.1 Americas Sterile Suction Catheter Sales by Country (2018-2023)



- 5.1.2 Americas Sterile Suction Catheter Revenue by Country (2018-2023)
- 5.2 Americas Sterile Suction Catheter Sales by Type
- 5.3 Americas Sterile Suction Catheter Sales by Application
- 5.4 United States
- 5.5 Canada
- 5.6 Mexico
- 5.7 Brazil

6 APAC

- 6.1 APAC Sterile Suction Catheter Sales by Region
- 6.1.1 APAC Sterile Suction Catheter Sales by Region (2018-2023)
- 6.1.2 APAC Sterile Suction Catheter Revenue by Region (2018-2023)
- 6.2 APAC Sterile Suction Catheter Sales by Type
- 6.3 APAC Sterile Suction Catheter Sales by Application
- 6.4 China
- 6.5 Japan
- 6.6 South Korea
- 6.7 Southeast Asia
- 6.8 India
- 6.9 Australia
- 6.10 China Taiwan

7 EUROPE

- 7.1 Europe Sterile Suction Catheter by Country
 - 7.1.1 Europe Sterile Suction Catheter Sales by Country (2018-2023)
 - 7.1.2 Europe Sterile Suction Catheter Revenue by Country (2018-2023)
- 7.2 Europe Sterile Suction Catheter Sales by Type
- 7.3 Europe Sterile Suction Catheter Sales by Application
- 7.4 Germany
- 7.5 France
- 7.6 UK
- 7.7 Italy
- 7.8 Russia

8 MIDDLE EAST & AFRICA

8.1 Middle East & Africa Sterile Suction Catheter by Country



- 8.1.1 Middle East & Africa Sterile Suction Catheter Sales by Country (2018-2023)
- 8.1.2 Middle East & Africa Sterile Suction Catheter Revenue by Country (2018-2023)
- 8.2 Middle East & Africa Sterile Suction Catheter Sales by Type
- 8.3 Middle East & Africa Sterile Suction Catheter Sales by Application
- 8.4 Egypt
- 8.5 South Africa
- 8.6 Israel
- 8.7 Turkey
- 8.8 GCC Countries

9 MARKET DRIVERS, CHALLENGES AND TRENDS

- 9.1 Market Drivers & Growth Opportunities
- 9.2 Market Challenges & Risks
- 9.3 Industry Trends

10 MANUFACTURING COST STRUCTURE ANALYSIS

- 10.1 Raw Material and Suppliers
- 10.2 Manufacturing Cost Structure Analysis of Sterile Suction Catheter
- 10.3 Manufacturing Process Analysis of Sterile Suction Catheter
- 10.4 Industry Chain Structure of Sterile Suction Catheter

11 MARKETING, DISTRIBUTORS AND CUSTOMER

- 11.1 Sales Channel
 - 11.1.1 Direct Channels
 - 11.1.2 Indirect Channels
- 11.2 Sterile Suction Catheter Distributors
- 11.3 Sterile Suction Catheter Customer

12 WORLD FORECAST REVIEW FOR STERILE SUCTION CATHETER BY GEOGRAPHIC REGION

- 12.1 Global Sterile Suction Catheter Market Size Forecast by Region
- 12.1.1 Global Sterile Suction Catheter Forecast by Region (2024-2029)
- 12.1.2 Global Sterile Suction Catheter Annual Revenue Forecast by Region (2024-2029)
- 12.2 Americas Forecast by Country



- 12.3 APAC Forecast by Region
- 12.4 Europe Forecast by Country
- 12.5 Middle East & Africa Forecast by Country
- 12.6 Global Sterile Suction Catheter Forecast by Type
- 12.7 Global Sterile Suction Catheter Forecast by Application

13 KEY PLAYERS ANALYSIS

- 13.1 Cardinal Health
 - 13.1.1 Cardinal Health Company Information
 - 13.1.2 Cardinal Health Sterile Suction Catheter Product Portfolios and Specifications
- 13.1.3 Cardinal Health Sterile Suction Catheter Sales, Revenue, Price and Gross Margin (2018-2023)
 - 13.1.4 Cardinal Health Main Business Overview
 - 13.1.5 Cardinal Health Latest Developments
- 13.2 Teleflex
 - 13.2.1 Teleflex Company Information
 - 13.2.2 Teleflex Sterile Suction Catheter Product Portfolios and Specifications
- 13.2.3 Teleflex Sterile Suction Catheter Sales, Revenue, Price and Gross Margin (2018-2023)
- 13.2.4 Teleflex Main Business Overview
- 13.2.5 Teleflex Latest Developments
- 13.3 Smiths Medical
 - 13.3.1 Smiths Medical Company Information
 - 13.3.2 Smiths Medical Sterile Suction Catheter Product Portfolios and Specifications
- 13.3.3 Smiths Medical Sterile Suction Catheter Sales, Revenue, Price and Gross Margin (2018-2023)
 - 13.3.4 Smiths Medical Main Business Overview
 - 13.3.5 Smiths Medical Latest Developments
- 13.4 Medline
 - 13.4.1 Medline Company Information
 - 13.4.2 Medline Sterile Suction Catheter Product Portfolios and Specifications
- 13.4.3 Medline Sterile Suction Catheter Sales, Revenue, Price and Gross Margin (2018-2023)
 - 13.4.4 Medline Main Business Overview
 - 13.4.5 Medline Latest Developments
- 13.5 Vyaire Medical
- 13.5.1 Vyaire Medical Company Information
- 13.5.2 Vyaire Medical Sterile Suction Catheter Product Portfolios and Specifications



- 13.5.3 Vyaire Medical Sterile Suction Catheter Sales, Revenue, Price and Gross Margin (2018-2023)
 - 13.5.4 Vyaire Medical Main Business Overview
 - 13.5.5 Vyaire Medical Latest Developments
- 13.6 Wellead
 - 13.6.1 Wellead Company Information
 - 13.6.2 Wellead Sterile Suction Catheter Product Portfolios and Specifications
- 13.6.3 Wellead Sterile Suction Catheter Sales, Revenue, Price and Gross Margin (2018-2023)
 - 13.6.4 Wellead Main Business Overview
 - 13.6.5 Wellead Latest Developments
- 13.7 Amsino International
- 13.7.1 Amsino International Company Information
- 13.7.2 Amsino International Sterile Suction Catheter Product Portfolios and Specifications
- 13.7.3 Amsino International Sterile Suction Catheter Sales, Revenue, Price and Gross Margin (2018-2023)
 - 13.7.4 Amsino International Main Business Overview
 - 13.7.5 Amsino International Latest Developments
- 13.8 Pennine Healthcare
 - 13.8.1 Pennine Healthcare Company Information
- 13.8.2 Pennine Healthcare Sterile Suction Catheter Product Portfolios and Specifications
- 13.8.3 Pennine Healthcare Sterile Suction Catheter Sales, Revenue, Price and Gross Margin (2018-2023)
 - 13.8.4 Pennine Healthcare Main Business Overview
 - 13.8.5 Pennine Healthcare Latest Developments
- 13.9 ConvaTec
 - 13.9.1 ConvaTec Company Information
 - 13.9.2 ConvaTec Sterile Suction Catheter Product Portfolios and Specifications
- 13.9.3 ConvaTec Sterile Suction Catheter Sales, Revenue, Price and Gross Margin (2018-2023)
 - 13.9.4 ConvaTec Main Business Overview
 - 13.9.5 ConvaTec Latest Developments
- 13.10 B Braun
 - 13.10.1 B Braun Company Information
 - 13.10.2 B Braun Sterile Suction Catheter Product Portfolios and Specifications
- 13.10.3 B Braun Sterile Suction Catheter Sales, Revenue, Price and Gross Margin (2018-2023)



- 13.10.4 B Braun Main Business Overview
- 13.10.5 B Braun Latest Developments
- 13.11 Dynarex Corporation
 - 13.11.1 Dynarex Corporation Company Information
- 13.11.2 Dynarex Corporation Sterile Suction Catheter Product Portfolios and Specifications
- 13.11.3 Dynarex Corporation Sterile Suction Catheter Sales, Revenue, Price and Gross Margin (2018-2023)
 - 13.11.4 Dynarex Corporation Main Business Overview
 - 13.11.5 Dynarex Corporation Latest Developments

14 RESEARCH FINDINGS AND CONCLUSION



List Of Tables

LIST OF TABLES

- Table 1. Sterile Suction Catheter Annual Sales CAGR by Geographic Region (2018,
- 2022 & 2029) & (\$ millions)
- Table 2. Sterile Suction Catheter Annual Sales CAGR by Country/Region (2018, 2022 &
- 2029) & (\$ millions)
- Table 3. Major Players of Beveled Type
- Table 4. Major Players of Ideal Type
- Table 5. Major Players of Ring Type
- Table 6. Major Players of Others
- Table 7. Global Sterile Suction Catheter Sales by Type (2018-2023) & (K Units)
- Table 8. Global Sterile Suction Catheter Sales Market Share by Type (2018-2023)
- Table 9. Global Sterile Suction Catheter Revenue by Type (2018-2023) & (\$ million)
- Table 10. Global Sterile Suction Catheter Revenue Market Share by Type (2018-2023)
- Table 11. Global Sterile Suction Catheter Sale Price by Type (2018-2023) & (US\$/Unit)
- Table 12. Global Sterile Suction Catheter Sales by Application (2018-2023) & (K Units)
- Table 13. Global Sterile Suction Catheter Sales Market Share by Application (2018-2023)
- Table 14. Global Sterile Suction Catheter Revenue by Application (2018-2023)
- Table 15. Global Sterile Suction Catheter Revenue Market Share by Application (2018-2023)
- Table 16. Global Sterile Suction Catheter Sale Price by Application (2018-2023) & (US\$/Unit)
- Table 17. Global Sterile Suction Catheter Sales by Company (2018-2023) & (K Units)
- Table 18. Global Sterile Suction Catheter Sales Market Share by Company (2018-2023)
- Table 19. Global Sterile Suction Catheter Revenue by Company (2018-2023) (\$ Millions)
- Table 20. Global Sterile Suction Catheter Revenue Market Share by Company (2018-2023)
- Table 21. Global Sterile Suction Catheter Sale Price by Company (2018-2023) & (US\$/Unit)
- Table 22. Key Manufacturers Sterile Suction Catheter Producing Area Distribution and Sales Area
- Table 23. Players Sterile Suction Catheter Products Offered
- Table 24. Sterile Suction Catheter Concentration Ratio (CR3, CR5 and CR10) & (2018-2023)
- Table 25. New Products and Potential Entrants



- Table 26. Mergers & Acquisitions, Expansion
- Table 27. Global Sterile Suction Catheter Sales by Geographic Region (2018-2023) & (K Units)
- Table 28. Global Sterile Suction Catheter Sales Market Share Geographic Region (2018-2023)
- Table 29. Global Sterile Suction Catheter Revenue by Geographic Region (2018-2023) & (\$ millions)
- Table 30. Global Sterile Suction Catheter Revenue Market Share by Geographic Region (2018-2023)
- Table 31. Global Sterile Suction Catheter Sales by Country/Region (2018-2023) & (K Units)
- Table 32. Global Sterile Suction Catheter Sales Market Share by Country/Region (2018-2023)
- Table 33. Global Sterile Suction Catheter Revenue by Country/Region (2018-2023) & (\$ millions)
- Table 34. Global Sterile Suction Catheter Revenue Market Share by Country/Region (2018-2023)
- Table 35. Americas Sterile Suction Catheter Sales by Country (2018-2023) & (K Units)
- Table 36. Americas Sterile Suction Catheter Sales Market Share by Country (2018-2023)
- Table 37. Americas Sterile Suction Catheter Revenue by Country (2018-2023) & (\$ Millions)
- Table 38. Americas Sterile Suction Catheter Revenue Market Share by Country (2018-2023)
- Table 39. Americas Sterile Suction Catheter Sales by Type (2018-2023) & (K Units)
- Table 40. Americas Sterile Suction Catheter Sales by Application (2018-2023) & (K Units)
- Table 41. APAC Sterile Suction Catheter Sales by Region (2018-2023) & (K Units)
- Table 42. APAC Sterile Suction Catheter Sales Market Share by Region (2018-2023)
- Table 43. APAC Sterile Suction Catheter Revenue by Region (2018-2023) & (\$ Millions)
- Table 44. APAC Sterile Suction Catheter Revenue Market Share by Region (2018-2023)
- Table 45. APAC Sterile Suction Catheter Sales by Type (2018-2023) & (K Units)
- Table 46. APAC Sterile Suction Catheter Sales by Application (2018-2023) & (K Units)
- Table 47. Europe Sterile Suction Catheter Sales by Country (2018-2023) & (K Units)
- Table 48. Europe Sterile Suction Catheter Sales Market Share by Country (2018-2023)
- Table 49. Europe Sterile Suction Catheter Revenue by Country (2018-2023) & (\$ Millions)
- Table 50. Europe Sterile Suction Catheter Revenue Market Share by Country



(2018-2023)

Table 51. Europe Sterile Suction Catheter Sales by Type (2018-2023) & (K Units)

Table 52. Europe Sterile Suction Catheter Sales by Application (2018-2023) & (K Units)

Table 53. Middle East & Africa Sterile Suction Catheter Sales by Country (2018-2023) & (K Units)

Table 54. Middle East & Africa Sterile Suction Catheter Sales Market Share by Country (2018-2023)

Table 55. Middle East & Africa Sterile Suction Catheter Revenue by Country (2018-2023) & (\$ Millions)

Table 56. Middle East & Africa Sterile Suction Catheter Revenue Market Share by Country (2018-2023)

Table 57. Middle East & Africa Sterile Suction Catheter Sales by Type (2018-2023) & (K Units)

Table 58. Middle East & Africa Sterile Suction Catheter Sales by Application (2018-2023) & (K Units)

Table 59. Key Market Drivers & Growth Opportunities of Sterile Suction Catheter

Table 60. Key Market Challenges & Risks of Sterile Suction Catheter

Table 61. Key Industry Trends of Sterile Suction Catheter

Table 62. Sterile Suction Catheter Raw Material

Table 63. Key Suppliers of Raw Materials

Table 64. Sterile Suction Catheter Distributors List

Table 65. Sterile Suction Catheter Customer List

Table 66. Global Sterile Suction Catheter Sales Forecast by Region (2024-2029) & (K Units)

Table 67. Global Sterile Suction Catheter Revenue Forecast by Region (2024-2029) & (\$ millions)

Table 68. Americas Sterile Suction Catheter Sales Forecast by Country (2024-2029) & (K Units)

Table 69. Americas Sterile Suction Catheter Revenue Forecast by Country (2024-2029) & (\$ millions)

Table 70. APAC Sterile Suction Catheter Sales Forecast by Region (2024-2029) & (K Units)

Table 71. APAC Sterile Suction Catheter Revenue Forecast by Region (2024-2029) & (\$ millions)

Table 72. Europe Sterile Suction Catheter Sales Forecast by Country (2024-2029) & (K Units)

Table 73. Europe Sterile Suction Catheter Revenue Forecast by Country (2024-2029) & (\$ millions)

Table 74. Middle East & Africa Sterile Suction Catheter Sales Forecast by Country



(2024-2029) & (K Units)

Table 75. Middle East & Africa Sterile Suction Catheter Revenue Forecast by Country (2024-2029) & (\$ millions)

Table 76. Global Sterile Suction Catheter Sales Forecast by Type (2024-2029) & (K Units)

Table 77. Global Sterile Suction Catheter Revenue Forecast by Type (2024-2029) & (\$ Millions)

Table 78. Global Sterile Suction Catheter Sales Forecast by Application (2024-2029) & (K Units)

Table 79. Global Sterile Suction Catheter Revenue Forecast by Application (2024-2029) & (\$ Millions)

Table 80. Cardinal Health Basic Information, Sterile Suction Catheter Manufacturing Base, Sales Area and Its Competitors

Table 81. Cardinal Health Sterile Suction Catheter Product Portfolios and Specifications

Table 82. Cardinal Health Sterile Suction Catheter Sales (K Units), Revenue (\$ Million),

Price (US\$/Unit) and Gross Margin (2018-2023)

Table 83. Cardinal Health Main Business

Table 84. Cardinal Health Latest Developments

Table 85. Teleflex Basic Information, Sterile Suction Catheter Manufacturing Base,

Sales Area and Its Competitors

Table 86. Teleflex Sterile Suction Catheter Product Portfolios and Specifications

Table 87. Teleflex Sterile Suction Catheter Sales (K Units), Revenue (\$ Million), Price (US\$/Unit) and Gross Margin (2018-2023)

Table 88. Teleflex Main Business

Table 89. Teleflex Latest Developments

Table 90. Smiths Medical Basic Information, Sterile Suction Catheter Manufacturing

Base, Sales Area and Its Competitors

Table 91. Smiths Medical Sterile Suction Catheter Product Portfolios and Specifications

Table 92. Smiths Medical Sterile Suction Catheter Sales (K Units), Revenue (\$ Million),

Price (US\$/Unit) and Gross Margin (2018-2023)

Table 93. Smiths Medical Main Business

Table 94. Smiths Medical Latest Developments

Table 95. Medline Basic Information, Sterile Suction Catheter Manufacturing Base,

Sales Area and Its Competitors

Table 96. Medline Sterile Suction Catheter Product Portfolios and Specifications

Table 97. Medline Sterile Suction Catheter Sales (K Units), Revenue (\$ Million), Price (US\$/Unit) and Gross Margin (2018-2023)

Table 98. Medline Main Business

Table 99. Medline Latest Developments



Table 100. Vyaire Medical Basic Information, Sterile Suction Catheter Manufacturing Base, Sales Area and Its Competitors

Table 101. Vyaire Medical Sterile Suction Catheter Product Portfolios and Specifications

Table 102. Vyaire Medical Sterile Suction Catheter Sales (K Units), Revenue (\$ Million),

Price (US\$/Unit) and Gross Margin (2018-2023)

Table 103. Vyaire Medical Main Business

Table 104. Vyaire Medical Latest Developments

Table 105. Wellead Basic Information, Sterile Suction Catheter Manufacturing Base,

Sales Area and Its Competitors

Table 106. Wellead Sterile Suction Catheter Product Portfolios and Specifications

Table 107. Wellead Sterile Suction Catheter Sales (K Units), Revenue (\$ Million), Price

(US\$/Unit) and Gross Margin (2018-2023)

Table 108. Wellead Main Business

Table 109. Wellead Latest Developments

Table 110. Amsino International Basic Information, Sterile Suction Catheter

Manufacturing Base, Sales Area and Its Competitors

Table 111. Amsino International Sterile Suction Catheter Product Portfolios and Specifications

Table 112. Amsino International Sterile Suction Catheter Sales (K Units), Revenue (\$

Million), Price (US\$/Unit) and Gross Margin (2018-2023)

Table 113. Amsino International Main Business

Table 114. Amsino International Latest Developments

Table 115. Pennine Healthcare Basic Information, Sterile Suction Catheter

Manufacturing Base, Sales Area and Its Competitors

Table 116. Pennine Healthcare Sterile Suction Catheter Product Portfolios and Specifications

Table 117. Pennine Healthcare Sterile Suction Catheter Sales (K Units), Revenue (\$

Million), Price (US\$/Unit) and Gross Margin (2018-2023)

Table 118. Pennine Healthcare Main Business

Table 119. Pennine Healthcare Latest Developments

Table 120. ConvaTec Basic Information, Sterile Suction Catheter Manufacturing Base,

Sales Area and Its Competitors

Table 121. ConvaTec Sterile Suction Catheter Product Portfolios and Specifications

Table 122. ConvaTec Sterile Suction Catheter Sales (K Units), Revenue (\$ Million),

Price (US\$/Unit) and Gross Margin (2018-2023)

Table 123. ConvaTec Main Business

Table 124. ConvaTec Latest Developments

Table 125. B Braun Basic Information, Sterile Suction Catheter Manufacturing Base,

Sales Area and Its Competitors



Table 126. B Braun Sterile Suction Catheter Product Portfolios and Specifications

Table 127. B Braun Sterile Suction Catheter Sales (K Units), Revenue (\$ Million), Price

(US\$/Unit) and Gross Margin (2018-2023)

Table 128. B Braun Main Business

Table 129. B Braun Latest Developments

Table 130. Dynarex Corporation Basic Information, Sterile Suction Catheter

Manufacturing Base, Sales Area and Its Competitors

Table 131. Dynarex Corporation Sterile Suction Catheter Product Portfolios and

Specifications

Table 132. Dynarex Corporation Sterile Suction Catheter Sales (K Units), Revenue (\$

Million), Price (US\$/Unit) and Gross Margin (2018-2023)

Table 133. Dynarex Corporation Main Business

Table 134. Dynarex Corporation Latest Developments



List Of Figures

LIST OF FIGURES

- Figure 1. Picture of Sterile Suction Catheter
- Figure 2. Sterile Suction Catheter Report Years Considered
- Figure 3. Research Objectives
- Figure 4. Research Methodology
- Figure 5. Research Process and Data Source
- Figure 6. Global Sterile Suction Catheter Sales Growth Rate 2018-2029 (K Units)
- Figure 7. Global Sterile Suction Catheter Revenue Growth Rate 2018-2029 (\$ Millions)
- Figure 8. Sterile Suction Catheter Sales by Region (2018, 2022 & 2029) & (\$ Millions)
- Figure 9. Product Picture of Beveled Type
- Figure 10. Product Picture of Ideal Type
- Figure 11. Product Picture of Ring Type
- Figure 12. Product Picture of Others
- Figure 13. Global Sterile Suction Catheter Sales Market Share by Type in 2022
- Figure 14. Global Sterile Suction Catheter Revenue Market Share by Type (2018-2023)
- Figure 15. Sterile Suction Catheter Consumed in Hospitals
- Figure 16. Global Sterile Suction Catheter Market: Hospitals (2018-2023) & (K Units)
- Figure 17. Sterile Suction Catheter Consumed in Clinics
- Figure 18. Global Sterile Suction Catheter Market: Clinics (2018-2023) & (K Units)
- Figure 19. Global Sterile Suction Catheter Sales Market Share by Application (2022)
- Figure 20. Global Sterile Suction Catheter Revenue Market Share by Application in 2022
- Figure 21. Sterile Suction Catheter Sales Market by Company in 2022 (K Units)
- Figure 22. Global Sterile Suction Catheter Sales Market Share by Company in 2022
- Figure 23. Sterile Suction Catheter Revenue Market by Company in 2022 (\$ Million)
- Figure 24. Global Sterile Suction Catheter Revenue Market Share by Company in 2022
- Figure 25. Global Sterile Suction Catheter Sales Market Share by Geographic Region (2018-2023)
- Figure 26. Global Sterile Suction Catheter Revenue Market Share by Geographic Region in 2022
- Figure 27. Americas Sterile Suction Catheter Sales 2018-2023 (K Units)
- Figure 28. Americas Sterile Suction Catheter Revenue 2018-2023 (\$ Millions)
- Figure 29. APAC Sterile Suction Catheter Sales 2018-2023 (K Units)
- Figure 30. APAC Sterile Suction Catheter Revenue 2018-2023 (\$ Millions)
- Figure 31. Europe Sterile Suction Catheter Sales 2018-2023 (K Units)
- Figure 32. Europe Sterile Suction Catheter Revenue 2018-2023 (\$ Millions)



- Figure 33. Middle East & Africa Sterile Suction Catheter Sales 2018-2023 (K Units)
- Figure 34. Middle East & Africa Sterile Suction Catheter Revenue 2018-2023 (\$ Millions)
- Figure 35. Americas Sterile Suction Catheter Sales Market Share by Country in 2022
- Figure 36. Americas Sterile Suction Catheter Revenue Market Share by Country in 2022
- Figure 37. Americas Sterile Suction Catheter Sales Market Share by Type (2018-2023)
- Figure 38. Americas Sterile Suction Catheter Sales Market Share by Application (2018-2023)
- Figure 39. United States Sterile Suction Catheter Revenue Growth 2018-2023 (\$ Millions)
- Figure 40. Canada Sterile Suction Catheter Revenue Growth 2018-2023 (\$ Millions)
- Figure 41. Mexico Sterile Suction Catheter Revenue Growth 2018-2023 (\$ Millions)
- Figure 42. Brazil Sterile Suction Catheter Revenue Growth 2018-2023 (\$ Millions)
- Figure 43. APAC Sterile Suction Catheter Sales Market Share by Region in 2022
- Figure 44. APAC Sterile Suction Catheter Revenue Market Share by Regions in 2022
- Figure 45. APAC Sterile Suction Catheter Sales Market Share by Type (2018-2023)
- Figure 46. APAC Sterile Suction Catheter Sales Market Share by Application (2018-2023)
- Figure 47. China Sterile Suction Catheter Revenue Growth 2018-2023 (\$ Millions)
- Figure 48. Japan Sterile Suction Catheter Revenue Growth 2018-2023 (\$ Millions)
- Figure 49. South Korea Sterile Suction Catheter Revenue Growth 2018-2023 (\$ Millions)
- Figure 50. Southeast Asia Sterile Suction Catheter Revenue Growth 2018-2023 (\$ Millions)
- Figure 51. India Sterile Suction Catheter Revenue Growth 2018-2023 (\$ Millions)
- Figure 52. Australia Sterile Suction Catheter Revenue Growth 2018-2023 (\$ Millions)
- Figure 53. China Taiwan Sterile Suction Catheter Revenue Growth 2018-2023 (\$ Millions)
- Figure 54. Europe Sterile Suction Catheter Sales Market Share by Country in 2022
- Figure 55. Europe Sterile Suction Catheter Revenue Market Share by Country in 2022
- Figure 56. Europe Sterile Suction Catheter Sales Market Share by Type (2018-2023)
- Figure 57. Europe Sterile Suction Catheter Sales Market Share by Application (2018-2023)
- Figure 58. Germany Sterile Suction Catheter Revenue Growth 2018-2023 (\$ Millions)
- Figure 59. France Sterile Suction Catheter Revenue Growth 2018-2023 (\$ Millions)
- Figure 60. UK Sterile Suction Catheter Revenue Growth 2018-2023 (\$ Millions)
- Figure 61. Italy Sterile Suction Catheter Revenue Growth 2018-2023 (\$ Millions)
- Figure 62. Russia Sterile Suction Catheter Revenue Growth 2018-2023 (\$ Millions)



Figure 63. Middle East & Africa Sterile Suction Catheter Sales Market Share by Country in 2022

Figure 64. Middle East & Africa Sterile Suction Catheter Revenue Market Share by Country in 2022

Figure 65. Middle East & Africa Sterile Suction Catheter Sales Market Share by Type (2018-2023)

Figure 66. Middle East & Africa Sterile Suction Catheter Sales Market Share by Application (2018-2023)

Figure 67. Egypt Sterile Suction Catheter Revenue Growth 2018-2023 (\$ Millions)

Figure 68. South Africa Sterile Suction Catheter Revenue Growth 2018-2023 (\$ Millions)

Figure 69. Israel Sterile Suction Catheter Revenue Growth 2018-2023 (\$ Millions)

Figure 70. Turkey Sterile Suction Catheter Revenue Growth 2018-2023 (\$ Millions)

Figure 71. GCC Country Sterile Suction Catheter Revenue Growth 2018-2023 (\$ Millions)

Figure 72. Manufacturing Cost Structure Analysis of Sterile Suction Catheter in 2022

Figure 73. Manufacturing Process Analysis of Sterile Suction Catheter

Figure 74. Industry Chain Structure of Sterile Suction Catheter

Figure 75. Channels of Distribution

Figure 76. Global Sterile Suction Catheter Sales Market Forecast by Region (2024-2029)

Figure 77. Global Sterile Suction Catheter Revenue Market Share Forecast by Region (2024-2029)

Figure 78. Global Sterile Suction Catheter Sales Market Share Forecast by Type (2024-2029)

Figure 79. Global Sterile Suction Catheter Revenue Market Share Forecast by Type (2024-2029)

Figure 80. Global Sterile Suction Catheter Sales Market Share Forecast by Application (2024-2029)

Figure 81. Global Sterile Suction Catheter Revenue Market Share Forecast by Application (2024-2029)



I would like to order

Product name: Global Sterile Suction Catheter Market Growth 2023-2029
Product link: https://marketpublishers.com/r/G26C2FCEDE7DEN.html

Price: US\$ 3,660.00 (Single User License / Electronic Delivery)

If you want to order Corporate License or Hard Copy, please, contact our Customer

Service:

info@marketpublishers.com

Payment

To pay by Credit Card (Visa, MasterCard, American Express, PayPal), please, click button on product page https://marketpublishers.com/r/G26C2FCEDE7DEN.html

To pay by Wire Transfer, please, fill in your contact details in the form below:

First name:	
Last name:	
Email:	
Company:	
Address:	
City:	
Zip code:	
Country:	
Tel:	
Fax:	
Your message:	
	**All fields are required
	Custumer signature

Please, note that by ordering from marketpublishers.com you are agreeing to our Terms & Conditions at https://marketpublishers.com/docs/terms.html

To place an order via fax simply print this form, fill in the information below and fax the completed form to +44 20 7900 3970