

Global Stemware Glasses Market Growth 2024-2030

https://marketpublishers.com/r/GAB9A5F828F6EN.html

Date: June 2024

Pages: 122

Price: US\$ 3,660.00 (Single User License)

ID: GAB9A5F828F6EN

Abstracts

The report requires updating with new data and is sent in 48 hours after order is placed.

According to our LPI (LP Information) latest study, the global Stemware Glasses market size was valued at US\$ million in 2023. With growing demand in downstream market, the Stemware Glasses is forecast to a readjusted size of US\$ million by 2030 with a CAGR of % during review period.

The research report highlights the growth potential of the global Stemware Glasses market. Stemware Glasses are expected to show stable growth in the future market. However, product differentiation, reducing costs, and supply chain optimization remain crucial for the widespread adoption of Stemware Glasses. Market players need to invest in research and development, forge strategic partnerships, and align their offerings with evolving consumer preferences to capitalize on the immense opportunities presented by the Stemware Glasses market.

Stemware glass is drinkware that stands on stems above a base. It is usually made from glass, but may be made from ceramics or metals. The stem allows the drinker to hold the glass without affecting the temperature of the drink.

Key Features:

The report on Stemware Glasses market reflects various aspects and provide valuable insights into the industry.

Market Size and Growth: The research report provide an overview of the current size and growth of the Stemware Glasses market. It may include historical data, market segmentation by Type (e.g., General Glasses, Crystal Glasses), and regional breakdowns.



Market Drivers and Challenges: The report can identify and analyse the factors driving the growth of the Stemware Glasses market, such as government regulations, environmental concerns, technological advancements, and changing consumer preferences. It can also highlight the challenges faced by the industry, including infrastructure limitations, range anxiety, and high upfront costs.

Competitive Landscape: The research report provides analysis of the competitive landscape within the Stemware Glasses market. It includes profiles of key players, their market share, strategies, and product offerings. The report can also highlight emerging players and their potential impact on the market.

Technological Developments: The research report can delve into the latest technological developments in the Stemware Glasses industry. This include advancements in Stemware Glasses technology, Stemware Glasses new entrants, Stemware Glasses new investment, and other innovations that are shaping the future of Stemware Glasses.

Downstream Procumbent Preference: The report can shed light on customer procumbent behaviour and adoption trends in the Stemware Glasses market. It includes factors influencing customer ' purchasing decisions, preferences for Stemware Glasses product.

Government Policies and Incentives: The research report analyse the impact of government policies and incentives on the Stemware Glasses market. This may include an assessment of regulatory frameworks, subsidies, tax incentives, and other measures aimed at promoting Stemware Glasses market. The report also evaluates the effectiveness of these policies in driving market growth.

Environmental Impact and Sustainability: The research report assess the environmental impact and sustainability aspects of the Stemware Glasses market.

Market Forecasts and Future Outlook: Based on the analysis conducted, the research report provide market forecasts and outlook for the Stemware Glasses industry. This includes projections of market size, growth rates, regional trends, and predictions on technological advancements and policy developments.

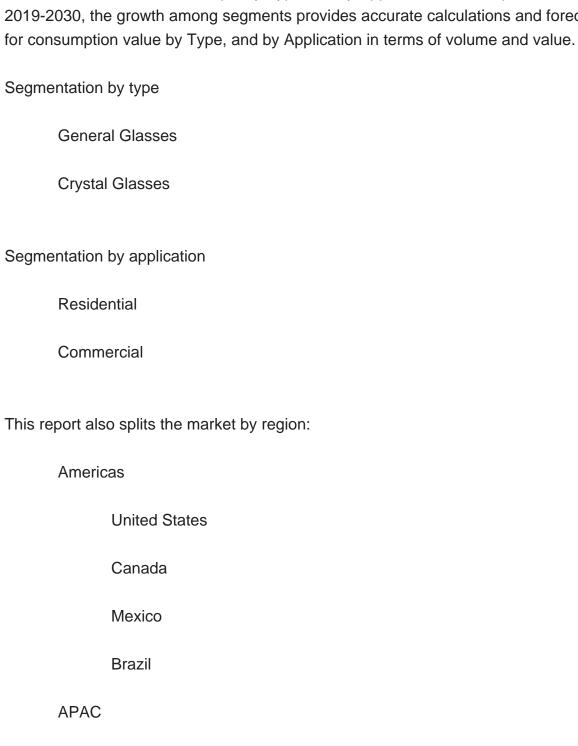
Recommendations and Opportunities: The report conclude with recommendations for industry stakeholders, policymakers, and investors. It highlights potential opportunities



for market players to capitalize on emerging trends, overcome challenges, and contribute to the growth and development of the Stemware Glasses market.

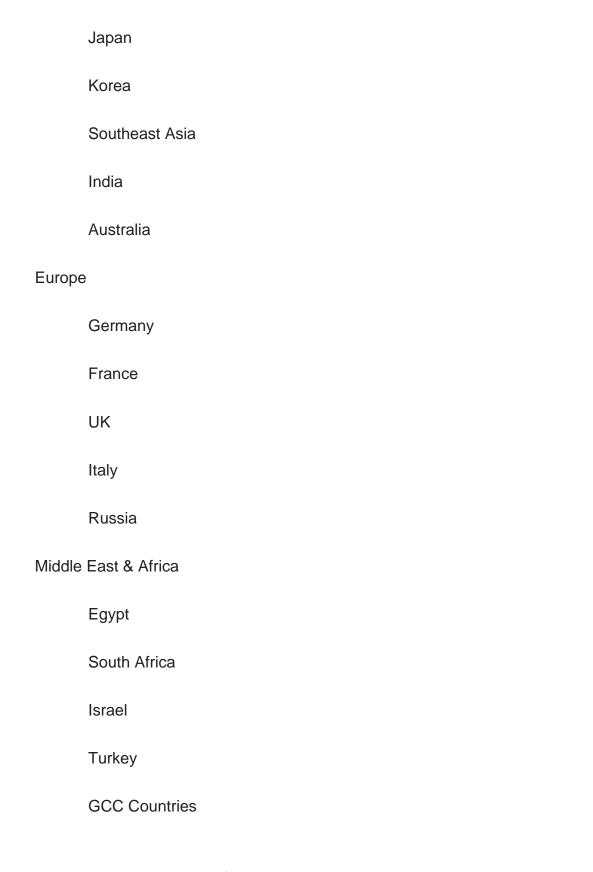
Market Segmentation:

Stemware Glasses market is split by Type and by Application. For the period 2019-2030, the growth among segments provides accurate calculations and forecasts



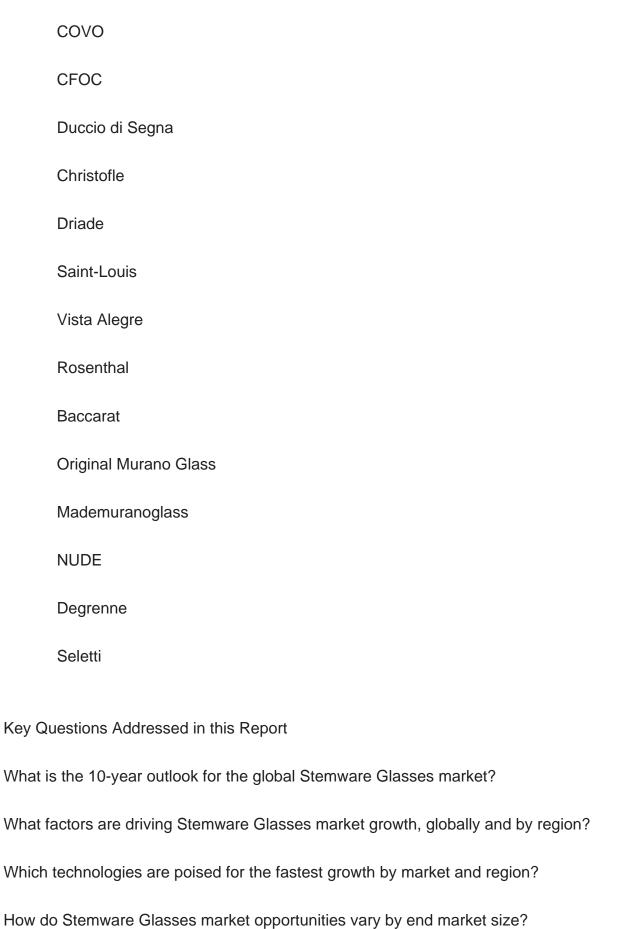
China





The below companies that are profiled have been selected based on inputs gathered from primary experts and analyzing the company's coverage, product portfolio, its market penetration.







How does Stemware Glasses break out type, application?



Contents

1 SCOPE OF THE REPORT

- 1.1 Market Introduction
- 1.2 Years Considered
- 1.3 Research Objectives
- 1.4 Market Research Methodology
- 1.5 Research Process and Data Source
- 1.6 Economic Indicators
- 1.7 Currency Considered
- 1.8 Market Estimation Caveats

2 EXECUTIVE SUMMARY

- 2.1 World Market Overview
 - 2.1.1 Global Stemware Glasses Annual Sales 2019-2030
- 2.1.2 World Current & Future Analysis for Stemware Glasses by Geographic Region, 2019, 2023 & 2030
- 2.1.3 World Current & Future Analysis for Stemware Glasses by Country/Region, 2019, 2023 & 2030
- 2.2 Stemware Glasses Segment by Type
 - 2.2.1 General Glasses
 - 2.2.2 Crystal Glasses
- 2.3 Stemware Glasses Sales by Type
 - 2.3.1 Global Stemware Glasses Sales Market Share by Type (2019-2024)
 - 2.3.2 Global Stemware Glasses Revenue and Market Share by Type (2019-2024)
 - 2.3.3 Global Stemware Glasses Sale Price by Type (2019-2024)
- 2.4 Stemware Glasses Segment by Application
 - 2.4.1 Residential
 - 2.4.2 Commercial
- 2.5 Stemware Glasses Sales by Application
 - 2.5.1 Global Stemware Glasses Sale Market Share by Application (2019-2024)
- 2.5.2 Global Stemware Glasses Revenue and Market Share by Application (2019-2024)
 - 2.5.3 Global Stemware Glasses Sale Price by Application (2019-2024)

3 GLOBAL STEMWARE GLASSES BY COMPANY



- 3.1 Global Stemware Glasses Breakdown Data by Company
 - 3.1.1 Global Stemware Glasses Annual Sales by Company (2019-2024)
 - 3.1.2 Global Stemware Glasses Sales Market Share by Company (2019-2024)
- 3.2 Global Stemware Glasses Annual Revenue by Company (2019-2024)
- 3.2.1 Global Stemware Glasses Revenue by Company (2019-2024)
- 3.2.2 Global Stemware Glasses Revenue Market Share by Company (2019-2024)
- 3.3 Global Stemware Glasses Sale Price by Company
- 3.4 Key Manufacturers Stemware Glasses Producing Area Distribution, Sales Area, Product Type
- 3.4.1 Key Manufacturers Stemware Glasses Product Location Distribution
- 3.4.2 Players Stemware Glasses Products Offered
- 3.5 Market Concentration Rate Analysis
 - 3.5.1 Competition Landscape Analysis
 - 3.5.2 Concentration Ratio (CR3, CR5 and CR10) & (2019-2024)
- 3.6 New Products and Potential Entrants
- 3.7 Mergers & Acquisitions, Expansion

4 WORLD HISTORIC REVIEW FOR STEMWARE GLASSES BY GEOGRAPHIC REGION

- 4.1 World Historic Stemware Glasses Market Size by Geographic Region (2019-2024)
- 4.1.1 Global Stemware Glasses Annual Sales by Geographic Region (2019-2024)
- 4.1.2 Global Stemware Glasses Annual Revenue by Geographic Region (2019-2024)
- 4.2 World Historic Stemware Glasses Market Size by Country/Region (2019-2024)
 - 4.2.1 Global Stemware Glasses Annual Sales by Country/Region (2019-2024)
 - 4.2.2 Global Stemware Glasses Annual Revenue by Country/Region (2019-2024)
- 4.3 Americas Stemware Glasses Sales Growth
- 4.4 APAC Stemware Glasses Sales Growth
- 4.5 Europe Stemware Glasses Sales Growth
- 4.6 Middle East & Africa Stemware Glasses Sales Growth

5 AMERICAS

- 5.1 Americas Stemware Glasses Sales by Country
 - 5.1.1 Americas Stemware Glasses Sales by Country (2019-2024)
 - 5.1.2 Americas Stemware Glasses Revenue by Country (2019-2024)
- 5.2 Americas Stemware Glasses Sales by Type
- 5.3 Americas Stemware Glasses Sales by Application
- 5.4 United States



- 5.5 Canada
- 5.6 Mexico
- 5.7 Brazil

6 APAC

- 6.1 APAC Stemware Glasses Sales by Region
- 6.1.1 APAC Stemware Glasses Sales by Region (2019-2024)
- 6.1.2 APAC Stemware Glasses Revenue by Region (2019-2024)
- 6.2 APAC Stemware Glasses Sales by Type
- 6.3 APAC Stemware Glasses Sales by Application
- 6.4 China
- 6.5 Japan
- 6.6 South Korea
- 6.7 Southeast Asia
- 6.8 India
- 6.9 Australia
- 6.10 China Taiwan

7 EUROPE

- 7.1 Europe Stemware Glasses by Country
 - 7.1.1 Europe Stemware Glasses Sales by Country (2019-2024)
- 7.1.2 Europe Stemware Glasses Revenue by Country (2019-2024)
- 7.2 Europe Stemware Glasses Sales by Type
- 7.3 Europe Stemware Glasses Sales by Application
- 7.4 Germany
- 7.5 France
- 7.6 UK
- 7.7 Italy
- 7.8 Russia

8 MIDDLE EAST & AFRICA

- 8.1 Middle East & Africa Stemware Glasses by Country
 - 8.1.1 Middle East & Africa Stemware Glasses Sales by Country (2019-2024)
 - 8.1.2 Middle East & Africa Stemware Glasses Revenue by Country (2019-2024)
- 8.2 Middle East & Africa Stemware Glasses Sales by Type
- 8.3 Middle East & Africa Stemware Glasses Sales by Application



- 8.4 Egypt
- 8.5 South Africa
- 8.6 Israel
- 8.7 Turkey
- 8.8 GCC Countries

9 MARKET DRIVERS, CHALLENGES AND TRENDS

- 9.1 Market Drivers & Growth Opportunities
- 9.2 Market Challenges & Risks
- 9.3 Industry Trends

10 MANUFACTURING COST STRUCTURE ANALYSIS

- 10.1 Raw Material and Suppliers
- 10.2 Manufacturing Cost Structure Analysis of Stemware Glasses
- 10.3 Manufacturing Process Analysis of Stemware Glasses
- 10.4 Industry Chain Structure of Stemware Glasses

11 MARKETING, DISTRIBUTORS AND CUSTOMER

- 11.1 Sales Channel
 - 11.1.1 Direct Channels
- 11.1.2 Indirect Channels
- 11.2 Stemware Glasses Distributors
- 11.3 Stemware Glasses Customer

12 WORLD FORECAST REVIEW FOR STEMWARE GLASSES BY GEOGRAPHIC REGION

- 12.1 Global Stemware Glasses Market Size Forecast by Region
 - 12.1.1 Global Stemware Glasses Forecast by Region (2025-2030)
- 12.1.2 Global Stemware Glasses Annual Revenue Forecast by Region (2025-2030)
- 12.2 Americas Forecast by Country
- 12.3 APAC Forecast by Region
- 12.4 Europe Forecast by Country
- 12.5 Middle East & Africa Forecast by Country
- 12.6 Global Stemware Glasses Forecast by Type
- 12.7 Global Stemware Glasses Forecast by Application



13 KEY PLAYERS ANALYSIS

4	2	4	١.	C		1	11	
ı	J	. 1	١ ١	U	U	v	"(

- 13.1.1 COVO Company Information
- 13.1.2 COVO Stemware Glasses Product Portfolios and Specifications
- 13.1.3 COVO Stemware Glasses Sales, Revenue, Price and Gross Margin (2019-2024)
 - 13.1.4 COVO Main Business Overview
 - 13.1.5 COVO Latest Developments

13.2 CFOC

- 13.2.1 CFOC Company Information
- 13.2.2 CFOC Stemware Glasses Product Portfolios and Specifications
- 13.2.3 CFOC Stemware Glasses Sales, Revenue, Price and Gross Margin

(2019-2024)

- 13.2.4 CFOC Main Business Overview
- 13.2.5 CFOC Latest Developments

13.3 Duccio di Segna

- 13.3.1 Duccio di Segna Company Information
- 13.3.2 Duccio di Segna Stemware Glasses Product Portfolios and Specifications
- 13.3.3 Duccio di Segna Stemware Glasses Sales, Revenue, Price and Gross Margin (2019-2024)
 - 13.3.4 Duccio di Segna Main Business Overview
 - 13.3.5 Duccio di Segna Latest Developments

13.4 Christofle

- 13.4.1 Christofle Company Information
- 13.4.2 Christofle Stemware Glasses Product Portfolios and Specifications
- 13.4.3 Christofle Stemware Glasses Sales, Revenue, Price and Gross Margin (2019-2024)
 - 13.4.4 Christofle Main Business Overview
 - 13.4.5 Christofle Latest Developments

13.5 Driade

- 13.5.1 Driade Company Information
- 13.5.2 Driade Stemware Glasses Product Portfolios and Specifications
- 13.5.3 Driade Stemware Glasses Sales, Revenue, Price and Gross Margin (2019-2024)
 - 13.5.4 Driade Main Business Overview
 - 13.5.5 Driade Latest Developments
- 13.6 Saint-Louis



- 13.6.1 Saint-Louis Company Information
- 13.6.2 Saint-Louis Stemware Glasses Product Portfolios and Specifications
- 13.6.3 Saint-Louis Stemware Glasses Sales, Revenue, Price and Gross Margin (2019-2024)
 - 13.6.4 Saint-Louis Main Business Overview
 - 13.6.5 Saint-Louis Latest Developments
- 13.7 Vista Alegre
 - 13.7.1 Vista Alegre Company Information
 - 13.7.2 Vista Alegre Stemware Glasses Product Portfolios and Specifications
- 13.7.3 Vista Alegre Stemware Glasses Sales, Revenue, Price and Gross Margin (2019-2024)
 - 13.7.4 Vista Alegre Main Business Overview
 - 13.7.5 Vista Alegre Latest Developments
- 13.8 Rosenthal
 - 13.8.1 Rosenthal Company Information
 - 13.8.2 Rosenthal Stemware Glasses Product Portfolios and Specifications
- 13.8.3 Rosenthal Stemware Glasses Sales, Revenue, Price and Gross Margin (2019-2024)
 - 13.8.4 Rosenthal Main Business Overview
 - 13.8.5 Rosenthal Latest Developments
- 13.9 Baccarat
 - 13.9.1 Baccarat Company Information
 - 13.9.2 Baccarat Stemware Glasses Product Portfolios and Specifications
- 13.9.3 Baccarat Stemware Glasses Sales, Revenue, Price and Gross Margin (2019-2024)
 - 13.9.4 Baccarat Main Business Overview
 - 13.9.5 Baccarat Latest Developments
- 13.10 Original Murano Glass
 - 13.10.1 Original Murano Glass Company Information
- 13.10.2 Original Murano Glass Stemware Glasses Product Portfolios and Specifications
- 13.10.3 Original Murano Glass Stemware Glasses Sales, Revenue, Price and Gross Margin (2019-2024)
 - 13.10.4 Original Murano Glass Main Business Overview
 - 13.10.5 Original Murano Glass Latest Developments
- 13.11 Mademuranoglass
 - 13.11.1 Mademuranoglass Company Information
 - 13.11.2 Mademuranoglass Stemware Glasses Product Portfolios and Specifications
 - 13.11.3 Mademuranoglass Stemware Glasses Sales, Revenue, Price and Gross



Margin (2019-2024)

- 13.11.4 Mademuranoglass Main Business Overview
- 13.11.5 Mademuranoglass Latest Developments

13.12 NUDE

- 13.12.1 NUDE Company Information
- 13.12.2 NUDE Stemware Glasses Product Portfolios and Specifications
- 13.12.3 NUDE Stemware Glasses Sales, Revenue, Price and Gross Margin (2019-2024)
 - 13.12.4 NUDE Main Business Overview
 - 13.12.5 NUDE Latest Developments
- 13.13 Degrenne
 - 13.13.1 Degrenne Company Information
 - 13.13.2 Degrenne Stemware Glasses Product Portfolios and Specifications
- 13.13.3 Degrenne Stemware Glasses Sales, Revenue, Price and Gross Margin (2019-2024)
 - 13.13.4 Degrenne Main Business Overview
 - 13.13.5 Degrenne Latest Developments
- 13.14 Seletti
- 13.14.1 Seletti Company Information
- 13.14.2 Seletti Stemware Glasses Product Portfolios and Specifications
- 13.14.3 Seletti Stemware Glasses Sales, Revenue, Price and Gross Margin (2019-2024)
 - 13.14.4 Seletti Main Business Overview
 - 13.14.5 Seletti Latest Developments

14 RESEARCH FINDINGS AND CONCLUSION



List Of Tables

LIST OF TABLES

- Table 1. Stemware Glasses Annual Sales CAGR by Geographic Region (2019, 2023 &
- 2030) & (\$ millions)
- Table 2. Stemware Glasses Annual Sales CAGR by Country/Region (2019, 2023 &
- 2030) & (\$ millions)
- Table 3. Major Players of General Glasses
- Table 4. Major Players of Crystal Glasses
- Table 5. Global Stemware Glasses Sales by Type (2019-2024) & (K Units)
- Table 6. Global Stemware Glasses Sales Market Share by Type (2019-2024)
- Table 7. Global Stemware Glasses Revenue by Type (2019-2024) & (\$ million)
- Table 8. Global Stemware Glasses Revenue Market Share by Type (2019-2024)
- Table 9. Global Stemware Glasses Sale Price by Type (2019-2024) & (USD/Unit)
- Table 10. Global Stemware Glasses Sales by Application (2019-2024) & (K Units)
- Table 11. Global Stemware Glasses Sales Market Share by Application (2019-2024)
- Table 12. Global Stemware Glasses Revenue by Application (2019-2024)
- Table 13. Global Stemware Glasses Revenue Market Share by Application (2019-2024)
- Table 14. Global Stemware Glasses Sale Price by Application (2019-2024) & (USD/Unit)
- Table 15. Global Stemware Glasses Sales by Company (2019-2024) & (K Units)
- Table 16. Global Stemware Glasses Sales Market Share by Company (2019-2024)
- Table 17. Global Stemware Glasses Revenue by Company (2019-2024) (\$ Millions)
- Table 18. Global Stemware Glasses Revenue Market Share by Company (2019-2024)
- Table 19. Global Stemware Glasses Sale Price by Company (2019-2024) & (USD/Unit)
- Table 20. Key Manufacturers Stemware Glasses Producing Area Distribution and Sales Area
- Table 21. Players Stemware Glasses Products Offered
- Table 22. Stemware Glasses Concentration Ratio (CR3, CR5 and CR10) & (2019-2024)
- Table 23. New Products and Potential Entrants
- Table 24. Mergers & Acquisitions, Expansion
- Table 25. Global Stemware Glasses Sales by Geographic Region (2019-2024) & (K Units)
- Table 26. Global Stemware Glasses Sales Market Share Geographic Region (2019-2024)
- Table 27. Global Stemware Glasses Revenue by Geographic Region (2019-2024) & (\$ millions)
- Table 28. Global Stemware Glasses Revenue Market Share by Geographic Region



(2019-2024)

Table 29. Global Stemware Glasses Sales by Country/Region (2019-2024) & (K Units)

Table 30. Global Stemware Glasses Sales Market Share by Country/Region (2019-2024)

Table 31. Global Stemware Glasses Revenue by Country/Region (2019-2024) & (\$ millions)

Table 32. Global Stemware Glasses Revenue Market Share by Country/Region (2019-2024)

Table 33. Americas Stemware Glasses Sales by Country (2019-2024) & (K Units)

Table 34. Americas Stemware Glasses Sales Market Share by Country (2019-2024)

Table 35. Americas Stemware Glasses Revenue by Country (2019-2024) & (\$ Millions)

Table 36. Americas Stemware Glasses Revenue Market Share by Country (2019-2024)

Table 37. Americas Stemware Glasses Sales by Type (2019-2024) & (K Units)

Table 38. Americas Stemware Glasses Sales by Application (2019-2024) & (K Units)

Table 39. APAC Stemware Glasses Sales by Region (2019-2024) & (K Units)

Table 40. APAC Stemware Glasses Sales Market Share by Region (2019-2024)

Table 41. APAC Stemware Glasses Revenue by Region (2019-2024) & (\$ Millions)

Table 42. APAC Stemware Glasses Revenue Market Share by Region (2019-2024)

Table 43. APAC Stemware Glasses Sales by Type (2019-2024) & (K Units)

Table 44. APAC Stemware Glasses Sales by Application (2019-2024) & (K Units)

Table 45. Europe Stemware Glasses Sales by Country (2019-2024) & (K Units)

Table 46. Europe Stemware Glasses Sales Market Share by Country (2019-2024)

Table 47. Europe Stemware Glasses Revenue by Country (2019-2024) & (\$ Millions)

Table 48. Europe Stemware Glasses Revenue Market Share by Country (2019-2024)

Table 49. Europe Stemware Glasses Sales by Type (2019-2024) & (K Units)

Table 50. Europe Stemware Glasses Sales by Application (2019-2024) & (K Units)

Table 51. Middle East & Africa Stemware Glasses Sales by Country (2019-2024) & (K Units)

Table 52. Middle East & Africa Stemware Glasses Sales Market Share by Country (2019-2024)

Table 53. Middle East & Africa Stemware Glasses Revenue by Country (2019-2024) & (\$ Millions)

Table 54. Middle East & Africa Stemware Glasses Revenue Market Share by Country (2019-2024)

Table 55. Middle East & Africa Stemware Glasses Sales by Type (2019-2024) & (K Units)

Table 56. Middle East & Africa Stemware Glasses Sales by Application (2019-2024) & (K Units)

Table 57. Key Market Drivers & Growth Opportunities of Stemware Glasses



- Table 58. Key Market Challenges & Risks of Stemware Glasses
- Table 59. Key Industry Trends of Stemware Glasses
- Table 60. Stemware Glasses Raw Material
- Table 61. Key Suppliers of Raw Materials
- Table 62. Stemware Glasses Distributors List
- Table 63. Stemware Glasses Customer List
- Table 64. Global Stemware Glasses Sales Forecast by Region (2025-2030) & (K Units)
- Table 65. Global Stemware Glasses Revenue Forecast by Region (2025-2030) & (\$ millions)
- Table 66. Americas Stemware Glasses Sales Forecast by Country (2025-2030) & (K Units)
- Table 67. Americas Stemware Glasses Revenue Forecast by Country (2025-2030) & (\$ millions)
- Table 68. APAC Stemware Glasses Sales Forecast by Region (2025-2030) & (K Units)
- Table 69. APAC Stemware Glasses Revenue Forecast by Region (2025-2030) & (\$ millions)
- Table 70. Europe Stemware Glasses Sales Forecast by Country (2025-2030) & (K Units)
- Table 71. Europe Stemware Glasses Revenue Forecast by Country (2025-2030) & (\$ millions)
- Table 72. Middle East & Africa Stemware Glasses Sales Forecast by Country (2025-2030) & (K Units)
- Table 73. Middle East & Africa Stemware Glasses Revenue Forecast by Country (2025-2030) & (\$ millions)
- Table 74. Global Stemware Glasses Sales Forecast by Type (2025-2030) & (K Units)
- Table 75. Global Stemware Glasses Revenue Forecast by Type (2025-2030) & (\$ Millions)
- Table 76. Global Stemware Glasses Sales Forecast by Application (2025-2030) & (K Units)
- Table 77. Global Stemware Glasses Revenue Forecast by Application (2025-2030) & (\$ Millions)
- Table 78. COVO Basic Information, Stemware Glasses Manufacturing Base, Sales Area and Its Competitors
- Table 79. COVO Stemware Glasses Product Portfolios and Specifications
- Table 80. COVO Stemware Glasses Sales (K Units), Revenue (\$ Million), Price (USD/Unit) and Gross Margin (2019-2024)
- Table 81. COVO Main Business
- Table 82. COVO Latest Developments
- Table 83. CFOC Basic Information, Stemware Glasses Manufacturing Base, Sales Area



and Its Competitors

Table 84. CFOC Stemware Glasses Product Portfolios and Specifications

Table 85. CFOC Stemware Glasses Sales (K Units), Revenue (\$ Million), Price

(USD/Unit) and Gross Margin (2019-2024)

Table 86. CFOC Main Business

Table 87. CFOC Latest Developments

Table 88. Duccio di Segna Basic Information, Stemware Glasses Manufacturing Base,

Sales Area and Its Competitors

Table 89. Duccio di Segna Stemware Glasses Product Portfolios and Specifications

Table 90. Duccio di Segna Stemware Glasses Sales (K Units), Revenue (\$ Million),

Price (USD/Unit) and Gross Margin (2019-2024)

Table 91. Duccio di Segna Main Business

Table 92. Duccio di Segna Latest Developments

Table 93. Christofle Basic Information, Stemware Glasses Manufacturing Base, Sales

Area and Its Competitors

Table 94. Christofle Stemware Glasses Product Portfolios and Specifications

Table 95. Christofle Stemware Glasses Sales (K Units), Revenue (\$ Million), Price

(USD/Unit) and Gross Margin (2019-2024)

Table 96. Christofle Main Business

Table 97. Christofle Latest Developments

Table 98. Driade Basic Information, Stemware Glasses Manufacturing Base, Sales Area and Its Competitors

Table 99. Driade Stemware Glasses Product Portfolios and Specifications

Table 100. Driade Stemware Glasses Sales (K Units), Revenue (\$ Million), Price

(USD/Unit) and Gross Margin (2019-2024)

Table 101. Driade Main Business

Table 102. Driade Latest Developments

Table 103. Saint-Louis Basic Information, Stemware Glasses Manufacturing Base,

Sales Area and Its Competitors

Table 104. Saint-Louis Stemware Glasses Product Portfolios and Specifications

Table 105. Saint-Louis Stemware Glasses Sales (K Units), Revenue (\$ Million), Price

(USD/Unit) and Gross Margin (2019-2024)

Table 106. Saint-Louis Main Business

Table 107. Saint-Louis Latest Developments

Table 108. Vista Alegre Basic Information, Stemware Glasses Manufacturing Base,

Sales Area and Its Competitors

Table 109. Vista Alegre Stemware Glasses Product Portfolios and Specifications

Table 110. Vista Alegre Stemware Glasses Sales (K Units), Revenue (\$ Million), Price

(USD/Unit) and Gross Margin (2019-2024)



- Table 111. Vista Alegre Main Business
- Table 112. Vista Alegre Latest Developments
- Table 113. Rosenthal Basic Information, Stemware Glasses Manufacturing Base, Sales Area and Its Competitors
- Table 114. Rosenthal Stemware Glasses Product Portfolios and Specifications
- Table 115. Rosenthal Stemware Glasses Sales (K Units), Revenue (\$ Million), Price (USD/Unit) and Gross Margin (2019-2024)
- Table 116. Rosenthal Main Business
- Table 117. Rosenthal Latest Developments
- Table 118. Baccarat Basic Information, Stemware Glasses Manufacturing Base, Sales Area and Its Competitors
- Table 119. Baccarat Stemware Glasses Product Portfolios and Specifications
- Table 120. Baccarat Stemware Glasses Sales (K Units), Revenue (\$ Million), Price
- (USD/Unit) and Gross Margin (2019-2024)
- Table 121. Baccarat Main Business
- Table 122. Baccarat Latest Developments
- Table 123. Original Murano Glass Basic Information, Stemware Glasses Manufacturing
- Base, Sales Area and Its Competitors
- Table 124. Original Murano Glass Stemware Glasses Product Portfolios and Specifications
- Table 125. Original Murano Glass Stemware Glasses Sales (K Units), Revenue (\$
- Million), Price (USD/Unit) and Gross Margin (2019-2024)
- Table 126. Original Murano Glass Main Business
- Table 127. Original Murano Glass Latest Developments
- Table 128. Mademuranoglass Basic Information, Stemware Glasses Manufacturing
- Base, Sales Area and Its Competitors
- Table 129. Mademuranoglass Stemware Glasses Product Portfolios and Specifications
- Table 130. Mademuranoglass Stemware Glasses Sales (K Units), Revenue (\$ Million),
- Price (USD/Unit) and Gross Margin (2019-2024)
- Table 131. Mademuranoglass Main Business
- Table 132. Mademuranoglass Latest Developments
- Table 133. NUDE Basic Information, Stemware Glasses Manufacturing Base, Sales Area and Its Competitors
- Table 134. NUDE Stemware Glasses Product Portfolios and Specifications
- Table 135. NUDE Stemware Glasses Sales (K Units), Revenue (\$ Million), Price
- (USD/Unit) and Gross Margin (2019-2024)
- Table 136. NUDE Main Business
- Table 137. NUDE Latest Developments
- Table 138. Degrenne Basic Information, Stemware Glasses Manufacturing Base, Sales



Area and Its Competitors

Table 139. Degrenne Stemware Glasses Product Portfolios and Specifications

Table 140. Degrenne Stemware Glasses Sales (K Units), Revenue (\$ Million), Price

(USD/Unit) and Gross Margin (2019-2024)

Table 141. Degrenne Main Business

Table 142. Degrenne Latest Developments

Table 143. Seletti Basic Information, Stemware Glasses Manufacturing Base, Sales

Area and Its Competitors

Table 144. Seletti Stemware Glasses Product Portfolios and Specifications

Table 145. Seletti Stemware Glasses Sales (K Units), Revenue (\$ Million), Price

(USD/Unit) and Gross Margin (2019-2024)

Table 146. Seletti Main Business

Table 147. Seletti Latest Developments



List Of Figures

LIST OF FIGURES

- Figure 1. Picture of Stemware Glasses
- Figure 2. Stemware Glasses Report Years Considered
- Figure 3. Research Objectives
- Figure 4. Research Methodology
- Figure 5. Research Process and Data Source
- Figure 6. Global Stemware Glasses Sales Growth Rate 2019-2030 (K Units)
- Figure 7. Global Stemware Glasses Revenue Growth Rate 2019-2030 (\$ Millions)
- Figure 8. Stemware Glasses Sales by Region (2019, 2023 & 2030) & (\$ Millions)
- Figure 9. Product Picture of General Glasses
- Figure 10. Product Picture of Crystal Glasses
- Figure 11. Global Stemware Glasses Sales Market Share by Type in 2023
- Figure 12. Global Stemware Glasses Revenue Market Share by Type (2019-2024)
- Figure 13. Stemware Glasses Consumed in Residential
- Figure 14. Global Stemware Glasses Market: Residential (2019-2024) & (K Units)
- Figure 15. Stemware Glasses Consumed in Commercial
- Figure 16. Global Stemware Glasses Market: Commercial (2019-2024) & (K Units)
- Figure 17. Global Stemware Glasses Sales Market Share by Application (2023)
- Figure 18. Global Stemware Glasses Revenue Market Share by Application in 2023
- Figure 19. Stemware Glasses Sales Market by Company in 2023 (K Units)
- Figure 20. Global Stemware Glasses Sales Market Share by Company in 2023
- Figure 21. Stemware Glasses Revenue Market by Company in 2023 (\$ Million)
- Figure 22. Global Stemware Glasses Revenue Market Share by Company in 2023
- Figure 23. Global Stemware Glasses Sales Market Share by Geographic Region (2019-2024)
- Figure 24. Global Stemware Glasses Revenue Market Share by Geographic Region in 2023
- Figure 25. Americas Stemware Glasses Sales 2019-2024 (K Units)
- Figure 26. Americas Stemware Glasses Revenue 2019-2024 (\$ Millions)
- Figure 27. APAC Stemware Glasses Sales 2019-2024 (K Units)
- Figure 28. APAC Stemware Glasses Revenue 2019-2024 (\$ Millions)
- Figure 29. Europe Stemware Glasses Sales 2019-2024 (K Units)
- Figure 30. Europe Stemware Glasses Revenue 2019-2024 (\$ Millions)
- Figure 31. Middle East & Africa Stemware Glasses Sales 2019-2024 (K Units)
- Figure 32. Middle East & Africa Stemware Glasses Revenue 2019-2024 (\$ Millions)
- Figure 33. Americas Stemware Glasses Sales Market Share by Country in 2023



- Figure 34. Americas Stemware Glasses Revenue Market Share by Country in 2023
- Figure 35. Americas Stemware Glasses Sales Market Share by Type (2019-2024)
- Figure 36. Americas Stemware Glasses Sales Market Share by Application (2019-2024)
- Figure 37. United States Stemware Glasses Revenue Growth 2019-2024 (\$ Millions)
- Figure 38. Canada Stemware Glasses Revenue Growth 2019-2024 (\$ Millions)
- Figure 39. Mexico Stemware Glasses Revenue Growth 2019-2024 (\$ Millions)
- Figure 40. Brazil Stemware Glasses Revenue Growth 2019-2024 (\$ Millions)
- Figure 41. APAC Stemware Glasses Sales Market Share by Region in 2023
- Figure 42. APAC Stemware Glasses Revenue Market Share by Regions in 2023
- Figure 43. APAC Stemware Glasses Sales Market Share by Type (2019-2024)
- Figure 44. APAC Stemware Glasses Sales Market Share by Application (2019-2024)
- Figure 45. China Stemware Glasses Revenue Growth 2019-2024 (\$ Millions)
- Figure 46. Japan Stemware Glasses Revenue Growth 2019-2024 (\$ Millions)
- Figure 47. South Korea Stemware Glasses Revenue Growth 2019-2024 (\$ Millions)
- Figure 48. Southeast Asia Stemware Glasses Revenue Growth 2019-2024 (\$ Millions)
- Figure 49. India Stemware Glasses Revenue Growth 2019-2024 (\$ Millions)
- Figure 50. Australia Stemware Glasses Revenue Growth 2019-2024 (\$ Millions)
- Figure 51. China Taiwan Stemware Glasses Revenue Growth 2019-2024 (\$ Millions)
- Figure 52. Europe Stemware Glasses Sales Market Share by Country in 2023
- Figure 53. Europe Stemware Glasses Revenue Market Share by Country in 2023
- Figure 54. Europe Stemware Glasses Sales Market Share by Type (2019-2024)
- Figure 55. Europe Stemware Glasses Sales Market Share by Application (2019-2024)
- Figure 56. Germany Stemware Glasses Revenue Growth 2019-2024 (\$ Millions)
- Figure 57. France Stemware Glasses Revenue Growth 2019-2024 (\$ Millions)
- Figure 58. UK Stemware Glasses Revenue Growth 2019-2024 (\$ Millions)
- Figure 59. Italy Stemware Glasses Revenue Growth 2019-2024 (\$ Millions)
- Figure 60. Russia Stemware Glasses Revenue Growth 2019-2024 (\$ Millions)
- Figure 61. Middle East & Africa Stemware Glasses Sales Market Share by Country in 2023
- Figure 62. Middle East & Africa Stemware Glasses Revenue Market Share by Country in 2023
- Figure 63. Middle East & Africa Stemware Glasses Sales Market Share by Type (2019-2024)
- Figure 64. Middle East & Africa Stemware Glasses Sales Market Share by Application (2019-2024)
- Figure 65. Egypt Stemware Glasses Revenue Growth 2019-2024 (\$ Millions)
- Figure 66. South Africa Stemware Glasses Revenue Growth 2019-2024 (\$ Millions)
- Figure 67. Israel Stemware Glasses Revenue Growth 2019-2024 (\$ Millions)
- Figure 68. Turkey Stemware Glasses Revenue Growth 2019-2024 (\$ Millions)



- Figure 69. GCC Country Stemware Glasses Revenue Growth 2019-2024 (\$ Millions)
- Figure 70. Manufacturing Cost Structure Analysis of Stemware Glasses in 2023
- Figure 71. Manufacturing Process Analysis of Stemware Glasses
- Figure 72. Industry Chain Structure of Stemware Glasses
- Figure 73. Channels of Distribution
- Figure 74. Global Stemware Glasses Sales Market Forecast by Region (2025-2030)
- Figure 75. Global Stemware Glasses Revenue Market Share Forecast by Region (2025-2030)
- Figure 76. Global Stemware Glasses Sales Market Share Forecast by Type (2025-2030)
- Figure 77. Global Stemware Glasses Revenue Market Share Forecast by Type (2025-2030)
- Figure 78. Global Stemware Glasses Sales Market Share Forecast by Application (2025-2030)
- Figure 79. Global Stemware Glasses Revenue Market Share Forecast by Application (2025-2030)



I would like to order

Product name: Global Stemware Glasses Market Growth 2024-2030

Product link: https://marketpublishers.com/r/GAB9A5F828F6EN.html

Price: US\$ 3,660.00 (Single User License / Electronic Delivery)

If you want to order Corporate License or Hard Copy, please, contact our Customer

Service:

info@marketpublishers.com

Payment

To pay by Credit Card (Visa, MasterCard, American Express, PayPal), please, click button on product page https://marketpublishers.com/r/GAB9A5F828F6EN.html

To pay by Wire Transfer, please, fill in your contact details in the form below:

First name:	
Last name:	
Email:	
Company:	
Address:	
City:	
Zip code:	
Country:	
Tel:	
Fax:	
Your message:	
	**All fields are required
	Custumer signature

Please, note that by ordering from marketpublishers.com you are agreeing to our Terms & Conditions at https://marketpublishers.com/docs/terms.html

To place an order via fax simply print this form, fill in the information below and fax the completed form to +44 20 7900 3970