

# Global Steel Anticorrosive Coating Market Growth 2023-2029

https://marketpublishers.com/r/G5276419B29FEN.html

Date: November 2023

Pages: 109

Price: US\$ 3,660.00 (Single User License)

ID: G5276419B29FEN

#### **Abstracts**

The report requires updating with new data and is sent in 48 hours after order is placed.

According to our LPI (LP Information) latest study, the global Steel Anticorrosive Coating market size was valued at US\$ 24910 million in 2022. With growing demand in downstream market, the Steel Anticorrosive Coating is forecast to a readjusted size of US\$ 33340 million by 2029 with a CAGR of 4.3% during review period.

The research report highlights the growth potential of the global Steel Anticorrosive Coating market. Steel Anticorrosive Coating are expected to show stable growth in the future market. However, product differentiation, reducing costs, and supply chain optimization remain crucial for the widespread adoption of Steel Anticorrosive Coating. Market players need to invest in research and development, forge strategic partnerships, and align their offerings with evolving consumer preferences to capitalize on the immense opportunities presented by the Steel Anticorrosive Coating market.

Steel anti-corrosion coating is a new type of steel anti-corrosion coating successfully developed on the basis of oil-resistant anti-corrosion coating.

#### Key Features:

The report on Steel Anticorrosive Coating market reflects various aspects and provide valuable insights into the industry.

Market Size and Growth: The research report provide an overview of the current size and growth of the Steel Anticorrosive Coating market. It may include historical data, market segmentation by Type (e.g., Fluorocarbon Topcoat, Acrylic Amino



Polyurethane), and regional breakdowns.

Market Drivers and Challenges: The report can identify and analyse the factors driving the growth of the Steel Anticorrosive Coating market, such as government regulations, environmental concerns, technological advancements, and changing consumer preferences. It can also highlight the challenges faced by the industry, including infrastructure limitations, range anxiety, and high upfront costs.

Competitive Landscape: The research report provides analysis of the competitive landscape within the Steel Anticorrosive Coating market. It includes profiles of key players, their market share, strategies, and product offerings. The report can also highlight emerging players and their potential impact on the market.

Technological Developments: The research report can delve into the latest technological developments in the Steel Anticorrosive Coating industry. This include advancements in Steel Anticorrosive Coating technology, Steel Anticorrosive Coating new entrants, Steel Anticorrosive Coating new investment, and other innovations that are shaping the future of Steel Anticorrosive Coating.

Downstream Procumbent Preference: The report can shed light on customer procumbent behaviour and adoption trends in the Steel Anticorrosive Coating market. It includes factors influencing customer 'purchasing decisions, preferences for Steel Anticorrosive Coating product.

Government Policies and Incentives: The research report analyse the impact of government policies and incentives on the Steel Anticorrosive Coating market. This may include an assessment of regulatory frameworks, subsidies, tax incentives, and other measures aimed at promoting Steel Anticorrosive Coating market. The report also evaluates the effectiveness of these policies in driving market growth.

Environmental Impact and Sustainability: The research report assess the environmental impact and sustainability aspects of the Steel Anticorrosive Coating market.

Market Forecasts and Future Outlook: Based on the analysis conducted, the research report provide market forecasts and outlook for the Steel Anticorrosive Coating industry. This includes projections of market size, growth rates, regional trends, and predictions on technological advancements and policy developments.

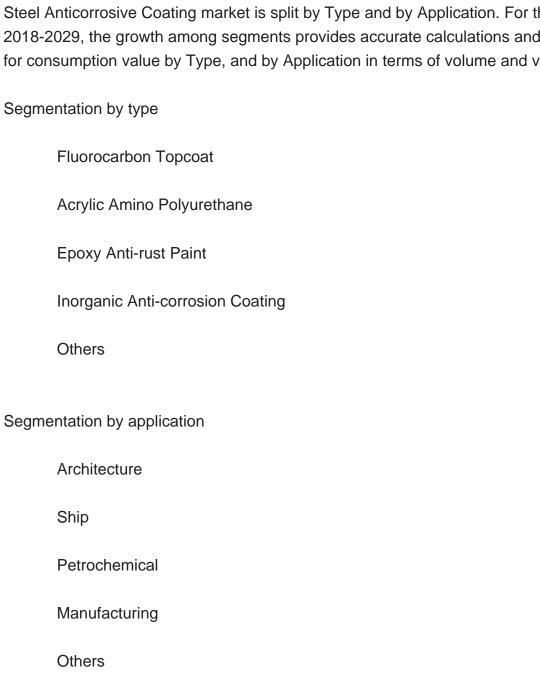
Recommendations and Opportunities: The report conclude with recommendations for



industry stakeholders, policymakers, and investors. It highlights potential opportunities for market players to capitalize on emerging trends, overcome challenges, and contribute to the growth and development of the Steel Anticorrosive Coating market.

Market Segmentation:

Steel Anticorrosive Coating market is split by Type and by Application. For the period 2018-2029, the growth among segments provides accurate calculations and forecasts for consumption value by Type, and by Application in terms of volume and value.



This report also splits the market by region:

Americas



	United States	
	Canada	
	Mexico	
	Brazil	
APAC		
	China	
	Japan	
	Korea	
	Southeast Asia	
	India	
	Australia	
Europe		
	Germany	
	France	
	UK	
	Italy	
	Russia	
Middle East & Africa		

Egypt



South Africa

Israel
Turkey
GCC Countries
ne below companies that are profiled have been selected based on inputs gathere om primary experts and analyzing the company's coverage, product portfolio, its arket penetration.
Secoa Metal Finishing
PFI, Inc
EonCoat
Hempel A/S
Jotun
Nippon Paint Holdings Co. Ltd
Sika AG
The Sherwin-Williams Company
Akzo Nobel NV
RD Coatings
NAN PAO
Metal Coatings Corp

Key Questions Addressed in this Report



What is the 10-year outlook for the global Steel Anticorrosive Coating market?

What factors are driving Steel Anticorrosive Coating market growth, globally and by region?

Which technologies are poised for the fastest growth by market and region?

How do Steel Anticorrosive Coating market opportunities vary by end market size?

How does Steel Anticorrosive Coating break out type, application?



#### **Contents**

The report requires updating with new data and is sent in 48 hours after order is placed.

According to our LPI (LP Information) latest study, the global Steel Anticorrosive Coating market size was valued at US\$ 24910 million in 2022. With growing demand in downstream market, the Steel Anticorrosive Coating is forecast to a readjusted size of US\$ 33340 million by 2029 with a CAGR of 4.3% during review period.

The research report highlights the growth potential of the global Steel Anticorrosive Coating market. Steel Anticorrosive Coating are expected to show stable growth in the future market. However, product differentiation, reducing costs, and supply chain optimization remain crucial for the widespread adoption of Steel Anticorrosive Coating. Market players need to invest in research and development, forge strategic partnerships, and align their offerings with evolving consumer preferences to capitalize on the immense opportunities presented by the Steel Anticorrosive Coating market.

Steel anti-corrosion coating is a new type of steel anti-corrosion coating successfully developed on the basis of oil-resistant anti-corrosion coating.

#### Key Features:

The report on Steel Anticorrosive Coating market reflects various aspects and provide valuable insights into the industry.

Market Size and Growth: The research report provide an overview of the current size and growth of the Steel Anticorrosive Coating market. It may include historical data, market segmentation by Type (e.g., Fluorocarbon Topcoat, Acrylic Amino Polyurethane), and regional breakdowns.

Market Drivers and Challenges: The report can identify and analyse the factors driving the growth of the Steel Anticorrosive Coating market, such as government regulations, environmental concerns, technological advancements, and changing consumer preferences. It can also highlight the challenges faced by the industry, including infrastructure limitations, range anxiety, and high upfront costs.

Competitive Landscape: The research report provides analysis of the competitive landscape within the Steel Anticorrosive Coating market. It includes profiles of key



players, their market share, strategies, and product offerings. The report can also highlight emerging players and their potential impact on the market.

Technological Developments: The research report can delve into the latest technological developments in the Steel Anticorrosive Coating industry. This include advancements in Steel Anticorrosive Coating technology, Steel Anticorrosive Coating new entrants, Steel Anticorrosive Coating new investment, and other innovations that are shaping the future of Steel Anticorrosive Coating.

Downstream Procumbent Preference: The report can shed light on customer procumbent behaviour and adoption trends in the Steel Anticorrosive Coating market. It includes factors influencing customer 'purchasing decisions, preferences for Steel Anticorrosive Coating product.

Government Policies and Incentives: The research report analyse the impact of government policies and incentives on the Steel Anticorrosive Coating market. This may include an assessment of regulatory frameworks, subsidies, tax incentives, and other measures aimed at promoting Steel Anticorrosive Coating market. The report also evaluates the effectiveness of these policies in driving market growth.

Environmental Impact and Sustainability: The research report assess the environmental impact and sustainability aspects of the Steel Anticorrosive Coating market.

Market Forecasts and Future Outlook: Based on the analysis conducted, the research report provide market forecasts and outlook for the Steel Anticorrosive Coating industry. This includes projections of market size, growth rates, regional trends, and predictions on technological advancements and policy developments.

Recommendations and Opportunities: The report conclude with recommendations for industry stakeholders, policymakers, and investors. It highlights potential opportunities for market players to capitalize on emerging trends, overcome challenges, and contribute to the growth and development of the Steel Anticorrosive Coating market.

#### Market Segmentation:

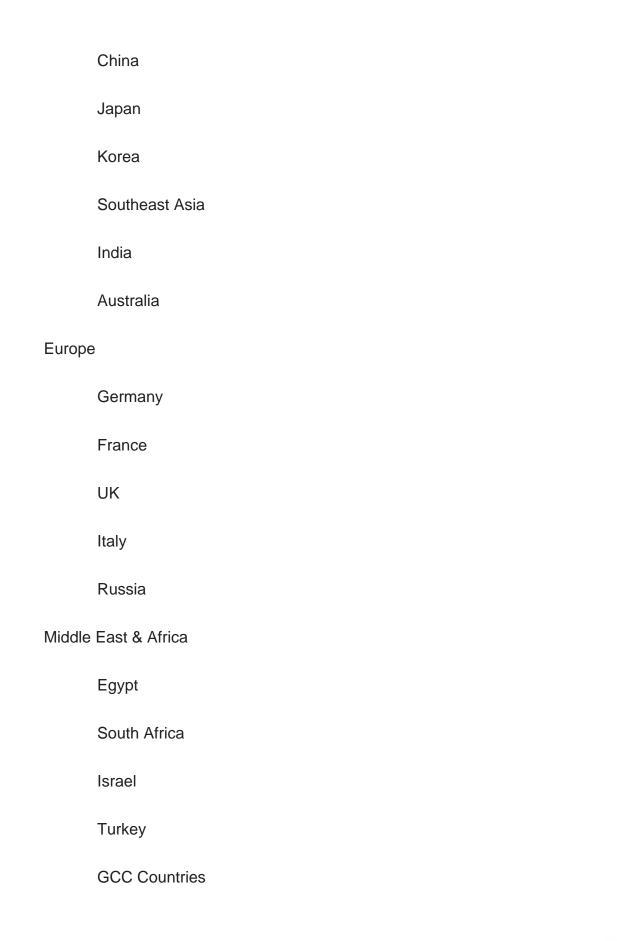
Steel Anticorrosive Coating market is split by Type and by Application. For the period 2018-2029, the growth among segments provides accurate calculations and forecasts for consumption value by Type, and by Application in terms of volume and value.



## Segmentation by type Fluorocarbon Topcoat Acrylic Amino Polyurethane **Epoxy Anti-rust Paint** Inorganic Anti-corrosion Coating Others Segmentation by application Architecture Ship Petrochemical Manufacturing Others This report also splits the market by region: Americas **United States** Canada Mexico Brazil

**APAC** 

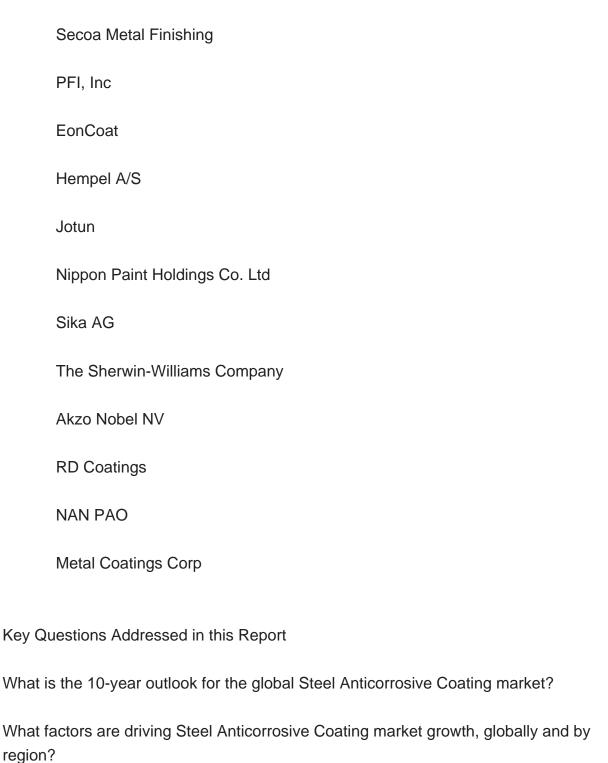




The below companies that are profiled have been selected based on inputs gathered



from primary experts and analyzing the company's coverage, product portfolio, its market penetration.



How do Steel Anticorrosive Coating market opportunities vary by end market size?

Which technologies are poised for the fastest growth by market and region?



How does Steel Anticorrosive Coating break out type, application?



#### **List Of Tables**

#### LIST OF TABLES

- Table 1. Steel Anticorrosive Coating Annual Sales CAGR by Geographic Region (2018, 2022 & 2029) & (\$ millions)
- Table 2. Steel Anticorrosive Coating Annual Sales CAGR by Country/Region (2018, 2022 & 2029) & (\$ millions)
- Table 3. Major Players of Fluorocarbon Topcoat
- Table 4. Major Players of Acrylic Amino Polyurethane
- Table 5. Major Players of Epoxy Anti-rust Paint
- Table 6. Major Players of Inorganic Anti-corrosion Coating
- Table 7. Major Players of Others
- Table 8. Global Steel Anticorrosive Coating Sales by Type (2018-2023) & (Tons)
- Table 9. Global Steel Anticorrosive Coating Sales Market Share by Type (2018-2023)
- Table 10. Global Steel Anticorrosive Coating Revenue by Type (2018-2023) & (\$ million)
- Table 11. Global Steel Anticorrosive Coating Revenue Market Share by Type (2018-2023)
- Table 12. Global Steel Anticorrosive Coating Sale Price by Type (2018-2023) & (US\$/Ton)
- Table 13. Global Steel Anticorrosive Coating Sales by Application (2018-2023) & (Tons)
- Table 14. Global Steel Anticorrosive Coating Sales Market Share by Application (2018-2023)
- Table 15. Global Steel Anticorrosive Coating Revenue by Application (2018-2023)
- Table 16. Global Steel Anticorrosive Coating Revenue Market Share by Application (2018-2023)
- Table 17. Global Steel Anticorrosive Coating Sale Price by Application (2018-2023) & (US\$/Ton)
- Table 18. Global Steel Anticorrosive Coating Sales by Company (2018-2023) & (Tons)
- Table 19. Global Steel Anticorrosive Coating Sales Market Share by Company (2018-2023)
- Table 20. Global Steel Anticorrosive Coating Revenue by Company (2018-2023) (\$ Millions)
- Table 21. Global Steel Anticorrosive Coating Revenue Market Share by Company (2018-2023)
- Table 22. Global Steel Anticorrosive Coating Sale Price by Company (2018-2023) & (US\$/Ton)
- Table 23. Key Manufacturers Steel Anticorrosive Coating Producing Area Distribution



- and Sales Area
- Table 24. Players Steel Anticorrosive Coating Products Offered
- Table 25. Steel Anticorrosive Coating Concentration Ratio (CR3, CR5 and CR10) & (2018-2023)
- Table 26. New Products and Potential Entrants
- Table 27. Mergers & Acquisitions, Expansion
- Table 28. Global Steel Anticorrosive Coating Sales by Geographic Region (2018-2023) & (Tons)
- Table 29. Global Steel Anticorrosive Coating Sales Market Share Geographic Region (2018-2023)
- Table 30. Global Steel Anticorrosive Coating Revenue by Geographic Region (2018-2023) & (\$ millions)
- Table 31. Global Steel Anticorrosive Coating Revenue Market Share by Geographic Region (2018-2023)
- Table 32. Global Steel Anticorrosive Coating Sales by Country/Region (2018-2023) & (Tons)
- Table 33. Global Steel Anticorrosive Coating Sales Market Share by Country/Region (2018-2023)
- Table 34. Global Steel Anticorrosive Coating Revenue by Country/Region (2018-2023) & (\$ millions)
- Table 35. Global Steel Anticorrosive Coating Revenue Market Share by Country/Region (2018-2023)
- Table 36. Americas Steel Anticorrosive Coating Sales by Country (2018-2023) & (Tons)
- Table 37. Americas Steel Anticorrosive Coating Sales Market Share by Country (2018-2023)
- Table 38. Americas Steel Anticorrosive Coating Revenue by Country (2018-2023) & (\$ Millions)
- Table 39. Americas Steel Anticorrosive Coating Revenue Market Share by Country (2018-2023)
- Table 40. Americas Steel Anticorrosive Coating Sales by Type (2018-2023) & (Tons)
- Table 41. Americas Steel Anticorrosive Coating Sales by Application (2018-2023) & (Tons)
- Table 42. APAC Steel Anticorrosive Coating Sales by Region (2018-2023) & (Tons)
- Table 43. APAC Steel Anticorrosive Coating Sales Market Share by Region (2018-2023)
- Table 44. APAC Steel Anticorrosive Coating Revenue by Region (2018-2023) & (\$ Millions)
- Table 45. APAC Steel Anticorrosive Coating Revenue Market Share by Region (2018-2023)



- Table 46. APAC Steel Anticorrosive Coating Sales by Type (2018-2023) & (Tons)
- Table 47. APAC Steel Anticorrosive Coating Sales by Application (2018-2023) & (Tons)
- Table 48. Europe Steel Anticorrosive Coating Sales by Country (2018-2023) & (Tons)
- Table 49. Europe Steel Anticorrosive Coating Sales Market Share by Country (2018-2023)
- Table 50. Europe Steel Anticorrosive Coating Revenue by Country (2018-2023) & (\$ Millions)
- Table 51. Europe Steel Anticorrosive Coating Revenue Market Share by Country (2018-2023)
- Table 52. Europe Steel Anticorrosive Coating Sales by Type (2018-2023) & (Tons)
- Table 53. Europe Steel Anticorrosive Coating Sales by Application (2018-2023) & (Tons)
- Table 54. Middle East & Africa Steel Anticorrosive Coating Sales by Country (2018-2023) & (Tons)
- Table 55. Middle East & Africa Steel Anticorrosive Coating Sales Market Share by Country (2018-2023)
- Table 56. Middle East & Africa Steel Anticorrosive Coating Revenue by Country (2018-2023) & (\$ Millions)
- Table 57. Middle East & Africa Steel Anticorrosive Coating Revenue Market Share by Country (2018-2023)
- Table 58. Middle East & Africa Steel Anticorrosive Coating Sales by Type (2018-2023) & (Tons)
- Table 59. Middle East & Africa Steel Anticorrosive Coating Sales by Application (2018-2023) & (Tons)
- Table 60. Key Market Drivers & Growth Opportunities of Steel Anticorrosive Coating
- Table 61. Key Market Challenges & Risks of Steel Anticorrosive Coating
- Table 62. Key Industry Trends of Steel Anticorrosive Coating
- Table 63. Steel Anticorrosive Coating Raw Material
- Table 64. Key Suppliers of Raw Materials
- Table 65. Steel Anticorrosive Coating Distributors List
- Table 66. Steel Anticorrosive Coating Customer List
- Table 67. Global Steel Anticorrosive Coating Sales Forecast by Region (2024-2029) & (Tons)
- Table 68. Global Steel Anticorrosive Coating Revenue Forecast by Region (2024-2029) & (\$ millions)
- Table 69. Americas Steel Anticorrosive Coating Sales Forecast by Country (2024-2029) & (Tons)
- Table 70. Americas Steel Anticorrosive Coating Revenue Forecast by Country (2024-2029) & (\$ millions)



Table 71. APAC Steel Anticorrosive Coating Sales Forecast by Region (2024-2029) & (Tons)

Table 72. APAC Steel Anticorrosive Coating Revenue Forecast by Region (2024-2029) & (\$ millions)

Table 73. Europe Steel Anticorrosive Coating Sales Forecast by Country (2024-2029) & (Tons)

Table 74. Europe Steel Anticorrosive Coating Revenue Forecast by Country (2024-2029) & (\$ millions)

Table 75. Middle East & Africa Steel Anticorrosive Coating Sales Forecast by Country (2024-2029) & (Tons)

Table 76. Middle East & Africa Steel Anticorrosive Coating Revenue Forecast by Country (2024-2029) & (\$ millions)

Table 77. Global Steel Anticorrosive Coating Sales Forecast by Type (2024-2029) & (Tons)

Table 78. Global Steel Anticorrosive Coating Revenue Forecast by Type (2024-2029) & (\$ Millions)

Table 79. Global Steel Anticorrosive Coating Sales Forecast by Application (2024-2029) & (Tons)

Table 80. Global Steel Anticorrosive Coating Revenue Forecast by Application (2024-2029) & (\$ Millions)

Table 81. Secoa Metal Finishing Basic Information, Steel Anticorrosive Coating Manufacturing Base, Sales Area and Its Competitors

Table 82. Secoa Metal Finishing Steel Anticorrosive Coating Product Portfolios and Specifications

Table 83. Secoa Metal Finishing Steel Anticorrosive Coating Sales (Tons), Revenue (\$ Million), Price (US\$/Ton) and Gross Margin (2018-2023)

Table 84. Secoa Metal Finishing Main Business

Table 85. Secoa Metal Finishing Latest Developments

Table 86. PFI, Inc Basic Information, Steel Anticorrosive Coating Manufacturing Base, Sales Area and Its Competitors

Table 87. PFI, Inc Steel Anticorrosive Coating Product Portfolios and Specifications

Table 88. PFI, Inc Steel Anticorrosive Coating Sales (Tons), Revenue (\$ Million), Price (US\$/Ton) and Gross Margin (2018-2023)

Table 89. PFI, Inc Main Business

Table 90. PFI, Inc Latest Developments

Table 91. EonCoat Basic Information, Steel Anticorrosive Coating Manufacturing Base, Sales Area and Its Competitors

Table 92. EonCoat Steel Anticorrosive Coating Product Portfolios and Specifications

Table 93. EonCoat Steel Anticorrosive Coating Sales (Tons), Revenue (\$ Million), Price



(US\$/Ton) and Gross Margin (2018-2023)

Table 94. EonCoat Main Business

Table 95. EonCoat Latest Developments

Table 96. Hempel A/S Basic Information, Steel Anticorrosive Coating Manufacturing

Base, Sales Area and Its Competitors

Table 97. Hempel A/S Steel Anticorrosive Coating Product Portfolios and Specifications

Table 98. Hempel A/S Steel Anticorrosive Coating Sales (Tons), Revenue (\$ Million),

Price (US\$/Ton) and Gross Margin (2018-2023)

Table 99. Hempel A/S Main Business

Table 100. Hempel A/S Latest Developments

Table 101. Jotun Basic Information, Steel Anticorrosive Coating Manufacturing Base,

Sales Area and Its Competitors

Table 102. Jotun Steel Anticorrosive Coating Product Portfolios and Specifications

Table 103. Jotun Steel Anticorrosive Coating Sales (Tons), Revenue (\$ Million), Price

(US\$/Ton) and Gross Margin (2018-2023)

Table 104. Jotun Main Business

Table 105. Jotun Latest Developments

Table 106. Nippon Paint Holdings Co. Ltd Basic Information, Steel Anticorrosive

Coating Manufacturing Base, Sales Area and Its Competitors

Table 107. Nippon Paint Holdings Co. Ltd Steel Anticorrosive Coating Product Portfolios and Specifications

Table 108. Nippon Paint Holdings Co. Ltd Steel Anticorrosive Coating Sales (Tons),

Revenue (\$ Million), Price (US\$/Ton) and Gross Margin (2018-2023)

Table 109. Nippon Paint Holdings Co. Ltd Main Business

Table 110. Nippon Paint Holdings Co. Ltd Latest Developments

Table 111. Sika AG Basic Information, Steel Anticorrosive Coating Manufacturing Base,

Sales Area and Its Competitors

Table 112. Sika AG Steel Anticorrosive Coating Product Portfolios and Specifications

Table 113. Sika AG Steel Anticorrosive Coating Sales (Tons), Revenue (\$ Million), Price

(US\$/Ton) and Gross Margin (2018-2023)

Table 114. Sika AG Main Business

Table 115. Sika AG Latest Developments

Table 116. The Sherwin-Williams Company Basic Information, Steel Anticorrosive

Coating Manufacturing Base, Sales Area and Its Competitors

Table 117. The Sherwin-Williams Company Steel Anticorrosive Coating Product

Portfolios and Specifications

Table 118. The Sherwin-Williams Company Steel Anticorrosive Coating Sales (Tons),

Revenue (\$ Million), Price (US\$/Ton) and Gross Margin (2018-2023)

Table 119. The Sherwin-Williams Company Main Business



Table 120. The Sherwin-Williams Company Latest Developments

Table 121. Akzo Nobel NV Basic Information, Steel Anticorrosive Coating

Manufacturing Base, Sales Area and Its Competitors

Table 122. Akzo Nobel NV Steel Anticorrosive Coating Product Portfolios and Specifications

Table 123. Akzo Nobel NV Steel Anticorrosive Coating Sales (Tons), Revenue (\$

Million), Price (US\$/Ton) and Gross Margin (2018-2023)

Table 124. Akzo Nobel NV Main Business

Table 125. Akzo Nobel NV Latest Developments

Table 126. RD Coatings Basic Information, Steel Anticorrosive Coating Manufacturing

Base, Sales Area and Its Competitors

Table 127. RD Coatings Steel Anticorrosive Coating Product Portfolios and Specifications

Table 128. RD Coatings Steel Anticorrosive Coating Sales (Tons), Revenue (\$ Million),

Price (US\$/Ton) and Gross Margin (2018-2023)

Table 129. RD Coatings Main Business

Table 130. RD Coatings Latest Developments

Table 131. NAN PAO Basic Information, Steel Anticorrosive Coating Manufacturing

Base, Sales Area and Its Competitors

Table 132. NAN PAO Steel Anticorrosive Coating Product Portfolios and Specifications

Table 133. NAN PAO Steel Anticorrosive Coating Sales (Tons), Revenue (\$ Million),

Price (US\$/Ton) and Gross Margin (2018-2023)

Table 134. NAN PAO Main Business

Table 135. NAN PAO Latest Developments

Table 136. Metal Coatings Corp Basic Information, Steel Anticorrosive Coating

Manufacturing Base, Sales Area and Its Competitors

Table 137. Metal Coatings Corp Steel Anticorrosive Coating Product Portfolios and Specifications

Table 138. Metal Coatings Corp Steel Anticorrosive Coating Sales (Tons), Revenue (\$

Million), Price (US\$/Ton) and Gross Margin (2018-2023)

Table 139. Metal Coatings Corp Main Business

Table 140. Metal Coatings Corp Latest Developments



### **List Of Figures**

#### **LIST OF FIGURES**

- Figure 1. Picture of Steel Anticorrosive Coating
- Figure 2. Steel Anticorrosive Coating Report Years Considered
- Figure 3. Research Objectives
- Figure 4. Research Methodology
- Figure 5. Research Process and Data Source
- Figure 6. Global Steel Anticorrosive Coating Sales Growth Rate 2018-2029 (Tons)
- Figure 7. Global Steel Anticorrosive Coating Revenue Growth Rate 2018-2029 (\$ Millions)
- Figure 8. Steel Anticorrosive Coating Sales by Region (2018, 2022 & 2029) & (\$ Millions)
- Figure 9. Product Picture of Fluorocarbon Topcoat
- Figure 10. Product Picture of Acrylic Amino Polyurethane
- Figure 11. Product Picture of Epoxy Anti-rust Paint
- Figure 12. Product Picture of Inorganic Anti-corrosion Coating
- Figure 13. Product Picture of Others
- Figure 14. Global Steel Anticorrosive Coating Sales Market Share by Type in 2022
- Figure 15. Global Steel Anticorrosive Coating Revenue Market Share by Type (2018-2023)
- Figure 16. Steel Anticorrosive Coating Consumed in Architecture
- Figure 17. Global Steel Anticorrosive Coating Market: Architecture (2018-2023) & (Tons)
- Figure 18. Steel Anticorrosive Coating Consumed in Ship
- Figure 19. Global Steel Anticorrosive Coating Market: Ship (2018-2023) & (Tons)
- Figure 20. Steel Anticorrosive Coating Consumed in Petrochemical
- Figure 21. Global Steel Anticorrosive Coating Market: Petrochemical (2018-2023) & (Tons)
- Figure 22. Steel Anticorrosive Coating Consumed in Manufacturing
- Figure 23. Global Steel Anticorrosive Coating Market: Manufacturing (2018-2023) & (Tons)
- Figure 24. Steel Anticorrosive Coating Consumed in Others
- Figure 25. Global Steel Anticorrosive Coating Market: Others (2018-2023) & (Tons)
- Figure 26. Global Steel Anticorrosive Coating Sales Market Share by Application (2022)
- Figure 27. Global Steel Anticorrosive Coating Revenue Market Share by Application in 2022
- Figure 28. Steel Anticorrosive Coating Sales Market by Company in 2022 (Tons)



- Figure 29. Global Steel Anticorrosive Coating Sales Market Share by Company in 2022
- Figure 30. Steel Anticorrosive Coating Revenue Market by Company in 2022 (\$ Million)
- Figure 31. Global Steel Anticorrosive Coating Revenue Market Share by Company in 2022
- Figure 32. Global Steel Anticorrosive Coating Sales Market Share by Geographic Region (2018-2023)
- Figure 33. Global Steel Anticorrosive Coating Revenue Market Share by Geographic Region in 2022
- Figure 34. Americas Steel Anticorrosive Coating Sales 2018-2023 (Tons)
- Figure 35. Americas Steel Anticorrosive Coating Revenue 2018-2023 (\$ Millions)
- Figure 36. APAC Steel Anticorrosive Coating Sales 2018-2023 (Tons)
- Figure 37. APAC Steel Anticorrosive Coating Revenue 2018-2023 (\$ Millions)
- Figure 38. Europe Steel Anticorrosive Coating Sales 2018-2023 (Tons)
- Figure 39. Europe Steel Anticorrosive Coating Revenue 2018-2023 (\$ Millions)
- Figure 40. Middle East & Africa Steel Anticorrosive Coating Sales 2018-2023 (Tons)
- Figure 41. Middle East & Africa Steel Anticorrosive Coating Revenue 2018-2023 (\$ Millions)
- Figure 42. Americas Steel Anticorrosive Coating Sales Market Share by Country in 2022
- Figure 43. Americas Steel Anticorrosive Coating Revenue Market Share by Country in 2022
- Figure 44. Americas Steel Anticorrosive Coating Sales Market Share by Type (2018-2023)
- Figure 45. Americas Steel Anticorrosive Coating Sales Market Share by Application (2018-2023)
- Figure 46. United States Steel Anticorrosive Coating Revenue Growth 2018-2023 (\$ Millions)
- Figure 47. Canada Steel Anticorrosive Coating Revenue Growth 2018-2023 (\$ Millions)
- Figure 48. Mexico Steel Anticorrosive Coating Revenue Growth 2018-2023 (\$ Millions)
- Figure 49. Brazil Steel Anticorrosive Coating Revenue Growth 2018-2023 (\$ Millions)
- Figure 50. APAC Steel Anticorrosive Coating Sales Market Share by Region in 2022
- Figure 51. APAC Steel Anticorrosive Coating Revenue Market Share by Regions in 2022
- Figure 52. APAC Steel Anticorrosive Coating Sales Market Share by Type (2018-2023)
- Figure 53. APAC Steel Anticorrosive Coating Sales Market Share by Application (2018-2023)
- Figure 54. China Steel Anticorrosive Coating Revenue Growth 2018-2023 (\$ Millions)
- Figure 55. Japan Steel Anticorrosive Coating Revenue Growth 2018-2023 (\$ Millions)
- Figure 56. South Korea Steel Anticorrosive Coating Revenue Growth 2018-2023 (\$



#### Millions)

- Figure 57. Southeast Asia Steel Anticorrosive Coating Revenue Growth 2018-2023 (\$ Millions)
- Figure 58. India Steel Anticorrosive Coating Revenue Growth 2018-2023 (\$ Millions)
- Figure 59. Australia Steel Anticorrosive Coating Revenue Growth 2018-2023 (\$ Millions)
- Figure 60. China Taiwan Steel Anticorrosive Coating Revenue Growth 2018-2023 (\$ Millions)
- Figure 61. Europe Steel Anticorrosive Coating Sales Market Share by Country in 2022
- Figure 62. Europe Steel Anticorrosive Coating Revenue Market Share by Country in 2022
- Figure 63. Europe Steel Anticorrosive Coating Sales Market Share by Type (2018-2023)
- Figure 64. Europe Steel Anticorrosive Coating Sales Market Share by Application (2018-2023)
- Figure 65. Germany Steel Anticorrosive Coating Revenue Growth 2018-2023 (\$ Millions)
- Figure 66. France Steel Anticorrosive Coating Revenue Growth 2018-2023 (\$ Millions)
- Figure 67. UK Steel Anticorrosive Coating Revenue Growth 2018-2023 (\$ Millions)
- Figure 68. Italy Steel Anticorrosive Coating Revenue Growth 2018-2023 (\$ Millions)
- Figure 69. Russia Steel Anticorrosive Coating Revenue Growth 2018-2023 (\$ Millions)
- Figure 70. Middle East & Africa Steel Anticorrosive Coating Sales Market Share by Country in 2022
- Figure 71. Middle East & Africa Steel Anticorrosive Coating Revenue Market Share by Country in 2022
- Figure 72. Middle East & Africa Steel Anticorrosive Coating Sales Market Share by Type (2018-2023)
- Figure 73. Middle East & Africa Steel Anticorrosive Coating Sales Market Share by Application (2018-2023)
- Figure 74. Egypt Steel Anticorrosive Coating Revenue Growth 2018-2023 (\$ Millions)
- Figure 75. South Africa Steel Anticorrosive Coating Revenue Growth 2018-2023 (\$ Millions)
- Figure 76. Israel Steel Anticorrosive Coating Revenue Growth 2018-2023 (\$ Millions)
- Figure 77. Turkey Steel Anticorrosive Coating Revenue Growth 2018-2023 (\$ Millions)
- Figure 78. GCC Country Steel Anticorrosive Coating Revenue Growth 2018-2023 (\$ Millions)
- Figure 79. Manufacturing Cost Structure Analysis of Steel Anticorrosive Coating in 2022
- Figure 80. Manufacturing Process Analysis of Steel Anticorrosive Coating
- Figure 81. Industry Chain Structure of Steel Anticorrosive Coating
- Figure 82. Channels of Distribution
- Figure 83. Global Steel Anticorrosive Coating Sales Market Forecast by Region



(2024-2029)

Figure 84. Global Steel Anticorrosive Coating Revenue Market Share Forecast by Region (2024-2029)

Figure 85. Global Steel Anticorrosive Coating Sales Market Share Forecast by Type (2024-2029)

Figure 86. Global Steel Anticorrosive Coating Revenue Market Share Forecast by Type (2024-2029)

Figure 87. Global Steel Anticorrosive Coating Sales Market Share Forecast by Application (2024-2029)

Figure 88. Global Steel Anticorrosive Coating Revenue Market Share Forecast by Application (2024-2029)



#### I would like to order

Product name: Global Steel Anticorrosive Coating Market Growth 2023-2029

Product link: https://marketpublishers.com/r/G5276419B29FEN.html

Price: US\$ 3,660.00 (Single User License / Electronic Delivery)

If you want to order Corporate License or Hard Copy, please, contact our Customer

Service:

info@marketpublishers.com

## **Payment**

To pay by Credit Card (Visa, MasterCard, American Express, PayPal), please, click button on product page <a href="https://marketpublishers.com/r/G5276419B29FEN.html">https://marketpublishers.com/r/G5276419B29FEN.html</a>

To pay by Wire Transfer, please, fill in your contact details in the form below:

First name:	
Last name:	
Email:	
Company:	
Address:	
City:	
Zip code:	
Country:	
Tel:	
Fax:	
Your message:	
	**All fields are required
	Custumer signature

Please, note that by ordering from marketpublishers.com you are agreeing to our Terms & Conditions at <a href="https://marketpublishers.com/docs/terms.html">https://marketpublishers.com/docs/terms.html</a>

To place an order via fax simply print this form, fill in the information below and fax the completed form to +44 20 7900 3970