

Global Stainless Steel Wire Mesh Belt Market Growth 2023-2029

https://marketpublishers.com/r/G02AF5ACCF51EN.html

Date: December 2023

Pages: 131

Price: US\$ 3,660.00 (Single User License)

ID: G02AF5ACCF51EN

Abstracts

The report requires updating with new data and is sent in 48 hours after order is placed.

According to our LPI (LP Information) latest study, the global Stainless Steel Wire Mesh Belt market size was valued at US\$ million in 2022. With growing demand in downstream market, the Stainless Steel Wire Mesh Belt is forecast to a readjusted size of US\$ million by 2029 with a CAGR of % during review period.

The research report highlights the growth potential of the global Stainless Steel Wire Mesh Belt market. Stainless Steel Wire Mesh Belt are expected to show stable growth in the future market. However, product differentiation, reducing costs, and supply chain optimization remain crucial for the widespread adoption of Stainless Steel Wire Mesh Belt. Market players need to invest in research and development, forge strategic partnerships, and align their offerings with evolving consumer preferences to capitalize on the immense opportunities presented by the Stainless Steel Wire Mesh Belt market.

Key Features:

The report on Stainless Steel Wire Mesh Belt market reflects various aspects and provide valuable insights into the industry.

Market Size and Growth: The research report provide an overview of the current size and growth of the Stainless Steel Wire Mesh Belt market. It may include historical data, market segmentation by Type (e.g., Single Layer, Multi-Layer), and regional breakdowns.

Market Drivers and Challenges: The report can identify and analyse the factors driving



the growth of the Stainless Steel Wire Mesh Belt market, such as government regulations, environmental concerns, technological advancements, and changing consumer preferences. It can also highlight the challenges faced by the industry, including infrastructure limitations, range anxiety, and high upfront costs.

Competitive Landscape: The research report provides analysis of the competitive landscape within the Stainless Steel Wire Mesh Belt market. It includes profiles of key players, their market share, strategies, and product offerings. The report can also highlight emerging players and their potential impact on the market.

Technological Developments: The research report can delve into the latest technological developments in the Stainless Steel Wire Mesh Belt industry. This include advancements in Stainless Steel Wire Mesh Belt technology, Stainless Steel Wire Mesh Belt new entrants, Stainless Steel Wire Mesh Belt new investment, and other innovations that are shaping the future of Stainless Steel Wire Mesh Belt.

Downstream Procumbent Preference: The report can shed light on customer procumbent behaviour and adoption trends in the Stainless Steel Wire Mesh Belt market. It includes factors influencing customer ' purchasing decisions, preferences for Stainless Steel Wire Mesh Belt product.

Government Policies and Incentives: The research report analyse the impact of government policies and incentives on the Stainless Steel Wire Mesh Belt market. This may include an assessment of regulatory frameworks, subsidies, tax incentives, and other measures aimed at promoting Stainless Steel Wire Mesh Belt market. The report also evaluates the effectiveness of these policies in driving market growth.

Environmental Impact and Sustainability: The research report assess the environmental impact and sustainability aspects of the Stainless Steel Wire Mesh Belt market.

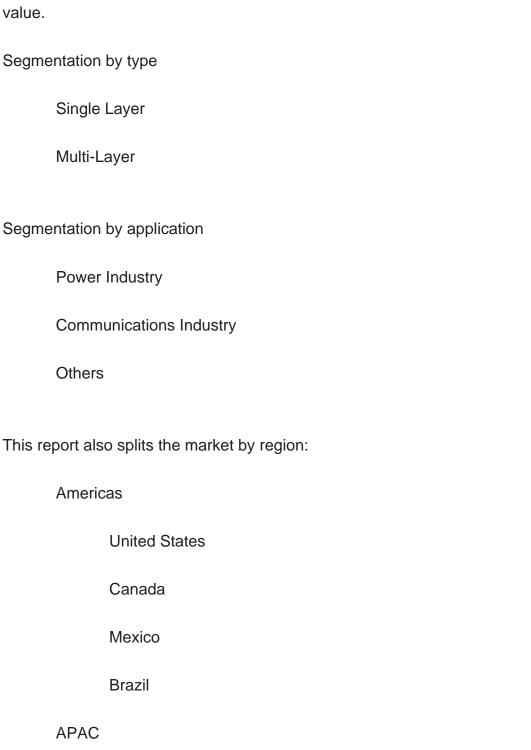
Market Forecasts and Future Outlook: Based on the analysis conducted, the research report provide market forecasts and outlook for the Stainless Steel Wire Mesh Belt industry. This includes projections of market size, growth rates, regional trends, and predictions on technological advancements and policy developments.

Recommendations and Opportunities: The report conclude with recommendations for industry stakeholders, policymakers, and investors. It highlights potential opportunities for market players to capitalize on emerging trends, overcome challenges, and contribute to the growth and development of the Stainless Steel Wire Mesh Belt market.



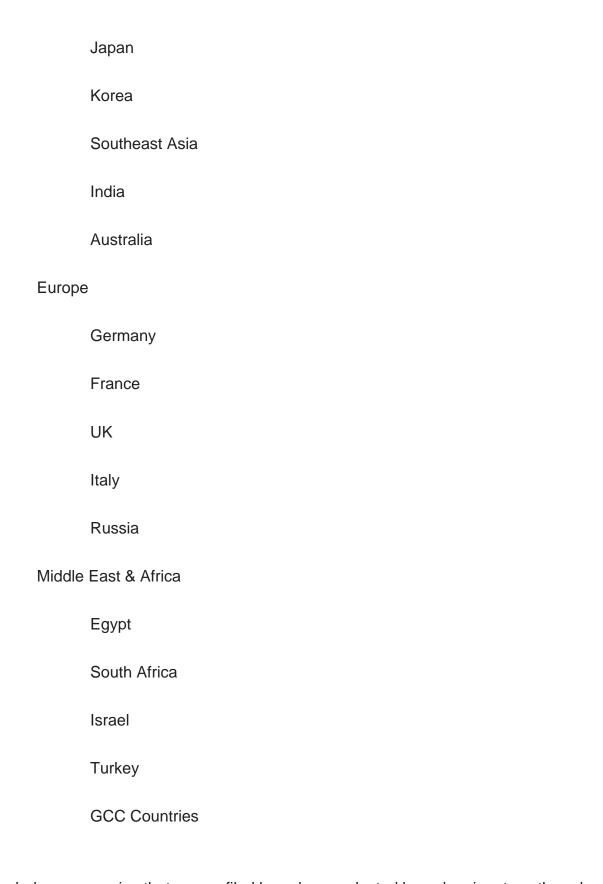
Market Segmentation:

Stainless Steel Wire Mesh Belt market is split by Type and by Application. For the period 2018-2029, the growth among segments provides accurate calculations and forecasts for consumption value by Type, and by Application in terms of volume and value.



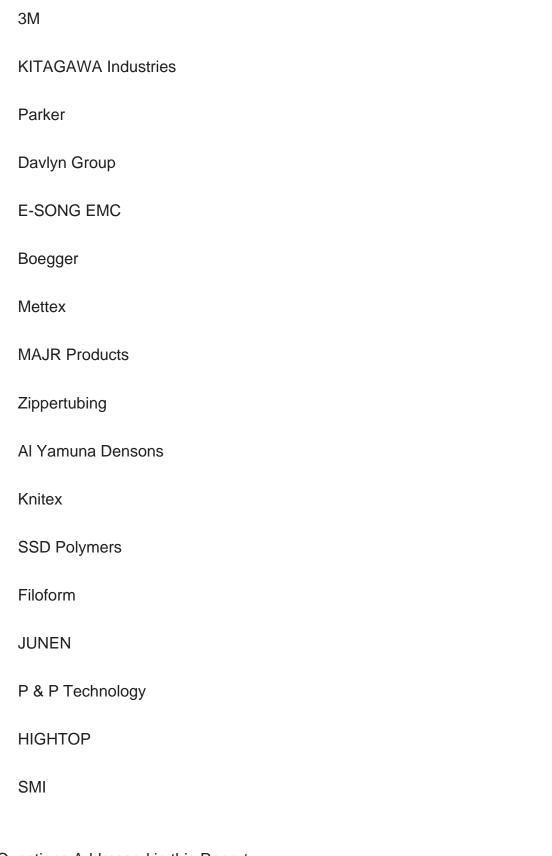
China





The below companies that are profiled have been selected based on inputs gathered from primary experts and analyzing the company's coverage, product portfolio, its market penetration.





Key Questions Addressed in this Report

What is the 10-year outlook for the global Stainless Steel Wire Mesh Belt market?



What factors are driving Stainless Steel Wire Mesh Belt market growth, globally and by region?

Which technologies are poised for the fastest growth by market and region?

How do Stainless Steel Wire Mesh Belt market opportunities vary by end market size?

How does Stainless Steel Wire Mesh Belt break out type, application?



Contents

1 SCOPE OF THE REPORT

- 1.1 Market Introduction
- 1.2 Years Considered
- 1.3 Research Objectives
- 1.4 Market Research Methodology
- 1.5 Research Process and Data Source
- 1.6 Economic Indicators
- 1.7 Currency Considered
- 1.8 Market Estimation Caveats

2 EXECUTIVE SUMMARY

- 2.1 World Market Overview
 - 2.1.1 Global Stainless Steel Wire Mesh Belt Annual Sales 2018-2029
- 2.1.2 World Current & Future Analysis for Stainless Steel Wire Mesh Belt by Geographic Region, 2018, 2022 & 2029
- 2.1.3 World Current & Future Analysis for Stainless Steel Wire Mesh Belt by Country/Region, 2018, 2022 & 2029
- 2.2 Stainless Steel Wire Mesh Belt Segment by Type
 - 2.2.1 Single Layer
 - 2.2.2 Multi-Layer
- 2.3 Stainless Steel Wire Mesh Belt Sales by Type
 - 2.3.1 Global Stainless Steel Wire Mesh Belt Sales Market Share by Type (2018-2023)
- 2.3.2 Global Stainless Steel Wire Mesh Belt Revenue and Market Share by Type (2018-2023)
- 2.3.3 Global Stainless Steel Wire Mesh Belt Sale Price by Type (2018-2023)
- 2.4 Stainless Steel Wire Mesh Belt Segment by Application
 - 2.4.1 Power Industry
 - 2.4.2 Communications Industry
 - 2.4.3 Others
- 2.5 Stainless Steel Wire Mesh Belt Sales by Application
- 2.5.1 Global Stainless Steel Wire Mesh Belt Sale Market Share by Application (2018-2023)
- 2.5.2 Global Stainless Steel Wire Mesh Belt Revenue and Market Share by Application (2018-2023)
- 2.5.3 Global Stainless Steel Wire Mesh Belt Sale Price by Application (2018-2023)



3 GLOBAL STAINLESS STEEL WIRE MESH BELT BY COMPANY

- 3.1 Global Stainless Steel Wire Mesh Belt Breakdown Data by Company
 - 3.1.1 Global Stainless Steel Wire Mesh Belt Annual Sales by Company (2018-2023)
- 3.1.2 Global Stainless Steel Wire Mesh Belt Sales Market Share by Company (2018-2023)
- 3.2 Global Stainless Steel Wire Mesh Belt Annual Revenue by Company (2018-2023)
 - 3.2.1 Global Stainless Steel Wire Mesh Belt Revenue by Company (2018-2023)
- 3.2.2 Global Stainless Steel Wire Mesh Belt Revenue Market Share by Company (2018-2023)
- 3.3 Global Stainless Steel Wire Mesh Belt Sale Price by Company
- 3.4 Key Manufacturers Stainless Steel Wire Mesh Belt Producing Area Distribution, Sales Area, Product Type
- 3.4.1 Key Manufacturers Stainless Steel Wire Mesh Belt Product Location Distribution
- 3.4.2 Players Stainless Steel Wire Mesh Belt Products Offered
- 3.5 Market Concentration Rate Analysis
 - 3.5.1 Competition Landscape Analysis
 - 3.5.2 Concentration Ratio (CR3, CR5 and CR10) & (2018-2023)
- 3.6 New Products and Potential Entrants
- 3.7 Mergers & Acquisitions, Expansion

4 WORLD HISTORIC REVIEW FOR STAINLESS STEEL WIRE MESH BELT BY GEOGRAPHIC REGION

- 4.1 World Historic Stainless Steel Wire Mesh Belt Market Size by Geographic Region (2018-2023)
- 4.1.1 Global Stainless Steel Wire Mesh Belt Annual Sales by Geographic Region (2018-2023)
- 4.1.2 Global Stainless Steel Wire Mesh Belt Annual Revenue by Geographic Region (2018-2023)
- 4.2 World Historic Stainless Steel Wire Mesh Belt Market Size by Country/Region (2018-2023)
- 4.2.1 Global Stainless Steel Wire Mesh Belt Annual Sales by Country/Region (2018-2023)
- 4.2.2 Global Stainless Steel Wire Mesh Belt Annual Revenue by Country/Region (2018-2023)
- 4.3 Americas Stainless Steel Wire Mesh Belt Sales Growth
- 4.4 APAC Stainless Steel Wire Mesh Belt Sales Growth



- 4.5 Europe Stainless Steel Wire Mesh Belt Sales Growth
- 4.6 Middle East & Africa Stainless Steel Wire Mesh Belt Sales Growth

5 AMERICAS

- 5.1 Americas Stainless Steel Wire Mesh Belt Sales by Country
 - 5.1.1 Americas Stainless Steel Wire Mesh Belt Sales by Country (2018-2023)
- 5.1.2 Americas Stainless Steel Wire Mesh Belt Revenue by Country (2018-2023)
- 5.2 Americas Stainless Steel Wire Mesh Belt Sales by Type
- 5.3 Americas Stainless Steel Wire Mesh Belt Sales by Application
- 5.4 United States
- 5.5 Canada
- 5.6 Mexico
- 5.7 Brazil

6 APAC

- 6.1 APAC Stainless Steel Wire Mesh Belt Sales by Region
 - 6.1.1 APAC Stainless Steel Wire Mesh Belt Sales by Region (2018-2023)
- 6.1.2 APAC Stainless Steel Wire Mesh Belt Revenue by Region (2018-2023)
- 6.2 APAC Stainless Steel Wire Mesh Belt Sales by Type
- 6.3 APAC Stainless Steel Wire Mesh Belt Sales by Application
- 6.4 China
- 6.5 Japan
- 6.6 South Korea
- 6.7 Southeast Asia
- 6.8 India
- 6.9 Australia
- 6.10 China Taiwan

7 EUROPE

- 7.1 Europe Stainless Steel Wire Mesh Belt by Country
 - 7.1.1 Europe Stainless Steel Wire Mesh Belt Sales by Country (2018-2023)
 - 7.1.2 Europe Stainless Steel Wire Mesh Belt Revenue by Country (2018-2023)
- 7.2 Europe Stainless Steel Wire Mesh Belt Sales by Type
- 7.3 Europe Stainless Steel Wire Mesh Belt Sales by Application
- 7.4 Germany
- 7.5 France



- 7.6 UK
- 7.7 Italy
- 7.8 Russia

8 MIDDLE EAST & AFRICA

- 8.1 Middle East & Africa Stainless Steel Wire Mesh Belt by Country
- 8.1.1 Middle East & Africa Stainless Steel Wire Mesh Belt Sales by Country (2018-2023)
- 8.1.2 Middle East & Africa Stainless Steel Wire Mesh Belt Revenue by Country (2018-2023)
- 8.2 Middle East & Africa Stainless Steel Wire Mesh Belt Sales by Type
- 8.3 Middle East & Africa Stainless Steel Wire Mesh Belt Sales by Application
- 8.4 Egypt
- 8.5 South Africa
- 8.6 Israel
- 8.7 Turkey
- 8.8 GCC Countries

9 MARKET DRIVERS, CHALLENGES AND TRENDS

- 9.1 Market Drivers & Growth Opportunities
- 9.2 Market Challenges & Risks
- 9.3 Industry Trends

10 MANUFACTURING COST STRUCTURE ANALYSIS

- 10.1 Raw Material and Suppliers
- 10.2 Manufacturing Cost Structure Analysis of Stainless Steel Wire Mesh Belt
- 10.3 Manufacturing Process Analysis of Stainless Steel Wire Mesh Belt
- 10.4 Industry Chain Structure of Stainless Steel Wire Mesh Belt

11 MARKETING, DISTRIBUTORS AND CUSTOMER

- 11.1 Sales Channel
 - 11.1.1 Direct Channels
 - 11.1.2 Indirect Channels
- 11.2 Stainless Steel Wire Mesh Belt Distributors
- 11.3 Stainless Steel Wire Mesh Belt Customer



12 WORLD FORECAST REVIEW FOR STAINLESS STEEL WIRE MESH BELT BY GEOGRAPHIC REGION

- 12.1 Global Stainless Steel Wire Mesh Belt Market Size Forecast by Region
 - 12.1.1 Global Stainless Steel Wire Mesh Belt Forecast by Region (2024-2029)
- 12.1.2 Global Stainless Steel Wire Mesh Belt Annual Revenue Forecast by Region (2024-2029)
- 12.2 Americas Forecast by Country
- 12.3 APAC Forecast by Region
- 12.4 Europe Forecast by Country
- 12.5 Middle East & Africa Forecast by Country
- 12.6 Global Stainless Steel Wire Mesh Belt Forecast by Type
- 12.7 Global Stainless Steel Wire Mesh Belt Forecast by Application

13 KEY PLAYERS ANALYSIS

- 13.1 3M
 - 13.1.1 3M Company Information
 - 13.1.2 3M Stainless Steel Wire Mesh Belt Product Portfolios and Specifications
- 13.1.3 3M Stainless Steel Wire Mesh Belt Sales, Revenue, Price and Gross Margin (2018-2023)
 - 13.1.4 3M Main Business Overview
 - 13.1.5 3M Latest Developments
- 13.2 KITAGAWA Industries
 - 13.2.1 KITAGAWA Industries Company Information
- 13.2.2 KITAGAWA Industries Stainless Steel Wire Mesh Belt Product Portfolios and Specifications
- 13.2.3 KITAGAWA Industries Stainless Steel Wire Mesh Belt Sales, Revenue, Price and Gross Margin (2018-2023)
 - 13.2.4 KITAGAWA Industries Main Business Overview
 - 13.2.5 KITAGAWA Industries Latest Developments
- 13.3 Parker
 - 13.3.1 Parker Company Information
 - 13.3.2 Parker Stainless Steel Wire Mesh Belt Product Portfolios and Specifications
- 13.3.3 Parker Stainless Steel Wire Mesh Belt Sales, Revenue, Price and Gross Margin (2018-2023)
 - 13.3.4 Parker Main Business Overview
 - 13.3.5 Parker Latest Developments



- 13.4 Davlyn Group
 - 13.4.1 Davlyn Group Company Information
- 13.4.2 Davlyn Group Stainless Steel Wire Mesh Belt Product Portfolios and Specifications
- 13.4.3 Davlyn Group Stainless Steel Wire Mesh Belt Sales, Revenue, Price and Gross Margin (2018-2023)
 - 13.4.4 Davlyn Group Main Business Overview
 - 13.4.5 Davlyn Group Latest Developments
- 13.5 E-SONG EMC
 - 13.5.1 E-SONG EMC Company Information
- 13.5.2 E-SONG EMC Stainless Steel Wire Mesh Belt Product Portfolios and Specifications
- 13.5.3 E-SONG EMC Stainless Steel Wire Mesh Belt Sales, Revenue, Price and Gross Margin (2018-2023)
 - 13.5.4 E-SONG EMC Main Business Overview
 - 13.5.5 E-SONG EMC Latest Developments
- 13.6 Boegger
 - 13.6.1 Boegger Company Information
 - 13.6.2 Boegger Stainless Steel Wire Mesh Belt Product Portfolios and Specifications
- 13.6.3 Boegger Stainless Steel Wire Mesh Belt Sales, Revenue, Price and Gross Margin (2018-2023)
 - 13.6.4 Boegger Main Business Overview
 - 13.6.5 Boegger Latest Developments
- 13.7 Mettex
 - 13.7.1 Mettex Company Information
 - 13.7.2 Mettex Stainless Steel Wire Mesh Belt Product Portfolios and Specifications
- 13.7.3 Mettex Stainless Steel Wire Mesh Belt Sales, Revenue, Price and Gross Margin (2018-2023)
 - 13.7.4 Mettex Main Business Overview
 - 13.7.5 Mettex Latest Developments
- 13.8 MAJR Products
 - 13.8.1 MAJR Products Company Information
- 13.8.2 MAJR Products Stainless Steel Wire Mesh Belt Product Portfolios and Specifications
- 13.8.3 MAJR Products Stainless Steel Wire Mesh Belt Sales, Revenue, Price and Gross Margin (2018-2023)
 - 13.8.4 MAJR Products Main Business Overview
 - 13.8.5 MAJR Products Latest Developments
- 13.9 Zippertubing



- 13.9.1 Zippertubing Company Information
- 13.9.2 Zippertubing Stainless Steel Wire Mesh Belt Product Portfolios and Specifications
- 13.9.3 Zippertubing Stainless Steel Wire Mesh Belt Sales, Revenue, Price and Gross Margin (2018-2023)
 - 13.9.4 Zippertubing Main Business Overview
 - 13.9.5 Zippertubing Latest Developments
- 13.10 Al Yamuna Densons
 - 13.10.1 Al Yamuna Densons Company Information
- 13.10.2 Al Yamuna Densons Stainless Steel Wire Mesh Belt Product Portfolios and Specifications
- 13.10.3 Al Yamuna Densons Stainless Steel Wire Mesh Belt Sales, Revenue, Price and Gross Margin (2018-2023)
 - 13.10.4 Al Yamuna Densons Main Business Overview
 - 13.10.5 Al Yamuna Densons Latest Developments
- 13.11 Knitex
 - 13.11.1 Knitex Company Information
 - 13.11.2 Knitex Stainless Steel Wire Mesh Belt Product Portfolios and Specifications
- 13.11.3 Knitex Stainless Steel Wire Mesh Belt Sales, Revenue, Price and Gross Margin (2018-2023)
 - 13.11.4 Knitex Main Business Overview
 - 13.11.5 Knitex Latest Developments
- 13.12 SSD Polymers
 - 13.12.1 SSD Polymers Company Information
- 13.12.2 SSD Polymers Stainless Steel Wire Mesh Belt Product Portfolios and Specifications
- 13.12.3 SSD Polymers Stainless Steel Wire Mesh Belt Sales, Revenue, Price and Gross Margin (2018-2023)
 - 13.12.4 SSD Polymers Main Business Overview
 - 13.12.5 SSD Polymers Latest Developments
- 13.13 Filoform
 - 13.13.1 Filoform Company Information
 - 13.13.2 Filoform Stainless Steel Wire Mesh Belt Product Portfolios and Specifications
- 13.13.3 Filoform Stainless Steel Wire Mesh Belt Sales, Revenue, Price and Gross Margin (2018-2023)
- viaigiii (2010 2020)
- 13.13.4 Filoform Main Business Overview
- 13.13.5 Filoform Latest Developments
- 13.14 JUNEN
- 13.14.1 JUNEN Company Information



- 13.14.2 JUNEN Stainless Steel Wire Mesh Belt Product Portfolios and Specifications
- 13.14.3 JUNEN Stainless Steel Wire Mesh Belt Sales, Revenue, Price and Gross Margin (2018-2023)
 - 13.14.4 JUNEN Main Business Overview
 - 13.14.5 JUNEN Latest Developments
- 13.15 P & P Technology
 - 13.15.1 P & P Technology Company Information
- 13.15.2 P & P Technology Stainless Steel Wire Mesh Belt Product Portfolios and Specifications
- 13.15.3 P & P Technology Stainless Steel Wire Mesh Belt Sales, Revenue, Price and Gross Margin (2018-2023)
 - 13.15.4 P & P Technology Main Business Overview
 - 13.15.5 P & P Technology Latest Developments
- **13.16 HIGHTOP**
 - 13.16.1 HIGHTOP Company Information
- 13.16.2 HIGHTOP Stainless Steel Wire Mesh Belt Product Portfolios and Specifications
- 13.16.3 HIGHTOP Stainless Steel Wire Mesh Belt Sales, Revenue, Price and Gross Margin (2018-2023)
 - 13.16.4 HIGHTOP Main Business Overview
 - 13.16.5 HIGHTOP Latest Developments
- 13.17 SMI
 - 13.17.1 SMI Company Information
- 13.17.2 SMI Stainless Steel Wire Mesh Belt Product Portfolios and Specifications
- 13.17.3 SMI Stainless Steel Wire Mesh Belt Sales, Revenue, Price and Gross Margin (2018-2023)
 - 13.17.4 SMI Main Business Overview
 - 13.17.5 SMI Latest Developments

14 RESEARCH FINDINGS AND CONCLUSION



List Of Tables

LIST OF TABLES

- Table 1. Stainless Steel Wire Mesh Belt Annual Sales CAGR by Geographic Region (2018, 2022 & 2029) & (\$ millions)
- Table 2. Stainless Steel Wire Mesh Belt Annual Sales CAGR by Country/Region (2018, 2022 & 2029) & (\$ millions)
- Table 3. Major Players of Single Layer
- Table 4. Major Players of Multi-Layer
- Table 5. Global Stainless Steel Wire Mesh Belt Sales by Type (2018-2023) & (Tons)
- Table 6. Global Stainless Steel Wire Mesh Belt Sales Market Share by Type (2018-2023)
- Table 7. Global Stainless Steel Wire Mesh Belt Revenue by Type (2018-2023) & (\$million)
- Table 8. Global Stainless Steel Wire Mesh Belt Revenue Market Share by Type (2018-2023)
- Table 9. Global Stainless Steel Wire Mesh Belt Sale Price by Type (2018-2023) & (US\$/Ton)
- Table 10. Global Stainless Steel Wire Mesh Belt Sales by Application (2018-2023) & (Tons)
- Table 11. Global Stainless Steel Wire Mesh Belt Sales Market Share by Application (2018-2023)
- Table 12. Global Stainless Steel Wire Mesh Belt Revenue by Application (2018-2023)
- Table 13. Global Stainless Steel Wire Mesh Belt Revenue Market Share by Application (2018-2023)
- Table 14. Global Stainless Steel Wire Mesh Belt Sale Price by Application (2018-2023) & (US\$/Ton)
- Table 15. Global Stainless Steel Wire Mesh Belt Sales by Company (2018-2023) & (Tons)
- Table 16. Global Stainless Steel Wire Mesh Belt Sales Market Share by Company (2018-2023)
- Table 17. Global Stainless Steel Wire Mesh Belt Revenue by Company (2018-2023) (\$ Millions)
- Table 18. Global Stainless Steel Wire Mesh Belt Revenue Market Share by Company (2018-2023)
- Table 19. Global Stainless Steel Wire Mesh Belt Sale Price by Company (2018-2023) & (US\$/Ton)
- Table 20. Key Manufacturers Stainless Steel Wire Mesh Belt Producing Area



Distribution and Sales Area

Table 21. Players Stainless Steel Wire Mesh Belt Products Offered

Table 22. Stainless Steel Wire Mesh Belt Concentration Ratio (CR3, CR5 and CR10) & (2018-2023)

Table 23. New Products and Potential Entrants

Table 24. Mergers & Acquisitions, Expansion

Table 25. Global Stainless Steel Wire Mesh Belt Sales by Geographic Region (2018-2023) & (Tons)

Table 26. Global Stainless Steel Wire Mesh Belt Sales Market Share Geographic Region (2018-2023)

Table 27. Global Stainless Steel Wire Mesh Belt Revenue by Geographic Region (2018-2023) & (\$ millions)

Table 28. Global Stainless Steel Wire Mesh Belt Revenue Market Share by Geographic Region (2018-2023)

Table 29. Global Stainless Steel Wire Mesh Belt Sales by Country/Region (2018-2023) & (Tons)

Table 30. Global Stainless Steel Wire Mesh Belt Sales Market Share by Country/Region (2018-2023)

Table 31. Global Stainless Steel Wire Mesh Belt Revenue by Country/Region (2018-2023) & (\$ millions)

Table 32. Global Stainless Steel Wire Mesh Belt Revenue Market Share by Country/Region (2018-2023)

Table 33. Americas Stainless Steel Wire Mesh Belt Sales by Country (2018-2023) & (Tons)

Table 34. Americas Stainless Steel Wire Mesh Belt Sales Market Share by Country (2018-2023)

Table 35. Americas Stainless Steel Wire Mesh Belt Revenue by Country (2018-2023) & (\$ Millions)

Table 36. Americas Stainless Steel Wire Mesh Belt Revenue Market Share by Country (2018-2023)

Table 37. Americas Stainless Steel Wire Mesh Belt Sales by Type (2018-2023) & (Tons)

Table 38. Americas Stainless Steel Wire Mesh Belt Sales by Application (2018-2023) & (Tons)

Table 39. APAC Stainless Steel Wire Mesh Belt Sales by Region (2018-2023) & (Tons)

Table 40. APAC Stainless Steel Wire Mesh Belt Sales Market Share by Region (2018-2023)

Table 41. APAC Stainless Steel Wire Mesh Belt Revenue by Region (2018-2023) & (\$ Millions)



- Table 42. APAC Stainless Steel Wire Mesh Belt Revenue Market Share by Region (2018-2023)
- Table 43. APAC Stainless Steel Wire Mesh Belt Sales by Type (2018-2023) & (Tons)
- Table 44. APAC Stainless Steel Wire Mesh Belt Sales by Application (2018-2023) & (Tons)
- Table 45. Europe Stainless Steel Wire Mesh Belt Sales by Country (2018-2023) & (Tons)
- Table 46. Europe Stainless Steel Wire Mesh Belt Sales Market Share by Country (2018-2023)
- Table 47. Europe Stainless Steel Wire Mesh Belt Revenue by Country (2018-2023) & (\$ Millions)
- Table 48. Europe Stainless Steel Wire Mesh Belt Revenue Market Share by Country (2018-2023)
- Table 49. Europe Stainless Steel Wire Mesh Belt Sales by Type (2018-2023) & (Tons)
- Table 50. Europe Stainless Steel Wire Mesh Belt Sales by Application (2018-2023) & (Tons)
- Table 51. Middle East & Africa Stainless Steel Wire Mesh Belt Sales by Country (2018-2023) & (Tons)
- Table 52. Middle East & Africa Stainless Steel Wire Mesh Belt Sales Market Share by Country (2018-2023)
- Table 53. Middle East & Africa Stainless Steel Wire Mesh Belt Revenue by Country (2018-2023) & (\$ Millions)
- Table 54. Middle East & Africa Stainless Steel Wire Mesh Belt Revenue Market Share by Country (2018-2023)
- Table 55. Middle East & Africa Stainless Steel Wire Mesh Belt Sales by Type (2018-2023) & (Tons)
- Table 56. Middle East & Africa Stainless Steel Wire Mesh Belt Sales by Application (2018-2023) & (Tons)
- Table 57. Key Market Drivers & Growth Opportunities of Stainless Steel Wire Mesh Belt
- Table 58. Key Market Challenges & Risks of Stainless Steel Wire Mesh Belt
- Table 59. Key Industry Trends of Stainless Steel Wire Mesh Belt
- Table 60. Stainless Steel Wire Mesh Belt Raw Material
- Table 61. Key Suppliers of Raw Materials
- Table 62. Stainless Steel Wire Mesh Belt Distributors List
- Table 63. Stainless Steel Wire Mesh Belt Customer List
- Table 64. Global Stainless Steel Wire Mesh Belt Sales Forecast by Region (2024-2029) & (Tons)
- Table 65. Global Stainless Steel Wire Mesh Belt Revenue Forecast by Region (2024-2029) & (\$ millions)



Table 66. Americas Stainless Steel Wire Mesh Belt Sales Forecast by Country (2024-2029) & (Tons)

Table 67. Americas Stainless Steel Wire Mesh Belt Revenue Forecast by Country (2024-2029) & (\$ millions)

Table 68. APAC Stainless Steel Wire Mesh Belt Sales Forecast by Region (2024-2029) & (Tons)

Table 69. APAC Stainless Steel Wire Mesh Belt Revenue Forecast by Region (2024-2029) & (\$ millions)

Table 70. Europe Stainless Steel Wire Mesh Belt Sales Forecast by Country (2024-2029) & (Tons)

Table 71. Europe Stainless Steel Wire Mesh Belt Revenue Forecast by Country (2024-2029) & (\$ millions)

Table 72. Middle East & Africa Stainless Steel Wire Mesh Belt Sales Forecast by Country (2024-2029) & (Tons)

Table 73. Middle East & Africa Stainless Steel Wire Mesh Belt Revenue Forecast by Country (2024-2029) & (\$ millions)

Table 74. Global Stainless Steel Wire Mesh Belt Sales Forecast by Type (2024-2029) & (Tons)

Table 75. Global Stainless Steel Wire Mesh Belt Revenue Forecast by Type (2024-2029) & (\$ Millions)

Table 76. Global Stainless Steel Wire Mesh Belt Sales Forecast by Application (2024-2029) & (Tons)

Table 77. Global Stainless Steel Wire Mesh Belt Revenue Forecast by Application (2024-2029) & (\$ Millions)

Table 78. 3M Basic Information, Stainless Steel Wire Mesh Belt Manufacturing Base, Sales Area and Its Competitors

Table 79. 3M Stainless Steel Wire Mesh Belt Product Portfolios and Specifications

Table 80. 3M Stainless Steel Wire Mesh Belt Sales (Tons), Revenue (\$ Million), Price (US\$/Ton) and Gross Margin (2018-2023)

Table 81. 3M Main Business

Table 82. 3M Latest Developments

Table 83. KITAGAWA Industries Basic Information, Stainless Steel Wire Mesh Belt Manufacturing Base, Sales Area and Its Competitors

Table 84. KITAGAWA Industries Stainless Steel Wire Mesh Belt Product Portfolios and Specifications

Table 85. KITAGAWA Industries Stainless Steel Wire Mesh Belt Sales (Tons), Revenue (\$ Million), Price (US\$/Ton) and Gross Margin (2018-2023)

Table 86. KITAGAWA Industries Main Business

Table 87. KITAGAWA Industries Latest Developments



Table 88. Parker Basic Information, Stainless Steel Wire Mesh Belt Manufacturing Base, Sales Area and Its Competitors

Table 89. Parker Stainless Steel Wire Mesh Belt Product Portfolios and Specifications

Table 90. Parker Stainless Steel Wire Mesh Belt Sales (Tons), Revenue (\$ Million),

Price (US\$/Ton) and Gross Margin (2018-2023)

Table 91. Parker Main Business

Table 92. Parker Latest Developments

Table 93. Davlyn Group Basic Information, Stainless Steel Wire Mesh Belt

Manufacturing Base, Sales Area and Its Competitors

Table 94. Davlyn Group Stainless Steel Wire Mesh Belt Product Portfolios and Specifications

Table 95. Davlyn Group Stainless Steel Wire Mesh Belt Sales (Tons), Revenue (\$ Million), Price (US\$/Ton) and Gross Margin (2018-2023)

Table 96. Davlyn Group Main Business

Table 97. Davlyn Group Latest Developments

Table 98. E-SONG EMC Basic Information, Stainless Steel Wire Mesh Belt

Manufacturing Base, Sales Area and Its Competitors

Table 99. E-SONG EMC Stainless Steel Wire Mesh Belt Product Portfolios and Specifications

Table 100. E-SONG EMC Stainless Steel Wire Mesh Belt Sales (Tons), Revenue (\$ Million), Price (US\$/Ton) and Gross Margin (2018-2023)

Table 101. E-SONG EMC Main Business

Table 102. E-SONG EMC Latest Developments

Table 103. Boegger Basic Information, Stainless Steel Wire Mesh Belt Manufacturing

Base, Sales Area and Its Competitors

Table 104. Boegger Stainless Steel Wire Mesh Belt Product Portfolios and Specifications

Table 105. Boegger Stainless Steel Wire Mesh Belt Sales (Tons), Revenue (\$ Million),

Price (US\$/Ton) and Gross Margin (2018-2023)

Table 106. Boegger Main Business

Table 107. Boegger Latest Developments

Table 108. Mettex Basic Information, Stainless Steel Wire Mesh Belt Manufacturing

Base, Sales Area and Its Competitors

Table 109. Mettex Stainless Steel Wire Mesh Belt Product Portfolios and Specifications

Table 110. Mettex Stainless Steel Wire Mesh Belt Sales (Tons), Revenue (\$ Million),

Price (US\$/Ton) and Gross Margin (2018-2023)

Table 111. Mettex Main Business

Table 112. Mettex Latest Developments

Table 113. MAJR Products Basic Information, Stainless Steel Wire Mesh Belt



Manufacturing Base, Sales Area and Its Competitors

Table 114. MAJR Products Stainless Steel Wire Mesh Belt Product Portfolios and Specifications

Table 115. MAJR Products Stainless Steel Wire Mesh Belt Sales (Tons), Revenue (\$ Million), Price (US\$/Ton) and Gross Margin (2018-2023)

Table 116. MAJR Products Main Business

Table 117. MAJR Products Latest Developments

Table 118. Zippertubing Basic Information, Stainless Steel Wire Mesh Belt

Manufacturing Base, Sales Area and Its Competitors

Table 119. Zippertubing Stainless Steel Wire Mesh Belt Product Portfolios and Specifications

Table 120. Zippertubing Stainless Steel Wire Mesh Belt Sales (Tons), Revenue (\$ Million), Price (US\$/Ton) and Gross Margin (2018-2023)

Table 121. Zippertubing Main Business

Table 122. Zippertubing Latest Developments

Table 123. Al Yamuna Densons Basic Information, Stainless Steel Wire Mesh Belt Manufacturing Base, Sales Area and Its Competitors

Table 124. Al Yamuna Densons Stainless Steel Wire Mesh Belt Product Portfolios and Specifications

Table 125. Al Yamuna Densons Stainless Steel Wire Mesh Belt Sales (Tons), Revenue (\$ Million), Price (US\$/Ton) and Gross Margin (2018-2023)

Table 126. Al Yamuna Densons Main Business

Table 127. Al Yamuna Densons Latest Developments

Table 128. Knitex Basic Information, Stainless Steel Wire Mesh Belt Manufacturing Base, Sales Area and Its Competitors

Table 129. Knitex Stainless Steel Wire Mesh Belt Product Portfolios and Specifications

Table 130. Knitex Stainless Steel Wire Mesh Belt Sales (Tons), Revenue (\$ Million),

Price (US\$/Ton) and Gross Margin (2018-2023)

Table 131. Knitex Main Business

Table 132. Knitex Latest Developments

Table 133. SSD Polymers Basic Information, Stainless Steel Wire Mesh Belt

Manufacturing Base, Sales Area and Its Competitors

Table 134. SSD Polymers Stainless Steel Wire Mesh Belt Product Portfolios and Specifications

Table 135. SSD Polymers Stainless Steel Wire Mesh Belt Sales (Tons), Revenue (\$

Million), Price (US\$/Ton) and Gross Margin (2018-2023)

Table 136. SSD Polymers Main Business

Table 137. SSD Polymers Latest Developments

Table 138. Filoform Basic Information, Stainless Steel Wire Mesh Belt Manufacturing



Base, Sales Area and Its Competitors

Table 139. Filoform Stainless Steel Wire Mesh Belt Product Portfolios and Specifications

Table 140. Filoform Stainless Steel Wire Mesh Belt Sales (Tons), Revenue (\$ Million),

Price (US\$/Ton) and Gross Margin (2018-2023)

Table 141. Filoform Main Business

Table 142. Filoform Latest Developments

Table 143. JUNEN Basic Information, Stainless Steel Wire Mesh Belt Manufacturing

Base, Sales Area and Its Competitors

Table 144. JUNEN Stainless Steel Wire Mesh Belt Product Portfolios and Specifications

Table 145. JUNEN Stainless Steel Wire Mesh Belt Sales (Tons), Revenue (\$ Million),

Price (US\$/Ton) and Gross Margin (2018-2023)

Table 146. JUNEN Main Business

Table 147. JUNEN Latest Developments

Table 148. P & P Technology Basic Information, Stainless Steel Wire Mesh Belt

Manufacturing Base, Sales Area and Its Competitors

Table 149. P & P Technology Stainless Steel Wire Mesh Belt Product Portfolios and Specifications

Table 150. P & P Technology Stainless Steel Wire Mesh Belt Sales (Tons), Revenue (\$

Million), Price (US\$/Ton) and Gross Margin (2018-2023)

Table 151. P & P Technology Main Business

Table 152. P & P Technology Latest Developments

Table 153. HIGHTOP Basic Information, Stainless Steel Wire Mesh Belt Manufacturing

Base, Sales Area and Its Competitors

Table 154. HIGHTOP Stainless Steel Wire Mesh Belt Product Portfolios and

Specifications

Table 155. HIGHTOP Stainless Steel Wire Mesh Belt Sales (Tons), Revenue (\$ Million),

Price (US\$/Ton) and Gross Margin (2018-2023)

Table 156. HIGHTOP Main Business

Table 157. HIGHTOP Latest Developments

Table 158. SMI Basic Information, Stainless Steel Wire Mesh Belt Manufacturing Base,

Sales Area and Its Competitors

Table 159. SMI Stainless Steel Wire Mesh Belt Product Portfolios and Specifications

Table 160. SMI Stainless Steel Wire Mesh Belt Sales (Tons), Revenue (\$ Million), Price

(US\$/Ton) and Gross Margin (2018-2023)

Table 161. SMI Main Business

Table 162. SMI Latest Developments



List Of Figures

LIST OF FIGURES

- Figure 1. Picture of Stainless Steel Wire Mesh Belt
- Figure 2. Stainless Steel Wire Mesh Belt Report Years Considered
- Figure 3. Research Objectives
- Figure 4. Research Methodology
- Figure 5. Research Process and Data Source
- Figure 6. Global Stainless Steel Wire Mesh Belt Sales Growth Rate 2018-2029 (Tons)
- Figure 7. Global Stainless Steel Wire Mesh Belt Revenue Growth Rate 2018-2029 (\$ Millions)
- Figure 8. Stainless Steel Wire Mesh Belt Sales by Region (2018, 2022 & 2029) & (\$ Millions)
- Figure 9. Product Picture of Single Layer
- Figure 10. Product Picture of Multi-Layer
- Figure 11. Global Stainless Steel Wire Mesh Belt Sales Market Share by Type in 2022
- Figure 12. Global Stainless Steel Wire Mesh Belt Revenue Market Share by Type (2018-2023)
- Figure 13. Stainless Steel Wire Mesh Belt Consumed in Power Industry
- Figure 14. Global Stainless Steel Wire Mesh Belt Market: Power Industry (2018-2023) & (Tons)
- Figure 15. Stainless Steel Wire Mesh Belt Consumed in Communications Industry
- Figure 16. Global Stainless Steel Wire Mesh Belt Market: Communications Industry (2018-2023) & (Tons)
- Figure 17. Stainless Steel Wire Mesh Belt Consumed in Others
- Figure 18. Global Stainless Steel Wire Mesh Belt Market: Others (2018-2023) & (Tons)
- Figure 19. Global Stainless Steel Wire Mesh Belt Sales Market Share by Application (2022)
- Figure 20. Global Stainless Steel Wire Mesh Belt Revenue Market Share by Application in 2022
- Figure 21. Stainless Steel Wire Mesh Belt Sales Market by Company in 2022 (Tons)
- Figure 22. Global Stainless Steel Wire Mesh Belt Sales Market Share by Company in 2022
- Figure 23. Stainless Steel Wire Mesh Belt Revenue Market by Company in 2022 (\$ Million)
- Figure 24. Global Stainless Steel Wire Mesh Belt Revenue Market Share by Company in 2022
- Figure 25. Global Stainless Steel Wire Mesh Belt Sales Market Share by Geographic



Region (2018-2023)

Figure 26. Global Stainless Steel Wire Mesh Belt Revenue Market Share by Geographic Region in 2022

Figure 27. Americas Stainless Steel Wire Mesh Belt Sales 2018-2023 (Tons)

Figure 28. Americas Stainless Steel Wire Mesh Belt Revenue 2018-2023 (\$ Millions)

Figure 29. APAC Stainless Steel Wire Mesh Belt Sales 2018-2023 (Tons)

Figure 30. APAC Stainless Steel Wire Mesh Belt Revenue 2018-2023 (\$ Millions)

Figure 31. Europe Stainless Steel Wire Mesh Belt Sales 2018-2023 (Tons)

Figure 32. Europe Stainless Steel Wire Mesh Belt Revenue 2018-2023 (\$ Millions)

Figure 33. Middle East & Africa Stainless Steel Wire Mesh Belt Sales 2018-2023 (Tons)

Figure 34. Middle East & Africa Stainless Steel Wire Mesh Belt Revenue 2018-2023 (\$ Millions)

Figure 35. Americas Stainless Steel Wire Mesh Belt Sales Market Share by Country in 2022

Figure 36. Americas Stainless Steel Wire Mesh Belt Revenue Market Share by Country in 2022

Figure 37. Americas Stainless Steel Wire Mesh Belt Sales Market Share by Type (2018-2023)

Figure 38. Americas Stainless Steel Wire Mesh Belt Sales Market Share by Application (2018-2023)

Figure 39. United States Stainless Steel Wire Mesh Belt Revenue Growth 2018-2023 (\$ Millions)

Figure 40. Canada Stainless Steel Wire Mesh Belt Revenue Growth 2018-2023 (\$ Millions)

Figure 41. Mexico Stainless Steel Wire Mesh Belt Revenue Growth 2018-2023 (\$ Millions)

Figure 42. Brazil Stainless Steel Wire Mesh Belt Revenue Growth 2018-2023 (\$ Millions)

Figure 43. APAC Stainless Steel Wire Mesh Belt Sales Market Share by Region in 2022

Figure 44. APAC Stainless Steel Wire Mesh Belt Revenue Market Share by Regions in 2022

Figure 45. APAC Stainless Steel Wire Mesh Belt Sales Market Share by Type (2018-2023)

Figure 46. APAC Stainless Steel Wire Mesh Belt Sales Market Share by Application (2018-2023)

Figure 47. China Stainless Steel Wire Mesh Belt Revenue Growth 2018-2023 (\$ Millions)

Figure 48. Japan Stainless Steel Wire Mesh Belt Revenue Growth 2018-2023 (\$ Millions)



- Figure 49. South Korea Stainless Steel Wire Mesh Belt Revenue Growth 2018-2023 (\$ Millions)
- Figure 50. Southeast Asia Stainless Steel Wire Mesh Belt Revenue Growth 2018-2023 (\$ Millions)
- Figure 51. India Stainless Steel Wire Mesh Belt Revenue Growth 2018-2023 (\$ Millions)
- Figure 52. Australia Stainless Steel Wire Mesh Belt Revenue Growth 2018-2023 (\$ Millions)
- Figure 53. China Taiwan Stainless Steel Wire Mesh Belt Revenue Growth 2018-2023 (\$ Millions)
- Figure 54. Europe Stainless Steel Wire Mesh Belt Sales Market Share by Country in 2022
- Figure 55. Europe Stainless Steel Wire Mesh Belt Revenue Market Share by Country in 2022
- Figure 56. Europe Stainless Steel Wire Mesh Belt Sales Market Share by Type (2018-2023)
- Figure 57. Europe Stainless Steel Wire Mesh Belt Sales Market Share by Application (2018-2023)
- Figure 58. Germany Stainless Steel Wire Mesh Belt Revenue Growth 2018-2023 (\$ Millions)
- Figure 59. France Stainless Steel Wire Mesh Belt Revenue Growth 2018-2023 (\$ Millions)
- Figure 60. UK Stainless Steel Wire Mesh Belt Revenue Growth 2018-2023 (\$ Millions)
- Figure 61. Italy Stainless Steel Wire Mesh Belt Revenue Growth 2018-2023 (\$ Millions)
- Figure 62. Russia Stainless Steel Wire Mesh Belt Revenue Growth 2018-2023 (\$ Millions)
- Figure 63. Middle East & Africa Stainless Steel Wire Mesh Belt Sales Market Share by Country in 2022
- Figure 64. Middle East & Africa Stainless Steel Wire Mesh Belt Revenue Market Share by Country in 2022
- Figure 65. Middle East & Africa Stainless Steel Wire Mesh Belt Sales Market Share by Type (2018-2023)
- Figure 66. Middle East & Africa Stainless Steel Wire Mesh Belt Sales Market Share by Application (2018-2023)
- Figure 67. Egypt Stainless Steel Wire Mesh Belt Revenue Growth 2018-2023 (\$ Millions)
- Figure 68. South Africa Stainless Steel Wire Mesh Belt Revenue Growth 2018-2023 (\$ Millions)
- Figure 69. Israel Stainless Steel Wire Mesh Belt Revenue Growth 2018-2023 (\$ Millions)



- Figure 70. Turkey Stainless Steel Wire Mesh Belt Revenue Growth 2018-2023 (\$ Millions)
- Figure 71. GCC Country Stainless Steel Wire Mesh Belt Revenue Growth 2018-2023 (\$ Millions)
- Figure 72. Manufacturing Cost Structure Analysis of Stainless Steel Wire Mesh Belt in 2022
- Figure 73. Manufacturing Process Analysis of Stainless Steel Wire Mesh Belt
- Figure 74. Industry Chain Structure of Stainless Steel Wire Mesh Belt
- Figure 75. Channels of Distribution
- Figure 76. Global Stainless Steel Wire Mesh Belt Sales Market Forecast by Region (2024-2029)
- Figure 77. Global Stainless Steel Wire Mesh Belt Revenue Market Share Forecast by Region (2024-2029)
- Figure 78. Global Stainless Steel Wire Mesh Belt Sales Market Share Forecast by Type (2024-2029)
- Figure 79. Global Stainless Steel Wire Mesh Belt Revenue Market Share Forecast by Type (2024-2029)
- Figure 80. Global Stainless Steel Wire Mesh Belt Sales Market Share Forecast by Application (2024-2029)
- Figure 81. Global Stainless Steel Wire Mesh Belt Revenue Market Share Forecast by Application (2024-2029)



I would like to order

Product name: Global Stainless Steel Wire Mesh Belt Market Growth 2023-2029

Product link: https://marketpublishers.com/r/G02AF5ACCF51EN.html

Price: US\$ 3,660.00 (Single User License / Electronic Delivery)

If you want to order Corporate License or Hard Copy, please, contact our Customer

Service:

info@marketpublishers.com

Payment

To pay by Credit Card (Visa, MasterCard, American Express, PayPal), please, click button on product page https://marketpublishers.com/r/G02AF5ACCF51EN.html

To pay by Wire Transfer, please, fill in your contact details in the form below:

First name:	
Last name:	
Email:	
Company:	
Address:	
City:	
Zip code:	
Country:	
Tel:	
Fax:	
Your message:	
	**All fields are required
	Custumer signature

Please, note that by ordering from marketpublishers.com you are agreeing to our Terms & Conditions at https://marketpublishers.com/docs/terms.html

To place an order via fax simply print this form, fill in the information below and fax the completed form to +44 20 7900 3970