

Global Stainless Steel Sanitary Servo Motor Market Growth 2023-2029

https://marketpublishers.com/r/GF871A17F134EN.html

Date: April 2023

Pages: 101

Price: US\$ 3,660.00 (Single User License)

ID: GF871A17F134EN

Abstracts

The report requires updating with new data and is sent in 48 hours after order is placed.

The global Stainless Steel Sanitary Servo Motor market size is projected to grow from US\$ million in 2022 to US\$ million in 2029; it is expected to grow at a CAGR of % from 2023 to 2029.

United States market for Stainless Steel Sanitary Servo Motor is estimated to increase from US\$ million in 2022 to US\$ million by 2029, at a CAGR of % from 2023 through 2029.

China market for Stainless Steel Sanitary Servo Motor is estimated to increase from US\$ million in 2022 to US\$ million by 2029, at a CAGR of % from 2023 through 2029.

Europe market for Stainless Steel Sanitary Servo Motor is estimated to increase from US\$ million in 2022 to US\$ million by 2029, at a CAGR of % from 2023 through 2029.

Global key Stainless Steel Sanitary Servo Motor players cover Beckhoff, Galil Motion Control, ABB, Kollmorgen, Georgii Kobold, Wittenstein, Parker, Hangzhou Zhenzheng Robot Technology and Rockwell, etc. In terms of revenue, the global two largest companies occupied for a share nearly % in 2022.

Stainless steel sanitary servo motor refers to a type of servo motor that is specifically designed for use in applications requiring high levels of hygiene and cleanliness, such as in the food and beverage industry, pharmaceutical industry, and other similar industries. These motors are made from high-quality stainless steel materials that are resistant to corrosion, rust, and other forms of degradation that can occur in harsh



environments. They are also designed to be easy to clean and maintain, with smooth surfaces and minimal crevices or joints where bacteria and other contaminants can accumulate.

LPI (LP Information)' newest research report, the "Stainless Steel Sanitary Servo Motor Industry Forecast" looks at past sales and reviews total world Stainless Steel Sanitary Servo Motor sales in 2022, providing a comprehensive analysis by region and market sector of projected Stainless Steel Sanitary Servo Motor sales for 2023 through 2029. With Stainless Steel Sanitary Servo Motor sales broken down by region, market sector and sub-sector, this report provides a detailed analysis in US\$ millions of the world Stainless Steel Sanitary Servo Motor industry.

This Insight Report provides a comprehensive analysis of the global Stainless Steel Sanitary Servo Motor landscape and highlights key trends related to product segmentation, company formation, revenue, and market share, latest development, and M&A activity. This report also analyzes the strategies of leading global companies with a focus on Stainless Steel Sanitary Servo Motor portfolios and capabilities, market entry strategies, market positions, and geographic footprints, to better understand these firms' unique position in an accelerating global Stainless Steel Sanitary Servo Motor market.

This Insight Report evaluates the key market trends, drivers, and affecting factors shaping the global outlook for Stainless Steel Sanitary Servo Motor and breaks down the forecast by type, by application, geography, and market size to highlight emerging pockets of opportunity. With a transparent methodology based on hundreds of bottom-up qualitative and quantitative market inputs, this study forecast offers a highly nuanced view of the current state and future trajectory in the global Stainless Steel Sanitary Servo Motor.

This report presents a comprehensive overview, market shares, and growth opportunities of Stainless Steel Sanitary Servo Motor market by product type, application, key manufacturers and key regions and countries.

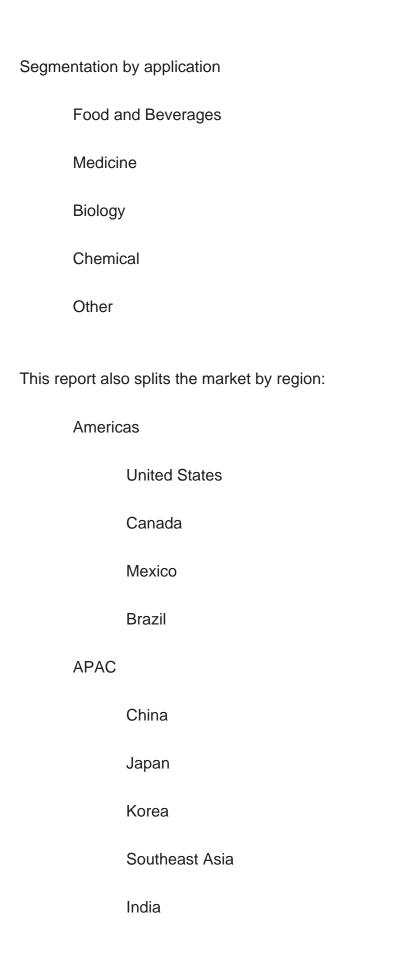
Market Segmentation:

Segmentation by type

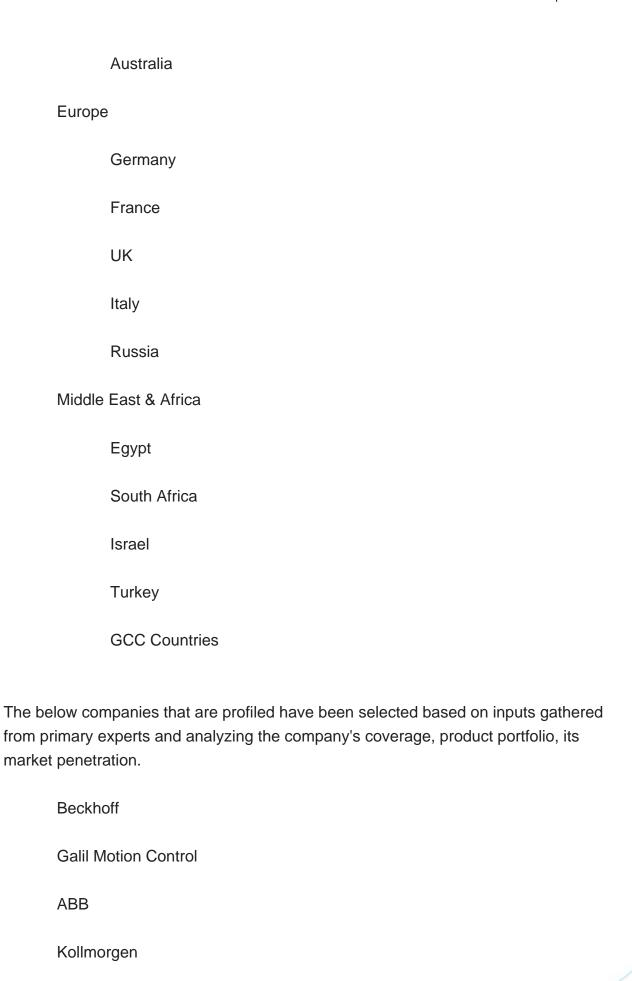
Flange Mounting Structure Type

Front Mounting Structure Type

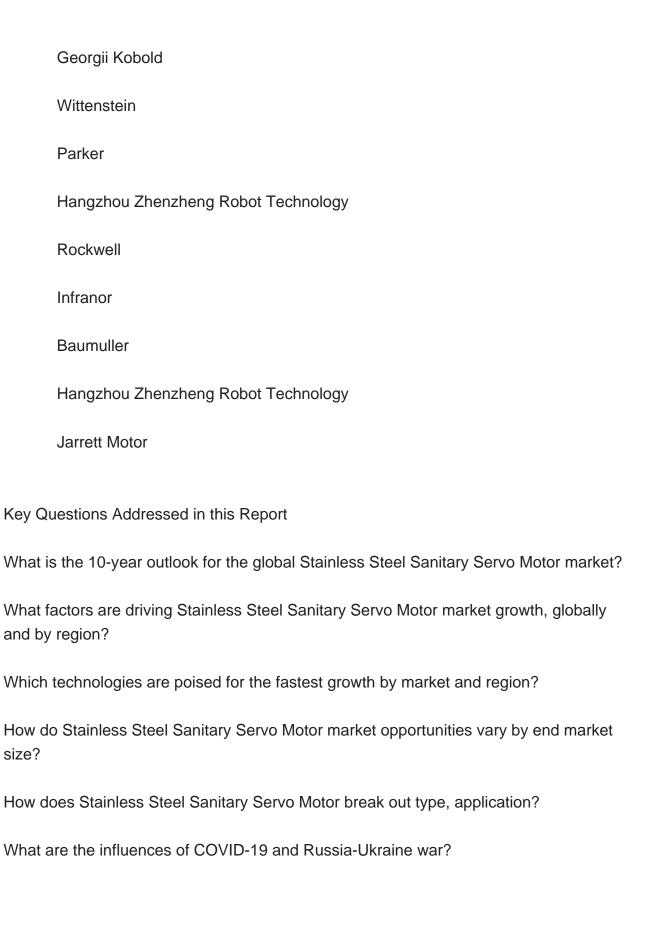














Contents

1 SCOPE OF THE REPORT

- 1.1 Market Introduction
- 1.2 Years Considered
- 1.3 Research Objectives
- 1.4 Market Research Methodology
- 1.5 Research Process and Data Source
- 1.6 Economic Indicators
- 1.7 Currency Considered
- 1.8 Market Estimation Caveats

2 EXECUTIVE SUMMARY

- 2.1 World Market Overview
 - 2.1.1 Global Stainless Steel Sanitary Servo Motor Annual Sales 2018-2029
- 2.1.2 World Current & Future Analysis for Stainless Steel Sanitary Servo Motor by Geographic Region, 2018, 2022 & 2029
- 2.1.3 World Current & Future Analysis for Stainless Steel Sanitary Servo Motor by Country/Region, 2018, 2022 & 2029
- 2.2 Stainless Steel Sanitary Servo Motor Segment by Type
 - 2.2.1 Flange Mounting Structure Type
 - 2.2.2 Front Mounting Structure Type
- 2.3 Stainless Steel Sanitary Servo Motor Sales by Type
- 2.3.1 Global Stainless Steel Sanitary Servo Motor Sales Market Share by Type (2018-2023)
- 2.3.2 Global Stainless Steel Sanitary Servo Motor Revenue and Market Share by Type (2018-2023)
- 2.3.3 Global Stainless Steel Sanitary Servo Motor Sale Price by Type (2018-2023)
- 2.4 Stainless Steel Sanitary Servo Motor Segment by Application
 - 2.4.1 Food and Beverages
 - 2.4.2 Medicine
 - 2.4.3 Biology
 - 2.4.4 Chemical
 - 2.4.5 Other
- 2.5 Stainless Steel Sanitary Servo Motor Sales by Application
- 2.5.1 Global Stainless Steel Sanitary Servo Motor Sale Market Share by Application (2018-2023)



- 2.5.2 Global Stainless Steel Sanitary Servo Motor Revenue and Market Share by Application (2018-2023)
- 2.5.3 Global Stainless Steel Sanitary Servo Motor Sale Price by Application (2018-2023)

3 GLOBAL STAINLESS STEEL SANITARY SERVO MOTOR BY COMPANY

- 3.1 Global Stainless Steel Sanitary Servo Motor Breakdown Data by Company
- 3.1.1 Global Stainless Steel Sanitary Servo Motor Annual Sales by Company (2018-2023)
- 3.1.2 Global Stainless Steel Sanitary Servo Motor Sales Market Share by Company (2018-2023)
- 3.2 Global Stainless Steel Sanitary Servo Motor Annual Revenue by Company (2018-2023)
 - 3.2.1 Global Stainless Steel Sanitary Servo Motor Revenue by Company (2018-2023)
- 3.2.2 Global Stainless Steel Sanitary Servo Motor Revenue Market Share by Company (2018-2023)
- 3.3 Global Stainless Steel Sanitary Servo Motor Sale Price by Company
- 3.4 Key Manufacturers Stainless Steel Sanitary Servo Motor Producing Area Distribution, Sales Area, Product Type
- 3.4.1 Key Manufacturers Stainless Steel Sanitary Servo Motor Product Location Distribution
- 3.4.2 Players Stainless Steel Sanitary Servo Motor Products Offered
- 3.5 Market Concentration Rate Analysis
 - 3.5.1 Competition Landscape Analysis
 - 3.5.2 Concentration Ratio (CR3, CR5 and CR10) & (2018-2023)
- 3.6 New Products and Potential Entrants
- 3.7 Mergers & Acquisitions, Expansion

4 WORLD HISTORIC REVIEW FOR STAINLESS STEEL SANITARY SERVO MOTOR BY GEOGRAPHIC REGION

- 4.1 World Historic Stainless Steel Sanitary Servo Motor Market Size by Geographic Region (2018-2023)
- 4.1.1 Global Stainless Steel Sanitary Servo Motor Annual Sales by Geographic Region (2018-2023)
- 4.1.2 Global Stainless Steel Sanitary Servo Motor Annual Revenue by Geographic Region (2018-2023)
- 4.2 World Historic Stainless Steel Sanitary Servo Motor Market Size by Country/Region



(2018-2023)

- 4.2.1 Global Stainless Steel Sanitary Servo Motor Annual Sales by Country/Region (2018-2023)
- 4.2.2 Global Stainless Steel Sanitary Servo Motor Annual Revenue by Country/Region (2018-2023)
- 4.3 Americas Stainless Steel Sanitary Servo Motor Sales Growth
- 4.4 APAC Stainless Steel Sanitary Servo Motor Sales Growth
- 4.5 Europe Stainless Steel Sanitary Servo Motor Sales Growth
- 4.6 Middle East & Africa Stainless Steel Sanitary Servo Motor Sales Growth

5 AMERICAS

- 5.1 Americas Stainless Steel Sanitary Servo Motor Sales by Country
- 5.1.1 Americas Stainless Steel Sanitary Servo Motor Sales by Country (2018-2023)
- 5.1.2 Americas Stainless Steel Sanitary Servo Motor Revenue by Country (2018-2023)
- 5.2 Americas Stainless Steel Sanitary Servo Motor Sales by Type
- 5.3 Americas Stainless Steel Sanitary Servo Motor Sales by Application
- 5.4 United States
- 5.5 Canada
- 5.6 Mexico
- 5.7 Brazil

6 APAC

- 6.1 APAC Stainless Steel Sanitary Servo Motor Sales by Region
 - 6.1.1 APAC Stainless Steel Sanitary Servo Motor Sales by Region (2018-2023)
 - 6.1.2 APAC Stainless Steel Sanitary Servo Motor Revenue by Region (2018-2023)
- 6.2 APAC Stainless Steel Sanitary Servo Motor Sales by Type
- 6.3 APAC Stainless Steel Sanitary Servo Motor Sales by Application
- 6.4 China
- 6.5 Japan
- 6.6 South Korea
- 6.7 Southeast Asia
- 6.8 India
- 6.9 Australia
- 6.10 China Taiwan

7 EUROPE



- 7.1 Europe Stainless Steel Sanitary Servo Motor by Country
 - 7.1.1 Europe Stainless Steel Sanitary Servo Motor Sales by Country (2018-2023)
- 7.1.2 Europe Stainless Steel Sanitary Servo Motor Revenue by Country (2018-2023)
- 7.2 Europe Stainless Steel Sanitary Servo Motor Sales by Type
- 7.3 Europe Stainless Steel Sanitary Servo Motor Sales by Application
- 7.4 Germany
- 7.5 France
- 7.6 UK
- 7.7 Italy
- 7.8 Russia

8 MIDDLE EAST & AFRICA

- 8.1 Middle East & Africa Stainless Steel Sanitary Servo Motor by Country
- 8.1.1 Middle East & Africa Stainless Steel Sanitary Servo Motor Sales by Country (2018-2023)
- 8.1.2 Middle East & Africa Stainless Steel Sanitary Servo Motor Revenue by Country (2018-2023)
- 8.2 Middle East & Africa Stainless Steel Sanitary Servo Motor Sales by Type
- 8.3 Middle East & Africa Stainless Steel Sanitary Servo Motor Sales by Application
- 8.4 Egypt
- 8.5 South Africa
- 8.6 Israel
- 8.7 Turkey
- 8.8 GCC Countries

9 MARKET DRIVERS, CHALLENGES AND TRENDS

- 9.1 Market Drivers & Growth Opportunities
- 9.2 Market Challenges & Risks
- 9.3 Industry Trends

10 MANUFACTURING COST STRUCTURE ANALYSIS

- 10.1 Raw Material and Suppliers
- 10.2 Manufacturing Cost Structure Analysis of Stainless Steel Sanitary Servo Motor
- 10.3 Manufacturing Process Analysis of Stainless Steel Sanitary Servo Motor
- 10.4 Industry Chain Structure of Stainless Steel Sanitary Servo Motor



11 MARKETING, DISTRIBUTORS AND CUSTOMER

- 11.1 Sales Channel
 - 11.1.1 Direct Channels
 - 11.1.2 Indirect Channels
- 11.2 Stainless Steel Sanitary Servo Motor Distributors
- 11.3 Stainless Steel Sanitary Servo Motor Customer

12 WORLD FORECAST REVIEW FOR STAINLESS STEEL SANITARY SERVO MOTOR BY GEOGRAPHIC REGION

- 12.1 Global Stainless Steel Sanitary Servo Motor Market Size Forecast by Region
 - 12.1.1 Global Stainless Steel Sanitary Servo Motor Forecast by Region (2024-2029)
- 12.1.2 Global Stainless Steel Sanitary Servo Motor Annual Revenue Forecast by Region (2024-2029)
- 12.2 Americas Forecast by Country
- 12.3 APAC Forecast by Region
- 12.4 Europe Forecast by Country
- 12.5 Middle East & Africa Forecast by Country
- 12.6 Global Stainless Steel Sanitary Servo Motor Forecast by Type
- 12.7 Global Stainless Steel Sanitary Servo Motor Forecast by Application

13 KEY PLAYERS ANALYSIS

- 13.1 Beckhoff
 - 13.1.1 Beckhoff Company Information
- 13.1.2 Beckhoff Stainless Steel Sanitary Servo Motor Product Portfolios and Specifications
- 13.1.3 Beckhoff Stainless Steel Sanitary Servo Motor Sales, Revenue, Price and Gross Margin (2018-2023)
 - 13.1.4 Beckhoff Main Business Overview
 - 13.1.5 Beckhoff Latest Developments
- 13.2 Galil Motion Control
 - 13.2.1 Galil Motion Control Company Information
- 13.2.2 Galil Motion Control Stainless Steel Sanitary Servo Motor Product Portfolios and Specifications
- 13.2.3 Galil Motion Control Stainless Steel Sanitary Servo Motor Sales, Revenue, Price and Gross Margin (2018-2023)
 - 13.2.4 Galil Motion Control Main Business Overview



- 13.2.5 Galil Motion Control Latest Developments
- 13.3 ABB
- 13.3.1 ABB Company Information
- 13.3.2 ABB Stainless Steel Sanitary Servo Motor Product Portfolios and Specifications
- 13.3.3 ABB Stainless Steel Sanitary Servo Motor Sales, Revenue, Price and Gross Margin (2018-2023)
 - 13.3.4 ABB Main Business Overview
 - 13.3.5 ABB Latest Developments
- 13.4 Kollmorgen
 - 13.4.1 Kollmorgen Company Information
- 13.4.2 Kollmorgen Stainless Steel Sanitary Servo Motor Product Portfolios and Specifications
- 13.4.3 Kollmorgen Stainless Steel Sanitary Servo Motor Sales, Revenue, Price and Gross Margin (2018-2023)
 - 13.4.4 Kollmorgen Main Business Overview
 - 13.4.5 Kollmorgen Latest Developments
- 13.5 Georgii Kobold
 - 13.5.1 Georgii Kobold Company Information
- 13.5.2 Georgii Kobold Stainless Steel Sanitary Servo Motor Product Portfolios and Specifications
- 13.5.3 Georgii Kobold Stainless Steel Sanitary Servo Motor Sales, Revenue, Price and Gross Margin (2018-2023)
 - 13.5.4 Georgii Kobold Main Business Overview
 - 13.5.5 Georgii Kobold Latest Developments
- 13.6 Wittenstein
 - 13.6.1 Wittenstein Company Information
- 13.6.2 Wittenstein Stainless Steel Sanitary Servo Motor Product Portfolios and Specifications
- 13.6.3 Wittenstein Stainless Steel Sanitary Servo Motor Sales, Revenue, Price and Gross Margin (2018-2023)
 - 13.6.4 Wittenstein Main Business Overview
 - 13.6.5 Wittenstein Latest Developments
- 13.7 Parker
 - 13.7.1 Parker Company Information
 - 13.7.2 Parker Stainless Steel Sanitary Servo Motor Product Portfolios and
- **Specifications**
- 13.7.3 Parker Stainless Steel Sanitary Servo Motor Sales, Revenue, Price and Gross Margin (2018-2023)
 - 13.7.4 Parker Main Business Overview



- 13.7.5 Parker Latest Developments
- 13.8 Hangzhou Zhenzheng Robot Technology
 - 13.8.1 Hangzhou Zhenzheng Robot Technology Company Information
- 13.8.2 Hangzhou Zhenzheng Robot Technology Stainless Steel Sanitary Servo Motor Product Portfolios and Specifications
- 13.8.3 Hangzhou Zhenzheng Robot Technology Stainless Steel Sanitary Servo Motor Sales, Revenue, Price and Gross Margin (2018-2023)
 - 13.8.4 Hangzhou Zhenzheng Robot Technology Main Business Overview
 - 13.8.5 Hangzhou Zhenzheng Robot Technology Latest Developments
- 13.9 Rockwell
 - 13.9.1 Rockwell Company Information
- 13.9.2 Rockwell Stainless Steel Sanitary Servo Motor Product Portfolios and Specifications
- 13.9.3 Rockwell Stainless Steel Sanitary Servo Motor Sales, Revenue, Price and Gross Margin (2018-2023)
 - 13.9.4 Rockwell Main Business Overview
 - 13.9.5 Rockwell Latest Developments
- 13.10 Infranor
 - 13.10.1 Infranor Company Information
- 13.10.2 Infranor Stainless Steel Sanitary Servo Motor Product Portfolios and Specifications
- 13.10.3 Infranor Stainless Steel Sanitary Servo Motor Sales, Revenue, Price and Gross Margin (2018-2023)
 - 13.10.4 Infranor Main Business Overview
 - 13.10.5 Infranor Latest Developments
- 13.11 Baumuller
 - 13.11.1 Baumuller Company Information
- 13.11.2 Baumuller Stainless Steel Sanitary Servo Motor Product Portfolios and Specifications
- 13.11.3 Baumuller Stainless Steel Sanitary Servo Motor Sales, Revenue, Price and Gross Margin (2018-2023)
 - 13.11.4 Baumuller Main Business Overview
 - 13.11.5 Baumuller Latest Developments
- 13.12 Hangzhou Zhenzheng Robot Technology
 - 13.12.1 Hangzhou Zhenzheng Robot Technology Company Information
- 13.12.2 Hangzhou Zhenzheng Robot Technology Stainless Steel Sanitary Servo Motor Product Portfolios and Specifications
- 13.12.3 Hangzhou Zhenzheng Robot Technology Stainless Steel Sanitary Servo Motor Sales, Revenue, Price and Gross Margin (2018-2023)



- 13.12.4 Hangzhou Zhenzheng Robot Technology Main Business Overview
- 13.12.5 Hangzhou Zhenzheng Robot Technology Latest Developments
- 13.13 Jarrett Motor
 - 13.13.1 Jarrett Motor Company Information
- 13.13.2 Jarrett Motor Stainless Steel Sanitary Servo Motor Product Portfolios and Specifications
- 13.13.3 Jarrett Motor Stainless Steel Sanitary Servo Motor Sales, Revenue, Price and Gross Margin (2018-2023)
 - 13.13.4 Jarrett Motor Main Business Overview
 - 13.13.5 Jarrett Motor Latest Developments

14 RESEARCH FINDINGS AND CONCLUSION



List Of Tables

LIST OF TABLES

Table 1. Stainless Steel Sanitary Servo Motor Annual Sales CAGR by Geographic Region (2018, 2022 & 2029) & (\$ millions)

Table 2. Stainless Steel Sanitary Servo Motor Annual Sales CAGR by Country/Region (2018, 2022 & 2029) & (\$ millions)

Table 3. Major Players of Flange Mounting Structure Type

Table 4. Major Players of Front Mounting Structure Type

Table 5. Global Stainless Steel Sanitary Servo Motor Sales by Type (2018-2023) & (K Units)

Table 6. Global Stainless Steel Sanitary Servo Motor Sales Market Share by Type (2018-2023)

Table 7. Global Stainless Steel Sanitary Servo Motor Revenue by Type (2018-2023) & (\$ million)

Table 8. Global Stainless Steel Sanitary Servo Motor Revenue Market Share by Type (2018-2023)

Table 9. Global Stainless Steel Sanitary Servo Motor Sale Price by Type (2018-2023) & (US\$/Unit)

Table 10. Global Stainless Steel Sanitary Servo Motor Sales by Application (2018-2023) & (K Units)

Table 11. Global Stainless Steel Sanitary Servo Motor Sales Market Share by Application (2018-2023)

Table 12. Global Stainless Steel Sanitary Servo Motor Revenue by Application (2018-2023)

Table 13. Global Stainless Steel Sanitary Servo Motor Revenue Market Share by Application (2018-2023)

Table 14. Global Stainless Steel Sanitary Servo Motor Sale Price by Application (2018-2023) & (US\$/Unit)

Table 15. Global Stainless Steel Sanitary Servo Motor Sales by Company (2018-2023) & (K Units)

Table 16. Global Stainless Steel Sanitary Servo Motor Sales Market Share by Company (2018-2023)

Table 17. Global Stainless Steel Sanitary Servo Motor Revenue by Company (2018-2023) (\$ Millions)

Table 18. Global Stainless Steel Sanitary Servo Motor Revenue Market Share by Company (2018-2023)

Table 19. Global Stainless Steel Sanitary Servo Motor Sale Price by Company



(2018-2023) & (US\$/Unit)

Table 20. Key Manufacturers Stainless Steel Sanitary Servo Motor Producing Area Distribution and Sales Area

Table 21. Players Stainless Steel Sanitary Servo Motor Products Offered

Table 22. Stainless Steel Sanitary Servo Motor Concentration Ratio (CR3, CR5 and CR10) & (2018-2023)

Table 23. New Products and Potential Entrants

Table 24. Mergers & Acquisitions, Expansion

Table 25. Global Stainless Steel Sanitary Servo Motor Sales by Geographic Region (2018-2023) & (K Units)

Table 26. Global Stainless Steel Sanitary Servo Motor Sales Market Share Geographic Region (2018-2023)

Table 27. Global Stainless Steel Sanitary Servo Motor Revenue by Geographic Region (2018-2023) & (\$ millions)

Table 28. Global Stainless Steel Sanitary Servo Motor Revenue Market Share by Geographic Region (2018-2023)

Table 29. Global Stainless Steel Sanitary Servo Motor Sales by Country/Region (2018-2023) & (K Units)

Table 30. Global Stainless Steel Sanitary Servo Motor Sales Market Share by Country/Region (2018-2023)

Table 31. Global Stainless Steel Sanitary Servo Motor Revenue by Country/Region (2018-2023) & (\$ millions)

Table 32. Global Stainless Steel Sanitary Servo Motor Revenue Market Share by Country/Region (2018-2023)

Table 33. Americas Stainless Steel Sanitary Servo Motor Sales by Country (2018-2023) & (K Units)

Table 34. Americas Stainless Steel Sanitary Servo Motor Sales Market Share by Country (2018-2023)

Table 35. Americas Stainless Steel Sanitary Servo Motor Revenue by Country (2018-2023) & (\$ Millions)

Table 36. Americas Stainless Steel Sanitary Servo Motor Revenue Market Share by Country (2018-2023)

Table 37. Americas Stainless Steel Sanitary Servo Motor Sales by Type (2018-2023) & (K Units)

Table 38. Americas Stainless Steel Sanitary Servo Motor Sales by Application (2018-2023) & (K Units)

Table 39. APAC Stainless Steel Sanitary Servo Motor Sales by Region (2018-2023) & (K Units)

Table 40. APAC Stainless Steel Sanitary Servo Motor Sales Market Share by Region



(2018-2023)

Table 41. APAC Stainless Steel Sanitary Servo Motor Revenue by Region (2018-2023) & (\$ Millions)

Table 42. APAC Stainless Steel Sanitary Servo Motor Revenue Market Share by Region (2018-2023)

Table 43. APAC Stainless Steel Sanitary Servo Motor Sales by Type (2018-2023) & (K Units)

Table 44. APAC Stainless Steel Sanitary Servo Motor Sales by Application (2018-2023) & (K Units)

Table 45. Europe Stainless Steel Sanitary Servo Motor Sales by Country (2018-2023) & (K Units)

Table 46. Europe Stainless Steel Sanitary Servo Motor Sales Market Share by Country (2018-2023)

Table 47. Europe Stainless Steel Sanitary Servo Motor Revenue by Country (2018-2023) & (\$ Millions)

Table 48. Europe Stainless Steel Sanitary Servo Motor Revenue Market Share by Country (2018-2023)

Table 49. Europe Stainless Steel Sanitary Servo Motor Sales by Type (2018-2023) & (K Units)

Table 50. Europe Stainless Steel Sanitary Servo Motor Sales by Application (2018-2023) & (K Units)

Table 51. Middle East & Africa Stainless Steel Sanitary Servo Motor Sales by Country (2018-2023) & (K Units)

Table 52. Middle East & Africa Stainless Steel Sanitary Servo Motor Sales Market Share by Country (2018-2023)

Table 53. Middle East & Africa Stainless Steel Sanitary Servo Motor Revenue by Country (2018-2023) & (\$ Millions)

Table 54. Middle East & Africa Stainless Steel Sanitary Servo Motor Revenue Market Share by Country (2018-2023)

Table 55. Middle East & Africa Stainless Steel Sanitary Servo Motor Sales by Type (2018-2023) & (K Units)

Table 56. Middle East & Africa Stainless Steel Sanitary Servo Motor Sales by Application (2018-2023) & (K Units)

Table 57. Key Market Drivers & Growth Opportunities of Stainless Steel Sanitary Servo Motor

Table 58. Key Market Challenges & Risks of Stainless Steel Sanitary Servo Motor

Table 59. Key Industry Trends of Stainless Steel Sanitary Servo Motor

Table 60. Stainless Steel Sanitary Servo Motor Raw Material

Table 61. Key Suppliers of Raw Materials



- Table 62. Stainless Steel Sanitary Servo Motor Distributors List
- Table 63. Stainless Steel Sanitary Servo Motor Customer List
- Table 64. Global Stainless Steel Sanitary Servo Motor Sales Forecast by Region (2024-2029) & (K Units)
- Table 65. Global Stainless Steel Sanitary Servo Motor Revenue Forecast by Region (2024-2029) & (\$ millions)
- Table 66. Americas Stainless Steel Sanitary Servo Motor Sales Forecast by Country (2024-2029) & (K Units)
- Table 67. Americas Stainless Steel Sanitary Servo Motor Revenue Forecast by Country (2024-2029) & (\$ millions)
- Table 68. APAC Stainless Steel Sanitary Servo Motor Sales Forecast by Region (2024-2029) & (K Units)
- Table 69. APAC Stainless Steel Sanitary Servo Motor Revenue Forecast by Region (2024-2029) & (\$ millions)
- Table 70. Europe Stainless Steel Sanitary Servo Motor Sales Forecast by Country (2024-2029) & (K Units)
- Table 71. Europe Stainless Steel Sanitary Servo Motor Revenue Forecast by Country (2024-2029) & (\$ millions)
- Table 72. Middle East & Africa Stainless Steel Sanitary Servo Motor Sales Forecast by Country (2024-2029) & (K Units)
- Table 73. Middle East & Africa Stainless Steel Sanitary Servo Motor Revenue Forecast by Country (2024-2029) & (\$ millions)
- Table 74. Global Stainless Steel Sanitary Servo Motor Sales Forecast by Type (2024-2029) & (K Units)
- Table 75. Global Stainless Steel Sanitary Servo Motor Revenue Forecast by Type (2024-2029) & (\$ Millions)
- Table 76. Global Stainless Steel Sanitary Servo Motor Sales Forecast by Application (2024-2029) & (K Units)
- Table 77. Global Stainless Steel Sanitary Servo Motor Revenue Forecast by Application (2024-2029) & (\$ Millions)
- Table 78. Beckhoff Basic Information, Stainless Steel Sanitary Servo Motor Manufacturing Base, Sales Area and Its Competitors
- Table 79. Beckhoff Stainless Steel Sanitary Servo Motor Product Portfolios and Specifications
- Table 80. Beckhoff Stainless Steel Sanitary Servo Motor Sales (K Units), Revenue (\$ Million), Price (US\$/Unit) and Gross Margin (2018-2023)
- Table 81. Beckhoff Main Business
- Table 82. Beckhoff Latest Developments
- Table 83. Galil Motion Control Basic Information, Stainless Steel Sanitary Servo Motor



Manufacturing Base, Sales Area and Its Competitors

Table 84. Galil Motion Control Stainless Steel Sanitary Servo Motor Product Portfolios and Specifications

Table 85. Galil Motion Control Stainless Steel Sanitary Servo Motor Sales (K Units),

Revenue (\$ Million), Price (US\$/Unit) and Gross Margin (2018-2023)

Table 86. Galil Motion Control Main Business

Table 87. Galil Motion Control Latest Developments

Table 88. ABB Basic Information, Stainless Steel Sanitary Servo Motor Manufacturing

Base, Sales Area and Its Competitors

Table 89. ABB Stainless Steel Sanitary Servo Motor Product Portfolios and Specifications

Table 90. ABB Stainless Steel Sanitary Servo Motor Sales (K Units), Revenue (\$

Million), Price (US\$/Unit) and Gross Margin (2018-2023)

Table 91. ABB Main Business

Table 92. ABB Latest Developments

Table 93. Kollmorgen Basic Information, Stainless Steel Sanitary Servo Motor

Manufacturing Base, Sales Area and Its Competitors

Table 94. Kollmorgen Stainless Steel Sanitary Servo Motor Product Portfolios and Specifications

Table 95. Kollmorgen Stainless Steel Sanitary Servo Motor Sales (K Units), Revenue (\$ Million), Price (US\$/Unit) and Gross Margin (2018-2023)

Table 96. Kollmorgen Main Business

Table 97. Kollmorgen Latest Developments

Table 98. Georgii Kobold Basic Information, Stainless Steel Sanitary Servo Motor

Manufacturing Base, Sales Area and Its Competitors

Table 99. Georgii Kobold Stainless Steel Sanitary Servo Motor Product Portfolios and Specifications

Table 100. Georgii Kobold Stainless Steel Sanitary Servo Motor Sales (K Units),

Revenue (\$ Million), Price (US\$/Unit) and Gross Margin (2018-2023)

Table 101. Georgii Kobold Main Business

Table 102. Georgii Kobold Latest Developments

Table 103. Wittenstein Basic Information, Stainless Steel Sanitary Servo Motor

Manufacturing Base, Sales Area and Its Competitors

Table 104. Wittenstein Stainless Steel Sanitary Servo Motor Product Portfolios and Specifications

Table 105. Wittenstein Stainless Steel Sanitary Servo Motor Sales (K Units), Revenue

(\$ Million), Price (US\$/Unit) and Gross Margin (2018-2023)

Table 106. Wittenstein Main Business

Table 107. Wittenstein Latest Developments



Table 108. Parker Basic Information, Stainless Steel Sanitary Servo Motor Manufacturing Base, Sales Area and Its Competitors

Table 109. Parker Stainless Steel Sanitary Servo Motor Product Portfolios and Specifications

Table 110. Parker Stainless Steel Sanitary Servo Motor Sales (K Units), Revenue (\$ Million), Price (US\$/Unit) and Gross Margin (2018-2023)

Table 111. Parker Main Business

Table 112. Parker Latest Developments

Table 113. Hangzhou Zhenzheng Robot Technology Basic Information, Stainless Steel Sanitary Servo Motor Manufacturing Base, Sales Area and Its Competitors

Table 114. Hangzhou Zhenzheng Robot Technology Stainless Steel Sanitary Servo Motor Product Portfolios and Specifications

Table 115. Hangzhou Zhenzheng Robot Technology Stainless Steel Sanitary Servo Motor Sales (K Units), Revenue (\$ Million), Price (US\$/Unit) and Gross Margin (2018-2023)

Table 116. Hangzhou Zhenzheng Robot Technology Main Business

Table 117. Hangzhou Zhenzheng Robot Technology Latest Developments

Table 118. Rockwell Basic Information, Stainless Steel Sanitary Servo Motor Manufacturing Base, Sales Area and Its Competitors

Table 119. Rockwell Stainless Steel Sanitary Servo Motor Product Portfolios and Specifications

Table 120. Rockwell Stainless Steel Sanitary Servo Motor Sales (K Units), Revenue (\$ Million), Price (US\$/Unit) and Gross Margin (2018-2023)

Table 121. Rockwell Main Business

Table 122. Rockwell Latest Developments

Table 123. Infranor Basic Information, Stainless Steel Sanitary Servo Motor Manufacturing Base, Sales Area and Its Competitors

Table 124. Infranor Stainless Steel Sanitary Servo Motor Product Portfolios and Specifications

Table 125. Infranor Stainless Steel Sanitary Servo Motor Sales (K Units), Revenue (\$ Million), Price (US\$/Unit) and Gross Margin (2018-2023)

Table 126. Infranor Main Business

Table 127. Infranor Latest Developments

Table 128. Baumuller Basic Information, Stainless Steel Sanitary Servo Motor Manufacturing Base, Sales Area and Its Competitors

Table 129. Baumuller Stainless Steel Sanitary Servo Motor Product Portfolios and Specifications

Table 130. Baumuller Stainless Steel Sanitary Servo Motor Sales (K Units), Revenue (\$ Million), Price (US\$/Unit) and Gross Margin (2018-2023)



Table 131. Baumuller Main Business

Table 132. Baumuller Latest Developments

Table 133. Hangzhou Zhenzheng Robot Technology Basic Information, Stainless Steel

Sanitary Servo Motor Manufacturing Base, Sales Area and Its Competitors

Table 134. Hangzhou Zhenzheng Robot Technology Stainless Steel Sanitary Servo

Motor Product Portfolios and Specifications

Table 135. Hangzhou Zhenzheng Robot Technology Stainless Steel Sanitary Servo

Motor Sales (K Units), Revenue (\$ Million), Price (US\$/Unit) and Gross Margin

(2018-2023)

Table 136. Hangzhou Zhenzheng Robot Technology Main Business

Table 137. Hangzhou Zhenzheng Robot Technology Latest Developments

Table 138. Jarrett Motor Basic Information, Stainless Steel Sanitary Servo Motor

Manufacturing Base, Sales Area and Its Competitors

Table 139. Jarrett Motor Stainless Steel Sanitary Servo Motor Product Portfolios and

Specifications

Table 140. Jarrett Motor Stainless Steel Sanitary Servo Motor Sales (K Units), Revenue

(\$ Million), Price (US\$/Unit) and Gross Margin (2018-2023)

Table 141. Jarrett Motor Main Business

Table 142. Jarrett Motor Latest Developments



List Of Figures

LIST OF FIGURES

- Figure 1. Picture of Stainless Steel Sanitary Servo Motor
- Figure 2. Stainless Steel Sanitary Servo Motor Report Years Considered
- Figure 3. Research Objectives
- Figure 4. Research Methodology
- Figure 5. Research Process and Data Source
- Figure 6. Global Stainless Steel Sanitary Servo Motor Sales Growth Rate 2018-2029 (K Units)
- Figure 7. Global Stainless Steel Sanitary Servo Motor Revenue Growth Rate 2018-2029 (\$ Millions)
- Figure 8. Stainless Steel Sanitary Servo Motor Sales by Region (2018, 2022 & 2029) & (\$ Millions)
- Figure 9. Product Picture of Flange Mounting Structure Type
- Figure 10. Product Picture of Front Mounting Structure Type
- Figure 11. Global Stainless Steel Sanitary Servo Motor Sales Market Share by Type in 2022
- Figure 12. Global Stainless Steel Sanitary Servo Motor Revenue Market Share by Type (2018-2023)
- Figure 13. Stainless Steel Sanitary Servo Motor Consumed in Food and Beverages
- Figure 14. Global Stainless Steel Sanitary Servo Motor Market: Food and Beverages (2018-2023) & (K Units)
- Figure 15. Stainless Steel Sanitary Servo Motor Consumed in Medicine
- Figure 16. Global Stainless Steel Sanitary Servo Motor Market: Medicine (2018-2023) & (K Units)
- Figure 17. Stainless Steel Sanitary Servo Motor Consumed in Biology
- Figure 18. Global Stainless Steel Sanitary Servo Motor Market: Biology (2018-2023) & (K Units)
- Figure 19. Stainless Steel Sanitary Servo Motor Consumed in Chemical
- Figure 20. Global Stainless Steel Sanitary Servo Motor Market: Chemical (2018-2023) & (K Units)
- Figure 21. Stainless Steel Sanitary Servo Motor Consumed in Other
- Figure 22. Global Stainless Steel Sanitary Servo Motor Market: Other (2018-2023) & (K Units)
- Figure 23. Global Stainless Steel Sanitary Servo Motor Sales Market Share by Application (2022)
- Figure 24. Global Stainless Steel Sanitary Servo Motor Revenue Market Share by



Application in 2022

Figure 25. Stainless Steel Sanitary Servo Motor Sales Market by Company in 2022 (K Units)

Figure 26. Global Stainless Steel Sanitary Servo Motor Sales Market Share by Company in 2022

Figure 27. Stainless Steel Sanitary Servo Motor Revenue Market by Company in 2022 (\$ Million)

Figure 28. Global Stainless Steel Sanitary Servo Motor Revenue Market Share by Company in 2022

Figure 29. Global Stainless Steel Sanitary Servo Motor Sales Market Share by Geographic Region (2018-2023)

Figure 30. Global Stainless Steel Sanitary Servo Motor Revenue Market Share by Geographic Region in 2022

Figure 31. Americas Stainless Steel Sanitary Servo Motor Sales 2018-2023 (K Units)

Figure 32. Americas Stainless Steel Sanitary Servo Motor Revenue 2018-2023 (\$ Millions)

Figure 33. APAC Stainless Steel Sanitary Servo Motor Sales 2018-2023 (K Units)

Figure 34. APAC Stainless Steel Sanitary Servo Motor Revenue 2018-2023 (\$ Millions)

Figure 35. Europe Stainless Steel Sanitary Servo Motor Sales 2018-2023 (K Units)

Figure 36. Europe Stainless Steel Sanitary Servo Motor Revenue 2018-2023 (\$ Millions)

Figure 37. Middle East & Africa Stainless Steel Sanitary Servo Motor Sales 2018-2023 (K Units)

Figure 38. Middle East & Africa Stainless Steel Sanitary Servo Motor Revenue 2018-2023 (\$ Millions)

Figure 39. Americas Stainless Steel Sanitary Servo Motor Sales Market Share by Country in 2022

Figure 40. Americas Stainless Steel Sanitary Servo Motor Revenue Market Share by Country in 2022

Figure 41. Americas Stainless Steel Sanitary Servo Motor Sales Market Share by Type (2018-2023)

Figure 42. Americas Stainless Steel Sanitary Servo Motor Sales Market Share by Application (2018-2023)

Figure 43. United States Stainless Steel Sanitary Servo Motor Revenue Growth 2018-2023 (\$ Millions)

Figure 44. Canada Stainless Steel Sanitary Servo Motor Revenue Growth 2018-2023 (\$ Millions)

Figure 45. Mexico Stainless Steel Sanitary Servo Motor Revenue Growth 2018-2023 (\$ Millions)



- Figure 46. Brazil Stainless Steel Sanitary Servo Motor Revenue Growth 2018-2023 (\$ Millions)
- Figure 47. APAC Stainless Steel Sanitary Servo Motor Sales Market Share by Region in 2022
- Figure 48. APAC Stainless Steel Sanitary Servo Motor Revenue Market Share by Regions in 2022
- Figure 49. APAC Stainless Steel Sanitary Servo Motor Sales Market Share by Type (2018-2023)
- Figure 50. APAC Stainless Steel Sanitary Servo Motor Sales Market Share by Application (2018-2023)
- Figure 51. China Stainless Steel Sanitary Servo Motor Revenue Growth 2018-2023 (\$ Millions)
- Figure 52. Japan Stainless Steel Sanitary Servo Motor Revenue Growth 2018-2023 (\$ Millions)
- Figure 53. South Korea Stainless Steel Sanitary Servo Motor Revenue Growth 2018-2023 (\$ Millions)
- Figure 54. Southeast Asia Stainless Steel Sanitary Servo Motor Revenue Growth 2018-2023 (\$ Millions)
- Figure 55. India Stainless Steel Sanitary Servo Motor Revenue Growth 2018-2023 (\$ Millions)
- Figure 56. Australia Stainless Steel Sanitary Servo Motor Revenue Growth 2018-2023 (\$ Millions)
- Figure 57. China Taiwan Stainless Steel Sanitary Servo Motor Revenue Growth 2018-2023 (\$ Millions)
- Figure 58. Europe Stainless Steel Sanitary Servo Motor Sales Market Share by Country in 2022
- Figure 59. Europe Stainless Steel Sanitary Servo Motor Revenue Market Share by Country in 2022
- Figure 60. Europe Stainless Steel Sanitary Servo Motor Sales Market Share by Type (2018-2023)
- Figure 61. Europe Stainless Steel Sanitary Servo Motor Sales Market Share by Application (2018-2023)
- Figure 62. Germany Stainless Steel Sanitary Servo Motor Revenue Growth 2018-2023 (\$ Millions)
- Figure 63. France Stainless Steel Sanitary Servo Motor Revenue Growth 2018-2023 (\$ Millions)
- Figure 64. UK Stainless Steel Sanitary Servo Motor Revenue Growth 2018-2023 (\$ Millions)
- Figure 65. Italy Stainless Steel Sanitary Servo Motor Revenue Growth 2018-2023 (\$



Millions)

Figure 66. Russia Stainless Steel Sanitary Servo Motor Revenue Growth 2018-2023 (\$ Millions)

Figure 67. Middle East & Africa Stainless Steel Sanitary Servo Motor Sales Market Share by Country in 2022

Figure 68. Middle East & Africa Stainless Steel Sanitary Servo Motor Revenue Market Share by Country in 2022

Figure 69. Middle East & Africa Stainless Steel Sanitary Servo Motor Sales Market Share by Type (2018-2023)

Figure 70. Middle East & Africa Stainless Steel Sanitary Servo Motor Sales Market Share by Application (2018-2023)

Figure 71. Egypt Stainless Steel Sanitary Servo Motor Revenue Growth 2018-2023 (\$ Millions)

Figure 72. South Africa Stainless Steel Sanitary Servo Motor Revenue Growth 2018-2023 (\$ Millions)

Figure 73. Israel Stainless Steel Sanitary Servo Motor Revenue Growth 2018-2023 (\$ Millions)

Figure 74. Turkey Stainless Steel Sanitary Servo Motor Revenue Growth 2018-2023 (\$ Millions)

Figure 75. GCC Country Stainless Steel Sanitary Servo Motor Revenue Growth 2018-2023 (\$ Millions)

Figure 76. Manufacturing Cost Structure Analysis of Stainless Steel Sanitary Servo Motor in 2022

Figure 77. Manufacturing Process Analysis of Stainless Steel Sanitary Servo Motor

Figure 78. Industry Chain Structure of Stainless Steel Sanitary Servo Motor

Figure 79. Channels of Distribution

Figure 80. Global Stainless Steel Sanitary Servo Motor Sales Market Forecast by Region (2024-2029)

Figure 81. Global Stainless Steel Sanitary Servo Motor Revenue Market Share Forecast by Region (2024-2029)

Figure 82. Global Stainless Steel Sanitary Servo Motor Sales Market Share Forecast by Type (2024-2029)

Figure 83. Global Stainless Steel Sanitary Servo Motor Revenue Market Share Forecast by Type (2024-2029)

Figure 84. Global Stainless Steel Sanitary Servo Motor Sales Market Share Forecast by Application (2024-2029)

Figure 85. Global Stainless Steel Sanitary Servo Motor Revenue Market Share Forecast by Application (2024-2029)



I would like to order

Product name: Global Stainless Steel Sanitary Servo Motor Market Growth 2023-2029

Product link: https://marketpublishers.com/r/GF871A17F134EN.html

Price: US\$ 3,660.00 (Single User License / Electronic Delivery)

If you want to order Corporate License or Hard Copy, please, contact our Customer

Service:

info@marketpublishers.com

Payment

To pay by Credit Card (Visa, MasterCard, American Express, PayPal), please, click button on product page https://marketpublishers.com/r/GF871A17F134EN.html

To pay by Wire Transfer, please, fill in your contact details in the form below:

First name:	
Last name:	
Email:	
Company:	
Address:	
City:	
Zip code:	
Country:	
Tel:	
Fax:	
Your message:	
	**All fields are required
	Custumer signature

Please, note that by ordering from marketpublishers.com you are agreeing to our Terms & Conditions at https://marketpublishers.com/docs/terms.html

To place an order via fax simply print this form, fill in the information below and fax the completed form to +44 20 7900 3970