

Global Stainless Steel Brain Scraper Market Growth 2023-2029

https://marketpublishers.com/r/G215D806B844EN.html

Date: November 2023

Pages: 111

Price: US\$ 3,660.00 (Single User License)

ID: G215D806B844EN

Abstracts

The report requires updating with new data and is sent in 48 hours after order is placed.

According to our LPI (LP Information) latest study, the global Stainless Steel Brain Scraper market size was valued at US\$ million in 2022. With growing demand in downstream market, the Stainless Steel Brain Scraper is forecast to a readjusted size of US\$ million by 2029 with a CAGR of % during review period.

The research report highlights the growth potential of the global Stainless Steel Brain Scraper market. Stainless Steel Brain Scraper are expected to show stable growth in the future market. However, product differentiation, reducing costs, and supply chain optimization remain crucial for the widespread adoption of Stainless Steel Brain Scraper. Market players need to invest in research and development, forge strategic partnerships, and align their offerings with evolving consumer preferences to capitalize on the immense opportunities presented by the Stainless Steel Brain Scraper market.

Key Features:

The report on Stainless Steel Brain Scraper market reflects various aspects and provide valuable insights into the industry.

Market Size and Growth: The research report provide an overview of the current size and growth of the Stainless Steel Brain Scraper market. It may include historical data, market segmentation by Type (e.g., Disposable, Reusable), and regional breakdowns.

Market Drivers and Challenges: The report can identify and analyse the factors driving the growth of the Stainless Steel Brain Scraper market, such as government



regulations, environmental concerns, technological advancements, and changing consumer preferences. It can also highlight the challenges faced by the industry, including infrastructure limitations, range anxiety, and high upfront costs.

Competitive Landscape: The research report provides analysis of the competitive landscape within the Stainless Steel Brain Scraper market. It includes profiles of key players, their market share, strategies, and product offerings. The report can also highlight emerging players and their potential impact on the market.

Technological Developments: The research report can delve into the latest technological developments in the Stainless Steel Brain Scraper industry. This include advancements in Stainless Steel Brain Scraper technology, Stainless Steel Brain Scraper new entrants, Stainless Steel Brain Scraper new investment, and other innovations that are shaping the future of Stainless Steel Brain Scraper.

Downstream Procumbent Preference: The report can shed light on customer procumbent behaviour and adoption trends in the Stainless Steel Brain Scraper market. It includes factors influencing customer 'purchasing decisions, preferences for Stainless Steel Brain Scraper product.

Government Policies and Incentives: The research report analyse the impact of government policies and incentives on the Stainless Steel Brain Scraper market. This may include an assessment of regulatory frameworks, subsidies, tax incentives, and other measures aimed at promoting Stainless Steel Brain Scraper market. The report also evaluates the effectiveness of these policies in driving market growth.

Environmental Impact and Sustainability: The research report assess the environmental impact and sustainability aspects of the Stainless Steel Brain Scraper market.

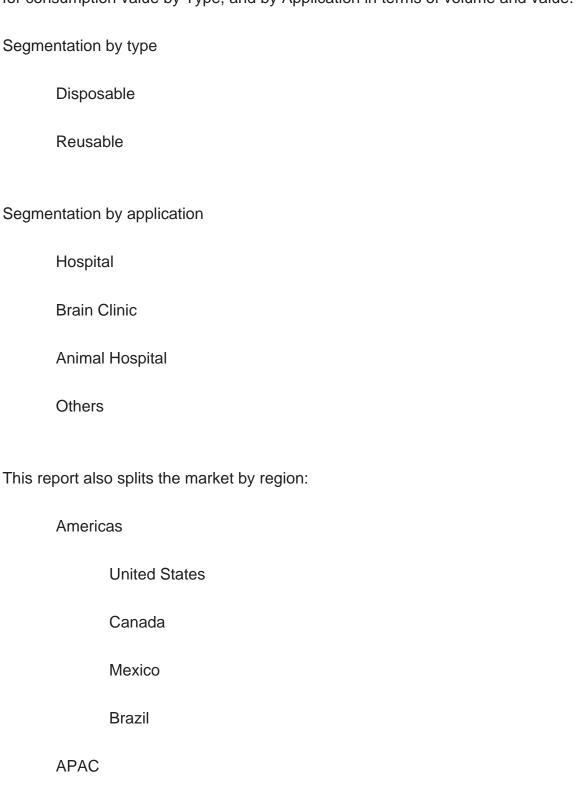
Market Forecasts and Future Outlook: Based on the analysis conducted, the research report provide market forecasts and outlook for the Stainless Steel Brain Scraper industry. This includes projections of market size, growth rates, regional trends, and predictions on technological advancements and policy developments.

Recommendations and Opportunities: The report conclude with recommendations for industry stakeholders, policymakers, and investors. It highlights potential opportunities for market players to capitalize on emerging trends, overcome challenges, and contribute to the growth and development of the Stainless Steel Brain Scraper market.



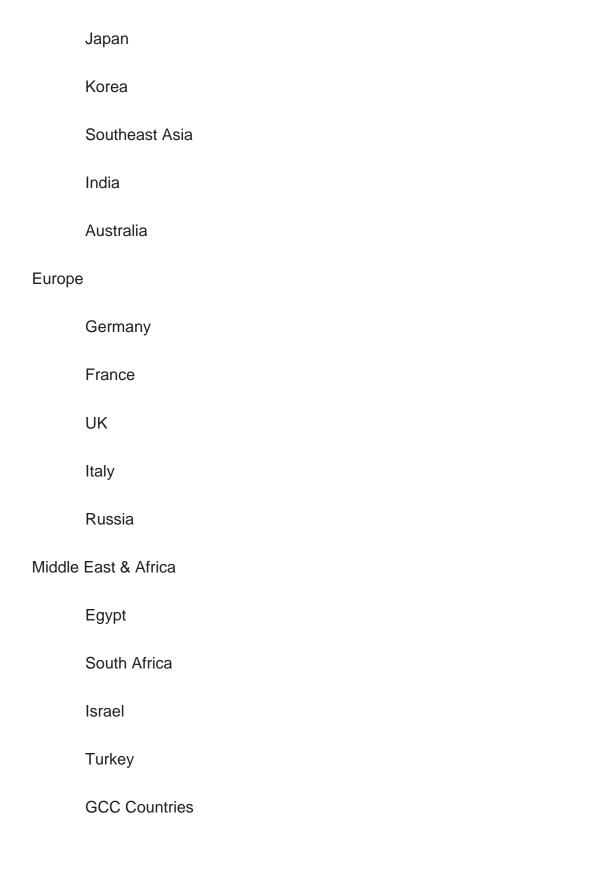
Market Segmentation:

Stainless Steel Brain Scraper market is split by Type and by Application. For the period 2018-2029, the growth among segments provides accurate calculations and forecasts for consumption value by Type, and by Application in terms of volume and value.



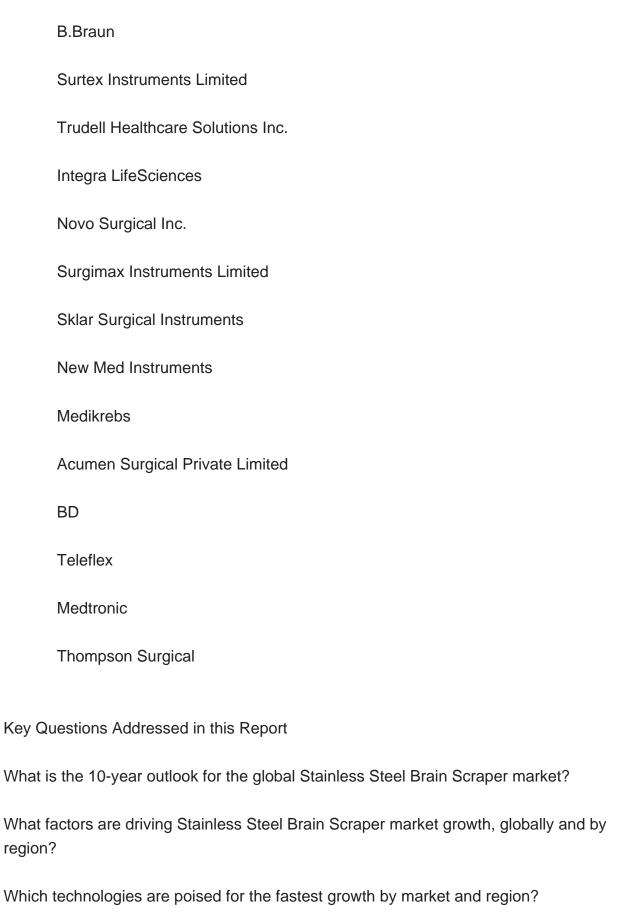
China





The below companies that are profiled have been selected based on inputs gathered from primary experts and analyzing the company's coverage, product portfolio, its market penetration.





How do Stainless Steel Brain Scraper market opportunities vary by end market size?



How does Stainless Steel Brain Scraper break out type, application?



Contents

1 SCOPE OF THE REPORT

- 1.1 Market Introduction
- 1.2 Years Considered
- 1.3 Research Objectives
- 1.4 Market Research Methodology
- 1.5 Research Process and Data Source
- 1.6 Economic Indicators
- 1.7 Currency Considered
- 1.8 Market Estimation Caveats

2 EXECUTIVE SUMMARY

- 2.1 World Market Overview
 - 2.1.1 Global Stainless Steel Brain Scraper Annual Sales 2018-2029
- 2.1.2 World Current & Future Analysis for Stainless Steel Brain Scraper by Geographic Region, 2018, 2022 & 2029
- 2.1.3 World Current & Future Analysis for Stainless Steel Brain Scraper by Country/Region, 2018, 2022 & 2029
- 2.2 Stainless Steel Brain Scraper Segment by Type
 - 2.2.1 Disposable
 - 2.2.2 Reusable
- 2.3 Stainless Steel Brain Scraper Sales by Type
 - 2.3.1 Global Stainless Steel Brain Scraper Sales Market Share by Type (2018-2023)
- 2.3.2 Global Stainless Steel Brain Scraper Revenue and Market Share by Type (2018-2023)
- 2.3.3 Global Stainless Steel Brain Scraper Sale Price by Type (2018-2023)
- 2.4 Stainless Steel Brain Scraper Segment by Application
 - 2.4.1 Hospital
 - 2.4.2 Brain Clinic
 - 2.4.3 Animal Hospital
 - 2.4.4 Others
- 2.5 Stainless Steel Brain Scraper Sales by Application
- 2.5.1 Global Stainless Steel Brain Scraper Sale Market Share by Application (2018-2023)
- 2.5.2 Global Stainless Steel Brain Scraper Revenue and Market Share by Application (2018-2023)



2.5.3 Global Stainless Steel Brain Scraper Sale Price by Application (2018-2023)

3 GLOBAL STAINLESS STEEL BRAIN SCRAPER BY COMPANY

- 3.1 Global Stainless Steel Brain Scraper Breakdown Data by Company
 - 3.1.1 Global Stainless Steel Brain Scraper Annual Sales by Company (2018-2023)
- 3.1.2 Global Stainless Steel Brain Scraper Sales Market Share by Company (2018-2023)
- 3.2 Global Stainless Steel Brain Scraper Annual Revenue by Company (2018-2023)
 - 3.2.1 Global Stainless Steel Brain Scraper Revenue by Company (2018-2023)
- 3.2.2 Global Stainless Steel Brain Scraper Revenue Market Share by Company (2018-2023)
- 3.3 Global Stainless Steel Brain Scraper Sale Price by Company
- 3.4 Key Manufacturers Stainless Steel Brain Scraper Producing Area Distribution, Sales Area, Product Type
 - 3.4.1 Key Manufacturers Stainless Steel Brain Scraper Product Location Distribution
 - 3.4.2 Players Stainless Steel Brain Scraper Products Offered
- 3.5 Market Concentration Rate Analysis
 - 3.5.1 Competition Landscape Analysis
 - 3.5.2 Concentration Ratio (CR3, CR5 and CR10) & (2018-2023)
- 3.6 New Products and Potential Entrants
- 3.7 Mergers & Acquisitions, Expansion

4 WORLD HISTORIC REVIEW FOR STAINLESS STEEL BRAIN SCRAPER BY GEOGRAPHIC REGION

- 4.1 World Historic Stainless Steel Brain Scraper Market Size by Geographic Region (2018-2023)
- 4.1.1 Global Stainless Steel Brain Scraper Annual Sales by Geographic Region (2018-2023)
- 4.1.2 Global Stainless Steel Brain Scraper Annual Revenue by Geographic Region (2018-2023)
- 4.2 World Historic Stainless Steel Brain Scraper Market Size by Country/Region (2018-2023)
- 4.2.1 Global Stainless Steel Brain Scraper Annual Sales by Country/Region (2018-2023)
- 4.2.2 Global Stainless Steel Brain Scraper Annual Revenue by Country/Region (2018-2023)
- 4.3 Americas Stainless Steel Brain Scraper Sales Growth



- 4.4 APAC Stainless Steel Brain Scraper Sales Growth
- 4.5 Europe Stainless Steel Brain Scraper Sales Growth
- 4.6 Middle East & Africa Stainless Steel Brain Scraper Sales Growth

5 AMERICAS

- 5.1 Americas Stainless Steel Brain Scraper Sales by Country
 - 5.1.1 Americas Stainless Steel Brain Scraper Sales by Country (2018-2023)
 - 5.1.2 Americas Stainless Steel Brain Scraper Revenue by Country (2018-2023)
- 5.2 Americas Stainless Steel Brain Scraper Sales by Type
- 5.3 Americas Stainless Steel Brain Scraper Sales by Application
- 5.4 United States
- 5.5 Canada
- 5.6 Mexico
- 5.7 Brazil

6 APAC

- 6.1 APAC Stainless Steel Brain Scraper Sales by Region
 - 6.1.1 APAC Stainless Steel Brain Scraper Sales by Region (2018-2023)
 - 6.1.2 APAC Stainless Steel Brain Scraper Revenue by Region (2018-2023)
- 6.2 APAC Stainless Steel Brain Scraper Sales by Type
- 6.3 APAC Stainless Steel Brain Scraper Sales by Application
- 6.4 China
- 6.5 Japan
- 6.6 South Korea
- 6.7 Southeast Asia
- 6.8 India
- 6.9 Australia
- 6.10 China Taiwan

7 EUROPE

- 7.1 Europe Stainless Steel Brain Scraper by Country
 - 7.1.1 Europe Stainless Steel Brain Scraper Sales by Country (2018-2023)
 - 7.1.2 Europe Stainless Steel Brain Scraper Revenue by Country (2018-2023)
- 7.2 Europe Stainless Steel Brain Scraper Sales by Type
- 7.3 Europe Stainless Steel Brain Scraper Sales by Application
- 7.4 Germany



- 7.5 France
- 7.6 UK
- 7.7 Italy
- 7.8 Russia

8 MIDDLE EAST & AFRICA

- 8.1 Middle East & Africa Stainless Steel Brain Scraper by Country
 - 8.1.1 Middle East & Africa Stainless Steel Brain Scraper Sales by Country (2018-2023)
- 8.1.2 Middle East & Africa Stainless Steel Brain Scraper Revenue by Country (2018-2023)
- 8.2 Middle East & Africa Stainless Steel Brain Scraper Sales by Type
- 8.3 Middle East & Africa Stainless Steel Brain Scraper Sales by Application
- 8.4 Egypt
- 8.5 South Africa
- 8.6 Israel
- 8.7 Turkey
- 8.8 GCC Countries

9 MARKET DRIVERS, CHALLENGES AND TRENDS

- 9.1 Market Drivers & Growth Opportunities
- 9.2 Market Challenges & Risks
- 9.3 Industry Trends

10 MANUFACTURING COST STRUCTURE ANALYSIS

- 10.1 Raw Material and Suppliers
- 10.2 Manufacturing Cost Structure Analysis of Stainless Steel Brain Scraper
- 10.3 Manufacturing Process Analysis of Stainless Steel Brain Scraper
- 10.4 Industry Chain Structure of Stainless Steel Brain Scraper

11 MARKETING, DISTRIBUTORS AND CUSTOMER

- 11.1 Sales Channel
 - 11.1.1 Direct Channels
 - 11.1.2 Indirect Channels
- 11.2 Stainless Steel Brain Scraper Distributors
- 11.3 Stainless Steel Brain Scraper Customer



12 WORLD FORECAST REVIEW FOR STAINLESS STEEL BRAIN SCRAPER BY GEOGRAPHIC REGION

- 12.1 Global Stainless Steel Brain Scraper Market Size Forecast by Region
 - 12.1.1 Global Stainless Steel Brain Scraper Forecast by Region (2024-2029)
- 12.1.2 Global Stainless Steel Brain Scraper Annual Revenue Forecast by Region (2024-2029)
- 12.2 Americas Forecast by Country
- 12.3 APAC Forecast by Region
- 12.4 Europe Forecast by Country
- 12.5 Middle East & Africa Forecast by Country
- 12.6 Global Stainless Steel Brain Scraper Forecast by Type
- 12.7 Global Stainless Steel Brain Scraper Forecast by Application

13 KEY PLAYERS ANALYSIS

- 13.1 B.Braun
 - 13.1.1 B.Braun Company Information
 - 13.1.2 B.Braun Stainless Steel Brain Scraper Product Portfolios and Specifications
- 13.1.3 B.Braun Stainless Steel Brain Scraper Sales, Revenue, Price and Gross Margin (2018-2023)
 - 13.1.4 B.Braun Main Business Overview
 - 13.1.5 B.Braun Latest Developments
- 13.2 Surtex Instruments Limited
 - 13.2.1 Surtex Instruments Limited Company Information
- 13.2.2 Surtex Instruments Limited Stainless Steel Brain Scraper Product Portfolios and Specifications
- 13.2.3 Surtex Instruments Limited Stainless Steel Brain Scraper Sales, Revenue, Price and Gross Margin (2018-2023)
 - 13.2.4 Surtex Instruments Limited Main Business Overview
 - 13.2.5 Surtex Instruments Limited Latest Developments
- 13.3 Trudell Healthcare Solutions Inc.
 - 13.3.1 Trudell Healthcare Solutions Inc. Company Information
- 13.3.2 Trudell Healthcare Solutions Inc. Stainless Steel Brain Scraper Product
- Portfolios and Specifications
- 13.3.3 Trudell Healthcare Solutions Inc. Stainless Steel Brain Scraper Sales, Revenue, Price and Gross Margin (2018-2023)
 - 13.3.4 Trudell Healthcare Solutions Inc. Main Business Overview



- 13.3.5 Trudell Healthcare Solutions Inc. Latest Developments
- 13.4 Integra LifeSciences
 - 13.4.1 Integra LifeSciences Company Information
- 13.4.2 Integra LifeSciences Stainless Steel Brain Scraper Product Portfolios and Specifications
- 13.4.3 Integra LifeSciences Stainless Steel Brain Scraper Sales, Revenue, Price and Gross Margin (2018-2023)
 - 13.4.4 Integra LifeSciences Main Business Overview
 - 13.4.5 Integra LifeSciences Latest Developments
- 13.5 Novo Surgical Inc.
- 13.5.1 Novo Surgical Inc. Company Information
- 13.5.2 Novo Surgical Inc. Stainless Steel Brain Scraper Product Portfolios and Specifications
- 13.5.3 Novo Surgical Inc. Stainless Steel Brain Scraper Sales, Revenue, Price and Gross Margin (2018-2023)
 - 13.5.4 Novo Surgical Inc. Main Business Overview
 - 13.5.5 Novo Surgical Inc. Latest Developments
- 13.6 Surgimax Instruments Limited
 - 13.6.1 Surgimax Instruments Limited Company Information
- 13.6.2 Surgimax Instruments Limited Stainless Steel Brain Scraper Product Portfolios and Specifications
- 13.6.3 Surgimax Instruments Limited Stainless Steel Brain Scraper Sales, Revenue, Price and Gross Margin (2018-2023)
 - 13.6.4 Surgimax Instruments Limited Main Business Overview
 - 13.6.5 Surgimax Instruments Limited Latest Developments
- 13.7 Sklar Surgical Instruments
 - 13.7.1 Sklar Surgical Instruments Company Information
- 13.7.2 Sklar Surgical Instruments Stainless Steel Brain Scraper Product Portfolios and Specifications
- 13.7.3 Sklar Surgical Instruments Stainless Steel Brain Scraper Sales, Revenue, Price and Gross Margin (2018-2023)
 - 13.7.4 Sklar Surgical Instruments Main Business Overview
 - 13.7.5 Sklar Surgical Instruments Latest Developments
- 13.8 New Med Instruments
 - 13.8.1 New Med Instruments Company Information
- 13.8.2 New Med Instruments Stainless Steel Brain Scraper Product Portfolios and Specifications
- 13.8.3 New Med Instruments Stainless Steel Brain Scraper Sales, Revenue, Price and Gross Margin (2018-2023)



- 13.8.4 New Med Instruments Main Business Overview
- 13.8.5 New Med Instruments Latest Developments
- 13.9 Medikrebs
 - 13.9.1 Medikrebs Company Information
 - 13.9.2 Medikrebs Stainless Steel Brain Scraper Product Portfolios and Specifications
- 13.9.3 Medikrebs Stainless Steel Brain Scraper Sales, Revenue, Price and Gross Margin (2018-2023)
 - 13.9.4 Medikrebs Main Business Overview
 - 13.9.5 Medikrebs Latest Developments
- 13.10 Acumen Surgical Private Limited
- 13.10.1 Acumen Surgical Private Limited Company Information
- 13.10.2 Acumen Surgical Private Limited Stainless Steel Brain Scraper Product Portfolios and Specifications
- 13.10.3 Acumen Surgical Private Limited Stainless Steel Brain Scraper Sales,

Revenue, Price and Gross Margin (2018-2023)

- 13.10.4 Acumen Surgical Private Limited Main Business Overview
- 13.10.5 Acumen Surgical Private Limited Latest Developments
- 13.11 BD
 - 13.11.1 BD Company Information
 - 13.11.2 BD Stainless Steel Brain Scraper Product Portfolios and Specifications
- 13.11.3 BD Stainless Steel Brain Scraper Sales, Revenue, Price and Gross Margin (2018-2023)
 - 13.11.4 BD Main Business Overview
 - 13.11.5 BD Latest Developments
- 13.12 Teleflex
 - 13.12.1 Teleflex Company Information
 - 13.12.2 Teleflex Stainless Steel Brain Scraper Product Portfolios and Specifications
 - 13.12.3 Teleflex Stainless Steel Brain Scraper Sales, Revenue, Price and Gross
- Margin (2018-2023)
 - 13.12.4 Teleflex Main Business Overview
 - 13.12.5 Teleflex Latest Developments
- 13.13 Medtronic
 - 13.13.1 Medtronic Company Information
 - 13.13.2 Medtronic Stainless Steel Brain Scraper Product Portfolios and Specifications
- 13.13.3 Medtronic Stainless Steel Brain Scraper Sales, Revenue, Price and Gross
- Margin (2018-2023)
 - 13.13.4 Medtronic Main Business Overview
 - 13.13.5 Medtronic Latest Developments
- 13.14 Thompson Surgical



- 13.14.1 Thompson Surgical Company Information
- 13.14.2 Thompson Surgical Stainless Steel Brain Scraper Product Portfolios and Specifications
- 13.14.3 Thompson Surgical Stainless Steel Brain Scraper Sales, Revenue, Price and Gross Margin (2018-2023)
 - 13.14.4 Thompson Surgical Main Business Overview
 - 13.14.5 Thompson Surgical Latest Developments

14 RESEARCH FINDINGS AND CONCLUSION



List Of Tables

LIST OF TABLES

- Table 1. Stainless Steel Brain Scraper Annual Sales CAGR by Geographic Region (2018, 2022 & 2029) & (\$ millions)
- Table 2. Stainless Steel Brain Scraper Annual Sales CAGR by Country/Region (2018, 2022 & 2029) & (\$ millions)
- Table 3. Major Players of Disposable
- Table 4. Major Players of Reusable
- Table 5. Global Stainless Steel Brain Scraper Sales by Type (2018-2023) & (K Units)
- Table 6. Global Stainless Steel Brain Scraper Sales Market Share by Type (2018-2023)
- Table 7. Global Stainless Steel Brain Scraper Revenue by Type (2018-2023) & (\$million)
- Table 8. Global Stainless Steel Brain Scraper Revenue Market Share by Type (2018-2023)
- Table 9. Global Stainless Steel Brain Scraper Sale Price by Type (2018-2023) & (US\$/Unit)
- Table 10. Global Stainless Steel Brain Scraper Sales by Application (2018-2023) & (K Units)
- Table 11. Global Stainless Steel Brain Scraper Sales Market Share by Application (2018-2023)
- Table 12. Global Stainless Steel Brain Scraper Revenue by Application (2018-2023)
- Table 13. Global Stainless Steel Brain Scraper Revenue Market Share by Application (2018-2023)
- Table 14. Global Stainless Steel Brain Scraper Sale Price by Application (2018-2023) & (US\$/Unit)
- Table 15. Global Stainless Steel Brain Scraper Sales by Company (2018-2023) & (K Units)
- Table 16. Global Stainless Steel Brain Scraper Sales Market Share by Company (2018-2023)
- Table 17. Global Stainless Steel Brain Scraper Revenue by Company (2018-2023) (\$ Millions)
- Table 18. Global Stainless Steel Brain Scraper Revenue Market Share by Company (2018-2023)
- Table 19. Global Stainless Steel Brain Scraper Sale Price by Company (2018-2023) & (US\$/Unit)
- Table 20. Key Manufacturers Stainless Steel Brain Scraper Producing Area Distribution and Sales Area



- Table 21. Players Stainless Steel Brain Scraper Products Offered
- Table 22. Stainless Steel Brain Scraper Concentration Ratio (CR3, CR5 and CR10) & (2018-2023)
- Table 23. New Products and Potential Entrants
- Table 24. Mergers & Acquisitions, Expansion
- Table 25. Global Stainless Steel Brain Scraper Sales by Geographic Region (2018-2023) & (K Units)
- Table 26. Global Stainless Steel Brain Scraper Sales Market Share Geographic Region (2018-2023)
- Table 27. Global Stainless Steel Brain Scraper Revenue by Geographic Region (2018-2023) & (\$ millions)
- Table 28. Global Stainless Steel Brain Scraper Revenue Market Share by Geographic Region (2018-2023)
- Table 29. Global Stainless Steel Brain Scraper Sales by Country/Region (2018-2023) & (K Units)
- Table 30. Global Stainless Steel Brain Scraper Sales Market Share by Country/Region (2018-2023)
- Table 31. Global Stainless Steel Brain Scraper Revenue by Country/Region (2018-2023) & (\$ millions)
- Table 32. Global Stainless Steel Brain Scraper Revenue Market Share by Country/Region (2018-2023)
- Table 33. Americas Stainless Steel Brain Scraper Sales by Country (2018-2023) & (K Units)
- Table 34. Americas Stainless Steel Brain Scraper Sales Market Share by Country (2018-2023)
- Table 35. Americas Stainless Steel Brain Scraper Revenue by Country (2018-2023) & (\$ Millions)
- Table 36. Americas Stainless Steel Brain Scraper Revenue Market Share by Country (2018-2023)
- Table 37. Americas Stainless Steel Brain Scraper Sales by Type (2018-2023) & (K Units)
- Table 38. Americas Stainless Steel Brain Scraper Sales by Application (2018-2023) & (K Units)
- Table 39. APAC Stainless Steel Brain Scraper Sales by Region (2018-2023) & (K Units)
- Table 40. APAC Stainless Steel Brain Scraper Sales Market Share by Region (2018-2023)
- Table 41. APAC Stainless Steel Brain Scraper Revenue by Region (2018-2023) & (\$ Millions)
- Table 42. APAC Stainless Steel Brain Scraper Revenue Market Share by Region



(2018-2023)

Table 43. APAC Stainless Steel Brain Scraper Sales by Type (2018-2023) & (K Units)

Table 44. APAC Stainless Steel Brain Scraper Sales by Application (2018-2023) & (K Units)

Table 45. Europe Stainless Steel Brain Scraper Sales by Country (2018-2023) & (K Units)

Table 46. Europe Stainless Steel Brain Scraper Sales Market Share by Country (2018-2023)

Table 47. Europe Stainless Steel Brain Scraper Revenue by Country (2018-2023) & (\$ Millions)

Table 48. Europe Stainless Steel Brain Scraper Revenue Market Share by Country (2018-2023)

Table 49. Europe Stainless Steel Brain Scraper Sales by Type (2018-2023) & (K Units)

Table 50. Europe Stainless Steel Brain Scraper Sales by Application (2018-2023) & (K Units)

Table 51. Middle East & Africa Stainless Steel Brain Scraper Sales by Country (2018-2023) & (K Units)

Table 52. Middle East & Africa Stainless Steel Brain Scraper Sales Market Share by Country (2018-2023)

Table 53. Middle East & Africa Stainless Steel Brain Scraper Revenue by Country (2018-2023) & (\$ Millions)

Table 54. Middle East & Africa Stainless Steel Brain Scraper Revenue Market Share by Country (2018-2023)

Table 55. Middle East & Africa Stainless Steel Brain Scraper Sales by Type (2018-2023) & (K Units)

Table 56. Middle East & Africa Stainless Steel Brain Scraper Sales by Application (2018-2023) & (K Units)

Table 57. Key Market Drivers & Growth Opportunities of Stainless Steel Brain Scraper

Table 58. Key Market Challenges & Risks of Stainless Steel Brain Scraper

Table 59. Key Industry Trends of Stainless Steel Brain Scraper

Table 60. Stainless Steel Brain Scraper Raw Material

Table 61. Key Suppliers of Raw Materials

Table 62. Stainless Steel Brain Scraper Distributors List

Table 63. Stainless Steel Brain Scraper Customer List

Table 64. Global Stainless Steel Brain Scraper Sales Forecast by Region (2024-2029) & (K Units)

Table 65. Global Stainless Steel Brain Scraper Revenue Forecast by Region (2024-2029) & (\$ millions)

Table 66. Americas Stainless Steel Brain Scraper Sales Forecast by Country



(2024-2029) & (K Units)

Table 67. Americas Stainless Steel Brain Scraper Revenue Forecast by Country (2024-2029) & (\$ millions)

Table 68. APAC Stainless Steel Brain Scraper Sales Forecast by Region (2024-2029) & (K Units)

Table 69. APAC Stainless Steel Brain Scraper Revenue Forecast by Region (2024-2029) & (\$ millions)

Table 70. Europe Stainless Steel Brain Scraper Sales Forecast by Country (2024-2029) & (K Units)

Table 71. Europe Stainless Steel Brain Scraper Revenue Forecast by Country (2024-2029) & (\$ millions)

Table 72. Middle East & Africa Stainless Steel Brain Scraper Sales Forecast by Country (2024-2029) & (K Units)

Table 73. Middle East & Africa Stainless Steel Brain Scraper Revenue Forecast by Country (2024-2029) & (\$ millions)

Table 74. Global Stainless Steel Brain Scraper Sales Forecast by Type (2024-2029) & (K Units)

Table 75. Global Stainless Steel Brain Scraper Revenue Forecast by Type (2024-2029) & (\$ Millions)

Table 76. Global Stainless Steel Brain Scraper Sales Forecast by Application (2024-2029) & (K Units)

Table 77. Global Stainless Steel Brain Scraper Revenue Forecast by Application (2024-2029) & (\$ Millions)

Table 78. B.Braun Basic Information, Stainless Steel Brain Scraper Manufacturing Base, Sales Area and Its Competitors

Table 79. B.Braun Stainless Steel Brain Scraper Product Portfolios and Specifications

Table 80. B.Braun Stainless Steel Brain Scraper Sales (K Units), Revenue (\$ Million), Price (US\$/Unit) and Gross Margin (2018-2023)

Table 81. B.Braun Main Business

Table 82. B.Braun Latest Developments

Table 83. Surtex Instruments Limited Basic Information, Stainless Steel Brain Scraper Manufacturing Base, Sales Area and Its Competitors

Table 84. Surtex Instruments Limited Stainless Steel Brain Scraper Product Portfolios and Specifications

Table 85. Surtex Instruments Limited Stainless Steel Brain Scraper Sales (K Units),

Revenue (\$ Million), Price (US\$/Unit) and Gross Margin (2018-2023)

Table 86. Surtex Instruments Limited Main Business

Table 87. Surtex Instruments Limited Latest Developments

Table 88. Trudell Healthcare Solutions Inc. Basic Information, Stainless Steel Brain



Scraper Manufacturing Base, Sales Area and Its Competitors

Table 89. Trudell Healthcare Solutions Inc. Stainless Steel Brain Scraper Product Portfolios and Specifications

Table 90. Trudell Healthcare Solutions Inc. Stainless Steel Brain Scraper Sales (K Units), Revenue (\$ Million), Price (US\$/Unit) and Gross Margin (2018-2023)

Table 91. Trudell Healthcare Solutions Inc. Main Business

Table 92. Trudell Healthcare Solutions Inc. Latest Developments

Table 93. Integra LifeSciences Basic Information, Stainless Steel Brain Scraper Manufacturing Base, Sales Area and Its Competitors

Table 94. Integra LifeSciences Stainless Steel Brain Scraper Product Portfolios and Specifications

Table 95. Integra LifeSciences Stainless Steel Brain Scraper Sales (K Units), Revenue (\$ Million), Price (US\$/Unit) and Gross Margin (2018-2023)

Table 96. Integra LifeSciences Main Business

Table 97. Integra LifeSciences Latest Developments

Table 98. Novo Surgical Inc. Basic Information, Stainless Steel Brain Scraper Manufacturing Base, Sales Area and Its Competitors

Table 99. Novo Surgical Inc. Stainless Steel Brain Scraper Product Portfolios and Specifications

Table 100. Novo Surgical Inc. Stainless Steel Brain Scraper Sales (K Units), Revenue (\$ Million), Price (US\$/Unit) and Gross Margin (2018-2023)

Table 101. Novo Surgical Inc. Main Business

Table 102. Novo Surgical Inc. Latest Developments

Table 103. Surgimax Instruments Limited Basic Information, Stainless Steel Brain Scraper Manufacturing Base, Sales Area and Its Competitors

Table 104. Surgimax Instruments Limited Stainless Steel Brain Scraper Product Portfolios and Specifications

Table 105. Surgimax Instruments Limited Stainless Steel Brain Scraper Sales (K Units), Revenue (\$ Million), Price (US\$/Unit) and Gross Margin (2018-2023)

Table 106. Surgimax Instruments Limited Main Business

Table 107. Surgimax Instruments Limited Latest Developments

Table 108. Sklar Surgical Instruments Basic Information, Stainless Steel Brain Scraper Manufacturing Base, Sales Area and Its Competitors

Table 109. Sklar Surgical Instruments Stainless Steel Brain Scraper Product Portfolios and Specifications

Table 110. Sklar Surgical Instruments Stainless Steel Brain Scraper Sales (K Units),

Revenue (\$ Million), Price (US\$/Unit) and Gross Margin (2018-2023)

Table 111. Sklar Surgical Instruments Main Business

Table 112. Sklar Surgical Instruments Latest Developments



Table 113. New Med Instruments Basic Information, Stainless Steel Brain Scraper Manufacturing Base, Sales Area and Its Competitors

Table 114. New Med Instruments Stainless Steel Brain Scraper Product Portfolios and Specifications

Table 115. New Med Instruments Stainless Steel Brain Scraper Sales (K Units),

Revenue (\$ Million), Price (US\$/Unit) and Gross Margin (2018-2023)

Table 116. New Med Instruments Main Business

Table 117. New Med Instruments Latest Developments

Table 118. Medikrebs Basic Information, Stainless Steel Brain Scraper Manufacturing

Base, Sales Area and Its Competitors

Table 119. Medikrebs Stainless Steel Brain Scraper Product Portfolios and Specifications

Table 120. Medikrebs Stainless Steel Brain Scraper Sales (K Units), Revenue (\$

Million), Price (US\$/Unit) and Gross Margin (2018-2023)

Table 121. Medikrebs Main Business

Table 122. Medikrebs Latest Developments

Table 123. Acumen Surgical Private Limited Basic Information, Stainless Steel Brain Scraper Manufacturing Base, Sales Area and Its Competitors

Table 124 Acumen Surgical Private Limited Stainless Steel Brain

Table 124. Acumen Surgical Private Limited Stainless Steel Brain Scraper Product Portfolios and Specifications

Table 125. Acumen Surgical Private Limited Stainless Steel Brain Scraper Sales (K

Units), Revenue (\$ Million), Price (US\$/Unit) and Gross Margin (2018-2023)

Table 126. Acumen Surgical Private Limited Main Business

Table 127. Acumen Surgical Private Limited Latest Developments

Table 128. BD Basic Information, Stainless Steel Brain Scraper Manufacturing Base,

Sales Area and Its Competitors

Table 129. BD Stainless Steel Brain Scraper Product Portfolios and Specifications

Table 130. BD Stainless Steel Brain Scraper Sales (K Units), Revenue (\$ Million), Price

(US\$/Unit) and Gross Margin (2018-2023)

Table 131. BD Main Business

Table 132. BD Latest Developments

Table 133. Teleflex Basic Information, Stainless Steel Brain Scraper Manufacturing

Base, Sales Area and Its Competitors

Table 134. Teleflex Stainless Steel Brain Scraper Product Portfolios and Specifications

Table 135. Teleflex Stainless Steel Brain Scraper Sales (K Units), Revenue (\$ Million),

Price (US\$/Unit) and Gross Margin (2018-2023)

Table 136. Teleflex Main Business

Table 137. Teleflex Latest Developments

Table 138. Medtronic Basic Information, Stainless Steel Brain Scraper Manufacturing



Base, Sales Area and Its Competitors

Table 139. Medtronic Stainless Steel Brain Scraper Product Portfolios and Specifications

Table 140. Medtronic Stainless Steel Brain Scraper Sales (K Units), Revenue (\$ Million), Price (US\$/Unit) and Gross Margin (2018-2023)

Table 141. Medtronic Main Business

Table 142. Medtronic Latest Developments

Table 143. Thompson Surgical Basic Information, Stainless Steel Brain Scraper Manufacturing Base, Sales Area and Its Competitors

Table 144. Thompson Surgical Stainless Steel Brain Scraper Product Portfolios and Specifications

Table 145. Thompson Surgical Stainless Steel Brain Scraper Sales (K Units), Revenue (\$ Million), Price (US\$/Unit) and Gross Margin (2018-2023)

Table 146. Thompson Surgical Main Business

Table 147. Thompson Surgical Latest Developments



List Of Figures

LIST OF FIGURES

- Figure 1. Picture of Stainless Steel Brain Scraper
- Figure 2. Stainless Steel Brain Scraper Report Years Considered
- Figure 3. Research Objectives
- Figure 4. Research Methodology
- Figure 5. Research Process and Data Source
- Figure 6. Global Stainless Steel Brain Scraper Sales Growth Rate 2018-2029 (K Units)
- Figure 7. Global Stainless Steel Brain Scraper Revenue Growth Rate 2018-2029 (\$ Millions)
- Figure 8. Stainless Steel Brain Scraper Sales by Region (2018, 2022 & 2029) & (\$ Millions)
- Figure 9. Product Picture of Disposable
- Figure 10. Product Picture of Reusable
- Figure 11. Global Stainless Steel Brain Scraper Sales Market Share by Type in 2022
- Figure 12. Global Stainless Steel Brain Scraper Revenue Market Share by Type (2018-2023)
- Figure 13. Stainless Steel Brain Scraper Consumed in Hospital
- Figure 14. Global Stainless Steel Brain Scraper Market: Hospital (2018-2023) & (K Units)
- Figure 15. Stainless Steel Brain Scraper Consumed in Brain Clinic
- Figure 16. Global Stainless Steel Brain Scraper Market: Brain Clinic (2018-2023) & (K Units)
- Figure 17. Stainless Steel Brain Scraper Consumed in Animal Hospital
- Figure 18. Global Stainless Steel Brain Scraper Market: Animal Hospital (2018-2023) & (K Units)
- Figure 19. Stainless Steel Brain Scraper Consumed in Others
- Figure 20. Global Stainless Steel Brain Scraper Market: Others (2018-2023) & (K Units)
- Figure 21. Global Stainless Steel Brain Scraper Sales Market Share by Application (2022)
- Figure 22. Global Stainless Steel Brain Scraper Revenue Market Share by Application in 2022
- Figure 23. Stainless Steel Brain Scraper Sales Market by Company in 2022 (K Units)
- Figure 24. Global Stainless Steel Brain Scraper Sales Market Share by Company in 2022
- Figure 25. Stainless Steel Brain Scraper Revenue Market by Company in 2022 (\$ Million)



- Figure 26. Global Stainless Steel Brain Scraper Revenue Market Share by Company in 2022
- Figure 27. Global Stainless Steel Brain Scraper Sales Market Share by Geographic Region (2018-2023)
- Figure 28. Global Stainless Steel Brain Scraper Revenue Market Share by Geographic Region in 2022
- Figure 29. Americas Stainless Steel Brain Scraper Sales 2018-2023 (K Units)
- Figure 30. Americas Stainless Steel Brain Scraper Revenue 2018-2023 (\$ Millions)
- Figure 31. APAC Stainless Steel Brain Scraper Sales 2018-2023 (K Units)
- Figure 32. APAC Stainless Steel Brain Scraper Revenue 2018-2023 (\$ Millions)
- Figure 33. Europe Stainless Steel Brain Scraper Sales 2018-2023 (K Units)
- Figure 34. Europe Stainless Steel Brain Scraper Revenue 2018-2023 (\$ Millions)
- Figure 35. Middle East & Africa Stainless Steel Brain Scraper Sales 2018-2023 (K Units)
- Figure 36. Middle East & Africa Stainless Steel Brain Scraper Revenue 2018-2023 (\$ Millions)
- Figure 37. Americas Stainless Steel Brain Scraper Sales Market Share by Country in 2022
- Figure 38. Americas Stainless Steel Brain Scraper Revenue Market Share by Country in 2022
- Figure 39. Americas Stainless Steel Brain Scraper Sales Market Share by Type (2018-2023)
- Figure 40. Americas Stainless Steel Brain Scraper Sales Market Share by Application (2018-2023)
- Figure 41. United States Stainless Steel Brain Scraper Revenue Growth 2018-2023 (\$ Millions)
- Figure 42. Canada Stainless Steel Brain Scraper Revenue Growth 2018-2023 (\$ Millions)
- Figure 43. Mexico Stainless Steel Brain Scraper Revenue Growth 2018-2023 (\$ Millions)
- Figure 44. Brazil Stainless Steel Brain Scraper Revenue Growth 2018-2023 (\$ Millions)
- Figure 45. APAC Stainless Steel Brain Scraper Sales Market Share by Region in 2022
- Figure 46. APAC Stainless Steel Brain Scraper Revenue Market Share by Regions in 2022
- Figure 47. APAC Stainless Steel Brain Scraper Sales Market Share by Type (2018-2023)
- Figure 48. APAC Stainless Steel Brain Scraper Sales Market Share by Application (2018-2023)
- Figure 49. China Stainless Steel Brain Scraper Revenue Growth 2018-2023 (\$ Millions)



- Figure 50. Japan Stainless Steel Brain Scraper Revenue Growth 2018-2023 (\$ Millions)
- Figure 51. South Korea Stainless Steel Brain Scraper Revenue Growth 2018-2023 (\$ Millions)
- Figure 52. Southeast Asia Stainless Steel Brain Scraper Revenue Growth 2018-2023 (\$ Millions)
- Figure 53. India Stainless Steel Brain Scraper Revenue Growth 2018-2023 (\$ Millions)
- Figure 54. Australia Stainless Steel Brain Scraper Revenue Growth 2018-2023 (\$ Millions)
- Figure 55. China Taiwan Stainless Steel Brain Scraper Revenue Growth 2018-2023 (\$ Millions)
- Figure 56. Europe Stainless Steel Brain Scraper Sales Market Share by Country in 2022
- Figure 57. Europe Stainless Steel Brain Scraper Revenue Market Share by Country in 2022
- Figure 58. Europe Stainless Steel Brain Scraper Sales Market Share by Type (2018-2023)
- Figure 59. Europe Stainless Steel Brain Scraper Sales Market Share by Application (2018-2023)
- Figure 60. Germany Stainless Steel Brain Scraper Revenue Growth 2018-2023 (\$ Millions)
- Figure 61. France Stainless Steel Brain Scraper Revenue Growth 2018-2023 (\$ Millions)
- Figure 62. UK Stainless Steel Brain Scraper Revenue Growth 2018-2023 (\$ Millions)
- Figure 63. Italy Stainless Steel Brain Scraper Revenue Growth 2018-2023 (\$ Millions)
- Figure 64. Russia Stainless Steel Brain Scraper Revenue Growth 2018-2023 (\$ Millions)
- Figure 65. Middle East & Africa Stainless Steel Brain Scraper Sales Market Share by Country in 2022
- Figure 66. Middle East & Africa Stainless Steel Brain Scraper Revenue Market Share by Country in 2022
- Figure 67. Middle East & Africa Stainless Steel Brain Scraper Sales Market Share by Type (2018-2023)
- Figure 68. Middle East & Africa Stainless Steel Brain Scraper Sales Market Share by Application (2018-2023)
- Figure 69. Egypt Stainless Steel Brain Scraper Revenue Growth 2018-2023 (\$ Millions)
- Figure 70. South Africa Stainless Steel Brain Scraper Revenue Growth 2018-2023 (\$ Millions)
- Figure 71. Israel Stainless Steel Brain Scraper Revenue Growth 2018-2023 (\$ Millions)
- Figure 72. Turkey Stainless Steel Brain Scraper Revenue Growth 2018-2023 (\$



Millions)

Figure 73. GCC Country Stainless Steel Brain Scraper Revenue Growth 2018-2023 (\$ Millions)

Figure 74. Manufacturing Cost Structure Analysis of Stainless Steel Brain Scraper in 2022

Figure 75. Manufacturing Process Analysis of Stainless Steel Brain Scraper

Figure 76. Industry Chain Structure of Stainless Steel Brain Scraper

Figure 77. Channels of Distribution

Figure 78. Global Stainless Steel Brain Scraper Sales Market Forecast by Region (2024-2029)

Figure 79. Global Stainless Steel Brain Scraper Revenue Market Share Forecast by Region (2024-2029)

Figure 80. Global Stainless Steel Brain Scraper Sales Market Share Forecast by Type (2024-2029)

Figure 81. Global Stainless Steel Brain Scraper Revenue Market Share Forecast by Type (2024-2029)

Figure 82. Global Stainless Steel Brain Scraper Sales Market Share Forecast by Application (2024-2029)

Figure 83. Global Stainless Steel Brain Scraper Revenue Market Share Forecast by Application (2024-2029)



I would like to order

Product name: Global Stainless Steel Brain Scraper Market Growth 2023-2029

Product link: https://marketpublishers.com/r/G215D806B844EN.html

Price: US\$ 3,660.00 (Single User License / Electronic Delivery)

If you want to order Corporate License or Hard Copy, please, contact our Customer

Service:

info@marketpublishers.com

Payment

To pay by Credit Card (Visa, MasterCard, American Express, PayPal), please, click button on product page https://marketpublishers.com/r/G215D806B844EN.html

To pay by Wire Transfer, please, fill in your contact details in the form below:

First name:	
Last name:	
Email:	
Company:	
Address:	
City:	
Zip code:	
Country:	
Tel:	
Fax:	
Your message:	
	**All fields are required
	Custumer signature

To place an order via fax simply print this form, fill in the information below and fax the completed form to +44 20 7900 3970

& Conditions at https://marketpublishers.com/docs/terms.html

Please, note that by ordering from marketpublishers.com you are agreeing to our Terms