

# Global Stab Jackets Market Growth 2023-2029

https://marketpublishers.com/r/G692EFFC98FBEN.html

Date: November 2023

Pages: 131

Price: US\$ 3,660.00 (Single User License)

ID: G692EFFC98FBEN

## **Abstracts**

The report requires updating with new data and is sent in 48 hours after order is placed.

According to our LPI (LP Information) latest study, the global Stab Jackets market size was valued at US\$ million in 2022. With growing demand in downstream market, the Stab Jackets is forecast to a readjusted size of US\$ million by 2029 with a CAGR of % during review period.

The research report highlights the growth potential of the global Stab Jackets market. Stab Jackets are expected to show stable growth in the future market. However, product differentiation, reducing costs, and supply chain optimization remain crucial for the widespread adoption of Stab Jackets. Market players need to invest in research and development, forge strategic partnerships, and align their offerings with evolving consumer preferences to capitalize on the immense opportunities presented by the Stab Jackets market.

A buoyancy compensator (BC), also called a buoyancy control device (BCD), stabilizer, stabilisor, stab jacket, wing or adjustable buoyancy life jacket (ABLJ), depending on design, is a type of diving equipment which is worn by divers to establish neutral buoyancy underwater and positive buoyancy at the surface, when needed.

## **Key Features:**

The report on Stab Jackets market reflects various aspects and provide valuable insights into the industry.

Market Size and Growth: The research report provide an overview of the current size and growth of the Stab Jackets market. It may include historical data, market segmentation by Type (e.g., Variable Volume Type, Variable Density Type), and



regional breakdowns.

Market Drivers and Challenges: The report can identify and analyse the factors driving the growth of the Stab Jackets market, such as government regulations, environmental concerns, technological advancements, and changing consumer preferences. It can also highlight the challenges faced by the industry, including infrastructure limitations, range anxiety, and high upfront costs.

Competitive Landscape: The research report provides analysis of the competitive landscape within the Stab Jackets market. It includes profiles of key players, their market share, strategies, and product offerings. The report can also highlight emerging players and their potential impact on the market.

Technological Developments: The research report can delve into the latest technological developments in the Stab Jackets industry. This include advancements in Stab Jackets technology, Stab Jackets new entrants, Stab Jackets new investment, and other innovations that are shaping the future of Stab Jackets.

Downstream Procumbent Preference: The report can shed light on customer procumbent behaviour and adoption trends in the Stab Jackets market. It includes factors influencing customer 'purchasing decisions, preferences for Stab Jackets product.

Government Policies and Incentives: The research report analyse the impact of government policies and incentives on the Stab Jackets market. This may include an assessment of regulatory frameworks, subsidies, tax incentives, and other measures aimed at promoting Stab Jackets market. The report also evaluates the effectiveness of these policies in driving market growth.

Environmental Impact and Sustainability: The research report assess the environmental impact and sustainability aspects of the Stab Jackets market.

Market Forecasts and Future Outlook: Based on the analysis conducted, the research report provide market forecasts and outlook for the Stab Jackets industry. This includes projections of market size, growth rates, regional trends, and predictions on technological advancements and policy developments.

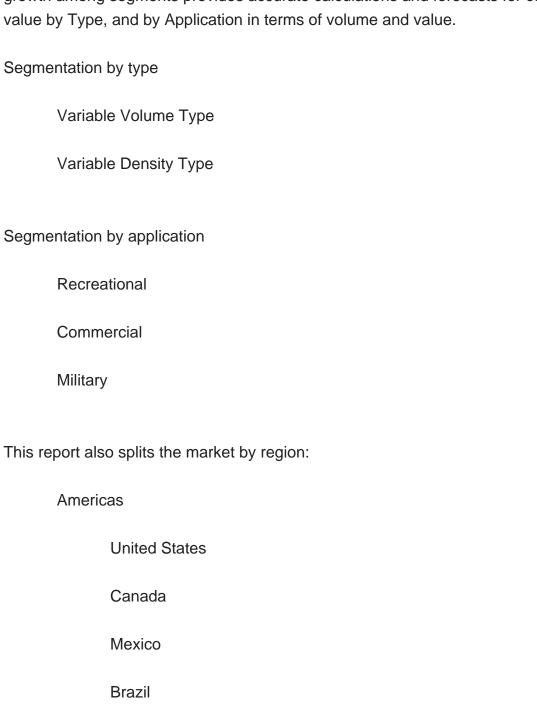
Recommendations and Opportunities: The report conclude with recommendations for industry stakeholders, policymakers, and investors. It highlights potential opportunities



for market players to capitalize on emerging trends, overcome challenges, and contribute to the growth and development of the Stab Jackets market.

Market Segmentation:

Stab Jackets market is split by Type and by Application. For the period 2018-2029, the growth among segments provides accurate calculations and forecasts for consumption value by Type, and by Application in terms of volume and value.



**APAC** 





The below companies that are profiled have been selected based on inputs gathered from primary experts and analyzing the company's coverage, product portfolio, its



marke	et penetration.	
	Aqua Lung	
	Scubapro	
	Mares	
	Cressi	
	Zeagle	
	Apeks	
	Hollis	
	Atomic Aquatics	
	Oceanic	
	TUSA	
	Sherwood Scuba	
	SEAC	
	Beuchat	
	Dive System	
	O'Neill	
	HOG (Halcyon)	
	XDeep	
	Sub Gear	
	Genesis	



Key Questions Addressed in this Report

What is the 10-year outlook for the global Stab Jackets market?

What factors are driving Stab Jackets market growth, globally and by region?

Which technologies are poised for the fastest growth by market and region?

How do Stab Jackets market opportunities vary by end market size?

How does Stab Jackets break out type, application?



## **Contents**

The report requires updating with new data and is sent in 48 hours after order is placed.

According to our LPI (LP Information) latest study, the global Stab Jackets market size was valued at US\$ million in 2022. With growing demand in downstream market, the Stab Jackets is forecast to a readjusted size of US\$ million by 2029 with a CAGR of % during review period.

The research report highlights the growth potential of the global Stab Jackets market. Stab Jackets are expected to show stable growth in the future market. However, product differentiation, reducing costs, and supply chain optimization remain crucial for the widespread adoption of Stab Jackets. Market players need to invest in research and development, forge strategic partnerships, and align their offerings with evolving consumer preferences to capitalize on the immense opportunities presented by the Stab Jackets market.

A buoyancy compensator (BC), also called a buoyancy control device (BCD), stabilizer, stabilisor, stab jacket, wing or adjustable buoyancy life jacket (ABLJ), depending on design, is a type of diving equipment which is worn by divers to establish neutral buoyancy underwater and positive buoyancy at the surface, when needed.

## Key Features:

The report on Stab Jackets market reflects various aspects and provide valuable insights into the industry.

Market Size and Growth: The research report provide an overview of the current size and growth of the Stab Jackets market. It may include historical data, market segmentation by Type (e.g., Variable Volume Type, Variable Density Type), and regional breakdowns.

Market Drivers and Challenges: The report can identify and analyse the factors driving the growth of the Stab Jackets market, such as government regulations, environmental concerns, technological advancements, and changing consumer preferences. It can also highlight the challenges faced by the industry, including infrastructure limitations, range anxiety, and high upfront costs.



Competitive Landscape: The research report provides analysis of the competitive landscape within the Stab Jackets market. It includes profiles of key players, their market share, strategies, and product offerings. The report can also highlight emerging players and their potential impact on the market.

Technological Developments: The research report can delve into the latest technological developments in the Stab Jackets industry. This include advancements in Stab Jackets technology, Stab Jackets new entrants, Stab Jackets new investment, and other innovations that are shaping the future of Stab Jackets.

Downstream Procumbent Preference: The report can shed light on customer procumbent behaviour and adoption trends in the Stab Jackets market. It includes factors influencing customer ' purchasing decisions, preferences for Stab Jackets product.

Government Policies and Incentives: The research report analyse the impact of government policies and incentives on the Stab Jackets market. This may include an assessment of regulatory frameworks, subsidies, tax incentives, and other measures aimed at promoting Stab Jackets market. The report also evaluates the effectiveness of these policies in driving market growth.

Environmental Impact and Sustainability: The research report assess the environmental impact and sustainability aspects of the Stab Jackets market.

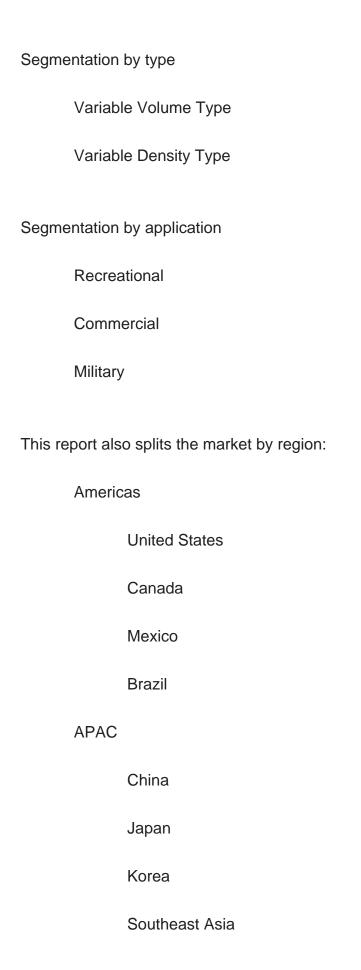
Market Forecasts and Future Outlook: Based on the analysis conducted, the research report provide market forecasts and outlook for the Stab Jackets industry. This includes projections of market size, growth rates, regional trends, and predictions on technological advancements and policy developments.

Recommendations and Opportunities: The report conclude with recommendations for industry stakeholders, policymakers, and investors. It highlights potential opportunities for market players to capitalize on emerging trends, overcome challenges, and contribute to the growth and development of the Stab Jackets market.

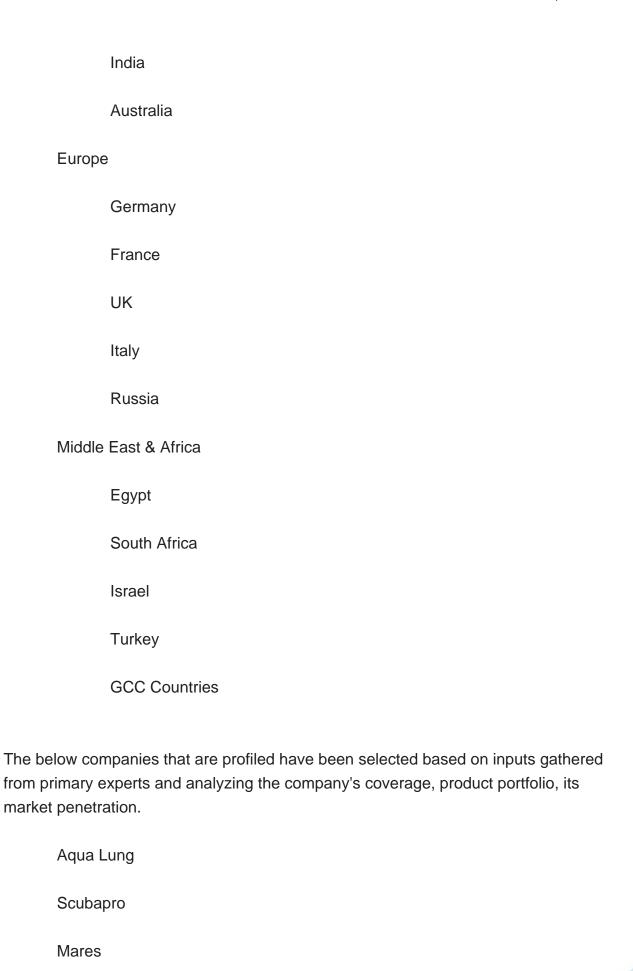
#### Market Segmentation:

Stab Jackets market is split by Type and by Application. For the period 2018-2029, the growth among segments provides accurate calculations and forecasts for consumption value by Type, and by Application in terms of volume and value.

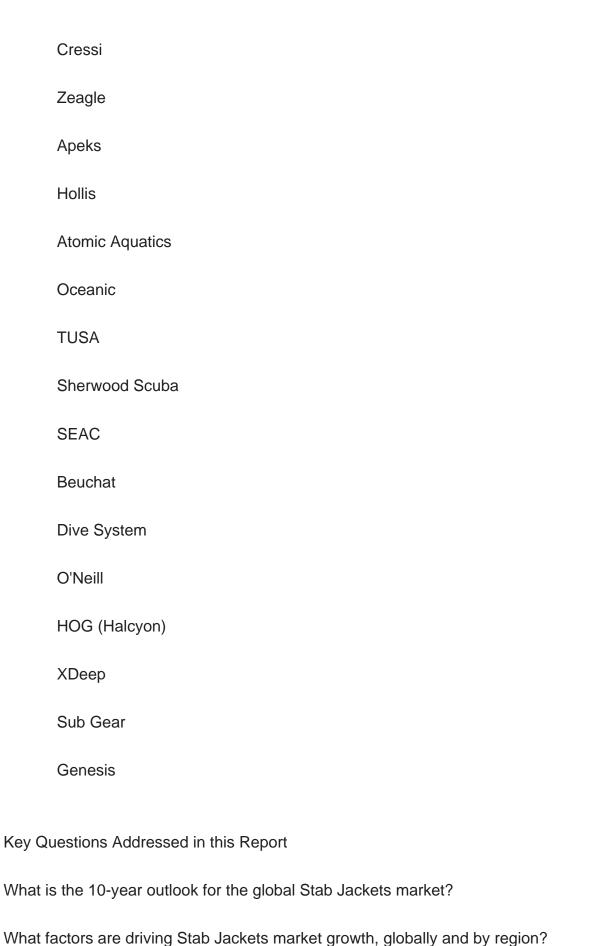














Which technologies are poised for the fastest growth by market and region?

How do Stab Jackets market opportunities vary by end market size?

How does Stab Jackets break out type, application?



## **List Of Tables**

#### LIST OF TABLES

- Table 1. Stab Jackets Annual Sales CAGR by Geographic Region (2018, 2022 & 2029) & (\$ millions)
- Table 2. Stab Jackets Annual Sales CAGR by Country/Region (2018, 2022 & 2029) & (\$ millions)
- Table 3. Major Players of Variable Volume Type
- Table 4. Major Players of Variable Density Type
- Table 5. Global Stab Jackets Sales by Type (2018-2023) & (K Units)
- Table 6. Global Stab Jackets Sales Market Share by Type (2018-2023)
- Table 7. Global Stab Jackets Revenue by Type (2018-2023) & (\$ million)
- Table 8. Global Stab Jackets Revenue Market Share by Type (2018-2023)
- Table 9. Global Stab Jackets Sale Price by Type (2018-2023) & (US\$/Unit)
- Table 10. Global Stab Jackets Sales by Application (2018-2023) & (K Units)
- Table 11. Global Stab Jackets Sales Market Share by Application (2018-2023)
- Table 12. Global Stab Jackets Revenue by Application (2018-2023)
- Table 13. Global Stab Jackets Revenue Market Share by Application (2018-2023)
- Table 14. Global Stab Jackets Sale Price by Application (2018-2023) & (US\$/Unit)
- Table 15. Global Stab Jackets Sales by Company (2018-2023) & (K Units)
- Table 16. Global Stab Jackets Sales Market Share by Company (2018-2023)
- Table 17. Global Stab Jackets Revenue by Company (2018-2023) (\$ Millions)
- Table 18. Global Stab Jackets Revenue Market Share by Company (2018-2023)
- Table 19. Global Stab Jackets Sale Price by Company (2018-2023) & (US\$/Unit)
- Table 20. Key Manufacturers Stab Jackets Producing Area Distribution and Sales Area
- Table 21. Players Stab Jackets Products Offered
- Table 22. Stab Jackets Concentration Ratio (CR3, CR5 and CR10) & (2018-2023)
- Table 23. New Products and Potential Entrants
- Table 24. Mergers & Acquisitions, Expansion
- Table 25. Global Stab Jackets Sales by Geographic Region (2018-2023) & (K Units)
- Table 26. Global Stab Jackets Sales Market Share Geographic Region (2018-2023)
- Table 27. Global Stab Jackets Revenue by Geographic Region (2018-2023) & (\$ millions)
- Table 28. Global Stab Jackets Revenue Market Share by Geographic Region (2018-2023)
- Table 29. Global Stab Jackets Sales by Country/Region (2018-2023) & (K Units)
- Table 30. Global Stab Jackets Sales Market Share by Country/Region (2018-2023)
- Table 31. Global Stab Jackets Revenue by Country/Region (2018-2023) & (\$ millions)



- Table 32. Global Stab Jackets Revenue Market Share by Country/Region (2018-2023)
- Table 33. Americas Stab Jackets Sales by Country (2018-2023) & (K Units)
- Table 34. Americas Stab Jackets Sales Market Share by Country (2018-2023)
- Table 35. Americas Stab Jackets Revenue by Country (2018-2023) & (\$ Millions)
- Table 36. Americas Stab Jackets Revenue Market Share by Country (2018-2023)
- Table 37. Americas Stab Jackets Sales by Type (2018-2023) & (K Units)
- Table 38. Americas Stab Jackets Sales by Application (2018-2023) & (K Units)
- Table 39. APAC Stab Jackets Sales by Region (2018-2023) & (K Units)
- Table 40. APAC Stab Jackets Sales Market Share by Region (2018-2023)
- Table 41. APAC Stab Jackets Revenue by Region (2018-2023) & (\$ Millions)
- Table 42. APAC Stab Jackets Revenue Market Share by Region (2018-2023)
- Table 43. APAC Stab Jackets Sales by Type (2018-2023) & (K Units)
- Table 44. APAC Stab Jackets Sales by Application (2018-2023) & (K Units)
- Table 45. Europe Stab Jackets Sales by Country (2018-2023) & (K Units)
- Table 46. Europe Stab Jackets Sales Market Share by Country (2018-2023)
- Table 47. Europe Stab Jackets Revenue by Country (2018-2023) & (\$ Millions)
- Table 48. Europe Stab Jackets Revenue Market Share by Country (2018-2023)
- Table 49. Europe Stab Jackets Sales by Type (2018-2023) & (K Units)
- Table 50. Europe Stab Jackets Sales by Application (2018-2023) & (K Units)
- Table 51. Middle East & Africa Stab Jackets Sales by Country (2018-2023) & (K Units)
- Table 52. Middle East & Africa Stab Jackets Sales Market Share by Country (2018-2023)
- Table 53. Middle East & Africa Stab Jackets Revenue by Country (2018-2023) & (\$ Millions)
- Table 54. Middle East & Africa Stab Jackets Revenue Market Share by Country (2018-2023)
- Table 55. Middle East & Africa Stab Jackets Sales by Type (2018-2023) & (K Units)
- Table 56. Middle East & Africa Stab Jackets Sales by Application (2018-2023) & (K Units)
- Table 57. Key Market Drivers & Growth Opportunities of Stab Jackets
- Table 58. Key Market Challenges & Risks of Stab Jackets
- Table 59. Key Industry Trends of Stab Jackets
- Table 60. Stab Jackets Raw Material
- Table 61. Key Suppliers of Raw Materials
- Table 62. Stab Jackets Distributors List
- Table 63. Stab Jackets Customer List
- Table 64. Global Stab Jackets Sales Forecast by Region (2024-2029) & (K Units)
- Table 65. Global Stab Jackets Revenue Forecast by Region (2024-2029) & (\$ millions)
- Table 66. Americas Stab Jackets Sales Forecast by Country (2024-2029) & (K Units)



- Table 67. Americas Stab Jackets Revenue Forecast by Country (2024-2029) & (\$ millions)
- Table 68. APAC Stab Jackets Sales Forecast by Region (2024-2029) & (K Units)
- Table 69. APAC Stab Jackets Revenue Forecast by Region (2024-2029) & (\$ millions)
- Table 70. Europe Stab Jackets Sales Forecast by Country (2024-2029) & (K Units)
- Table 71. Europe Stab Jackets Revenue Forecast by Country (2024-2029) & (\$ millions)
- Table 72. Middle East & Africa Stab Jackets Sales Forecast by Country (2024-2029) & (K Units)
- Table 73. Middle East & Africa Stab Jackets Revenue Forecast by Country (2024-2029) & (\$ millions)
- Table 74. Global Stab Jackets Sales Forecast by Type (2024-2029) & (K Units)
- Table 75. Global Stab Jackets Revenue Forecast by Type (2024-2029) & (\$ Millions)
- Table 76. Global Stab Jackets Sales Forecast by Application (2024-2029) & (K Units)
- Table 77. Global Stab Jackets Revenue Forecast by Application (2024-2029) & (\$ Millions)
- Table 78. Aqua Lung Basic Information, Stab Jackets Manufacturing Base, Sales Area and Its Competitors
- Table 79. Aqua Lung Stab Jackets Product Portfolios and Specifications
- Table 80. Aqua Lung Stab Jackets Sales (K Units), Revenue (\$ Million), Price (US\$/Unit) and Gross Margin (2018-2023)
- Table 81. Aqua Lung Main Business
- Table 82. Aqua Lung Latest Developments
- Table 83. Scubapro Basic Information, Stab Jackets Manufacturing Base, Sales Area and Its Competitors
- Table 84. Scubapro Stab Jackets Product Portfolios and Specifications
- Table 85. Scubapro Stab Jackets Sales (K Units), Revenue (\$ Million), Price (US\$/Unit) and Gross Margin (2018-2023)
- Table 86. Scubapro Main Business
- Table 87. Scubapro Latest Developments
- Table 88. Mares Basic Information, Stab Jackets Manufacturing Base, Sales Area and Its Competitors
- Table 89. Mares Stab Jackets Product Portfolios and Specifications
- Table 90. Mares Stab Jackets Sales (K Units), Revenue (\$ Million), Price (US\$/Unit) and Gross Margin (2018-2023)
- Table 91. Mares Main Business
- Table 92. Mares Latest Developments
- Table 93. Cressi Basic Information, Stab Jackets Manufacturing Base, Sales Area and Its Competitors



Table 94. Cressi Stab Jackets Product Portfolios and Specifications

Table 95. Cressi Stab Jackets Sales (K Units), Revenue (\$ Million), Price (US\$/Unit) and Gross Margin (2018-2023)

Table 96. Cressi Main Business

Table 97. Cressi Latest Developments

Table 98. Zeagle Basic Information, Stab Jackets Manufacturing Base, Sales Area and Its Competitors

Table 99. Zeagle Stab Jackets Product Portfolios and Specifications

Table 100. Zeagle Stab Jackets Sales (K Units), Revenue (\$ Million), Price (US\$/Unit) and Gross Margin (2018-2023)

Table 101. Zeagle Main Business

Table 102. Zeagle Latest Developments

Table 103. Apeks Basic Information, Stab Jackets Manufacturing Base, Sales Area and Its Competitors

Table 104. Apeks Stab Jackets Product Portfolios and Specifications

Table 105. Apeks Stab Jackets Sales (K Units), Revenue (\$ Million), Price (US\$/Unit) and Gross Margin (2018-2023)

Table 106. Apeks Main Business

Table 107. Apeks Latest Developments

Table 108. Hollis Basic Information, Stab Jackets Manufacturing Base, Sales Area and Its Competitors

Table 109. Hollis Stab Jackets Product Portfolios and Specifications

Table 110. Hollis Stab Jackets Sales (K Units), Revenue (\$ Million), Price (US\$/Unit) and Gross Margin (2018-2023)

Table 111. Hollis Main Business

Table 112. Hollis Latest Developments

Table 113. Atomic Aquatics Basic Information, Stab Jackets Manufacturing Base, Sales Area and Its Competitors

Table 114. Atomic Aquatics Stab Jackets Product Portfolios and Specifications

Table 115. Atomic Aquatics Stab Jackets Sales (K Units), Revenue (\$ Million), Price (US\$/Unit) and Gross Margin (2018-2023)

Table 116. Atomic Aquatics Main Business

Table 117. Atomic Aquatics Latest Developments

Table 118. Oceanic Basic Information, Stab Jackets Manufacturing Base, Sales Area and Its Competitors

Table 119. Oceanic Stab Jackets Product Portfolios and Specifications

Table 120. Oceanic Stab Jackets Sales (K Units), Revenue (\$ Million), Price (US\$/Unit) and Gross Margin (2018-2023)

Table 121. Oceanic Main Business



Table 122. Oceanic Latest Developments

Table 123. TUSA Basic Information, Stab Jackets Manufacturing Base, Sales Area and Its Competitors

Table 124. TUSA Stab Jackets Product Portfolios and Specifications

Table 125. TUSA Stab Jackets Sales (K Units), Revenue (\$ Million), Price (US\$/Unit) and Gross Margin (2018-2023)

Table 126. TUSA Main Business

Table 127. TUSA Latest Developments

Table 128. Sherwood Scuba Basic Information, Stab Jackets Manufacturing Base,

Sales Area and Its Competitors

Table 129. Sherwood Scuba Stab Jackets Product Portfolios and Specifications

Table 130. Sherwood Scuba Stab Jackets Sales (K Units), Revenue (\$ Million), Price

(US\$/Unit) and Gross Margin (2018-2023)

Table 131. Sherwood Scuba Main Business

Table 132. Sherwood Scuba Latest Developments

Table 133. SEAC Basic Information, Stab Jackets Manufacturing Base, Sales Area and Its Competitors

Table 134. SEAC Stab Jackets Product Portfolios and Specifications

Table 135. SEAC Stab Jackets Sales (K Units), Revenue (\$ Million), Price (US\$/Unit) and Gross Margin (2018-2023)

Table 136. SEAC Main Business

Table 137. SEAC Latest Developments

Table 138. Beuchat Basic Information, Stab Jackets Manufacturing Base, Sales Area and Its Competitors

Table 139. Beuchat Stab Jackets Product Portfolios and Specifications

Table 140. Beuchat Stab Jackets Sales (K Units), Revenue (\$ Million), Price (US\$/Unit) and Gross Margin (2018-2023)

Table 141. Beuchat Main Business

Table 142. Beuchat Latest Developments

Table 143. Dive System Basic Information, Stab Jackets Manufacturing Base, Sales Area and Its Competitors

Table 144. Dive System Stab Jackets Product Portfolios and Specifications

Table 145. Dive System Stab Jackets Sales (K Units), Revenue (\$ Million), Price

(US\$/Unit) and Gross Margin (2018-2023)

Table 146. Dive System Main Business

Table 147. Dive System Latest Developments

Table 148. O'Neill Basic Information, Stab Jackets Manufacturing Base, Sales Area and Its Competitors

Table 149. O'Neill Stab Jackets Product Portfolios and Specifications



Table 150. O'Neill Stab Jackets Sales (K Units), Revenue (\$ Million), Price (US\$/Unit) and Gross Margin (2018-2023)

Table 151. O'Neill Main Business

Table 152. O'Neill Latest Developments

Table 153. HOG (Halcyon) Basic Information, Stab Jackets Manufacturing Base, Sales Area and Its Competitors

Table 154. HOG (Halcyon) Stab Jackets Product Portfolios and Specifications

Table 155. HOG (Halcyon) Stab Jackets Sales (K Units), Revenue (\$ Million), Price

(US\$/Unit) and Gross Margin (2018-2023)

Table 156. HOG (Halcyon) Main Business

Table 157. HOG (Halcyon) Latest Developments

Table 158. XDeep Basic Information, Stab Jackets Manufacturing Base, Sales Area and Its Competitors

Table 159. XDeep Stab Jackets Product Portfolios and Specifications

Table 160. XDeep Stab Jackets Sales (K Units), Revenue (\$ Million), Price (US\$/Unit) and Gross Margin (2018-2023)

Table 161. XDeep Main Business

Table 162. XDeep Latest Developments

Table 163. Sub Gear Basic Information, Stab Jackets Manufacturing Base, Sales Area and Its Competitors

Table 164. Sub Gear Stab Jackets Product Portfolios and Specifications

Table 165. Sub Gear Stab Jackets Sales (K Units), Revenue (\$ Million), Price

(US\$/Unit) and Gross Margin (2018-2023)

Table 166. Sub Gear Main Business

Table 167. Sub Gear Latest Developments

Table 168. Genesis Basic Information, Stab Jackets Manufacturing Base, Sales Area and Its Competitors

Table 169. Genesis Stab Jackets Product Portfolios and Specifications

Table 170. Genesis Stab Jackets Sales (K Units), Revenue (\$ Million), Price (US\$/Unit) and Gross Margin (2018-2023)

Table 171. Genesis Main Business

Table 172. Genesis Latest Developments



# **List Of Figures**

#### LIST OF FIGURES

- Figure 1. Picture of Stab Jackets
- Figure 2. Stab Jackets Report Years Considered
- Figure 3. Research Objectives
- Figure 4. Research Methodology
- Figure 5. Research Process and Data Source
- Figure 6. Global Stab Jackets Sales Growth Rate 2018-2029 (K Units)
- Figure 7. Global Stab Jackets Revenue Growth Rate 2018-2029 (\$ Millions)
- Figure 8. Stab Jackets Sales by Region (2018, 2022 & 2029) & (\$ Millions)
- Figure 9. Product Picture of Variable Volume Type
- Figure 10. Product Picture of Variable Density Type
- Figure 11. Global Stab Jackets Sales Market Share by Type in 2022
- Figure 12. Global Stab Jackets Revenue Market Share by Type (2018-2023)
- Figure 13. Stab Jackets Consumed in Recreational
- Figure 14. Global Stab Jackets Market: Recreational (2018-2023) & (K Units)
- Figure 15. Stab Jackets Consumed in Commercial
- Figure 16. Global Stab Jackets Market: Commercial (2018-2023) & (K Units)
- Figure 17. Stab Jackets Consumed in Military
- Figure 18. Global Stab Jackets Market: Military (2018-2023) & (K Units)
- Figure 19. Global Stab Jackets Sales Market Share by Application (2022)
- Figure 20. Global Stab Jackets Revenue Market Share by Application in 2022
- Figure 21. Stab Jackets Sales Market by Company in 2022 (K Units)
- Figure 22. Global Stab Jackets Sales Market Share by Company in 2022
- Figure 23. Stab Jackets Revenue Market by Company in 2022 (\$ Million)
- Figure 24. Global Stab Jackets Revenue Market Share by Company in 2022
- Figure 25. Global Stab Jackets Sales Market Share by Geographic Region (2018-2023)
- Figure 26. Global Stab Jackets Revenue Market Share by Geographic Region in 2022
- Figure 27. Americas Stab Jackets Sales 2018-2023 (K Units)
- Figure 28. Americas Stab Jackets Revenue 2018-2023 (\$ Millions)
- Figure 29. APAC Stab Jackets Sales 2018-2023 (K Units)
- Figure 30. APAC Stab Jackets Revenue 2018-2023 (\$ Millions)
- Figure 31. Europe Stab Jackets Sales 2018-2023 (K Units)
- Figure 32. Europe Stab Jackets Revenue 2018-2023 (\$ Millions)
- Figure 33. Middle East & Africa Stab Jackets Sales 2018-2023 (K Units)
- Figure 34. Middle East & Africa Stab Jackets Revenue 2018-2023 (\$ Millions)
- Figure 35. Americas Stab Jackets Sales Market Share by Country in 2022



- Figure 36. Americas Stab Jackets Revenue Market Share by Country in 2022
- Figure 37. Americas Stab Jackets Sales Market Share by Type (2018-2023)
- Figure 38. Americas Stab Jackets Sales Market Share by Application (2018-2023)
- Figure 39. United States Stab Jackets Revenue Growth 2018-2023 (\$ Millions)
- Figure 40. Canada Stab Jackets Revenue Growth 2018-2023 (\$ Millions)
- Figure 41. Mexico Stab Jackets Revenue Growth 2018-2023 (\$ Millions)
- Figure 42. Brazil Stab Jackets Revenue Growth 2018-2023 (\$ Millions)
- Figure 43. APAC Stab Jackets Sales Market Share by Region in 2022
- Figure 44. APAC Stab Jackets Revenue Market Share by Regions in 2022
- Figure 45. APAC Stab Jackets Sales Market Share by Type (2018-2023)
- Figure 46. APAC Stab Jackets Sales Market Share by Application (2018-2023)
- Figure 47. China Stab Jackets Revenue Growth 2018-2023 (\$ Millions)
- Figure 48. Japan Stab Jackets Revenue Growth 2018-2023 (\$ Millions)
- Figure 49. South Korea Stab Jackets Revenue Growth 2018-2023 (\$ Millions)
- Figure 50. Southeast Asia Stab Jackets Revenue Growth 2018-2023 (\$ Millions)
- Figure 51. India Stab Jackets Revenue Growth 2018-2023 (\$ Millions)
- Figure 52. Australia Stab Jackets Revenue Growth 2018-2023 (\$ Millions)
- Figure 53. China Taiwan Stab Jackets Revenue Growth 2018-2023 (\$ Millions)
- Figure 54. Europe Stab Jackets Sales Market Share by Country in 2022
- Figure 55. Europe Stab Jackets Revenue Market Share by Country in 2022
- Figure 56. Europe Stab Jackets Sales Market Share by Type (2018-2023)
- Figure 57. Europe Stab Jackets Sales Market Share by Application (2018-2023)
- Figure 58. Germany Stab Jackets Revenue Growth 2018-2023 (\$ Millions)
- Figure 59. France Stab Jackets Revenue Growth 2018-2023 (\$ Millions)
- Figure 60. UK Stab Jackets Revenue Growth 2018-2023 (\$ Millions)
- Figure 61. Italy Stab Jackets Revenue Growth 2018-2023 (\$ Millions)
- Figure 62. Russia Stab Jackets Revenue Growth 2018-2023 (\$ Millions)
- Figure 63. Middle East & Africa Stab Jackets Sales Market Share by Country in 2022
- Figure 64. Middle East & Africa Stab Jackets Revenue Market Share by Country in 2022
- Figure 65. Middle East & Africa Stab Jackets Sales Market Share by Type (2018-2023)
- Figure 66. Middle East & Africa Stab Jackets Sales Market Share by Application (2018-2023)
- Figure 67. Egypt Stab Jackets Revenue Growth 2018-2023 (\$ Millions)
- Figure 68. South Africa Stab Jackets Revenue Growth 2018-2023 (\$ Millions)
- Figure 69. Israel Stab Jackets Revenue Growth 2018-2023 (\$ Millions)
- Figure 70. Turkey Stab Jackets Revenue Growth 2018-2023 (\$ Millions)
- Figure 71. GCC Country Stab Jackets Revenue Growth 2018-2023 (\$ Millions)
- Figure 72. Manufacturing Cost Structure Analysis of Stab Jackets in 2022



- Figure 73. Manufacturing Process Analysis of Stab Jackets
- Figure 74. Industry Chain Structure of Stab Jackets
- Figure 75. Channels of Distribution
- Figure 76. Global Stab Jackets Sales Market Forecast by Region (2024-2029)
- Figure 77. Global Stab Jackets Revenue Market Share Forecast by Region (2024-2029)
- Figure 78. Global Stab Jackets Sales Market Share Forecast by Type (2024-2029)
- Figure 79. Global Stab Jackets Revenue Market Share Forecast by Type (2024-2029)
- Figure 80. Global Stab Jackets Sales Market Share Forecast by Application (2024-2029)
- Figure 81. Global Stab Jackets Revenue Market Share Forecast by Application (2024-2029)



## I would like to order

Product name: Global Stab Jackets Market Growth 2023-2029

Product link: <a href="https://marketpublishers.com/r/G692EFFC98FBEN.html">https://marketpublishers.com/r/G692EFFC98FBEN.html</a>

Price: US\$ 3,660.00 (Single User License / Electronic Delivery)

If you want to order Corporate License or Hard Copy, please, contact our Customer

Service:

info@marketpublishers.com

## **Payment**

To pay by Credit Card (Visa, MasterCard, American Express, PayPal), please, click button on product page <a href="https://marketpublishers.com/r/G692EFFC98FBEN.html">https://marketpublishers.com/r/G692EFFC98FBEN.html</a>

To pay by Wire Transfer, please, fill in your contact details in the form below:

First name:		
Last name:		
Email:		
Company:		
Address:		
City:		
Zip code:		
Country:		
Tel:		
Fax:		
Your message:		
	**All fields are required	
	Custumer signature	

Please, note that by ordering from marketpublishers.com you are agreeing to our Terms & Conditions at <a href="https://marketpublishers.com/docs/terms.html">https://marketpublishers.com/docs/terms.html</a>

To place an order via fax simply print this form, fill in the information below and fax the completed form to +44 20 7900 3970