

# Global Spraydecks Market Growth 2024-2030

https://marketpublishers.com/r/GD16250FA65EEN.html

Date: August 2024

Pages: 115

Price: US\$ 3,660.00 (Single User License)

ID: GD16250FA65EEN

# **Abstracts**

The report requires updating with new data and is sent in 48 hours after order is placed.

According to our LPI (LP Information) latest study, the global Spraydecks market size was valued at US\$ million in 2023. With growing demand in downstream market, the Spraydecks is forecast to a readjusted size of US\$ million by 2030 with a CAGR of % during review period.

The research report highlights the growth potential of the global Spraydecks market. Spraydecks are expected to show stable growth in the future market. However, product differentiation, reducing costs, and supply chain optimization remain crucial for the widespread adoption of Spraydecks. Market players need to invest in research and development, forge strategic partnerships, and align their offerings with evolving consumer preferences to capitalize on the immense opportunities presented by the Spraydecks market.

A spraydeck is a flexible waterproof cover for a boat (in particular for a kayak or a canoe) with holes for the passengers' waists. Spraydecks are used to prevent water from entering the boat while allowing passengers to paddle or row. Spraydecks are used in breaking waves, on whitewater, in inclement weather, and in splashy sports. An alternative is the tuilik.

# Key Features:

The report on Spraydecks market reflects various aspects and provide valuable insights into the industry.

Market Size and Growth: The research report provide an overview of the current size and growth of the Spraydecks market. It may include historical data, market



segmentation by Type (e.g., Nylon, Neoprene), and regional breakdowns.

Market Drivers and Challenges: The report can identify and analyse the factors driving the growth of the Spraydecks market, such as government regulations, environmental concerns, technological advancements, and changing consumer preferences. It can also highlight the challenges faced by the industry, including infrastructure limitations, range anxiety, and high upfront costs.

Competitive Landscape: The research report provides analysis of the competitive landscape within the Spraydecks market. It includes profiles of key players, their market share, strategies, and product offerings. The report can also highlight emerging players and their potential impact on the market.

Technological Developments: The research report can delve into the latest technological developments in the Spraydecks industry. This include advancements in Spraydecks technology, Spraydecks new entrants, Spraydecks new investment, and other innovations that are shaping the future of Spraydecks.

Downstream Procumbent Preference: The report can shed light on customer procumbent behaviour and adoption trends in the Spraydecks market. It includes factors influencing customer 'purchasing decisions, preferences for Spraydecks product.

Government Policies and Incentives: The research report analyse the impact of government policies and incentives on the Spraydecks market. This may include an assessment of regulatory frameworks, subsidies, tax incentives, and other measures aimed at promoting Spraydecks market. The report also evaluates the effectiveness of these policies in driving market growth.

Environmental Impact and Sustainability: The research report assess the environmental impact and sustainability aspects of the Spraydecks market.

Market Forecasts and Future Outlook: Based on the analysis conducted, the research report provide market forecasts and outlook for the Spraydecks industry. This includes projections of market size, growth rates, regional trends, and predictions on technological advancements and policy developments.

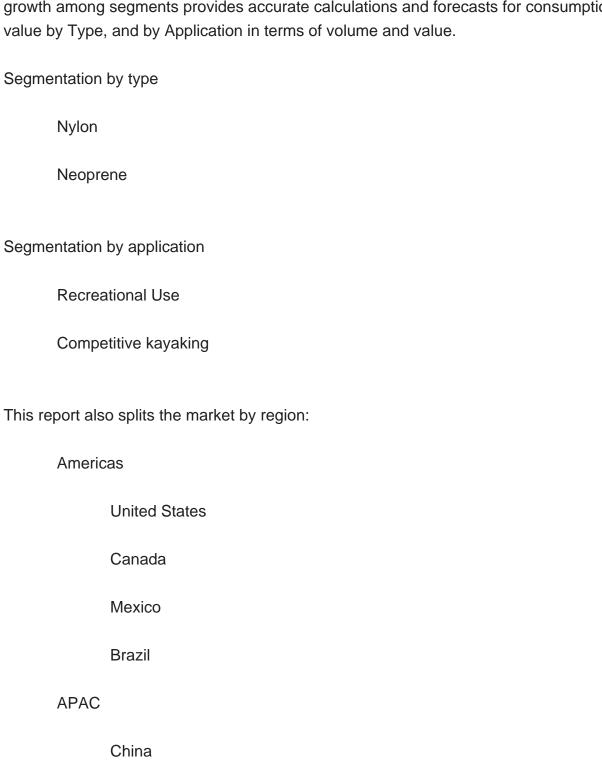
Recommendations and Opportunities: The report conclude with recommendations for industry stakeholders, policymakers, and investors. It highlights potential opportunities for market players to capitalize on emerging trends, overcome challenges, and



contribute to the growth and development of the Spraydecks market.

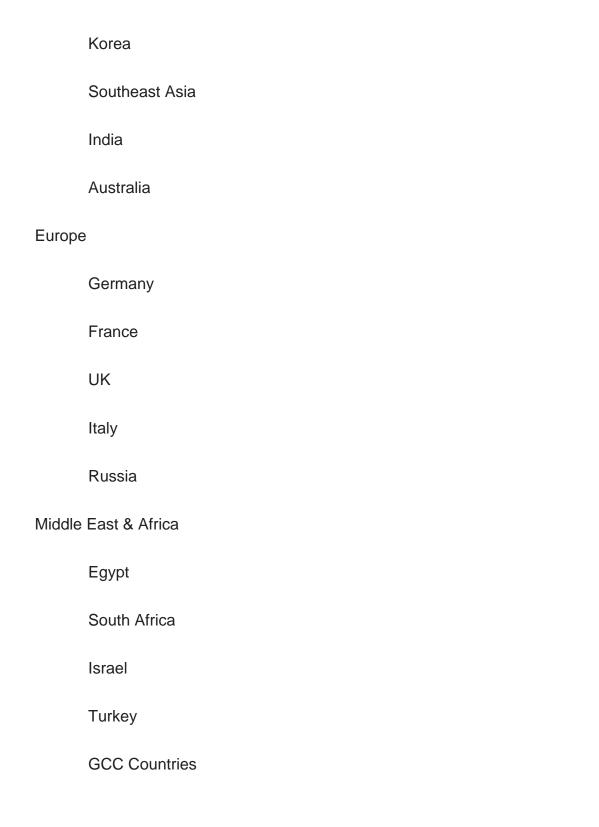
Market Segmentation:

Spraydecks market is split by Type and by Application. For the period 2019-2030, the growth among segments provides accurate calculations and forecasts for consumption



Japan

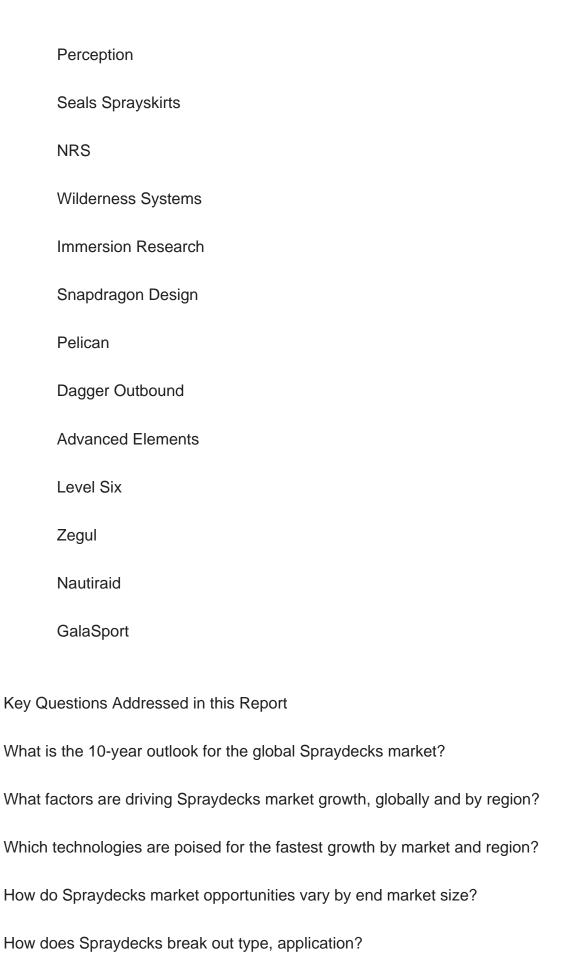




The below companies that are profiled have been selected based on inputs gathered from primary experts and analyzing the company's coverage, product portfolio, its market penetration.

Attwood







# **Contents**

#### 1 SCOPE OF THE REPORT

- 1.1 Market Introduction
- 1.2 Years Considered
- 1.3 Research Objectives
- 1.4 Market Research Methodology
- 1.5 Research Process and Data Source
- 1.6 Economic Indicators
- 1.7 Currency Considered
- 1.8 Market Estimation Caveats

## **2 EXECUTIVE SUMMARY**

- 2.1 World Market Overview
  - 2.1.1 Global Spraydecks Annual Sales 2019-2030
- 2.1.2 World Current & Future Analysis for Spraydecks by Geographic Region, 2019, 2023 & 2030
- 2.1.3 World Current & Future Analysis for Spraydecks by Country/Region, 2019, 2023& 2030
- 2.2 Spraydecks Segment by Type
  - 2.2.1 Nylon
  - 2.2.2 Neoprene
- 2.3 Spraydecks Sales by Type
  - 2.3.1 Global Spraydecks Sales Market Share by Type (2019-2024)
  - 2.3.2 Global Spraydecks Revenue and Market Share by Type (2019-2024)
  - 2.3.3 Global Spraydecks Sale Price by Type (2019-2024)
- 2.4 Spraydecks Segment by Application
  - 2.4.1 Recreational Use
  - 2.4.2 Competitive kayaking
- 2.5 Spraydecks Sales by Application
  - 2.5.1 Global Spraydecks Sale Market Share by Application (2019-2024)
  - 2.5.2 Global Spraydecks Revenue and Market Share by Application (2019-2024)
  - 2.5.3 Global Spraydecks Sale Price by Application (2019-2024)

# **3 GLOBAL SPRAYDECKS BY COMPANY**

3.1 Global Spraydecks Breakdown Data by Company



- 3.1.1 Global Spraydecks Annual Sales by Company (2019-2024)
- 3.1.2 Global Spraydecks Sales Market Share by Company (2019-2024)
- 3.2 Global Spraydecks Annual Revenue by Company (2019-2024)
  - 3.2.1 Global Spraydecks Revenue by Company (2019-2024)
  - 3.2.2 Global Spraydecks Revenue Market Share by Company (2019-2024)
- 3.3 Global Spraydecks Sale Price by Company
- 3.4 Key Manufacturers Spraydecks Producing Area Distribution, Sales Area, Product Type
- 3.4.1 Key Manufacturers Spraydecks Product Location Distribution
- 3.4.2 Players Spraydecks Products Offered
- 3.5 Market Concentration Rate Analysis
  - 3.5.1 Competition Landscape Analysis
  - 3.5.2 Concentration Ratio (CR3, CR5 and CR10) & (2019-2024)
- 3.6 New Products and Potential Entrants
- 3.7 Mergers & Acquisitions, Expansion

#### 4 WORLD HISTORIC REVIEW FOR SPRAYDECKS BY GEOGRAPHIC REGION

- 4.1 World Historic Spraydecks Market Size by Geographic Region (2019-2024)
- 4.1.1 Global Spraydecks Annual Sales by Geographic Region (2019-2024)
- 4.1.2 Global Spraydecks Annual Revenue by Geographic Region (2019-2024)
- 4.2 World Historic Spraydecks Market Size by Country/Region (2019-2024)
  - 4.2.1 Global Spraydecks Annual Sales by Country/Region (2019-2024)
- 4.2.2 Global Spraydecks Annual Revenue by Country/Region (2019-2024)
- 4.3 Americas Spraydecks Sales Growth
- 4.4 APAC Spraydecks Sales Growth
- 4.5 Europe Spraydecks Sales Growth
- 4.6 Middle East & Africa Spraydecks Sales Growth

#### **5 AMERICAS**

- 5.1 Americas Spraydecks Sales by Country
- 5.1.1 Americas Spraydecks Sales by Country (2019-2024)
- 5.1.2 Americas Spraydecks Revenue by Country (2019-2024)
- 5.2 Americas Spraydecks Sales by Type
- 5.3 Americas Spraydecks Sales by Application
- 5.4 United States
- 5.5 Canada
- 5.6 Mexico



## 5.7 Brazil

## 6 APAC

- 6.1 APAC Spraydecks Sales by Region
  - 6.1.1 APAC Spraydecks Sales by Region (2019-2024)
  - 6.1.2 APAC Spraydecks Revenue by Region (2019-2024)
- 6.2 APAC Spraydecks Sales by Type
- 6.3 APAC Spraydecks Sales by Application
- 6.4 China
- 6.5 Japan
- 6.6 South Korea
- 6.7 Southeast Asia
- 6.8 India
- 6.9 Australia
- 6.10 China Taiwan

#### **7 EUROPE**

- 7.1 Europe Spraydecks by Country
  - 7.1.1 Europe Spraydecks Sales by Country (2019-2024)
  - 7.1.2 Europe Spraydecks Revenue by Country (2019-2024)
- 7.2 Europe Spraydecks Sales by Type
- 7.3 Europe Spraydecks Sales by Application
- 7.4 Germany
- 7.5 France
- 7.6 UK
- 7.7 Italy
- 7.8 Russia

# **8 MIDDLE EAST & AFRICA**

- 8.1 Middle East & Africa Spraydecks by Country
  - 8.1.1 Middle East & Africa Spraydecks Sales by Country (2019-2024)
  - 8.1.2 Middle East & Africa Spraydecks Revenue by Country (2019-2024)
- 8.2 Middle East & Africa Spraydecks Sales by Type
- 8.3 Middle East & Africa Spraydecks Sales by Application
- 8.4 Egypt
- 8.5 South Africa



- 8.6 Israel
- 8.7 Turkey
- 8.8 GCC Countries

# 9 MARKET DRIVERS, CHALLENGES AND TRENDS

- 9.1 Market Drivers & Growth Opportunities
- 9.2 Market Challenges & Risks
- 9.3 Industry Trends

## 10 MANUFACTURING COST STRUCTURE ANALYSIS

- 10.1 Raw Material and Suppliers
- 10.2 Manufacturing Cost Structure Analysis of Spraydecks
- 10.3 Manufacturing Process Analysis of Spraydecks
- 10.4 Industry Chain Structure of Spraydecks

# 11 MARKETING, DISTRIBUTORS AND CUSTOMER

- 11.1 Sales Channel
  - 11.1.1 Direct Channels
  - 11.1.2 Indirect Channels
- 11.2 Spraydecks Distributors
- 11.3 Spraydecks Customer

## 12 WORLD FORECAST REVIEW FOR SPRAYDECKS BY GEOGRAPHIC REGION

- 12.1 Global Spraydecks Market Size Forecast by Region
  - 12.1.1 Global Spraydecks Forecast by Region (2025-2030)
- 12.1.2 Global Spraydecks Annual Revenue Forecast by Region (2025-2030)
- 12.2 Americas Forecast by Country
- 12.3 APAC Forecast by Region
- 12.4 Europe Forecast by Country
- 12.5 Middle East & Africa Forecast by Country
- 12.6 Global Spraydecks Forecast by Type
- 12.7 Global Spraydecks Forecast by Application

#### 13 KEY PLAYERS ANALYSIS



## 13.1 Attwood

- 13.1.1 Attwood Company Information
- 13.1.2 Attwood Spraydecks Product Portfolios and Specifications
- 13.1.3 Attwood Spraydecks Sales, Revenue, Price and Gross Margin (2019-2024)
- 13.1.4 Attwood Main Business Overview
- 13.1.5 Attwood Latest Developments
- 13.2 Perception
  - 13.2.1 Perception Company Information
  - 13.2.2 Perception Spraydecks Product Portfolios and Specifications
  - 13.2.3 Perception Spraydecks Sales, Revenue, Price and Gross Margin (2019-2024)
  - 13.2.4 Perception Main Business Overview
  - 13.2.5 Perception Latest Developments
- 13.3 Seals Sprayskirts
  - 13.3.1 Seals Sprayskirts Company Information
  - 13.3.2 Seals Sprayskirts Spraydecks Product Portfolios and Specifications
- 13.3.3 Seals Sprayskirts Spraydecks Sales, Revenue, Price and Gross Margin (2019-2024)
  - 13.3.4 Seals Sprayskirts Main Business Overview
  - 13.3.5 Seals Sprayskirts Latest Developments

# 13.4 NRS

- 13.4.1 NRS Company Information
- 13.4.2 NRS Spraydecks Product Portfolios and Specifications
- 13.4.3 NRS Spraydecks Sales, Revenue, Price and Gross Margin (2019-2024)
- 13.4.4 NRS Main Business Overview
- 13.4.5 NRS Latest Developments
- 13.5 Wilderness Systems
  - 13.5.1 Wilderness Systems Company Information
  - 13.5.2 Wilderness Systems Spraydecks Product Portfolios and Specifications
- 13.5.3 Wilderness Systems Spraydecks Sales, Revenue, Price and Gross Margin (2019-2024)
  - 13.5.4 Wilderness Systems Main Business Overview
  - 13.5.5 Wilderness Systems Latest Developments
- 13.6 Immersion Research
  - 13.6.1 Immersion Research Company Information
  - 13.6.2 Immersion Research Spraydecks Product Portfolios and Specifications
- 13.6.3 Immersion Research Spraydecks Sales, Revenue, Price and Gross Margin (2019-2024)
  - 13.6.4 Immersion Research Main Business Overview
  - 13.6.5 Immersion Research Latest Developments



- 13.7 Snapdragon Design
  - 13.7.1 Snapdragon Design Company Information
  - 13.7.2 Snapdragon Design Spraydecks Product Portfolios and Specifications
- 13.7.3 Snapdragon Design Spraydecks Sales, Revenue, Price and Gross Margin (2019-2024)
  - 13.7.4 Snapdragon Design Main Business Overview
  - 13.7.5 Snapdragon Design Latest Developments
- 13.8 Pelican
  - 13.8.1 Pelican Company Information
  - 13.8.2 Pelican Spraydecks Product Portfolios and Specifications
  - 13.8.3 Pelican Spraydecks Sales, Revenue, Price and Gross Margin (2019-2024)
  - 13.8.4 Pelican Main Business Overview
  - 13.8.5 Pelican Latest Developments
- 13.9 Dagger Outbound
  - 13.9.1 Dagger Outbound Company Information
  - 13.9.2 Dagger Outbound Spraydecks Product Portfolios and Specifications
- 13.9.3 Dagger Outbound Spraydecks Sales, Revenue, Price and Gross Margin (2019-2024)
  - 13.9.4 Dagger Outbound Main Business Overview
  - 13.9.5 Dagger Outbound Latest Developments
- 13.10 Advanced Elements
  - 13.10.1 Advanced Elements Company Information
  - 13.10.2 Advanced Elements Spraydecks Product Portfolios and Specifications
- 13.10.3 Advanced Elements Spraydecks Sales, Revenue, Price and Gross Margin (2019-2024)
  - 13.10.4 Advanced Elements Main Business Overview
  - 13.10.5 Advanced Elements Latest Developments
- 13.11 Level Six
  - 13.11.1 Level Six Company Information
  - 13.11.2 Level Six Spraydecks Product Portfolios and Specifications
  - 13.11.3 Level Six Spraydecks Sales, Revenue, Price and Gross Margin (2019-2024)
  - 13.11.4 Level Six Main Business Overview
  - 13.11.5 Level Six Latest Developments
- 13.12 Zegul
  - 13.12.1 Zegul Company Information
  - 13.12.2 Zegul Spraydecks Product Portfolios and Specifications
  - 13.12.3 Zegul Spraydecks Sales, Revenue, Price and Gross Margin (2019-2024)
  - 13.12.4 Zegul Main Business Overview
  - 13.12.5 Zegul Latest Developments



- 13.13 Nautiraid
  - 13.13.1 Nautiraid Company Information
  - 13.13.2 Nautiraid Spraydecks Product Portfolios and Specifications
  - 13.13.3 Nautiraid Spraydecks Sales, Revenue, Price and Gross Margin (2019-2024)
  - 13.13.4 Nautiraid Main Business Overview
- 13.13.5 Nautiraid Latest Developments
- 13.14 GalaSport
  - 13.14.1 GalaSport Company Information
  - 13.14.2 GalaSport Spraydecks Product Portfolios and Specifications
  - 13.14.3 GalaSport Spraydecks Sales, Revenue, Price and Gross Margin (2019-2024)
  - 13.14.4 GalaSport Main Business Overview
  - 13.14.5 GalaSport Latest Developments

## 14 RESEARCH FINDINGS AND CONCLUSION

## LIST OFTABLES

- Table 1. Spraydecks Annual Sales CAGR by Geographic Region (2019, 2023 & 2030) & (\$ millions)
- Table 2. Spraydecks Annual Sales CAGR by Country/Region (2019, 2023 & 2030) & (\$ millions)
- Table 3. Major Players of Nylon
- Table 4. Major Players of Neoprene
- Table 5. Global Spraydecks Sales by Type (2019-2024) & (K Units)
- Table 6. Global Spraydecks Sales Market Share byType (2019-2024)
- Table 7. Global Spraydecks Revenue by Type (2019-2024) & (\$ million)
- Table 8. Global Spraydecks Revenue Market Share by Type (2019-2024)
- Table 9. Global Spraydecks Sale Price by Type (2019-2024) & (US\$/Unit)
- Table 10. Global Spraydecks Sales by Application (2019-2024) & (K Units)
- Table 11. Global Spraydecks Sales Market Share by Application (2019-2024)
- Table 12. Global Spraydecks Revenue by Application (2019-2024)
- Table 13. Global Spraydecks Revenue Market Share by Application (2019-2024)
- Table 14. Global Spraydecks Sale Price by Application (2019-2024) & (US\$/Unit)
- Table 15. Global Spraydecks Sales by Company (2019-2024) & (K Units)
- Table 16. Global Spraydecks Sales Market Share by Company (2019-2024)
- Table 17. Global Spraydecks Revenue by Company (2019-2024) (\$ Millions)
- Table 18. Global Spraydecks Revenue Market Share by Company (2019-2024)
- Table 19. Global Spraydecks Sale Price by Company (2019-2024) & (US\$/Unit)



- Table 20. Key Manufacturers Spraydecks Producing Area Distribution and Sales Area
- Table 21. Players Spraydecks Products Offered
- Table 22. Spraydecks Concentration Ratio (CR3, CR5 and CR10) & (2019-2024)
- Table 23. New Products and Potential Entrants
- Table 24. Mergers & Acquisitions, Expansion
- Table 25. Global Spraydecks Sales by Geographic Region (2019-2024) & (K Units)
- Table 26. Global Spraydecks Sales Market Share Geographic Region (2019-2024)
- Table 27. Global Spraydecks Revenue by Geographic Region (2019-2024) & (\$ millions)
- Table 28. Global Spraydecks Revenue Market Share by Geographic Region (2019-2024)
- Table 29. Global Spraydecks Sales by Country/Region (2019-2024) & (K Units)
- Table 30. Global Spraydecks Sales Market Share by Country/Region (2019-2024)
- Table 31. Global Spraydecks Revenue by Country/Region (2019-2024) & (\$ millions)
- Table 32. Global Spraydecks Revenue Market Share by Country/Region (2019-2024)
- Table 33. Americas Spraydecks Sales by Country (2019-2024) & (K Units)
- Table 34. Americas Spraydecks Sales Market Share by Country (2019-2024)
- Table 35. Americas Spraydecks Revenue by Country (2019-2024) & (\$ Millions)
- Table 36. Americas Spraydecks Revenue Market Share by Country (2019-2024)
- Table 37. Americas Spraydecks Sales by Type (2019-2024) & (K Units)
- Table 38. Americas Spraydecks Sales by Application (2019-2024) & (K Units)
- Table 39. APAC Spraydecks Sales by Region (2019-2024) & (K Units)
- Table 40. APAC Spraydecks Sales Market Share by Region (2019-2024)
- Table 41. APAC Spraydecks Revenue by Region (2019-2024) & (\$ Millions)
- Table 42. APAC Spraydecks Revenue Market Share by Region (2019-2024)
- Table 43. APAC Spraydecks Sales byType (2019-2024) & (K Units)
- Table 44. APAC Spraydecks Sales by Application (2019-2024) & (K Units)
- Table 45. Europe Spraydecks Sales by Country (2019-2024) & (K Units)
- Table 46. Europe Spraydecks Sales Market Share by Country (2019-2024)
- Table 47. Europe Spraydecks Revenue by Country (2019-2024) & (\$ Millions)
- Table 48. Europe Spraydecks Revenue Market Share by Country (2019-2024)
- Table 49. Europe Spraydecks Sales by Type (2019-2024) & (K Units)
- Table 50. Europe Spraydecks Sales by Application (2019-2024) & (K Units)
- Table 51. Middle East & Africa Spraydecks Sales by Country (2019-2024) & (K Units)
- Table 52. Middle East & Africa Spraydecks Sales Market Share by Country (2019-2024)
- Table 53. Middle East & Africa Spraydecks Revenue by Country (2019-2024) & (\$ Millions)
- Table 54. Middle East & Africa Spraydecks Revenue Market Share by Country (2019-2024)



- Table 55. Middle East & Africa Spraydecks Sales by Type (2019-2024) & (K Units)
- Table 56. Middle East & Africa Spraydecks Sales by Application (2019-2024) & (K Units)
- Table 57. Key Market Drivers & Growth Opportunities of Spraydecks
- Table 58. Key Market Challenges & Risks of Spraydecks
- Table 59. Key IndustryTrends of Spraydecks
- Table 60. Spraydecks Raw Material
- Table 61. Key Suppliers of Raw Materials
- Table 62. Spraydecks Distributors List
- Table 63. Spraydecks Customer List
- Table 64. Global Spraydecks SalesForecast by Region (2025-2030) & (K Units)
- Table 65. Global Spraydecks RevenueForecast by Region (2025-2030) & (\$ millions)
- Table 66. Americas Spraydecks SalesForecast by Country (2025-2030) & (K Units)
- Table 67. Americas Spraydecks RevenueForecast by Country (2025-2030) & (\$ millions)
- Table 68. APAC Spraydecks SalesForecast by Region (2025-2030) & (K Units)
- Table 69. APAC Spraydecks RevenueForecast by Region (2025-2030) & (\$ millions)
- Table 70. Europe Spraydecks SalesForecast by Country (2025-2030) & (K Units)
- Table 71. Europe Spraydecks RevenueForecast by Country (2025-2030) & (\$ millions)
- Table 72. Middle East & Africa Spraydecks SalesForecast by Country (2025-2030) & (K Units)
- Table 73. Middle East & Africa Spraydecks RevenueForecast by Country (2025-2030) & (\$ millions)
- Table 74. Global Spraydecks SalesForecast byType (2025-2030) & (K Units)
- Table 75. Global Spraydecks RevenueForecast byType (2025-2030) & (\$ Millions)
- Table 76. Global Spraydecks SalesForecast by Application (2025-2030) & (K Units)
- Table 77. Global Spraydecks RevenueForecast by Application (2025-2030) & (\$ Millions)
- Table 78. Attwood Basic Information, Spraydecks Manufacturing Base, Sales Area and Its Competitors
- Table 79. Attwood Spraydecks Product Portfolios and Specifications
- Table 80. Attwood Spraydecks Sales (K Units), Revenue (\$ Million), Price (US\$/Unit) and Gross Margin (2019-2024)
- Table 81. Attwood Main Business
- Table 82. Attwood Latest Developments
- Table 83. Perception Basic Information, Spraydecks Manufacturing Base, Sales Area and Its Competitors
- Table 84. Perception Spraydecks Product Portfolios and Specifications
- Table 85. Perception Spraydecks Sales (K Units), Revenue (\$ Million), Price (US\$/Unit)



and Gross Margin (2019-2024)

Table 86. Perception Main Business

Table 87. Perception Latest Developments

Table 88. Seals Sprayskirts Basic Information, Spraydecks Manufacturing Base, Sales Area and Its Competitors

Table 89. Seals Sprayskirts Spraydecks Product Portfolios and Specifications

Table 90. Seals Sprayskirts Spraydecks Sales (K Units), Revenue (\$ Million), Price (US\$/Unit) and Gross Margin (2019-2024)

Table 91. Seals Sprayskirts Main Business

Table 92. Seals Sprayskirts Latest Developments

Table 93. NRS Basic Information, Spraydecks Manufacturing Base, Sales Area and Its Competitors

Table 94. NRS Spraydecks Product Portfolios and Specifications

Table 95. NRS Spraydecks Sales (K Units), Revenue (\$ Million), Price (US\$/Unit) and Gross Margin (2019-2024)

Table 96. NRS Main Business

Table 97. NRS Latest Developments

Table 98. Wilderness Systems Basic Information, Spraydecks Manufacturing Base,

Sales Area and Its Competitors

Table 99. Wilderness Systems Spraydecks Product Portfolios and Specifications

Table 100. Wilderness Systems Spraydecks Sales (K Units), Revenue (\$ Million), Price (US\$/Unit) and Gross Margin (2019-2024)

Table 101. Wilderness Systems Main Business

Table 102. Wilderness Systems Latest Developments

Table 103. Immersion Research Basic Information, Spraydecks Manufacturing Base,

Sales Area and Its Competitors

Table 104. Immersion Research Spraydecks Product Portfolios and Specifications

Table 105. Immersion Research Spraydecks Sales (K Units), Revenue (\$ Million), Price (US\$/Unit) and Gross Margin (2019-2024)

Table 106. Immersion Research Main Business

Table 107. Immersion Research Latest Developments

Table 108. Snapdragon Design Basic Information, Spraydecks Manufacturing Base,

Sales Area and Its Competitors

Table 109. Snapdragon Design Spraydecks Product Portfolios and Specifications

Table 110. Snapdragon Design Spraydecks Sales (K Units), Revenue (\$ Million), Price (US\$/Unit) and Gross Margin (2019-2024)

Table 111. Snapdragon Design Main Business

Table 112. Snapdragon Design Latest Developments

Table 113. Pelican Basic Information, Spraydecks Manufacturing Base, Sales Area and



# Its Competitors

- Table 114. Pelican Spraydecks Product Portfolios and Specifications
- Table 115. Pelican Spraydecks Sales (K Units), Revenue (\$ Million), Price (US\$/Unit) and Gross Margin (2019-2024)
- Table 116. Pelican Main Business
- Table 117. Pelican Latest Developments
- Table 118. Dagger Outbound Basic Information, Spraydecks Manufacturing Base, Sales Area and Its Competitors
- Table 119. Dagger Outbound Spraydecks Product Portfolios and Specifications
- Table 120. Dagger Outbound Spraydecks Sales (K Units), Revenue (\$ Million), Price (US\$/Unit) and Gross Margin (2019-2024)
- Table 121. Dagger Outbound Main Business
- Table 122. Dagger Outbound Latest Developments
- Table 123. Advanced Elements Basic Information, Spraydecks Manufacturing Base, Sales Area and Its Competitors
- Table 124. Advanced Elements Spraydecks Product Portfolios and Specifications
- Table 125. Advanced Elements Spraydecks Sales (K Units), Revenue (\$ Million), Price (US\$/Unit) and Gross Margin (2019-2024)
- Table 126. Advanced Elements Main Business
- Table 127. Advanced Elements Latest Developments
- Table 128. Level Six Basic Information, Spraydecks Manufacturing Base, Sales Area and Its Competitors
- Table 129. Level Six Spraydecks Product Portfolios and Specifications
- Table 130. Level Six Spraydecks Sales (K Units), Revenue (\$ Million), Price (US\$/Unit) and Gross Margin (2019-2024)
- Table 131. Level Six Main Business
- Table 132. Level Six Latest Developments
- Table 133. Zegul Basic Information, Spraydecks Manufacturing Base, Sales Area and Its Competitors
- Table 134. Zegul Spraydecks Product Portfolios and Specifications
- Table 135. Zegul Spraydecks Sales (K Units), Revenue (\$ Million), Price (US\$/Unit) and Gross Margin (2019-2024)
- Table 136. Zegul Main Business
- Table 137. Zegul Latest Developments
- Table 138. Nautiraid Basic Information, Spraydecks Manufacturing Base, Sales Area and Its Competitors
- Table 139. Nautiraid Spraydecks Product Portfolios and Specifications
- Table 140. Nautiraid Spraydecks Sales (K Units), Revenue (\$ Million), Price (US\$/Unit) and Gross Margin (2019-2024)



- Table 141. Nautiraid Main Business
- Table 142. Nautiraid Latest Developments
- Table 143. GalaSport Basic Information, Spraydecks Manufacturing Base, Sales Area and Its Competitors
- Table 144. GalaSport Spraydecks Product Portfolios and Specifications
- Table 145. GalaSport Spraydecks Sales (K Units), Revenue (\$ Million), Price (US\$/Unit)
- and Gross Margin (2019-2024)
- Table 146. GalaSport Main Business
- Table 147. GalaSport Latest Developments

## LIST OFFIGURES

- Figure 1. Picture of Spraydecks
- Figure 2. Spraydecks Report Years Considered
- Figure 3. Research Objectives
- Figure 4. Research Methodology
- Figure 5. Research Process and Data Source
- Figure 6. Global Spraydecks Sales Growth Rate 2019-2030 (K Units)
- Figure 7. Global Spraydecks Revenue Growth Rate 2019-2030 (\$ Millions)
- Figure 8. Spraydecks Sales by Region (2019, 2023 & 2030) & (\$ Millions)
- Figure 9. Product Picture of Nylon
- Figure 10. Product Picture of Neoprene
- Figure 11. Global Spraydecks Sales Market Share by Type in 2023
- Figure 12. Global Spraydecks Revenue Market Share by Type (2019-2024)
- Figure 13. Spraydecks Consumed in Recreational Use
- Figure 14. Global Spraydecks Market: Recreational Use (2019-2024) & (K Units)
- Figure 15. Spraydecks Consumed in Competitive kayaking
- Figure 16. Global Spraydecks Market: Competitive kayaking (2019-2024) & (K Units)
- Figure 17. Global Spraydecks Sales Market Share by Application (2023)
- Figure 18. Global Spraydecks Revenue Market Share by Application in 2023
- Figure 19. Spraydecks Sales Market by Company in 2023 (K Units)
- Figure 20. Global Spraydecks Sales Market Share by Company in 2023
- Figure 21. Spraydecks Revenue Market by Company in 2023 (\$ Million)
- Figure 22. Global Spraydecks Revenue Market Share by Company in 2023
- Figure 23. Global Spraydecks Sales Market Share by Geographic Region (2019-2024)
- Figure 24. Global Spraydecks Revenue Market Share by Geographic Region in 2023
- Figure 25. Americas Spraydecks Sales 2019-2024 (K Units)
- Figure 26. Americas Spraydecks Revenue 2019-2024 (\$ Millions)
- Figure 27. APAC Spraydecks Sales 2019-2024 (K Units)



- Figure 28. APAC Spraydecks Revenue 2019-2024 (\$ Millions)
- Figure 29. Europe Spraydecks Sales 2019-2024 (K Units)
- Figure 30. Europe Spraydecks Revenue 2019-2024 (\$ Millions)
- Figure 31. Middle East & Africa Spraydecks Sales 2019-2024 (K Units)
- Figure 32. Middle East & Africa Spraydecks Revenue 2019-2024 (\$ Millions)
- Figure 33. Americas Spraydecks Sales Market Share by Country in 2023
- Figure 34. Americas Spraydecks Revenue Market Share by Country in 2023
- Figure 35. Americas Spraydecks Sales Market Share by Type (2019-2024)
- Figure 36. Americas Spraydecks Sales Market Share by Application (2019-2024)
- Figure 37. United States Spraydecks Revenue Growth 2019-2024 (\$ Millions)
- Figure 38. Canada Spraydecks Revenue Growth 2019-2024 (\$ Millions)
- Figure 39. Mexico Spraydecks Revenue Growth 2019-2024 (\$ Millions)
- Figure 40. Brazil Spraydecks Revenue Growth 2019-2024 (\$ Millions)
- Figure 41. APAC Spraydecks Sales Market Share by Region in 2023
- Figure 42. APAC Spraydecks Revenue Market Share by Regions in 2023
- Figure 43. APAC Spraydecks Sales Market Share byType (2019-2024)
- Figure 44. APAC Spraydecks Sales Market Share by Application (2019-2024)
- Figure 45. China Spraydecks Revenue Growth 2019-2024 (\$ Millions)
- Figure 46. Japan Spraydecks Revenue Growth 2019-2024 (\$ Millions)
- Figure 47. South Korea Spraydecks Revenue Growth 2019-2024 (\$ Millions)
- Figure 48. Southeast Asia Spraydecks Revenue Growth 2019-2024 (\$ Millions)
- Figure 49. India Spraydecks Revenue Growth 2019-2024 (\$ Millions)
- Figure 50. Australia Spraydecks Revenue Growth 2019-2024 (\$ Millions)
- Figure 51. ChinaTaiwan Spraydecks Revenue Growth 2019-2024 (\$ Millions)
- Figure 52. Europe Spraydecks Sales Market Share by Country in 2023
- Figure 53. Europe Spraydecks Revenue Market Share by Country in 2023
- Figure 54. Europe Spraydecks Sales Market Share by Type (2019-2024)
- Figure 55. Europe Spraydecks Sales Market Share by Application (2019-2024)
- Figure 56. Germany Spraydecks Revenue Growth 2019-2024 (\$ Millions)
- Figure 57. France Spraydecks Revenue Growth 2019-2024 (\$ Millions)
- Figure 58. UK Spraydecks Revenue Growth 2019-2024 (\$ Millions)
- Figure 59. Italy Spraydecks Revenue Growth 2019-2024 (\$ Millions)
- Figure 60. Russia Spraydecks Revenue Growth 2019-2024 (\$ Millions)
- Figure 61. Middle East & Africa Spraydecks Sales Market Share by Country in 2023
- Figure 62. Middle East & Africa Spraydecks Revenue Market Share by Country in 2023
- Figure 63. Middle East & Africa Spraydecks Sales Market Share by Type (2019-2024)
- Figure 64. Middle East & Africa Spraydecks Sales Market Share by Application (2019-2024)
- Figure 65. Egypt Spraydecks Revenue Growth 2019-2024 (\$ Millions)



- Figure 66. South Africa Spraydecks Revenue Growth 2019-2024 (\$ Millions)
- Figure 67. Israel Spraydecks Revenue Growth 2019-2024 (\$ Millions)
- Figure 68. Turkey Spraydecks Revenue Growth 2019-2024 (\$ Millions)
- Figure 69. GCC Country Spraydecks Revenue Growth 2019-2024 (\$ Millions)
- Figure 70. Manufacturing Cost Structure Analysis of Spraydecks in 2023
- Figure 71. Manufacturing Process Analysis of Spraydecks
- Figure 72. Industry Chain Structure of Spraydecks
- Figure 73. Channels of Distribution
- Figure 74. Global Spraydecks Sales MarketForecast by Region (2025-2030)
- Figure 75. Global Spraydecks Revenue Market ShareForecast by Region (2025-2030)
- Figure 76. Global Spraydecks Sales Market ShareForecast byType (2025-2030)
- Figure 77. Global Spraydecks Revenue Market ShareForecast byType (2025-2030)
- Figure 78. Global Spraydecks Sales Market ShareForecast by Application (2025-2030)
- Figure 79. Global Spraydecks Revenue Market ShareForecast by Application (2025-2030)



# I would like to order

Product name: Global Spraydecks Market Growth 2024-2030

Product link: https://marketpublishers.com/r/GD16250FA65EEN.html

Price: US\$ 3,660.00 (Single User License / Electronic Delivery)

If you want to order Corporate License or Hard Copy, please, contact our Customer

Service:

info@marketpublishers.com

# **Payment**

To pay by Credit Card (Visa, MasterCard, American Express, PayPal), please, click button on product page <a href="https://marketpublishers.com/r/GD16250FA65EEN.html">https://marketpublishers.com/r/GD16250FA65EEN.html</a>

To pay by Wire Transfer, please, fill in your contact details in the form below:

First name:	
Last name:	
Email:	
Company:	
Address:	
City:	
Zip code:	
Country:	
Tel:	
Fax:	
Your message:	
	**All fields are required
	Custumer signature

Please, note that by ordering from marketpublishers.com you are agreeing to our Terms & Conditions at <a href="https://marketpublishers.com/docs/terms.html">https://marketpublishers.com/docs/terms.html</a>

To place an order via fax simply print this form, fill in the information below and fax the completed form to +44 20 7900 3970