

Global Spray On Sound Deadener Market Growth 2024-2030

https://marketpublishers.com/r/G28FAB4EA1F8EN.html

Date: November 2024

Pages: 119

Price: US\$ 3,660.00 (Single User License)

ID: G28FAB4EA1F8EN

Abstracts

The report requires updating with new data and is sent in 48 hours after order is placed.

Spray-on sound deadener is a coating applied to surfaces, typically in vehicles or buildings, to reduce noise and vibrations. It usually comes in the form of a liquid that can be sprayed onto areas like car doors, floors, or walls. Once applied and dried, it forms a dense, flexible layer that absorbs sound waves, minimizing the transmission of noise and dampening vibrations. This treatment is often used to enhance acoustic comfort, reduce road noise in vehicles, and improve the overall sound quality within a space.

The global Spray On Sound Deadener market size is projected to grow from US\$ 210 million in 2024 to US\$ 280 million in 2030; it is expected to grow at a CAGR of 4.9% from 2024 to 2030.

LP Information, Inc. (LPI) 'newest research report, the "Spray On Sound Deadener Industry Forecast" looks at past sales and reviews total world Spray On Sound Deadener sales in 2023, providing a comprehensive analysis by region and market sector of projected Spray On Sound Deadener sales for 2024 through 2030. With Spray On Sound Deadener sales broken down by region, market sector and sub-sector, this report provides a detailed analysis in US\$ millions of the world Spray On Sound Deadener industry.

This Insight Report provides a comprehensive analysis of the global Spray On Sound Deadener landscape and highlights key trends related to product segmentation, company formation, revenue, and market share, latest development, and M&A activity. This report also analyzes the strategies of leading global companies with a focus on Spray On Sound Deadener portfolios and capabilities, market entry strategies, market



positions, and geographic footprints, to better understand these firms' unique position in an accelerating global Spray On Sound Deadener market.

This Insight Report evaluates the key market trends, drivers, and affecting factors shaping the global outlook for Spray On Sound Deadener and breaks down the forecast by Type, by Application, geography, and market size to highlight emerging pockets of opportunity. With a transparent methodology based on hundreds of bottom-up qualitative and quantitative market inputs, this study forecast offers a highly nuanced view of the current state and future trajectory in the global Spray On Sound Deadener.

United States market for Spray On Sound Deadener is estimated to increase from US\$ million in 2023 to US\$ million by 2030, at a CAGR of % from 2024 through 2030.

China market for Spray On Sound Deadener is estimated to increase from US\$ million in 2023 to US\$ million by 2030, at a CAGR of % from 2024 through 2030.

Europe market for Spray On Sound Deadener is estimated to increase from US\$ million in 2023 to US\$ million by 2030, at a CAGR of % from 2024 through 2030.

Global key Spray On Sound Deadener players cover 3M, Henkel, EFTEC Engineering, Daubert Chemical, PPG, etc. In terms of revenue, the global two largest companies occupied for a share nearly

% in 2023.

This report presents a comprehensive overview, market shares, and growth opportunities of Spray On Sound Deadener market by product type, application, key manufacturers and key regions and countries.

Segmentation by Type:


Waterborne Coating

Solvent Free Coating

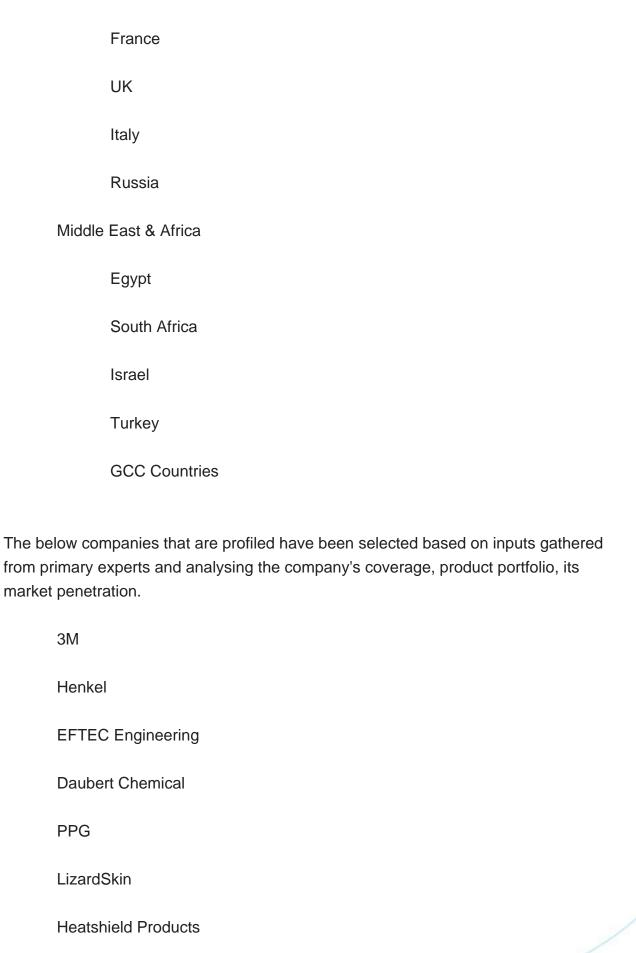
Segmentation by Application:

Automotive

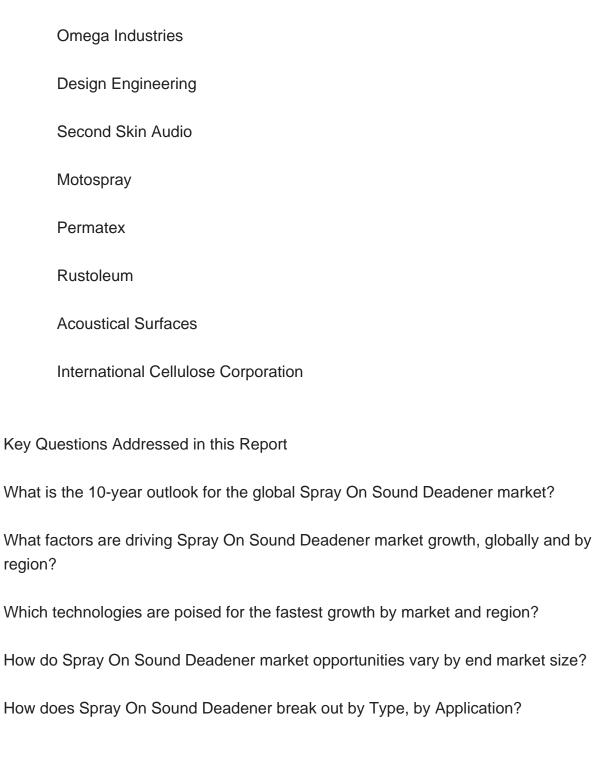














Contents

1 SCOPE OF THE REPORT

- 1.1 Market Introduction
- 1.2 Years Considered
- 1.3 Research Objectives
- 1.4 Market Research Methodology
- 1.5 Research Process and Data Source
- 1.6 Economic Indicators
- 1.7 Currency Considered
- 1.8 Market Estimation Caveats

2 EXECUTIVE SUMMARY

- 2.1 World Market Overview
 - 2.1.1 Global Spray On Sound Deadener Annual Sales 2019-2030
- 2.1.2 World Current & Future Analysis for Spray On Sound Deadener by Geographic Region, 2019, 2023 & 2030
- 2.1.3 World Current & Future Analysis for Spray On Sound Deadener by Country/Region, 2019, 2023 & 2030
- 2.2 Spray On Sound Deadener Segment by Type
 - 2.2.1 Waterborne Coating
 - 2.2.2 Solvent Free Coating
- 2.3 Spray On Sound Deadener Sales by Type
 - 2.3.1 Global Spray On Sound Deadener Sales Market Share by Type (2019-2024)
- 2.3.2 Global Spray On Sound Deadener Revenue and Market Share by Type (2019-2024)
 - 2.3.3 Global Spray On Sound Deadener Sale Price by Type (2019-2024)
- 2.4 Spray On Sound Deadener Segment by Application
 - 2.4.1 Automotive
 - 2.4.2 Railway, Ship and Aerospace
 - 2.4.3 Electrical Appliance
 - 2.4.4 Construction
 - 2.4.5 Others
- 2.5 Spray On Sound Deadener Sales by Application
- 2.5.1 Global Spray On Sound Deadener Sale Market Share by Application (2019-2024)
 - 2.5.2 Global Spray On Sound Deadener Revenue and Market Share by Application



(2019-2024)

2.5.3 Global Spray On Sound Deadener Sale Price by Application (2019-2024)

3 GLOBAL BY COMPANY

- 3.1 Global Spray On Sound Deadener Breakdown Data by Company
 - 3.1.1 Global Spray On Sound Deadener Annual Sales by Company (2019-2024)
- 3.1.2 Global Spray On Sound Deadener Sales Market Share by Company (2019-2024)
- 3.2 Global Spray On Sound Deadener Annual Revenue by Company (2019-2024)
 - 3.2.1 Global Spray On Sound Deadener Revenue by Company (2019-2024)
- 3.2.2 Global Spray On Sound Deadener Revenue Market Share by Company (2019-2024)
- 3.3 Global Spray On Sound Deadener Sale Price by Company
- 3.4 Key Manufacturers Spray On Sound Deadener Producing Area Distribution, Sales Area, Product Type
 - 3.4.1 Key Manufacturers Spray On Sound Deadener Product Location Distribution
 - 3.4.2 Players Spray On Sound Deadener Products Offered
- 3.5 Market Concentration Rate Analysis
 - 3.5.1 Competition Landscape Analysis
 - 3.5.2 Concentration Ratio (CR3, CR5 and CR10) & (2019-2024)
- 3.6 New Products and Potential Entrants
- 3.7 Market M&A Activity & Strategy

4 WORLD HISTORIC REVIEW FOR SPRAY ON SOUND DEADENER BY GEOGRAPHIC REGION

- 4.1 World Historic Spray On Sound Deadener Market Size by Geographic Region (2019-2024)
- 4.1.1 Global Spray On Sound Deadener Annual Sales by Geographic Region (2019-2024)
- 4.1.2 Global Spray On Sound Deadener Annual Revenue by Geographic Region (2019-2024)
- 4.2 World Historic Spray On Sound Deadener Market Size by Country/Region (2019-2024)
 - 4.2.1 Global Spray On Sound Deadener Annual Sales by Country/Region (2019-2024)
- 4.2.2 Global Spray On Sound Deadener Annual Revenue by Country/Region (2019-2024)
- 4.3 Americas Spray On Sound Deadener Sales Growth
- 4.4 APAC Spray On Sound Deadener Sales Growth



- 4.5 Europe Spray On Sound Deadener Sales Growth
- 4.6 Middle East & Africa Spray On Sound Deadener Sales Growth

5 AMERICAS

- 5.1 Americas Spray On Sound Deadener Sales by Country
 - 5.1.1 Americas Spray On Sound Deadener Sales by Country (2019-2024)
- 5.1.2 Americas Spray On Sound Deadener Revenue by Country (2019-2024)
- 5.2 Americas Spray On Sound Deadener Sales by Type (2019-2024)
- 5.3 Americas Spray On Sound Deadener Sales by Application (2019-2024)
- 5.4 United States
- 5.5 Canada
- 5.6 Mexico
- 5.7 Brazil

6 APAC

- 6.1 APAC Spray On Sound Deadener Sales by Region
 - 6.1.1 APAC Spray On Sound Deadener Sales by Region (2019-2024)
 - 6.1.2 APAC Spray On Sound Deadener Revenue by Region (2019-2024)
- 6.2 APAC Spray On Sound Deadener Sales by Type (2019-2024)
- 6.3 APAC Spray On Sound Deadener Sales by Application (2019-2024)
- 6.4 China
- 6.5 Japan
- 6.6 South Korea
- 6.7 Southeast Asia
- 6.8 India
- 6.9 Australia
- 6.10 China Taiwan

7 EUROPE

- 7.1 Europe Spray On Sound Deadener by Country
- 7.1.1 Europe Spray On Sound Deadener Sales by Country (2019-2024)
- 7.1.2 Europe Spray On Sound Deadener Revenue by Country (2019-2024)
- 7.2 Europe Spray On Sound Deadener Sales by Type (2019-2024)
- 7.3 Europe Spray On Sound Deadener Sales by Application (2019-2024)
- 7.4 Germany
- 7.5 France



- 7.6 UK
- 7.7 Italy
- 7.8 Russia

8 MIDDLE EAST & AFRICA

- 8.1 Middle East & Africa Spray On Sound Deadener by Country
 - 8.1.1 Middle East & Africa Spray On Sound Deadener Sales by Country (2019-2024)
- 8.1.2 Middle East & Africa Spray On Sound Deadener Revenue by Country (2019-2024)
- 8.2 Middle East & Africa Spray On Sound Deadener Sales by Type (2019-2024)
- 8.3 Middle East & Africa Spray On Sound Deadener Sales by Application (2019-2024)
- 8.4 Egypt
- 8.5 South Africa
- 8.6 Israel
- 8.7 Turkey
- 8.8 GCC Countries

9 MARKET DRIVERS, CHALLENGES AND TRENDS

- 9.1 Market Drivers & Growth Opportunities
- 9.2 Market Challenges & Risks
- 9.3 Industry Trends

10 MANUFACTURING COST STRUCTURE ANALYSIS

- 10.1 Raw Material and Suppliers
- 10.2 Manufacturing Cost Structure Analysis of Spray On Sound Deadener
- 10.3 Manufacturing Process Analysis of Spray On Sound Deadener
- 10.4 Industry Chain Structure of Spray On Sound Deadener

11 MARKETING, DISTRIBUTORS AND CUSTOMER

- 11.1 Sales Channel
 - 11.1.1 Direct Channels
 - 11.1.2 Indirect Channels
- 11.2 Spray On Sound Deadener Distributors
- 11.3 Spray On Sound Deadener Customer



12 WORLD FORECAST REVIEW FOR SPRAY ON SOUND DEADENER BY GEOGRAPHIC REGION

- 12.1 Global Spray On Sound Deadener Market Size Forecast by Region
- 12.1.1 Global Spray On Sound Deadener Forecast by Region (2025-2030)
- 12.1.2 Global Spray On Sound Deadener Annual Revenue Forecast by Region (2025-2030)
- 12.2 Americas Forecast by Country (2025-2030)
- 12.3 APAC Forecast by Region (2025-2030)
- 12.4 Europe Forecast by Country (2025-2030)
- 12.5 Middle East & Africa Forecast by Country (2025-2030)
- 12.6 Global Spray On Sound Deadener Forecast by Type (2025-2030)
- 12.7 Global Spray On Sound Deadener Forecast by Application (2025-2030)

13 KEY PLAYERS ANALYSIS

- 13.1 3M
 - 13.1.1 3M Company Information
 - 13.1.2 3M Spray On Sound Deadener Product Portfolios and Specifications
- 13.1.3 3M Spray On Sound Deadener Sales, Revenue, Price and Gross Margin (2019-2024)
 - 13.1.4 3M Main Business Overview
 - 13.1.5 3M Latest Developments
- 13.2 Henkel
 - 13.2.1 Henkel Company Information
 - 13.2.2 Henkel Spray On Sound Deadener Product Portfolios and Specifications
- 13.2.3 Henkel Spray On Sound Deadener Sales, Revenue, Price and Gross Margin (2019-2024)
 - 13.2.4 Henkel Main Business Overview
 - 13.2.5 Henkel Latest Developments
- 13.3 EFTEC Engineering
 - 13.3.1 EFTEC Engineering Company Information
- 13.3.2 EFTEC Engineering Spray On Sound Deadener Product Portfolios and Specifications
- 13.3.3 EFTEC Engineering Spray On Sound Deadener Sales, Revenue, Price and Gross Margin (2019-2024)
 - 13.3.4 EFTEC Engineering Main Business Overview
 - 13.3.5 EFTEC Engineering Latest Developments
- 13.4 Daubert Chemical



- 13.4.1 Daubert Chemical Company Information
- 13.4.2 Daubert Chemical Spray On Sound Deadener Product Portfolios and Specifications
- 13.4.3 Daubert Chemical Spray On Sound Deadener Sales, Revenue, Price and Gross Margin (2019-2024)
 - 13.4.4 Daubert Chemical Main Business Overview
 - 13.4.5 Daubert Chemical Latest Developments
- 13.5 PPG
 - 13.5.1 PPG Company Information
 - 13.5.2 PPG Spray On Sound Deadener Product Portfolios and Specifications
- 13.5.3 PPG Spray On Sound Deadener Sales, Revenue, Price and Gross Margin (2019-2024)
 - 13.5.4 PPG Main Business Overview
 - 13.5.5 PPG Latest Developments
- 13.6 LizardSkin
 - 13.6.1 LizardSkin Company Information
 - 13.6.2 LizardSkin Spray On Sound Deadener Product Portfolios and Specifications
- 13.6.3 LizardSkin Spray On Sound Deadener Sales, Revenue, Price and Gross Margin (2019-2024)
 - 13.6.4 LizardSkin Main Business Overview
 - 13.6.5 LizardSkin Latest Developments
- 13.7 Heatshield Products
 - 13.7.1 Heatshield Products Company Information
- 13.7.2 Heatshield Products Spray On Sound Deadener Product Portfolios and Specifications
- 13.7.3 Heatshield Products Spray On Sound Deadener Sales, Revenue, Price and Gross Margin (2019-2024)
 - 13.7.4 Heatshield Products Main Business Overview
 - 13.7.5 Heatshield Products Latest Developments
- 13.8 Omega Industries
 - 13.8.1 Omega Industries Company Information
- 13.8.2 Omega Industries Spray On Sound Deadener Product Portfolios and Specifications
- 13.8.3 Omega Industries Spray On Sound Deadener Sales, Revenue, Price and Gross Margin (2019-2024)
 - 13.8.4 Omega Industries Main Business Overview
 - 13.8.5 Omega Industries Latest Developments
- 13.9 Design Engineering
 - 13.9.1 Design Engineering Company Information



- 13.9.2 Design Engineering Spray On Sound Deadener Product Portfolios and Specifications
- 13.9.3 Design Engineering Spray On Sound Deadener Sales, Revenue, Price and Gross Margin (2019-2024)
 - 13.9.4 Design Engineering Main Business Overview
 - 13.9.5 Design Engineering Latest Developments
- 13.10 Second Skin Audio
 - 13.10.1 Second Skin Audio Company Information
- 13.10.2 Second Skin Audio Spray On Sound Deadener Product Portfolios and Specifications
- 13.10.3 Second Skin Audio Spray On Sound Deadener Sales, Revenue, Price and Gross Margin (2019-2024)
 - 13.10.4 Second Skin Audio Main Business Overview
 - 13.10.5 Second Skin Audio Latest Developments
- 13.11 Motospray
 - 13.11.1 Motospray Company Information
 - 13.11.2 Motospray Spray On Sound Deadener Product Portfolios and Specifications
- 13.11.3 Motospray Spray On Sound Deadener Sales, Revenue, Price and Gross Margin (2019-2024)
 - 13.11.4 Motospray Main Business Overview
 - 13.11.5 Motospray Latest Developments
- 13.12 Permatex
 - 13.12.1 Permatex Company Information
 - 13.12.2 Permatex Spray On Sound Deadener Product Portfolios and Specifications
- 13.12.3 Permatex Spray On Sound Deadener Sales, Revenue, Price and Gross Margin (2019-2024)
 - 13.12.4 Permatex Main Business Overview
 - 13.12.5 Permatex Latest Developments
- 13.13 Rustoleum
 - 13.13.1 Rustoleum Company Information
- 13.13.2 Rustoleum Spray On Sound Deadener Product Portfolios and Specifications
- 13.13.3 Rustoleum Spray On Sound Deadener Sales, Revenue, Price and Gross Margin (2019-2024)
 - 13.13.4 Rustoleum Main Business Overview
 - 13.13.5 Rustoleum Latest Developments
- 13.14 Acoustical Surfaces
 - 13.14.1 Acoustical Surfaces Company Information
- 13.14.2 Acoustical Surfaces Spray On Sound Deadener Product Portfolios and Specifications



- 13.14.3 Acoustical Surfaces Spray On Sound Deadener Sales, Revenue, Price and Gross Margin (2019-2024)
 - 13.14.4 Acoustical Surfaces Main Business Overview
 - 13.14.5 Acoustical Surfaces Latest Developments
- 13.15 International Cellulose Corporation
 - 13.15.1 International Cellulose Corporation Company Information
- 13.15.2 International Cellulose Corporation Spray On Sound Deadener Product Portfolios and Specifications
- 13.15.3 International Cellulose Corporation Spray On Sound Deadener Sales, Revenue, Price and Gross Margin (2019-2024)
 - 13.15.4 International Cellulose Corporation Main Business Overview
 - 13.15.5 International Cellulose Corporation Latest Developments

14 RESEARCH FINDINGS AND CONCLUSION

LIST OFTABLES

- Table 1. Spray On Sound Deadener Annual Sales CAGR by Geographic Region (2019, 2023 & 2030) & (\$ millions)
- Table 2. Spray On Sound Deadener Annual Sales CAGR by Country/Region (2019, 2023 & 2030) & (\$ millions)
- Table 3. Major Players of Waterborne Coating
- Table 4. Major Players of SolventFree Coating
- Table 5. Global Spray On Sound Deadener Sales by Type (2019-2024) & (Tons)
- Table 6. Global Spray On Sound Deadener Sales Market Share byType (2019-2024)
- Table 7. Global Spray On Sound Deadener Revenue by Type (2019-2024) & (\$ million)
- Table 8. Global Spray On Sound Deadener Revenue Market Share by Type (2019-2024)
- Table 9. Global Spray On Sound Deadener Sale Price byType (2019-2024) & (US\$/Ton)
- Table 10. Global Spray On Sound Deadener Sale by Application (2019-2024) & (Tons)
- Table 11. Global Spray On Sound Deadener Sale Market Share by Application (2019-2024)
- Table 12. Global Spray On Sound Deadener Revenue by Application (2019-2024) & (\$ million)
- Table 13. Global Spray On Sound Deadener Revenue Market Share by Application (2019-2024)
- Table 14. Global Spray On Sound Deadener Sale Price by Application (2019-2024) & (US\$/Ton)



- Table 15. Global Spray On Sound Deadener Sales by Company (2019-2024) & (Tons)
- Table 16. Global Spray On Sound Deadener Sales Market Share by Company (2019-2024)
- Table 17. Global Spray On Sound Deadener Revenue by Company (2019-2024) & (\$ millions)
- Table 18. Global Spray On Sound Deadener Revenue Market Share by Company (2019-2024)
- Table 19. Global Spray On Sound Deadener Sale Price by Company (2019-2024) & (US\$/Ton)
- Table 20. Key Manufacturers Spray On Sound Deadener Producing Area Distribution and Sales Area
- Table 21. Players Spray On Sound Deadener Products Offered
- Table 22. Spray On Sound Deadener Concentration Ratio (CR3, CR5 and CR10) & (2019-2024)
- Table 23. New Products and Potential Entrants
- Table 24. Market M&A Activity & Strategy
- Table 25. Global Spray On Sound Deadener Sales by Geographic Region (2019-2024) & (Tons)
- Table 26. Global Spray On Sound Deadener Sales Market Share Geographic Region (2019-2024)
- Table 27. Global Spray On Sound Deadener Revenue by Geographic Region (2019-2024) & (\$ millions)
- Table 28. Global Spray On Sound Deadener Revenue Market Share by Geographic Region (2019-2024)
- Table 29. Global Spray On Sound Deadener Sales by Country/Region (2019-2024) & (Tons)
- Table 30. Global Spray On Sound Deadener Sales Market Share by Country/Region (2019-2024)
- Table 31. Global Spray On Sound Deadener Revenue by Country/Region (2019-2024) & (\$ millions)
- Table 32. Global Spray On Sound Deadener Revenue Market Share by Country/Region (2019-2024)
- Table 33. Americas Spray On Sound Deadener Sales by Country (2019-2024) & (Tons)
- Table 34. Americas Spray On Sound Deadener Sales Market Share by Country (2019-2024)
- Table 35. Americas Spray On Sound Deadener Revenue by Country (2019-2024) & (\$ millions)
- Table 36. Americas Spray On Sound Deadener Sales byType (2019-2024) & (Tons)
- Table 37. Americas Spray On Sound Deadener Sales by Application (2019-2024) &



(Tons)

Table 38. APAC Spray On Sound Deadener Sales by Region (2019-2024) & (Tons)

Table 39. APAC Spray On Sound Deadener Sales Market Share by Region (2019-2024)

Table 40. APAC Spray On Sound Deadener Revenue by Region (2019-2024) & (\$ millions)

Table 41. APAC Spray On Sound Deadener Sales byType (2019-2024) & (Tons)

Table 42. APAC Spray On Sound Deadener Sales by Application (2019-2024) & (Tons)

Table 43. Europe Spray On Sound Deadener Sales by Country (2019-2024) & (Tons)

Table 44. Europe Spray On Sound Deadener Revenue by Country (2019-2024) & (\$ millions)

Table 45. Europe Spray On Sound Deadener Sales by Type (2019-2024) & (Tons)

Table 46. Europe Spray On Sound Deadener Sales by Application (2019-2024) & (Tons)

Table 47. Middle East & Africa Spray On Sound Deadener Sales by Country (2019-2024) & (Tons)

Table 48. Middle East & Africa Spray On Sound Deadener Revenue Market Share by Country (2019-2024)

Table 49. Middle East & Africa Spray On Sound Deadener Sales byType (2019-2024) & (Tons)

Table 50. Middle East & Africa Spray On Sound Deadener Sales by Application (2019-2024) & (Tons)

Table 51. Key Market Drivers & Growth Opportunities of Spray On Sound Deadener

Table 52. Key Market Challenges & Risks of Spray On Sound Deadener

Table 53. Key IndustryTrends of Spray On Sound Deadener

Table 54. Spray On Sound Deadener Raw Material

Table 55. Key Suppliers of Raw Materials

Table 56. Spray On Sound Deadener Distributors List

Table 57. Spray On Sound Deadener Customer List

Table 58. Global Spray On Sound Deadener SalesForecast by Region (2025-2030) & (Tons)

Table 59. Global Spray On Sound Deadener RevenueForecast by Region (2025-2030) & (\$ millions)

Table 60. Americas Spray On Sound Deadener SalesForecast by Country (2025-2030) & (Tons)

Table 61. Americas Spray On Sound Deadener Annual RevenueForecast by Country (2025-2030) & (\$ millions)

Table 62. APAC Spray On Sound Deadener SalesForecast by Region (2025-2030) & (Tons)



Table 63. APAC Spray On Sound Deadener Annual RevenueForecast by Region (2025-2030) & (\$ millions)

Table 64. Europe Spray On Sound Deadener SalesForecast by Country (2025-2030) & (Tons)

Table 65. Europe Spray On Sound Deadener RevenueForecast by Country (2025-2030) & (\$ millions)

Table 66. Middle East & Africa Spray On Sound Deadener SalesForecast by Country (2025-2030) & (Tons)

Table 67. Middle East & Africa Spray On Sound Deadener RevenueForecast by Country (2025-2030) & (\$ millions)

Table 68. Global Spray On Sound Deadener SalesForecast byType (2025-2030) & (Tons)

Table 69. Global Spray On Sound Deadener RevenueForecast byType (2025-2030) & (\$ millions)

Table 70. Global Spray On Sound Deadener SalesForecast by Application (2025-2030) & (Tons)

Table 71. Global Spray On Sound Deadener RevenueForecast by Application (2025-2030) & (\$ millions)

Table 72. 3M Basic Information, Spray On Sound Deadener Manufacturing Base, Sales Area and Its Competitors

Table 73. 3M Spray On Sound Deadener Product Portfolios and Specifications

Table 74. 3M Spray On Sound Deadener Sales (Tons), Revenue (\$ Million), Price (US\$/Ton) and Gross Margin (2019-2024)

Table 75. 3M Main Business

Table 76. 3M Latest Developments

Table 77. Henkel Basic Information, Spray On Sound Deadener Manufacturing Base, Sales Area and Its Competitors

Table 78. Henkel Spray On Sound Deadener Product Portfolios and Specifications

Table 79. Henkel Spray On Sound Deadener Sales (Tons), Revenue (\$ Million), Price (US\$/Ton) and Gross Margin (2019-2024)

Table 80. Henkel Main Business

Table 81. Henkel Latest Developments

Table 82. EFTEC Engineering Basic Information, Spray On Sound Deadener Manufacturing Base, Sales Area and Its Competitors

Table 83. EFTEC Engineering Spray On Sound Deadener Product Portfolios and Specifications

Table 84. EFTEC Engineering Spray On Sound Deadener Sales (Tons), Revenue (\$ Million), Price (US\$/Ton) and Gross Margin (2019-2024)

Table 85. EFTEC Engineering Main Business



Table 86. EFTEC Engineering Latest Developments

Table 87. Daubert Chemical Basic Information, Spray On Sound Deadener

Manufacturing Base, Sales Area and Its Competitors

Table 88. Daubert Chemical Spray On Sound Deadener Product Portfolios and Specifications

Table 89. Daubert Chemical Spray On Sound Deadener Sales (Tons), Revenue (\$

Million), Price (US\$/Ton) and Gross Margin (2019-2024)

Table 90. Daubert Chemical Main Business

Table 91. Daubert Chemical Latest Developments

Table 92. PPG Basic Information, Spray On Sound Deadener Manufacturing Base,

Sales Area and Its Competitors

Table 93. PPG Spray On Sound Deadener Product Portfolios and Specifications

Table 94. PPG Spray On Sound Deadener Sales (Tons), Revenue (\$ Million), Price

(US\$/Ton) and Gross Margin (2019-2024)

Table 95. PPG Main Business

Table 96. PPG Latest Developments

Table 97. LizardSkin Basic Information, Spray On Sound Deadener Manufacturing

Base, Sales Area and Its Competitors

Table 98. LizardSkin Spray On Sound Deadener Product Portfolios and Specifications

Table 99. LizardSkin Spray On Sound Deadener Sales (Tons), Revenue (\$ Million),

Price (US\$/Ton) and Gross Margin (2019-2024)

Table 100. LizardSkin Main Business

Table 101. LizardSkin Latest Developments

Table 102. Heatshield Products Basic Information, Spray On Sound Deadener

Manufacturing Base, Sales Area and Its Competitors

Table 103. Heatshield Products Spray On Sound Deadener Product Portfolios and Specifications

Table 104. Heatshield Products Spray On Sound Deadener Sales (Tons), Revenue (\$

Million), Price (US\$/Ton) and Gross Margin (2019-2024)

Table 105. Heatshield Products Main Business

Table 106. Heatshield Products Latest Developments

Table 107. Omega Industries Basic Information, Spray On Sound Deadener

Manufacturing Base, Sales Area and Its Competitors

Table 108. Omega Industries Spray On Sound Deadener Product Portfolios and Specifications

Table 109. Omega Industries Spray On Sound Deadener Sales (Tons), Revenue (\$

Million), Price (US\$/Ton) and Gross Margin (2019-2024)

Table 110. Omega Industries Main Business

Table 111. Omega Industries Latest Developments



Table 112. Design Engineering Basic Information, Spray On Sound Deadener Manufacturing Base, Sales Area and Its Competitors

Table 113. Design Engineering Spray On Sound Deadener Product Portfolios and Specifications

Table 114. Design Engineering Spray On Sound Deadener Sales (Tons), Revenue (\$ Million), Price (US\$/Ton) and Gross Margin (2019-2024)

Table 115. Design Engineering Main Business

Table 116. Design Engineering Latest Developments

Table 117. Second Skin Audio Basic Information, Spray On Sound Deadener

Manufacturing Base, Sales Area and Its Competitors

Table 118. Second Skin Audio Spray On Sound Deadener Product Portfolios and Specifications

Table 119. Second Skin Audio Spray On Sound Deadener Sales (Tons), Revenue (\$ Million), Price (US\$/Ton) and Gross Margin (2019-2024)

Table 120. Second Skin Audio Main Business

Table 121. Second Skin Audio Latest Developments

Table 122. Motospray Basic Information, Spray On Sound Deadener Manufacturing

Base, Sales Area and Its Competitors

Table 123. Motospray Spray On Sound Deadener Product Portfolios and Specifications

Table 124. Motospray Spray On Sound Deadener Sales (Tons), Revenue (\$ Million),

Price (US\$/Ton) and Gross Margin (2019-2024)

Table 125. Motospray Main Business

Table 126. Motospray Latest Developments

Table 127. Permatex Basic Information, Spray On Sound Deadener Manufacturing

Base, Sales Area and Its Competitors

Table 128. Permatex Spray On Sound Deadener Product Portfolios and Specifications

Table 129. Permatex Spray On Sound Deadener Sales (Tons), Revenue (\$ Million),

Price (US\$/Ton) and Gross Margin (2019-2024)

Table 130. Permatex Main Business

Table 131. Permatex Latest Developments

Table 132. Rustoleum Basic Information, Spray On Sound Deadener Manufacturing

Base, Sales Area and Its Competitors

Table 133. Rustoleum Spray On Sound Deadener Product Portfolios and Specifications

Table 134. Rustoleum Spray On Sound Deadener Sales (Tons), Revenue (\$ Million),

Price (US\$/Ton) and Gross Margin (2019-2024)

Table 135. Rustoleum Main Business

Table 136. Rustoleum Latest Developments

Table 137. Acoustical Surfaces Basic Information, Spray On Sound Deadener

Manufacturing Base, Sales Area and Its Competitors



Table 138. Acoustical Surfaces Spray On Sound Deadener Product Portfolios and Specifications

Table 139. Acoustical Surfaces Spray On Sound Deadener Sales (Tons), Revenue (\$ Million), Price (US\$/Ton) and Gross Margin (2019-2024)

Table 140. Acoustical Surfaces Main Business

Table 141. Acoustical Surfaces Latest Developments

Table 142. International Cellulose Corporation Basic Information, Spray On Sound

Deadener Manufacturing Base, Sales Area and Its Competitors

Table 143. International Cellulose Corporation Spray On Sound Deadener Product Portfolios and Specifications

Table 144. International Cellulose Corporation Spray On Sound Deadener Sales (Tons),

Revenue (\$ Million), Price (US\$/Ton) and Gross Margin (2019-2024)

Table 145. International Cellulose Corporation Main Business

Table 146. International Cellulose Corporation Latest Developments

LIST OFFIGURES

Figure 1. Picture of Spray On Sound Deadener

Figure 2. Spray On Sound Deadener Report Years Considered

Figure 3. Research Objectives

Figure 4. Research Methodology

Figure 5. Research Process and Data Source

Figure 6. Global Spray On Sound Deadener Sales Growth Rate 2019-2030 (Tons)

Figure 7. Global Spray On Sound Deadener Revenue Growth Rate 2019-2030 (\$ millions)

Figure 8. Spray On Sound Deadener Sales by Geographic Region (2019, 2023 & 2030) & (\$ millions)

Figure 9. Spray On Sound Deadener Sales Market Share by Country/Region (2023)

Figure 10. Spray On Sound Deadener Sales Market Share by Country/Region (2019, 2023 & 2030)

Figure 11. Product Picture of Waterborne Coating

Figure 12. Product Picture of SolventFree Coating

Figure 13. Global Spray On Sound Deadener Sales Market Share by Type in 2023

Figure 14. Global Spray On Sound Deadener Revenue Market Share byType (2019-2024)

Figure 15. Spray On Sound Deadener Consumed in Automotive

Figure 16. Global Spray On Sound Deadener Market: Automotive (2019-2024) & (Tons)



- Figure 17. Spray On Sound Deadener Consumed in Railway, Ship and Aerospace
- Figure 18. Global Spray On Sound Deadener Market: Railway, Ship and Aerospace (2019-2024) & (Tons)
- Figure 19. Spray On Sound Deadener Consumed in Electrical Appliance
- Figure 20. Global Spray On Sound Deadener Market: Electrical Appliance (2019-2024) & (Tons)
- Figure 21. Spray On Sound Deadener Consumed in Construction
- Figure 22. Global Spray On Sound Deadener Market: Construction (2019-2024) & (Tons)
- Figure 23. Spray On Sound Deadener Consumed in Others
- Figure 24. Global Spray On Sound Deadener Market: Others (2019-2024) & (Tons)
- Figure 25. Global Spray On Sound Deadener Sale Market Share by Application (2023)
- Figure 26. Global Spray On Sound Deadener Revenue Market Share by Application in 2023
- Figure 27. Spray On Sound Deadener Sales by Company in 2023 (Tons)
- Figure 28. Global Spray On Sound Deadener Sales Market Share by Company in 2023
- Figure 29. Spray On Sound Deadener Revenue by Company in 2023 (\$ millions)
- Figure 30. Global Spray On Sound Deadener Revenue Market Share by Company in 2023
- Figure 31. Global Spray On Sound Deadener Sales Market Share by Geographic Region (2019-2024)
- Figure 32. Global Spray On Sound Deadener Revenue Market Share by Geographic Region in 2023
- Figure 33. Americas Spray On Sound Deadener Sales 2019-2024 (Tons)
- Figure 34. Americas Spray On Sound Deadener Revenue 2019-2024 (\$ millions)
- Figure 35. APAC Spray On Sound Deadener Sales 2019-2024 (Tons)
- Figure 36. APAC Spray On Sound Deadener Revenue 2019-2024 (\$ millions)
- Figure 37. Europe Spray On Sound Deadener Sales 2019-2024 (Tons)
- Figure 38. Europe Spray On Sound Deadener Revenue 2019-2024 (\$ millions)
- Figure 39. Middle East & Africa Spray On Sound Deadener Sales 2019-2024 (Tons)
- Figure 40. Middle East & Africa Spray On Sound Deadener Revenue 2019-2024 (\$ millions)
- Figure 41. Americas Spray On Sound Deadener Sales Market Share by Country in 2023
- Figure 42. Americas Spray On Sound Deadener Revenue Market Share by Country (2019-2024)
- Figure 43. Americas Spray On Sound Deadener Sales Market Share byType (2019-2024)
- Figure 44. Americas Spray On Sound Deadener Sales Market Share by Application



(2019-2024)

- Figure 45. United States Spray On Sound Deadener Revenue Growth 2019-2024 (\$ millions)
- Figure 46. Canada Spray On Sound Deadener Revenue Growth 2019-2024 (\$ millions)
- Figure 47. Mexico Spray On Sound Deadener Revenue Growth 2019-2024 (\$ millions)
- Figure 48. Brazil Spray On Sound Deadener Revenue Growth 2019-2024 (\$ millions)
- Figure 49. APAC Spray On Sound Deadener Sales Market Share by Region in 2023
- Figure 50. APAC Spray On Sound Deadener Revenue Market Share by Region (2019-2024)
- Figure 51. APAC Spray On Sound Deadener Sales Market Share byType (2019-2024)
- Figure 52. APAC Spray On Sound Deadener Sales Market Share by Application (2019-2024)
- Figure 53. China Spray On Sound Deadener Revenue Growth 2019-2024 (\$ millions)
- Figure 54. Japan Spray On Sound Deadener Revenue Growth 2019-2024 (\$ millions)
- Figure 55. South Korea Spray On Sound Deadener Revenue Growth 2019-2024 (\$ millions)
- Figure 56. Southeast Asia Spray On Sound Deadener Revenue Growth 2019-2024 (\$ millions)
- Figure 57. India Spray On Sound Deadener Revenue Growth 2019-2024 (\$ millions)
- Figure 58. Australia Spray On Sound Deadener Revenue Growth 2019-2024 (\$ millions)
- Figure 59. ChinaTaiwan Spray On Sound Deadener Revenue Growth 2019-2024 (\$ millions)
- Figure 60. Europe Spray On Sound Deadener Sales Market Share by Country in 2023
- Figure 61. Europe Spray On Sound Deadener Revenue Market Share by Country (2019-2024)
- Figure 62. Europe Spray On Sound Deadener Sales Market Share by Type (2019-2024)
- Figure 63. Europe Spray On Sound Deadener Sales Market Share by Application (2019-2024)
- Figure 64. Germany Spray On Sound Deadener Revenue Growth 2019-2024 (\$ millions)
- Figure 65. France Spray On Sound Deadener Revenue Growth 2019-2024 (\$ millions)
- Figure 66. UK Spray On Sound Deadener Revenue Growth 2019-2024 (\$ millions)
- Figure 67. Italy Spray On Sound Deadener Revenue Growth 2019-2024 (\$ millions)
- Figure 68. Russia Spray On Sound Deadener Revenue Growth 2019-2024 (\$ millions)
- Figure 69. Middle East & Africa Spray On Sound Deadener Sales Market Share by Country (2019-2024)
- Figure 70. Middle East & Africa Spray On Sound Deadener Sales Market Share byType (2019-2024)
- Figure 71. Middle East & Africa Spray On Sound Deadener Sales Market Share by



Application (2019-2024)

Figure 72. Egypt Spray On Sound Deadener Revenue Growth 2019-2024 (\$ millions)

Figure 73. South Africa Spray On Sound Deadener Revenue Growth 2019-2024 (\$ millions)

Figure 74. Israel Spray On Sound Deadener Revenue Growth 2019-2024 (\$ millions)

Figure 75. Turkey Spray On Sound Deadener Revenue Growth 2019-2024 (\$ millions)

Figure 76. GCC Countries Spray On Sound Deadener Revenue Growth 2019-2024 (\$ millions)

Figure 77. Manufacturing Cost Structure Analysis of Spray On Sound Deadener in 2023

Figure 78. Manufacturing Process Analysis of Spray On Sound Deadener

Figure 79. Industry Chain Structure of Spray On Sound Deadener

Figure 80. Channels of Distribution

Figure 81. Global Spray On Sound Deadener Sales MarketForecast by Region (2025-2030)

Figure 82. Global Spray On Sound Deadener Revenue Market ShareForecast by Region (2025-2030)

Figure 83. Global Spray On Sound Deadener Sales Market ShareForecast byType (2025-2030)

Figure 84. Global Spray On Sound Deadener Revenue Market ShareForecast byType (2025-2030)

Figure 85. Global Spray On Sound Deadener Sales Market ShareForecast by Application (2025-2030)

Figure 86. Global Spray On Sound Deadener Revenue Market ShareForecast by Application (2025-2030)



I would like to order

Product name: Global Spray On Sound Deadener Market Growth 2024-2030

Product link: https://marketpublishers.com/r/G28FAB4EA1F8EN.html

Price: US\$ 3,660.00 (Single User License / Electronic Delivery)

If you want to order Corporate License or Hard Copy, please, contact our Customer

Service:

info@marketpublishers.com

Payment

To pay by Credit Card (Visa, MasterCard, American Express, PayPal), please, click button on product page https://marketpublishers.com/r/G28FAB4EA1F8EN.html

To pay by Wire Transfer, please, fill in your contact details in the form below:

First name:	
Last name:	
Email:	
Company:	
Address:	
City:	
Zip code:	
Country:	
Tel:	
Fax:	
Your message:	
	**All fields are required
	Custumer signature

Please, note that by ordering from marketpublishers.com you are agreeing to our Terms & Conditions at https://marketpublishers.com/docs/terms.html

To place an order via fax simply print this form, fill in the information below and fax the completed form to +44 20 7900 3970