

# Global Sports Equipment Distribution Market Growth (Status and Outlook) 2023-2029

https://marketpublishers.com/r/G71FF0FDC7D0EN.html

Date: November 2023

Pages: 158

Price: US\$ 3,660.00 (Single User License)

ID: G71FF0FDC7D0EN

# **Abstracts**

The report requires updating with new data and is sent in 48 hours after order is placed.

According to our LPI (LP Information) latest study, the global Sports Equipment Distribution market size was valued at US\$ million in 2022. With growing demand in downstream market, the Sports Equipment Distribution is forecast to a readjusted size of US\$ million by 2029 with a CAGR of % during review period.

The research report highlights the growth potential of the global Sports Equipment Distribution market. Sports Equipment Distribution are expected to show stable growth in the future market. However, product differentiation, reducing costs, and supply chain optimization remain crucial for the widespread adoption of Sports Equipment Distribution. Market players need to invest in research and development, forge strategic partnerships, and align their offerings with evolving consumer preferences to capitalize on the immense opportunities presented by the Sports Equipment Distribution market.

#### Key Features:

The report on Sports Equipment Distribution market reflects various aspects and provide valuable insights into the industry.

Market Size and Growth: The research report provide an overview of the current size and growth of the Sports Equipment Distribution market. It may include historical data, market segmentation by Type (e.g., Track and Field Equipment, Weight Lifting Equipment), and regional breakdowns.

Market Drivers and Challenges: The report can identify and analyse the factors driving



the growth of the Sports Equipment Distribution market, such as government regulations, environmental concerns, technological advancements, and changing consumer preferences. It can also highlight the challenges faced by the industry, including infrastructure limitations, range anxiety, and high upfront costs.

Competitive Landscape: The research report provides analysis of the competitive landscape within the Sports Equipment Distribution market. It includes profiles of key players, their market share, strategies, and product offerings. The report can also highlight emerging players and their potential impact on the market.

Technological Developments: The research report can delve into the latest technological developments in the Sports Equipment Distribution industry. This include advancements in Sports Equipment Distribution technology, Sports Equipment Distribution new entrants, Sports Equipment Distribution new investment, and other innovations that are shaping the future of Sports Equipment Distribution.

Downstream Procumbent Preference: The report can shed light on customer procumbent behaviour and adoption trends in the Sports Equipment Distribution market. It includes factors influencing customer 'purchasing decisions, preferences for Sports Equipment Distribution product.

Government Policies and Incentives: The research report analyse the impact of government policies and incentives on the Sports Equipment Distribution market. This may include an assessment of regulatory frameworks, subsidies, tax incentives, and other measures aimed at promoting Sports Equipment Distribution market. The report also evaluates the effectiveness of these policies in driving market growth.

Environmental Impact and Sustainability: The research report assess the environmental impact and sustainability aspects of the Sports Equipment Distribution market.

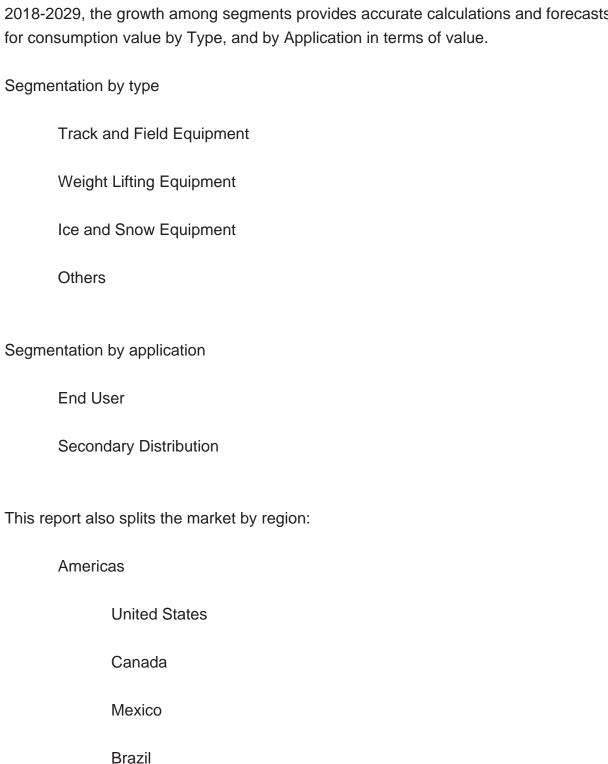
Market Forecasts and Future Outlook: Based on the analysis conducted, the research report provide market forecasts and outlook for the Sports Equipment Distribution industry. This includes projections of market size, growth rates, regional trends, and predictions on technological advancements and policy developments.

Recommendations and Opportunities: The report conclude with recommendations for industry stakeholders, policymakers, and investors. It highlights potential opportunities for market players to capitalize on emerging trends, overcome challenges, and contribute to the growth and development of the Sports Equipment Distribution market.



## Market Segmentation:

Sports Equipment Distribution market is split by Type and by Application. For the period 2018-2029, the growth among segments provides accurate calculations and forecasts



**APAC** 





The below companies that are profiled have been selected based on inputs gathered from primary experts and analyzing the company's coverage, product portfolio, its



market	penetration.
	Catsports
	National Sports Products
	Sports Distributors
	Canadawide Sports
	Summitsport
	C & T Sports Trading
	Global Synergy Sports
	Endurosupply
	PAN WEST
	Dans
	Lifesports
	Olympic Sports Goods
	LA Sports
	Dropship
	Reydon Sports PLC
	Sports Gear Trading
	CKB Products
	Wolfis

Big Rock Sports



۱۸	/estmount	Distributors	Inc

**RHSports** 

Cobra Sport Sdn Bhd



## **Contents**

The report requires updating with new data and is sent in 48 hours after order is placed.

According to our LPI (LP Information) latest study, the global Sports Equipment Distribution market size was valued at US\$ million in 2022. With growing demand in downstream market, the Sports Equipment Distribution is forecast to a readjusted size of US\$ million by 2029 with a CAGR of % during review period.

The research report highlights the growth potential of the global Sports Equipment Distribution market. Sports Equipment Distribution are expected to show stable growth in the future market. However, product differentiation, reducing costs, and supply chain optimization remain crucial for the widespread adoption of Sports Equipment Distribution. Market players need to invest in research and development, forge strategic partnerships, and align their offerings with evolving consumer preferences to capitalize on the immense opportunities presented by the Sports Equipment Distribution market.

### Key Features:

The report on Sports Equipment Distribution market reflects various aspects and provide valuable insights into the industry.

Market Size and Growth: The research report provide an overview of the current size and growth of the Sports Equipment Distribution market. It may include historical data, market segmentation by Type (e.g., Track and Field Equipment, Weight Lifting Equipment), and regional breakdowns.

Market Drivers and Challenges: The report can identify and analyse the factors driving the growth of the Sports Equipment Distribution market, such as government regulations, environmental concerns, technological advancements, and changing consumer preferences. It can also highlight the challenges faced by the industry, including infrastructure limitations, range anxiety, and high upfront costs.

Competitive Landscape: The research report provides analysis of the competitive landscape within the Sports Equipment Distribution market. It includes profiles of key players, their market share, strategies, and product offerings. The report can also highlight emerging players and their potential impact on the market.



Technological Developments: The research report can delve into the latest technological developments in the Sports Equipment Distribution industry. This include advancements in Sports Equipment Distribution technology, Sports Equipment Distribution new entrants, Sports Equipment Distribution new investment, and other innovations that are shaping the future of Sports Equipment Distribution.

Downstream Procumbent Preference: The report can shed light on customer procumbent behaviour and adoption trends in the Sports Equipment Distribution market. It includes factors influencing customer 'purchasing decisions, preferences for Sports Equipment Distribution product.

Government Policies and Incentives: The research report analyse the impact of government policies and incentives on the Sports Equipment Distribution market. This may include an assessment of regulatory frameworks, subsidies, tax incentives, and other measures aimed at promoting Sports Equipment Distribution market. The report also evaluates the effectiveness of these policies in driving market growth.

Environmental Impact and Sustainability: The research report assess the environmental impact and sustainability aspects of the Sports Equipment Distribution market.

Market Forecasts and Future Outlook: Based on the analysis conducted, the research report provide market forecasts and outlook for the Sports Equipment Distribution industry. This includes projections of market size, growth rates, regional trends, and predictions on technological advancements and policy developments.

Recommendations and Opportunities: The report conclude with recommendations for industry stakeholders, policymakers, and investors. It highlights potential opportunities for market players to capitalize on emerging trends, overcome challenges, and contribute to the growth and development of the Sports Equipment Distribution market.

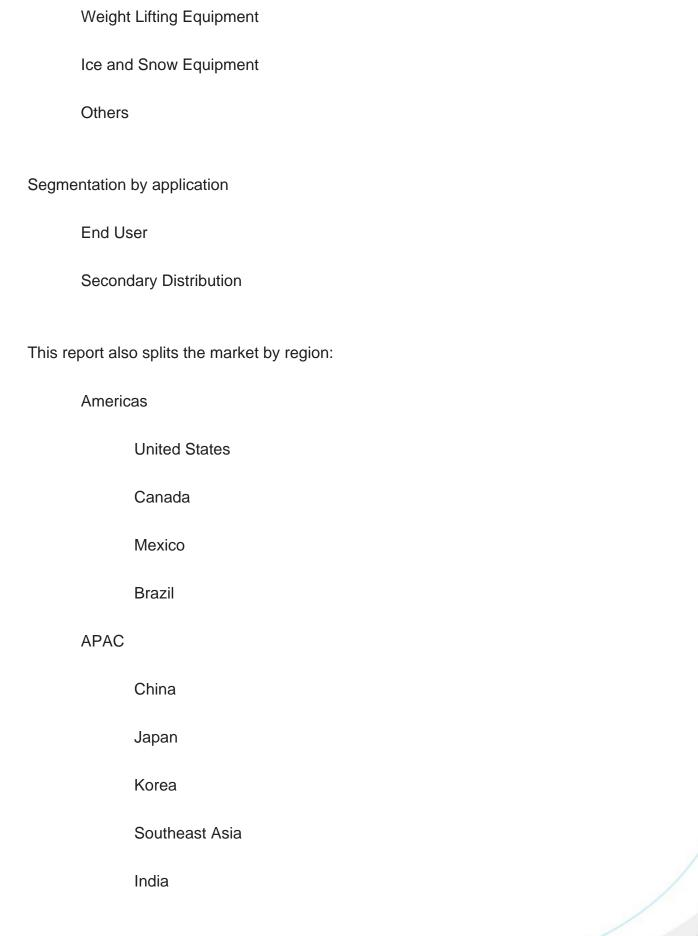
#### Market Segmentation:

Sports Equipment Distribution market is split by Type and by Application. For the period 2018-2029, the growth among segments provides accurate calculations and forecasts for consumption value by Type, and by Application in terms of value.

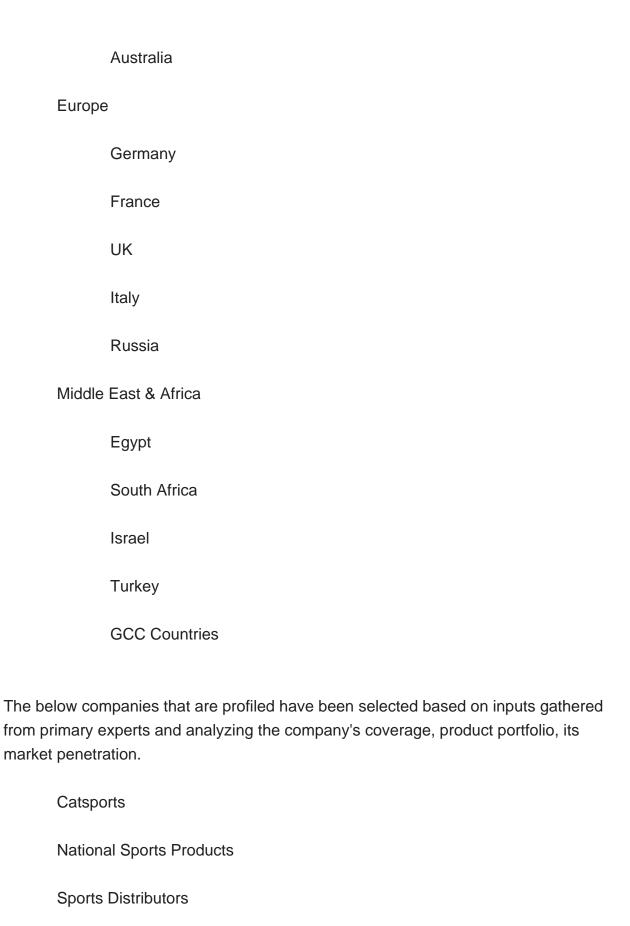
Segmentation by type

Track and Field Equipment









Canadawide Sports



Summitsport

•
C & T Sports Trading
Global Synergy Sports
Endurosupply
PAN WEST
Dans
Lifesports
Olympic Sports Goods
LA Sports
Dropship
Reydon Sports PLC
Sports Gear Trading
CKB Products
Wolfis
Big Rock Sports
Westmount Distributors Inc.
RHSports
Cobra Sport Sdn Bhd



# **List Of Tables**

#### LIST OF TABLES

- Table 1. Sports Equipment Distribution Market Size CAGR by Region (2018 VS 2022 VS 2029) & (\$ Millions)
- Table 2. Major Players of Track and Field Equipment
- Table 3. Major Players of Weight Lifting Equipment
- Table 4. Major Players of Ice and Snow Equipment
- Table 5. Major Players of Others
- Table 6. Sports Equipment Distribution Market Size CAGR by Type (2018 VS 2022 VS 2029) & (\$ Millions)
- Table 7. Global Sports Equipment Distribution Market Size by Type (2018-2023) & (\$ Millions)
- Table 8. Global Sports Equipment Distribution Market Size Market Share by Type (2018-2023)
- Table 9. Sports Equipment Distribution Market Size CAGR by Application (2018 VS 2022 VS 2029) & (\$ Millions)
- Table 10. Global Sports Equipment Distribution Market Size by Application (2018-2023) & (\$ Millions)
- Table 11. Global Sports Equipment Distribution Market Size Market Share by Application (2018-2023)
- Table 12. Global Sports Equipment Distribution Revenue by Players (2018-2023) & (\$ Millions)
- Table 13. Global Sports Equipment Distribution Revenue Market Share by Player (2018-2023)
- Table 14. Sports Equipment Distribution Key Players Head office and Products Offered
- Table 15. Sports Equipment Distribution Concentration Ratio (CR3, CR5 and CR10) & (2021-2023)
- Table 16. New Products and Potential Entrants
- Table 17. Mergers & Acquisitions, Expansion
- Table 18. Global Sports Equipment Distribution Market Size by Regions 2018-2023 & (\$ Millions)
- Table 19. Global Sports Equipment Distribution Market Size Market Share by Regions (2018-2023)
- Table 20. Global Sports Equipment Distribution Revenue by Country/Region (2018-2023) & (\$ millions)
- Table 21. Global Sports Equipment Distribution Revenue Market Share by Country/Region (2018-2023)



- Table 22. Americas Sports Equipment Distribution Market Size by Country (2018-2023) & (\$ Millions)
- Table 23. Americas Sports Equipment Distribution Market Size Market Share by Country (2018-2023)
- Table 24. Americas Sports Equipment Distribution Market Size by Type (2018-2023) & (\$ Millions)
- Table 25. Americas Sports Equipment Distribution Market Size Market Share by Type (2018-2023)
- Table 26. Americas Sports Equipment Distribution Market Size by Application (2018-2023) & (\$ Millions)
- Table 27. Americas Sports Equipment Distribution Market Size Market Share by Application (2018-2023)
- Table 28. APAC Sports Equipment Distribution Market Size by Region (2018-2023) & (\$ Millions)
- Table 29. APAC Sports Equipment Distribution Market Size Market Share by Region (2018-2023)
- Table 30. APAC Sports Equipment Distribution Market Size by Type (2018-2023) & (\$ Millions)
- Table 31. APAC Sports Equipment Distribution Market Size Market Share by Type (2018-2023)
- Table 32. APAC Sports Equipment Distribution Market Size by Application (2018-2023) & (\$ Millions)
- Table 33. APAC Sports Equipment Distribution Market Size Market Share by Application (2018-2023)
- Table 34. Europe Sports Equipment Distribution Market Size by Country (2018-2023) & (\$ Millions)
- Table 35. Europe Sports Equipment Distribution Market Size Market Share by Country (2018-2023)
- Table 36. Europe Sports Equipment Distribution Market Size by Type (2018-2023) & (\$ Millions)
- Table 37. Europe Sports Equipment Distribution Market Size Market Share by Type (2018-2023)
- Table 38. Europe Sports Equipment Distribution Market Size by Application (2018-2023) & (\$ Millions)
- Table 39. Europe Sports Equipment Distribution Market Size Market Share by Application (2018-2023)
- Table 40. Middle East & Africa Sports Equipment Distribution Market Size by Region (2018-2023) & (\$ Millions)
- Table 41. Middle East & Africa Sports Equipment Distribution Market Size Market Share



by Region (2018-2023)

Table 42. Middle East & Africa Sports Equipment Distribution Market Size by Type (2018-2023) & (\$ Millions)

Table 43. Middle East & Africa Sports Equipment Distribution Market Size Market Share by Type (2018-2023)

Table 44. Middle East & Africa Sports Equipment Distribution Market Size by Application (2018-2023) & (\$ Millions)

Table 45. Middle East & Africa Sports Equipment Distribution Market Size Market Share by Application (2018-2023)

Table 46. Key Market Drivers & Growth Opportunities of Sports Equipment Distribution

Table 47. Key Market Challenges & Risks of Sports Equipment Distribution

Table 48. Key Industry Trends of Sports Equipment Distribution

Table 49. Global Sports Equipment Distribution Market Size Forecast by Regions (2024-2029) & (\$ Millions)

Table 50. Global Sports Equipment Distribution Market Size Market Share Forecast by Regions (2024-2029)

Table 51. Global Sports Equipment Distribution Market Size Forecast by Type (2024-2029) & (\$ Millions)

Table 52. Global Sports Equipment Distribution Market Size Forecast by Application (2024-2029) & (\$ Millions)

Table 53. Catsports Details, Company Type, Sports Equipment Distribution Area Served and Its Competitors

Table 54. Catsports Sports Equipment Distribution Product Offered

Table 55. Catsports Sports Equipment Distribution Revenue (\$ million), Gross Margin and Market Share (2018-2023)

Table 56. Catsports Main Business

Table 57. Catsports Latest Developments

Table 58. National Sports Products Details, Company Type, Sports Equipment Distribution Area Served and Its Competitors

Table 59. National Sports Products Sports Equipment Distribution Product Offered

Table 60. National Sports Products Main Business

Table 61. National Sports Products Sports Equipment Distribution Revenue (\$ million),

Gross Margin and Market Share (2018-2023)

Table 62. National Sports Products Latest Developments

Table 63. Sports Distributors Details, Company Type, Sports Equipment Distribution Area Served and Its Competitors

Table 64. Sports Distributors Sports Equipment Distribution Product Offered

Table 65. Sports Distributors Main Business

Table 66. Sports Distributors Sports Equipment Distribution Revenue (\$ million), Gross



Margin and Market Share (2018-2023)

Table 67. Sports Distributors Latest Developments

Table 68. Canadawide Sports Details, Company Type, Sports Equipment Distribution

Area Served and Its Competitors

Table 69. Canadawide Sports Sports Equipment Distribution Product Offered

Table 70. Canadawide Sports Main Business

Table 71. Canadawide Sports Equipment Distribution Revenue (\$ million), Gross

Margin and Market Share (2018-2023)

Table 72. Canadawide Sports Latest Developments

Table 73. Summitsport Details, Company Type, Sports Equipment Distribution Area

Served and Its Competitors

Table 74. Summitsport Sports Equipment Distribution Product Offered

Table 75. Summitsport Main Business

Table 76. Summitsport Sports Equipment Distribution Revenue (\$ million), Gross

Margin and Market Share (2018-2023)

Table 77. Summitsport Latest Developments

Table 78. C & T Sports Trading Details, Company Type, Sports Equipment Distribution

Area Served and Its Competitors

Table 79. C & T Sports Trading Sports Equipment Distribution Product Offered

Table 80. C & T Sports Trading Main Business

Table 81. C & T Sports Trading Sports Equipment Distribution Revenue (\$ million),

Gross Margin and Market Share (2018-2023)

Table 82. C & T Sports Trading Latest Developments

Table 83. Global Synergy Sports Details, Company Type, Sports Equipment Distribution

Area Served and Its Competitors

Table 84. Global Synergy Sports Sports Equipment Distribution Product Offered

Table 85. Global Synergy Sports Main Business

Table 86. Global Synergy Sports Sports Equipment Distribution Revenue (\$ million),

Gross Margin and Market Share (2018-2023)

Table 87. Global Synergy Sports Latest Developments

Table 88. Endurosupply Details, Company Type, Sports Equipment Distribution Area

Served and Its Competitors

Table 89. Endurosupply Sports Equipment Distribution Product Offered

Table 90. Endurosupply Main Business

Table 91. Endurosupply Sports Equipment Distribution Revenue (\$ million), Gross

Margin and Market Share (2018-2023)

Table 92. Endurosupply Latest Developments

Table 93. PAN WEST Details, Company Type, Sports Equipment Distribution Area

Served and Its Competitors



Table 94. PAN WEST Sports Equipment Distribution Product Offered

Table 95. PAN WEST Main Business

Table 96. PAN WEST Sports Equipment Distribution Revenue (\$ million), Gross Margin and Market Share (2018-2023)

Table 97. PAN WEST Latest Developments

Table 98. Dans Details, Company Type, Sports Equipment Distribution Area Served and Its Competitors

Table 99. Dans Sports Equipment Distribution Product Offered

Table 100. Dans Main Business

Table 101. Dans Sports Equipment Distribution Revenue (\$ million), Gross Margin and Market Share (2018-2023)

Table 102. Dans Latest Developments

Table 103. Lifesports Details, Company Type, Sports Equipment Distribution Area Served and Its Competitors

Table 104. Lifesports Sports Equipment Distribution Product Offered

Table 105. Lifesports Sports Equipment Distribution Revenue (\$ million), Gross Margin and Market Share (2018-2023)

Table 106. Lifesports Main Business

Table 107. Lifesports Latest Developments

Table 108. Olympic Sports Goods Details, Company Type, Sports Equipment

Distribution Area Served and Its Competitors

Table 109. Olympic Sports Goods Sports Equipment Distribution Product Offered

Table 110. Olympic Sports Goods Main Business

Table 111. Olympic Sports Goods Sports Equipment Distribution Revenue (\$ million),

Gross Margin and Market Share (2018-2023)

Table 112. Olympic Sports Goods Latest Developments

Table 113. LA Sports Details, Company Type, Sports Equipment Distribution Area Served and Its Competitors

Table 114. LA Sports Sports Equipment Distribution Product Offered

Table 115. LA Sports Main Business

Table 116. LA Sports Sports Equipment Distribution Revenue (\$ million), Gross Margin and Market Share (2018-2023)

Table 117. LA Sports Latest Developments

Table 118. Dropship Details, Company Type, Sports Equipment Distribution Area Served and Its Competitors

Table 119. Dropship Sports Equipment Distribution Product Offered

Table 120. Dropship Main Business

Table 121. Dropship Sports Equipment Distribution Revenue (\$ million), Gross Margin and Market Share (2018-2023)



Table 122. Dropship Latest Developments

Table 123. Reydon Sports PLC Details, Company Type, Sports Equipment Distribution Area Served and Its Competitors

Table 124. Reydon Sports PLC Sports Equipment Distribution Product Offered

Table 125. Reydon Sports PLC Main Business

Table 126. Reydon Sports PLC Sports Equipment Distribution Revenue (\$ million),

Gross Margin and Market Share (2018-2023)

Table 127. Reydon Sports PLC Latest Developments

Table 128. Sports Gear Trading Details, Company Type, Sports Equipment Distribution Area Served and Its Competitors

Table 129. Sports Gear Trading Sports Equipment Distribution Product Offered

Table 130. Sports Gear Trading Main Business

Table 131. Sports Gear Trading Sports Equipment Distribution Revenue (\$ million),

Gross Margin and Market Share (2018-2023)

Table 132. Sports Gear Trading Latest Developments

Table 133. CKB Products Details, Company Type, Sports Equipment Distribution Area Served and Its Competitors

Table 134. CKB Products Sports Equipment Distribution Product Offered

Table 135. CKB Products Main Business

Table 136. CKB Products Sports Equipment Distribution Revenue (\$ million), Gross Margin and Market Share (2018-2023)

Table 137. CKB Products Latest Developments

Table 138. Wolfis Details, Company Type, Sports Equipment Distribution Area Served and Its Competitors

Table 139. Wolfis Sports Equipment Distribution Product Offered

Table 140. Wolfis Main Business

Table 141. Wolfis Sports Equipment Distribution Revenue (\$ million), Gross Margin and Market Share (2018-2023)

Table 142. Wolfis Latest Developments

Table 143. Big Rock Sports Details, Company Type, Sports Equipment Distribution Area Served and Its Competitors

Table 144. Big Rock Sports Sports Equipment Distribution Product Offered

Table 145. Big Rock Sports Main Business

Table 146. Big Rock Sports Sports Equipment Distribution Revenue (\$ million), Gross Margin and Market Share (2018-2023)

Table 147. Big Rock Sports Latest Developments

Table 148. Westmount Distributors Inc. Details, Company Type, Sports Equipment Distribution Area Served and Its Competitors

Table 149. Westmount Distributors Inc. Sports Equipment Distribution Product Offered



Table 150. Westmount Distributors Inc. Main Business

Table 151. Westmount Distributors Inc. Sports Equipment Distribution Revenue (\$ million), Gross Margin and Market Share (2018-2023)

Table 152. Westmount Distributors Inc. Latest Developments

Table 153. RHSports Details, Company Type, Sports Equipment Distribution Area Served and Its Competitors

Table 154. RHSports Sports Equipment Distribution Product Offered

Table 155. RHSports Sports Equipment Distribution Revenue (\$ million), Gross Margin and Market Share (2018-2023)

Table 156. RHSports Main Business

Table 157. RHSports Latest Developments

Table 158. Cobra Sport Sdn Bhd Details, Company Type, Sports Equipment Distribution Area Served and Its Competitors

Table 159. Cobra Sport Sdn Bhd Sports Equipment Distribution Product Offered

Table 160. Cobra Sport Sdn Bhd Main Business

Table 161. Cobra Sport Sdn Bhd Sports Equipment Distribution Revenue (\$ million),

Gross Margin and Market Share (2018-2023)

Table 162. Cobra Sport Sdn Bhd Latest Developments



# **List Of Figures**

#### **LIST OF FIGURES**

- Figure 1. Sports Equipment Distribution Report Years Considered
- Figure 2. Research Objectives
- Figure 3. Research Methodology
- Figure 4. Research Process and Data Source
- Figure 5. Global Sports Equipment Distribution Market Size Growth Rate 2018-2029 (\$ Millions)
- Figure 6. Sports Equipment Distribution Sales by Geographic Region (2018, 2022 & 2029) & (\$ millions)
- Figure 7. Sports Equipment Distribution Sales Market Share by Country/Region (2022)
- Figure 8. Sports Equipment Distribution Sales Market Share by Country/Region (2018, 2022 & 2029)
- Figure 9. Global Sports Equipment Distribution Market Size Market Share by Type in 2022
- Figure 10. Sports Equipment Distribution in End User
- Figure 11. Global Sports Equipment Distribution Market: End User (2018-2023) & (\$ Millions)
- Figure 12. Sports Equipment Distribution in Secondary Distribution
- Figure 13. Global Sports Equipment Distribution Market: Secondary Distribution (2018-2023) & (\$ Millions)
- Figure 14. Global Sports Equipment Distribution Market Size Market Share by Application in 2022
- Figure 15. Global Sports Equipment Distribution Revenue Market Share by Player in 2022
- Figure 16. Global Sports Equipment Distribution Market Size Market Share by Regions (2018-2023)
- Figure 17. Americas Sports Equipment Distribution Market Size 2018-2023 (\$ Millions)
- Figure 18. APAC Sports Equipment Distribution Market Size 2018-2023 (\$ Millions)
- Figure 19. Europe Sports Equipment Distribution Market Size 2018-2023 (\$ Millions)
- Figure 20. Middle East & Africa Sports Equipment Distribution Market Size 2018-2023 (\$ Millions)
- Figure 21. Americas Sports Equipment Distribution Value Market Share by Country in 2022
- Figure 22. United States Sports Equipment Distribution Market Size Growth 2018-2023 (\$ Millions)
- Figure 23. Canada Sports Equipment Distribution Market Size Growth 2018-2023 (\$



- Millions)
- Figure 24. Mexico Sports Equipment Distribution Market Size Growth 2018-2023 (\$ Millions)
- Figure 25. Brazil Sports Equipment Distribution Market Size Growth 2018-2023 (\$ Millions)
- Figure 26. APAC Sports Equipment Distribution Market Size Market Share by Region in 2022
- Figure 27. APAC Sports Equipment Distribution Market Size Market Share by Type in 2022
- Figure 28. APAC Sports Equipment Distribution Market Size Market Share by Application in 2022
- Figure 29. China Sports Equipment Distribution Market Size Growth 2018-2023 (\$ Millions)
- Figure 30. Japan Sports Equipment Distribution Market Size Growth 2018-2023 (\$ Millions)
- Figure 31. Korea Sports Equipment Distribution Market Size Growth 2018-2023 (\$ Millions)
- Figure 32. Southeast Asia Sports Equipment Distribution Market Size Growth 2018-2023 (\$ Millions)
- Figure 33. India Sports Equipment Distribution Market Size Growth 2018-2023 (\$ Millions)
- Figure 34. Australia Sports Equipment Distribution Market Size Growth 2018-2023 (\$ Millions)
- Figure 35. Europe Sports Equipment Distribution Market Size Market Share by Country in 2022
- Figure 36. Europe Sports Equipment Distribution Market Size Market Share by Type (2018-2023)
- Figure 37. Europe Sports Equipment Distribution Market Size Market Share by Application (2018-2023)
- Figure 38. Germany Sports Equipment Distribution Market Size Growth 2018-2023 (\$ Millions)
- Figure 39. France Sports Equipment Distribution Market Size Growth 2018-2023 (\$ Millions)
- Figure 40. UK Sports Equipment Distribution Market Size Growth 2018-2023 (\$ Millions)
- Figure 41. Italy Sports Equipment Distribution Market Size Growth 2018-2023 (\$ Millions)
- Figure 42. Russia Sports Equipment Distribution Market Size Growth 2018-2023 (\$ Millions)
- Figure 43. Middle East & Africa Sports Equipment Distribution Market Size Market



Share by Region (2018-2023)

Figure 44. Middle East & Africa Sports Equipment Distribution Market Size Market Share by Type (2018-2023)

Figure 45. Middle East & Africa Sports Equipment Distribution Market Size Market Share by Application (2018-2023)

Figure 46. Egypt Sports Equipment Distribution Market Size Growth 2018-2023 (\$ Millions)

Figure 47. South Africa Sports Equipment Distribution Market Size Growth 2018-2023 (\$ Millions)

Figure 48. Israel Sports Equipment Distribution Market Size Growth 2018-2023 (\$ Millions)

Figure 49. Turkey Sports Equipment Distribution Market Size Growth 2018-2023 (\$ Millions)

Figure 50. GCC Country Sports Equipment Distribution Market Size Growth 2018-2023 (\$ Millions)

Figure 51. Americas Sports Equipment Distribution Market Size 2024-2029 (\$ Millions)

Figure 52. APAC Sports Equipment Distribution Market Size 2024-2029 (\$ Millions)

Figure 53. Europe Sports Equipment Distribution Market Size 2024-2029 (\$ Millions)

Figure 54. Middle East & Africa Sports Equipment Distribution Market Size 2024-2029 (\$ Millions)

Figure 55. United States Sports Equipment Distribution Market Size 2024-2029 (\$ Millions)

Figure 56. Canada Sports Equipment Distribution Market Size 2024-2029 (\$ Millions)

Figure 57. Mexico Sports Equipment Distribution Market Size 2024-2029 (\$ Millions)

Figure 58. Brazil Sports Equipment Distribution Market Size 2024-2029 (\$ Millions)

Figure 59. China Sports Equipment Distribution Market Size 2024-2029 (\$ Millions)

Figure 60. Japan Sports Equipment Distribution Market Size 2024-2029 (\$ Millions)

Figure 61. Korea Sports Equipment Distribution Market Size 2024-2029 (\$ Millions)

Figure 62. Southeast Asia Sports Equipment Distribution Market Size 2024-2029 (\$ Millions)

Figure 63. India Sports Equipment Distribution Market Size 2024-2029 (\$ Millions)

Figure 64. Australia Sports Equipment Distribution Market Size 2024-2029 (\$ Millions)

Figure 65. Germany Sports Equipment Distribution Market Size 2024-2029 (\$ Millions)

Figure 66. France Sports Equipment Distribution Market Size 2024-2029 (\$ Millions)

Figure 67. UK Sports Equipment Distribution Market Size 2024-2029 (\$ Millions)

Figure 68. Italy Sports Equipment Distribution Market Size 2024-2029 (\$ Millions)

Figure 69. Russia Sports Equipment Distribution Market Size 2024-2029 (\$ Millions)

Figure 70. Spain Sports Equipment Distribution Market Size 2024-2029 (\$ Millions)

Figure 71. Egypt Sports Equipment Distribution Market Size 2024-2029 (\$ Millions)



Figure 72. South Africa Sports Equipment Distribution Market Size 2024-2029 (\$ Millions)

Figure 73. Israel Sports Equipment Distribution Market Size 2024-2029 (\$ Millions)

Figure 74. Turkey Sports Equipment Distribution Market Size 2024-2029 (\$ Millions)

Figure 75. GCC Countries Sports Equipment Distribution Market Size 2024-2029 (\$ Millions)

Figure 76. Global Sports Equipment Distribution Market Size Market Share Forecast by Type (2024-2029)

Figure 77. Global Sports Equipment Distribution Market Size Market Share Forecast by Application (2024-2029)



#### I would like to order

Product name: Global Sports Equipment Distribution Market Growth (Status and Outlook) 2023-2029

Product link: <a href="https://marketpublishers.com/r/G71FF0FDC7D0EN.html">https://marketpublishers.com/r/G71FF0FDC7D0EN.html</a>

Price: US\$ 3,660.00 (Single User License / Electronic Delivery)

If you want to order Corporate License or Hard Copy, please, contact our Customer

Service:

info@marketpublishers.com

# **Payment**

To pay by Credit Card (Visa, MasterCard, American Express, PayPal), please, click button on product page <a href="https://marketpublishers.com/r/G71FF0FDC7D0EN.html">https://marketpublishers.com/r/G71FF0FDC7D0EN.html</a>

To pay by Wire Transfer, please, fill in your contact details in the form below:

First name:		
Last name:		
Email:		
Company:		
Address:		
City:		
Zip code:		
Country:		
Tel:		
Fax:		
Your message:		
	**All fields are required	
	Custumer signature	

Please, note that by ordering from marketpublishers.com you are agreeing to our Terms & Conditions at <a href="https://marketpublishers.com/docs/terms.html">https://marketpublishers.com/docs/terms.html</a>

To place an order via fax simply print this form, fill in the information below and fax the completed form to +44 20 7900 3970