

# **Global Spinel Ferrite Market Growth 2023-2029**

https://marketpublishers.com/r/G34DB61D991FEN.html

Date: November 2023

Pages: 118

Price: US\$ 3,660.00 (Single User License)

ID: G34DB61D991FEN

## **Abstracts**

The report requires updating with new data and is sent in 48 hours after order is placed.

According to our LPI (LP Information) latest study, the global Spinel Ferrite market size was valued at US\$ million in 2022. With growing demand in downstream market, the Spinel Ferrite is forecast to a readjusted size of US\$ million by 2029 with a CAGR of % during review period.

The research report highlights the growth potential of the global Spinel Ferrite market. Spinel Ferrite are expected to show stable growth in the future market. However, product differentiation, reducing costs, and supply chain optimization remain crucial for the widespread adoption of Spinel Ferrite. Market players need to invest in research and development, forge strategic partnerships, and align their offerings with evolving consumer preferences to capitalize on the immense opportunities presented by the Spinel Ferrite market.

Spinel ferrite is a type of magnetic material that belongs to the spinel group of minerals. It is a compound composed of iron oxide (Fe2O3) and other metal oxides, such as zinc oxide (ZnO) or manganese oxide (MnO). The general chemical formula for spinel ferrite is MFe2O4, where M represents a divalent metal ion.

#### Key Features:

The report on Spinel Ferrite market reflects various aspects and provide valuable insights into the industry.

Market Size and Growth: The research report provide an overview of the current size and growth of the Spinel Ferrite market. It may include historical data, market segmentation by Type (e.g., Flaky, Lumpy), and regional breakdowns.



Market Drivers and Challenges: The report can identify and analyse the factors driving the growth of the Spinel Ferrite market, such as government regulations, environmental concerns, technological advancements, and changing consumer preferences. It can also highlight the challenges faced by the industry, including infrastructure limitations, range anxiety, and high upfront costs.

Competitive Landscape: The research report provides analysis of the competitive landscape within the Spinel Ferrite market. It includes profiles of key players, their market share, strategies, and product offerings. The report can also highlight emerging players and their potential impact on the market.

Technological Developments: The research report can delve into the latest technological developments in the Spinel Ferrite industry. This include advancements in Spinel Ferrite technology, Spinel Ferrite new entrants, Spinel Ferrite new investment, and other innovations that are shaping the future of Spinel Ferrite.

Downstream Procumbent Preference: The report can shed light on customer procumbent behaviour and adoption trends in the Spinel Ferrite market. It includes factors influencing customer 'purchasing decisions, preferences for Spinel Ferrite product.

Government Policies and Incentives: The research report analyse the impact of government policies and incentives on the Spinel Ferrite market. This may include an assessment of regulatory frameworks, subsidies, tax incentives, and other measures aimed at promoting Spinel Ferrite market. The report also evaluates the effectiveness of these policies in driving market growth.

Environmental Impact and Sustainability: The research report assess the environmental impact and sustainability aspects of the Spinel Ferrite market.

Market Forecasts and Future Outlook: Based on the analysis conducted, the research report provide market forecasts and outlook for the Spinel Ferrite industry. This includes projections of market size, growth rates, regional trends, and predictions on technological advancements and policy developments.

Recommendations and Opportunities: The report conclude with recommendations for industry stakeholders, policymakers, and investors. It highlights potential opportunities for market players to capitalize on emerging trends, overcome challenges, and



contribute to the growth and development of the Spinel Ferrite market.

Market Segmentation:

Spinel Ferrite market is split by Type and by Application. For the period 2018-2029, the growth among segments provides accurate calculations and forecasts for consumption value by Type, and by Application in terms of volume and value.

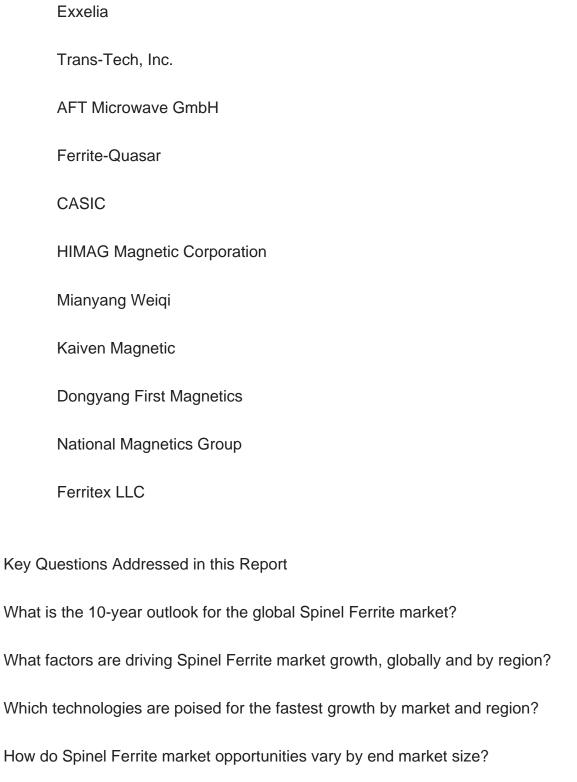




APAC		
	China	
	Japan	
	Korea	
	Southeast Asia	
	India	
	Australia	
Europe	e	
	Germany	
	France	
	UK	
	Italy	
	Russia	
Middle East & Africa		
	Egypt	
	South Africa	
	Israel	
	Turkey	
	GCC Countries	



The below companies that are profiled have been selected based on inputs gathered from primary experts and analyzing the company's coverage, product portfolio, its market penetration.



How does Spinel Ferrite break out type, application?



# **Contents**

The report requires updating with new data and is sent in 48 hours after order is placed.

According to our LPI (LP Information) latest study, the global Spinel Ferrite market size was valued at US\$ million in 2022. With growing demand in downstream market, the Spinel Ferrite is forecast to a readjusted size of US\$ million by 2029 with a CAGR of % during review period.

The research report highlights the growth potential of the global Spinel Ferrite market. Spinel Ferrite are expected to show stable growth in the future market. However, product differentiation, reducing costs, and supply chain optimization remain crucial for the widespread adoption of Spinel Ferrite. Market players need to invest in research and development, forge strategic partnerships, and align their offerings with evolving consumer preferences to capitalize on the immense opportunities presented by the Spinel Ferrite market.

Spinel ferrite is a type of magnetic material that belongs to the spinel group of minerals. It is a compound composed of iron oxide (Fe2O3) and other metal oxides, such as zinc oxide (ZnO) or manganese oxide (MnO). The general chemical formula for spinel ferrite is MFe2O4, where M represents a divalent metal ion.

## Key Features:

The report on Spinel Ferrite market reflects various aspects and provide valuable insights into the industry.

Market Size and Growth: The research report provide an overview of the current size and growth of the Spinel Ferrite market. It may include historical data, market segmentation by Type (e.g., Flaky, Lumpy), and regional breakdowns.

Market Drivers and Challenges: The report can identify and analyse the factors driving the growth of the Spinel Ferrite market, such as government regulations, environmental concerns, technological advancements, and changing consumer preferences. It can also highlight the challenges faced by the industry, including infrastructure limitations, range anxiety, and high upfront costs.

Competitive Landscape: The research report provides analysis of the competitive



landscape within the Spinel Ferrite market. It includes profiles of key players, their market share, strategies, and product offerings. The report can also highlight emerging players and their potential impact on the market.

Technological Developments: The research report can delve into the latest technological developments in the Spinel Ferrite industry. This include advancements in Spinel Ferrite technology, Spinel Ferrite new entrants, Spinel Ferrite new investment, and other innovations that are shaping the future of Spinel Ferrite.

Downstream Procumbent Preference: The report can shed light on customer procumbent behaviour and adoption trends in the Spinel Ferrite market. It includes factors influencing customer 'purchasing decisions, preferences for Spinel Ferrite product.

Government Policies and Incentives: The research report analyse the impact of government policies and incentives on the Spinel Ferrite market. This may include an assessment of regulatory frameworks, subsidies, tax incentives, and other measures aimed at promoting Spinel Ferrite market. The report also evaluates the effectiveness of these policies in driving market growth.

Environmental Impact and Sustainability: The research report assess the environmental impact and sustainability aspects of the Spinel Ferrite market.

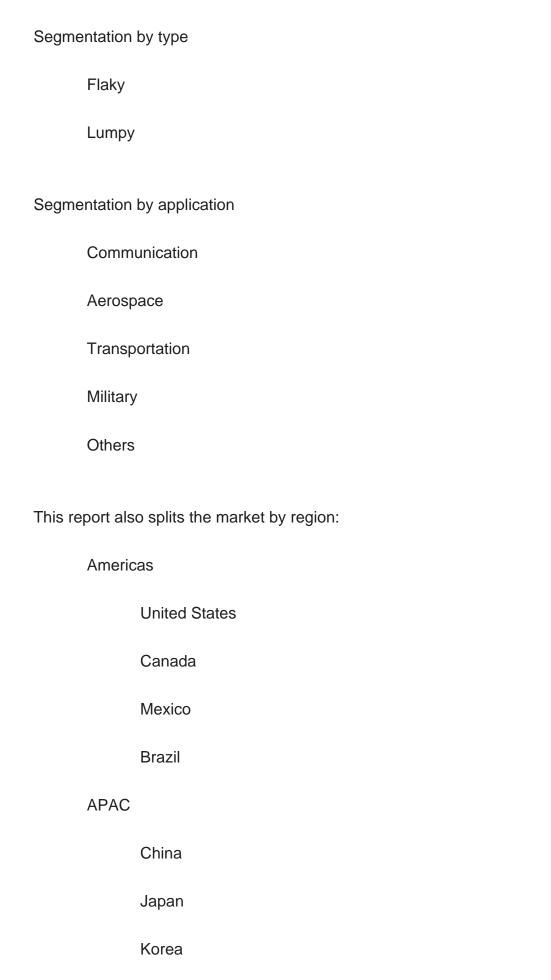
Market Forecasts and Future Outlook: Based on the analysis conducted, the research report provide market forecasts and outlook for the Spinel Ferrite industry. This includes projections of market size, growth rates, regional trends, and predictions on technological advancements and policy developments.

Recommendations and Opportunities: The report conclude with recommendations for industry stakeholders, policymakers, and investors. It highlights potential opportunities for market players to capitalize on emerging trends, overcome challenges, and contribute to the growth and development of the Spinel Ferrite market.


### Market Segmentation:

Spinel Ferrite market is split by Type and by Application. For the period 2018-2029, the growth among segments provides accurate calculations and forecasts for consumption value by Type, and by Application in terms of volume and value.









The below companies that are profiled have been selected based on inputs gathered from primary experts and analyzing the company's coverage, product portfolio, its market penetration.

Exxelia

Trans-Tech, Inc.



Ferrite-Quasar

AFT Microwave GmbH

CASIC		
HIMAG Magnetic Corporation		
Mianyang Weiqi		
Kaiven Magnetic		
Dongyang First Magnetics		
National Magnetics Group		
Ferritex LLC		
Key Questions Addressed in this Report		
What is the 10-year outlook for the global Spinel Ferrite market?		
What factors are driving Spinel Ferrite market growth, globally and by region?		
Which technologies are poised for the fastest growth by market and region?		
How do Spinel Ferrite market opportunities vary by end market size?		
How does Spinel Ferrite break out type, application?		



# **List Of Tables**

#### LIST OF TABLES

- Table 1. Spinel Ferrite Annual Sales CAGR by Geographic Region (2018, 2022 & 2029) & (\$ millions)
- Table 2. Spinel Ferrite Annual Sales CAGR by Country/Region (2018, 2022 & 2029) & (\$ millions)
- Table 3. Major Players of Flaky
- Table 4. Major Players of Lumpy
- Table 5. Global Spinel Ferrite Sales by Type (2018-2023) & (Tons)
- Table 6. Global Spinel Ferrite Sales Market Share by Type (2018-2023)
- Table 7. Global Spinel Ferrite Revenue by Type (2018-2023) & (\$ million)
- Table 8. Global Spinel Ferrite Revenue Market Share by Type (2018-2023)
- Table 9. Global Spinel Ferrite Sale Price by Type (2018-2023) & (US\$/Ton)
- Table 10. Global Spinel Ferrite Sales by Application (2018-2023) & (Tons)
- Table 11. Global Spinel Ferrite Sales Market Share by Application (2018-2023)
- Table 12. Global Spinel Ferrite Revenue by Application (2018-2023)
- Table 13. Global Spinel Ferrite Revenue Market Share by Application (2018-2023)
- Table 14. Global Spinel Ferrite Sale Price by Application (2018-2023) & (US\$/Ton)
- Table 15. Global Spinel Ferrite Sales by Company (2018-2023) & (Tons)
- Table 16. Global Spinel Ferrite Sales Market Share by Company (2018-2023)
- Table 17. Global Spinel Ferrite Revenue by Company (2018-2023) (\$ Millions)
- Table 18. Global Spinel Ferrite Revenue Market Share by Company (2018-2023)
- Table 19. Global Spinel Ferrite Sale Price by Company (2018-2023) & (US\$/Ton)
- Table 20. Key Manufacturers Spinel Ferrite Producing Area Distribution and Sales Area
- Table 21. Players Spinel Ferrite Products Offered
- Table 22. Spinel Ferrite Concentration Ratio (CR3, CR5 and CR10) & (2018-2023)
- Table 23. New Products and Potential Entrants
- Table 24. Mergers & Acquisitions, Expansion
- Table 25. Global Spinel Ferrite Sales by Geographic Region (2018-2023) & (Tons)
- Table 26. Global Spinel Ferrite Sales Market Share Geographic Region (2018-2023)
- Table 27. Global Spinel Ferrite Revenue by Geographic Region (2018-2023) & (\$ millions)
- Table 28. Global Spinel Ferrite Revenue Market Share by Geographic Region (2018-2023)
- Table 29. Global Spinel Ferrite Sales by Country/Region (2018-2023) & (Tons)
- Table 30. Global Spinel Ferrite Sales Market Share by Country/Region (2018-2023)
- Table 31. Global Spinel Ferrite Revenue by Country/Region (2018-2023) & (\$ millions)



- Table 32. Global Spinel Ferrite Revenue Market Share by Country/Region (2018-2023)
- Table 33. Americas Spinel Ferrite Sales by Country (2018-2023) & (Tons)
- Table 34. Americas Spinel Ferrite Sales Market Share by Country (2018-2023)
- Table 35. Americas Spinel Ferrite Revenue by Country (2018-2023) & (\$ Millions)
- Table 36. Americas Spinel Ferrite Revenue Market Share by Country (2018-2023)
- Table 37. Americas Spinel Ferrite Sales by Type (2018-2023) & (Tons)
- Table 38. Americas Spinel Ferrite Sales by Application (2018-2023) & (Tons)
- Table 39. APAC Spinel Ferrite Sales by Region (2018-2023) & (Tons)
- Table 40. APAC Spinel Ferrite Sales Market Share by Region (2018-2023)
- Table 41. APAC Spinel Ferrite Revenue by Region (2018-2023) & (\$ Millions)
- Table 42. APAC Spinel Ferrite Revenue Market Share by Region (2018-2023)
- Table 43. APAC Spinel Ferrite Sales by Type (2018-2023) & (Tons)
- Table 44. APAC Spinel Ferrite Sales by Application (2018-2023) & (Tons)
- Table 45. Europe Spinel Ferrite Sales by Country (2018-2023) & (Tons)
- Table 46. Europe Spinel Ferrite Sales Market Share by Country (2018-2023)
- Table 47. Europe Spinel Ferrite Revenue by Country (2018-2023) & (\$ Millions)
- Table 48. Europe Spinel Ferrite Revenue Market Share by Country (2018-2023)
- Table 49. Europe Spinel Ferrite Sales by Type (2018-2023) & (Tons)
- Table 50. Europe Spinel Ferrite Sales by Application (2018-2023) & (Tons)
- Table 51. Middle East & Africa Spinel Ferrite Sales by Country (2018-2023) & (Tons)
- Table 52. Middle East & Africa Spinel Ferrite Sales Market Share by Country (2018-2023)
- Table 53. Middle East & Africa Spinel Ferrite Revenue by Country (2018-2023) & (\$ Millions)
- Table 54. Middle East & Africa Spinel Ferrite Revenue Market Share by Country (2018-2023)
- Table 55. Middle East & Africa Spinel Ferrite Sales by Type (2018-2023) & (Tons)
- Table 56. Middle East & Africa Spinel Ferrite Sales by Application (2018-2023) & (Tons)
- Table 57. Key Market Drivers & Growth Opportunities of Spinel Ferrite
- Table 58. Key Market Challenges & Risks of Spinel Ferrite
- Table 59. Key Industry Trends of Spinel Ferrite
- Table 60. Spinel Ferrite Raw Material
- Table 61. Key Suppliers of Raw Materials
- Table 62. Spinel Ferrite Distributors List
- Table 63. Spinel Ferrite Customer List
- Table 64. Global Spinel Ferrite Sales Forecast by Region (2024-2029) & (Tons)
- Table 65. Global Spinel Ferrite Revenue Forecast by Region (2024-2029) & (\$ millions)
- Table 66. Americas Spinel Ferrite Sales Forecast by Country (2024-2029) & (Tons)
- Table 67. Americas Spinel Ferrite Revenue Forecast by Country (2024-2029) & (\$



## millions)

- Table 68. APAC Spinel Ferrite Sales Forecast by Region (2024-2029) & (Tons)
- Table 69. APAC Spinel Ferrite Revenue Forecast by Region (2024-2029) & (\$ millions)
- Table 70. Europe Spinel Ferrite Sales Forecast by Country (2024-2029) & (Tons)
- Table 71. Europe Spinel Ferrite Revenue Forecast by Country (2024-2029) & (\$ millions)
- Table 72. Middle East & Africa Spinel Ferrite Sales Forecast by Country (2024-2029) & (Tons)
- Table 73. Middle East & Africa Spinel Ferrite Revenue Forecast by Country (2024-2029) & (\$ millions)
- Table 74. Global Spinel Ferrite Sales Forecast by Type (2024-2029) & (Tons)
- Table 75. Global Spinel Ferrite Revenue Forecast by Type (2024-2029) & (\$ Millions)
- Table 76. Global Spinel Ferrite Sales Forecast by Application (2024-2029) & (Tons)
- Table 77. Global Spinel Ferrite Revenue Forecast by Application (2024-2029) & (\$ Millions)
- Table 78. Exxelia Basic Information, Spinel Ferrite Manufacturing Base, Sales Area and Its Competitors
- Table 79. Exxelia Spinel Ferrite Product Portfolios and Specifications
- Table 80. Exxelia Spinel Ferrite Sales (Tons), Revenue (\$ Million), Price (US\$/Ton) and Gross Margin (2018-2023)
- Table 81. Exxelia Main Business
- Table 82. Exxelia Latest Developments
- Table 83. Trans-Tech, Inc. Basic Information, Spinel Ferrite Manufacturing Base, Sales Area and Its Competitors
- Table 84. Trans-Tech, Inc. Spinel Ferrite Product Portfolios and Specifications
- Table 85. Trans-Tech, Inc. Spinel Ferrite Sales (Tons), Revenue (\$ Million), Price (US\$/Ton) and Gross Margin (2018-2023)
- Table 86. Trans-Tech, Inc. Main Business
- Table 87. Trans-Tech, Inc. Latest Developments
- Table 88. AFT Microwave GmbH Basic Information, Spinel Ferrite Manufacturing Base, Sales Area and Its Competitors
- Table 89. AFT Microwave GmbH Spinel Ferrite Product Portfolios and Specifications
- Table 90. AFT Microwave GmbH Spinel Ferrite Sales (Tons), Revenue (\$ Million), Price (US\$/Ton) and Gross Margin (2018-2023)
- Table 91. AFT Microwave GmbH Main Business
- Table 92. AFT Microwave GmbH Latest Developments
- Table 93. Ferrite-Quasar Basic Information, Spinel Ferrite Manufacturing Base, Sales Area and Its Competitors
- Table 94. Ferrite-Quasar Spinel Ferrite Product Portfolios and Specifications



Table 95. Ferrite-Quasar Spinel Ferrite Sales (Tons), Revenue (\$ Million), Price (US\$/Ton) and Gross Margin (2018-2023)

Table 96. Ferrite-Quasar Main Business

Table 97. Ferrite-Quasar Latest Developments

Table 98. CASIC Basic Information, Spinel Ferrite Manufacturing Base, Sales Area and Its Competitors

Table 99. CASIC Spinel Ferrite Product Portfolios and Specifications

Table 100. CASIC Spinel Ferrite Sales (Tons), Revenue (\$ Million), Price (US\$/Ton) and Gross Margin (2018-2023)

Table 101. CASIC Main Business

Table 102. CASIC Latest Developments

Table 103. HIMAG Magnetic Corporation Basic Information, Spinel Ferrite

Manufacturing Base, Sales Area and Its Competitors

Table 104. HIMAG Magnetic Corporation Spinel Ferrite Product Portfolios and Specifications

Table 105. HIMAG Magnetic Corporation Spinel Ferrite Sales (Tons), Revenue (\$

Million), Price (US\$/Ton) and Gross Margin (2018-2023)

Table 106. HIMAG Magnetic Corporation Main Business

Table 107. HIMAG Magnetic Corporation Latest Developments

Table 108. Mianyang Weiqi Basic Information, Spinel Ferrite Manufacturing Base, Sales Area and Its Competitors

Table 109. Mianyang Weiqi Spinel Ferrite Product Portfolios and Specifications

Table 110. Mianyang Weiqi Spinel Ferrite Sales (Tons), Revenue (\$ Million), Price

(US\$/Ton) and Gross Margin (2018-2023)

Table 111. Mianyang Weigi Main Business

Table 112. Mianyang Weiqi Latest Developments

Table 113. Kaiven Magnetic Basic Information, Spinel Ferrite Manufacturing Base,

Sales Area and Its Competitors

Table 114. Kaiven Magnetic Spinel Ferrite Product Portfolios and Specifications

Table 115. Kaiven Magnetic Spinel Ferrite Sales (Tons), Revenue (\$ Million), Price

(US\$/Ton) and Gross Margin (2018-2023)

Table 116. Kaiven Magnetic Main Business

Table 117. Kaiven Magnetic Latest Developments

Table 118. Dongyang First Magnetics Basic Information, Spinel Ferrite Manufacturing

Base, Sales Area and Its Competitors

Table 119. Dongyang First Magnetics Spinel Ferrite Product Portfolios and Specifications

Table 120. Dongyang First Magnetics Spinel Ferrite Sales (Tons), Revenue (\$ Million), Price (US\$/Ton) and Gross Margin (2018-2023)



Table 121. Dongyang First Magnetics Main Business

Table 122. Dongyang First Magnetics Latest Developments

Table 123. National Magnetics Group Basic Information, Spinel Ferrite Manufacturing

Base, Sales Area and Its Competitors

Table 124. National Magnetics Group Spinel Ferrite Product Portfolios and Specifications

Table 125. National Magnetics Group Spinel Ferrite Sales (Tons), Revenue (\$ Million),

Price (US\$/Ton) and Gross Margin (2018-2023)

Table 126. National Magnetics Group Main Business

Table 127. National Magnetics Group Latest Developments

Table 128. Ferritex LLC Basic Information, Spinel Ferrite Manufacturing Base, Sales

Area and Its Competitors

Table 129. Ferritex LLC Spinel Ferrite Product Portfolios and Specifications

Table 130. Ferritex LLC Spinel Ferrite Sales (Tons), Revenue (\$ Million), Price

(US\$/Ton) and Gross Margin (2018-2023)

Table 131. Ferritex LLC Main Business

Table 132. Ferritex LLC Latest Developments



# **List Of Figures**

#### **LIST OF FIGURES**

- Figure 1. Picture of Spinel Ferrite
- Figure 2. Spinel Ferrite Report Years Considered
- Figure 3. Research Objectives
- Figure 4. Research Methodology
- Figure 5. Research Process and Data Source
- Figure 6. Global Spinel Ferrite Sales Growth Rate 2018-2029 (Tons)
- Figure 7. Global Spinel Ferrite Revenue Growth Rate 2018-2029 (\$ Millions)
- Figure 8. Spinel Ferrite Sales by Region (2018, 2022 & 2029) & (\$ Millions)
- Figure 9. Product Picture of Flaky
- Figure 10. Product Picture of Lumpy
- Figure 11. Global Spinel Ferrite Sales Market Share by Type in 2022
- Figure 12. Global Spinel Ferrite Revenue Market Share by Type (2018-2023)
- Figure 13. Spinel Ferrite Consumed in Communication
- Figure 14. Global Spinel Ferrite Market: Communication (2018-2023) & (Tons)
- Figure 15. Spinel Ferrite Consumed in Aerospace
- Figure 16. Global Spinel Ferrite Market: Aerospace (2018-2023) & (Tons)
- Figure 17. Spinel Ferrite Consumed in Transportation
- Figure 18. Global Spinel Ferrite Market: Transportation (2018-2023) & (Tons)
- Figure 19. Spinel Ferrite Consumed in Military
- Figure 20. Global Spinel Ferrite Market: Military (2018-2023) & (Tons)
- Figure 21. Spinel Ferrite Consumed in Others
- Figure 22. Global Spinel Ferrite Market: Others (2018-2023) & (Tons)
- Figure 23. Global Spinel Ferrite Sales Market Share by Application (2022)
- Figure 24. Global Spinel Ferrite Revenue Market Share by Application in 2022
- Figure 25. Spinel Ferrite Sales Market by Company in 2022 (Tons)
- Figure 26. Global Spinel Ferrite Sales Market Share by Company in 2022
- Figure 27. Spinel Ferrite Revenue Market by Company in 2022 (\$ Million)
- Figure 28. Global Spinel Ferrite Revenue Market Share by Company in 2022
- Figure 29. Global Spinel Ferrite Sales Market Share by Geographic Region (2018-2023)
- Figure 30. Global Spinel Ferrite Revenue Market Share by Geographic Region in 2022
- Figure 31. Americas Spinel Ferrite Sales 2018-2023 (Tons)
- Figure 32. Americas Spinel Ferrite Revenue 2018-2023 (\$ Millions)
- Figure 33. APAC Spinel Ferrite Sales 2018-2023 (Tons)
- Figure 34. APAC Spinel Ferrite Revenue 2018-2023 (\$ Millions)
- Figure 35. Europe Spinel Ferrite Sales 2018-2023 (Tons)



- Figure 36. Europe Spinel Ferrite Revenue 2018-2023 (\$ Millions)
- Figure 37. Middle East & Africa Spinel Ferrite Sales 2018-2023 (Tons)
- Figure 38. Middle East & Africa Spinel Ferrite Revenue 2018-2023 (\$ Millions)
- Figure 39. Americas Spinel Ferrite Sales Market Share by Country in 2022
- Figure 40. Americas Spinel Ferrite Revenue Market Share by Country in 2022
- Figure 41. Americas Spinel Ferrite Sales Market Share by Type (2018-2023)
- Figure 42. Americas Spinel Ferrite Sales Market Share by Application (2018-2023)
- Figure 43. United States Spinel Ferrite Revenue Growth 2018-2023 (\$ Millions)
- Figure 44. Canada Spinel Ferrite Revenue Growth 2018-2023 (\$ Millions)
- Figure 45. Mexico Spinel Ferrite Revenue Growth 2018-2023 (\$ Millions)
- Figure 46. Brazil Spinel Ferrite Revenue Growth 2018-2023 (\$ Millions)
- Figure 47. APAC Spinel Ferrite Sales Market Share by Region in 2022
- Figure 48. APAC Spinel Ferrite Revenue Market Share by Regions in 2022
- Figure 49. APAC Spinel Ferrite Sales Market Share by Type (2018-2023)
- Figure 50. APAC Spinel Ferrite Sales Market Share by Application (2018-2023)
- Figure 51. China Spinel Ferrite Revenue Growth 2018-2023 (\$ Millions)
- Figure 52. Japan Spinel Ferrite Revenue Growth 2018-2023 (\$ Millions)
- Figure 53. South Korea Spinel Ferrite Revenue Growth 2018-2023 (\$ Millions)
- Figure 54. Southeast Asia Spinel Ferrite Revenue Growth 2018-2023 (\$ Millions)
- Figure 55. India Spinel Ferrite Revenue Growth 2018-2023 (\$ Millions)
- Figure 56. Australia Spinel Ferrite Revenue Growth 2018-2023 (\$ Millions)
- Figure 57. China Taiwan Spinel Ferrite Revenue Growth 2018-2023 (\$ Millions)
- Figure 58. Europe Spinel Ferrite Sales Market Share by Country in 2022
- Figure 59. Europe Spinel Ferrite Revenue Market Share by Country in 2022
- Figure 60. Europe Spinel Ferrite Sales Market Share by Type (2018-2023)
- Figure 61. Europe Spinel Ferrite Sales Market Share by Application (2018-2023)
- Figure 62. Germany Spinel Ferrite Revenue Growth 2018-2023 (\$ Millions)
- Figure 63. France Spinel Ferrite Revenue Growth 2018-2023 (\$ Millions)
- Figure 64. UK Spinel Ferrite Revenue Growth 2018-2023 (\$ Millions)
- Figure 65. Italy Spinel Ferrite Revenue Growth 2018-2023 (\$ Millions)
- Figure 66. Russia Spinel Ferrite Revenue Growth 2018-2023 (\$ Millions)
- Figure 67. Middle East & Africa Spinel Ferrite Sales Market Share by Country in 2022
- Figure 68. Middle East & Africa Spinel Ferrite Revenue Market Share by Country in 2022
- Figure 69. Middle East & Africa Spinel Ferrite Sales Market Share by Type (2018-2023)
- Figure 70. Middle East & Africa Spinel Ferrite Sales Market Share by Application (2018-2023)
- Figure 71. Egypt Spinel Ferrite Revenue Growth 2018-2023 (\$ Millions)
- Figure 72. South Africa Spinel Ferrite Revenue Growth 2018-2023 (\$ Millions)



- Figure 73. Israel Spinel Ferrite Revenue Growth 2018-2023 (\$ Millions)
- Figure 74. Turkey Spinel Ferrite Revenue Growth 2018-2023 (\$ Millions)
- Figure 75. GCC Country Spinel Ferrite Revenue Growth 2018-2023 (\$ Millions)
- Figure 76. Manufacturing Cost Structure Analysis of Spinel Ferrite in 2022
- Figure 77. Manufacturing Process Analysis of Spinel Ferrite
- Figure 78. Industry Chain Structure of Spinel Ferrite
- Figure 79. Channels of Distribution
- Figure 80. Global Spinel Ferrite Sales Market Forecast by Region (2024-2029)
- Figure 81. Global Spinel Ferrite Revenue Market Share Forecast by Region (2024-2029)
- Figure 82. Global Spinel Ferrite Sales Market Share Forecast by Type (2024-2029)
- Figure 83. Global Spinel Ferrite Revenue Market Share Forecast by Type (2024-2029)
- Figure 84. Global Spinel Ferrite Sales Market Share Forecast by Application (2024-2029)
- Figure 85. Global Spinel Ferrite Revenue Market Share Forecast by Application (2024-2029)



## I would like to order

Product name: Global Spinel Ferrite Market Growth 2023-2029

Product link: <a href="https://marketpublishers.com/r/G34DB61D991FEN.html">https://marketpublishers.com/r/G34DB61D991FEN.html</a>

Price: US\$ 3,660.00 (Single User License / Electronic Delivery)

If you want to order Corporate License or Hard Copy, please, contact our Customer

Service:

info@marketpublishers.com

# **Payment**

To pay by Credit Card (Visa, MasterCard, American Express, PayPal), please, click button on product page <a href="https://marketpublishers.com/r/G34DB61D991FEN.html">https://marketpublishers.com/r/G34DB61D991FEN.html</a>

To pay by Wire Transfer, please, fill in your contact details in the form below:

First name:	
Last name:	
Email:	
Company:	
Address:	
City:	
Zip code:	
Country:	
Tel:	
Fax:	
Your message:	
	**All fields are required
	Custumer signature

Please, note that by ordering from marketpublishers.com you are agreeing to our Terms & Conditions at <a href="https://marketpublishers.com/docs/terms.html">https://marketpublishers.com/docs/terms.html</a>

To place an order via fax simply print this form, fill in the information below and fax the completed form to +44 20 7900 3970