

# Global Spheroidal Graphite Cast Iron Tube Market Growth 2024-2030

https://marketpublishers.com/r/GC7E69F305CEN.html

Date: May 2024

Pages: 117

Price: US\$ 3,660.00 (Single User License)

ID: GC7E69F305CEN

#### **Abstracts**

The report requires updating with new data and is sent in 48 hours after order is placed.

Spheroidal Graphite Cast Iron Tube is a tube made of ductile cast iron commonly used for potable water transmission and distribution.

The global Spheroidal Graphite Cast Iron Tube market size is projected to grow from US\$ million in 2024 to US\$ million in 2030; it is expected to grow at a CAGR of %from 2024 to 2030.

LP Information, Inc. (LPI) 'newest research report, the "Spheroidal Graphite Cast Iron Tube Industry Forecast" looks at past sales and reviews total world Spheroidal Graphite Cast Iron Tube sales in 2023, providing a comprehensive analysis by region and market sector of projected Spheroidal Graphite Cast Iron Tube sales for 2024 through 2030. With Spheroidal Graphite Cast Iron Tube sales broken down by region, market sector and sub-sector, this report provides a detailed analysis in US\$ millions of the world Spheroidal Graphite Cast Iron Tube industry.

This Insight Report provides a comprehensive analysis of the global Spheroidal Graphite Cast Iron Tube landscape and highlights key trends related to product segmentation, company formation, revenue, and market share, latest development, and M&A activity. This report also analyzes the strategies of leading global companies with a focus on Spheroidal Graphite Cast Iron Tube portfolios and capabilities, market entry strategies, market positions, and geographic footprints, to better understand these firms' unique position in an accelerating global Spheroidal Graphite Cast Iron Tube market.



This Insight Report evaluates the key market trends, drivers, and affecting factors shaping the global outlook for Spheroidal Graphite Cast Iron Tube and breaks down the forecast by Type, by Application, geography, and market size to highlight emerging pockets of opportunity. With a transparent methodology based on hundreds of bottom-up qualitative and quantitative market inputs, this study forecast offers a highly nuanced view of the current state and future trajectory in the global Spheroidal Graphite Cast Iron Tube.

United States market for Spheroidal Graphite Cast Iron Tube is estimated to increase from US\$ million in 2023 to US\$ million by 2030, at a CAGR of % from 2024 through 2030.

China market for Spheroidal Graphite Cast Iron Tube is estimated to increase from US\$ million in 2023 to US\$ million by 2030, at a CAGR of % from 2024 through 2030.

Europe market for Spheroidal Graphite Cast Iron Tube is estimated to increase from US\$ million in 2023 to US\$ million by 2030, at a CAGR of % from 2024 through 2030.

Global key Spheroidal Graphite Cast Iron Tube players cover Saint-Gobain, Kubota, US Pipe, Jindal SAW, Electro-steel Steels, etc. In terms of revenue, the global two largest companies occupied for a share nearly

% in 2023.

This report presents a comprehensive overview, market shares, and growth opportunities of Spheroidal Graphite Cast Iron Tube market by product type, application, key manufacturers and key regions and countries.

Segmentation by Type:

DN 80mm-300mm

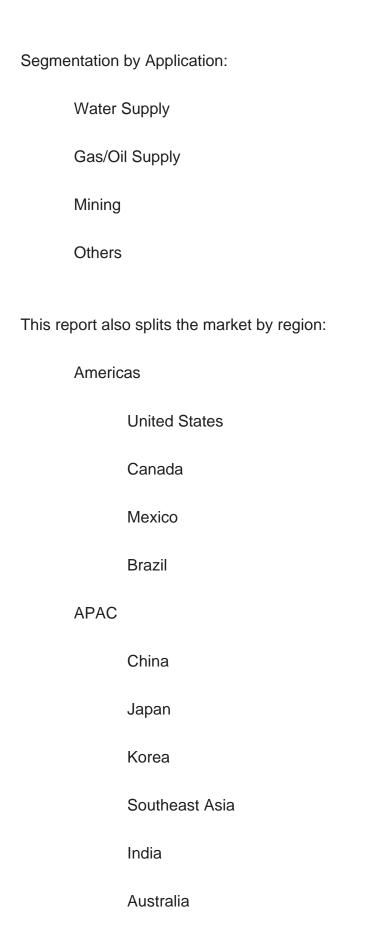
DN 350mm-1000mm

DN 1100mm-1200mm

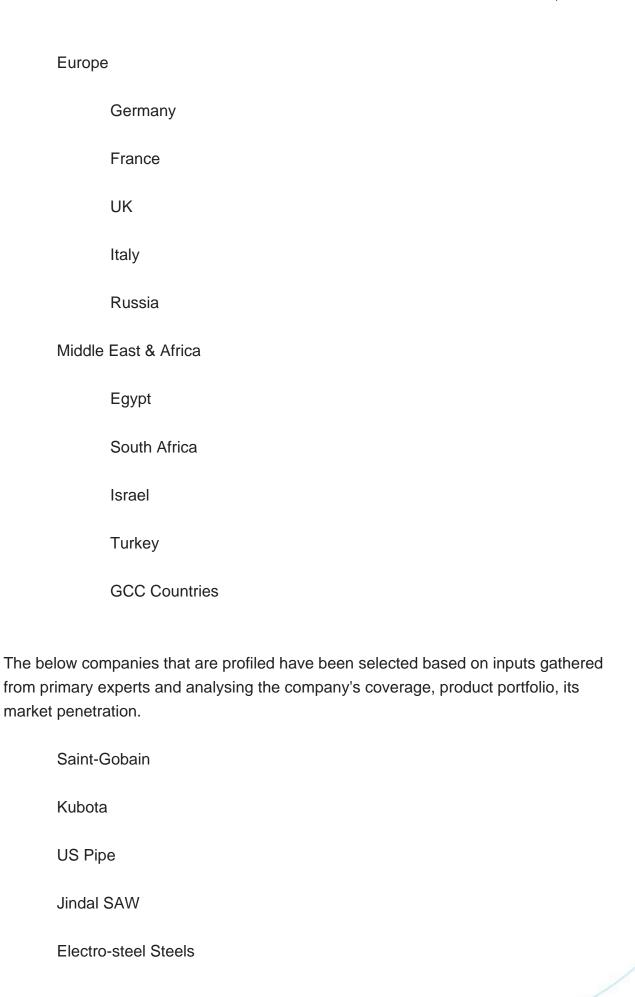
DN 1400mm-2000mm

Others

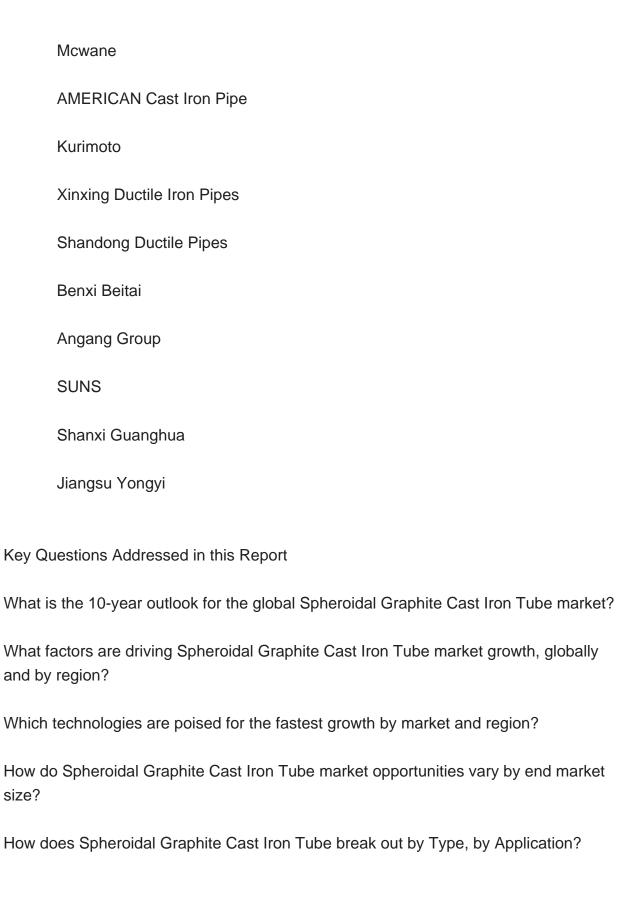














#### **Contents**

#### 1 SCOPE OF THE REPORT

- 1.1 Market Introduction
- 1.2 Years Considered
- 1.3 Research Objectives
- 1.4 Market Research Methodology
- 1.5 Research Process and Data Source
- 1.6 Economic Indicators
- 1.7 Currency Considered
- 1.8 Market Estimation Caveats

#### **2 EXECUTIVE SUMMARY**

- 2.1 World Market Overview
  - 2.1.1 Global Spheroidal Graphite Cast Iron Tube Annual Sales 2019-2030
- 2.1.2 World Current & Future Analysis for Spheroidal Graphite Cast Iron Tube by Geographic Region, 2019, 2023 & 2030
- 2.1.3 World Current & Future Analysis for Spheroidal Graphite Cast Iron Tube by Country/Region, 2019, 2023 & 2030
- 2.2 Spheroidal Graphite Cast Iron Tube Segment by Type
  - 2.2.1 DN 80mm-300mm
  - 2.2.2 DN 350mm-1000mm
  - 2.2.3 DN 1100mm-1200mm
  - 2.2.4 DN 1400mm-2000mm
  - 2.2.5 Others
- 2.3 Spheroidal Graphite Cast Iron Tube Sales by Type
- 2.3.1 Global Spheroidal Graphite Cast Iron Tube Sales Market Share by Type (2019-2024)
- 2.3.2 Global Spheroidal Graphite Cast Iron Tube Revenue and Market Share by Type (2019-2024)
- 2.3.3 Global Spheroidal Graphite Cast Iron Tube Sale Price by Type (2019-2024)
- 2.4 Spheroidal Graphite Cast Iron Tube Segment by Application
  - 2.4.1 Water Supply
  - 2.4.2 Gas/Oil Supply
  - 2.4.3 Mining
  - 2.4.4 Others
- 2.5 Spheroidal Graphite Cast Iron Tube Sales by Application



- 2.5.1 Global Spheroidal Graphite Cast Iron Tube Sale Market Share by Application (2019-2024)
- 2.5.2 Global Spheroidal Graphite Cast Iron Tube Revenue and Market Share by Application (2019-2024)
- 2.5.3 Global Spheroidal Graphite Cast Iron Tube Sale Price by Application (2019-2024)

#### **3 GLOBAL BY COMPANY**

- 3.1 Global Spheroidal Graphite Cast Iron Tube Breakdown Data by Company
- 3.1.1 Global Spheroidal Graphite Cast Iron Tube Annual Sales by Company (2019-2024)
- 3.1.2 Global Spheroidal Graphite Cast Iron Tube Sales Market Share by Company (2019-2024)
- 3.2 Global Spheroidal Graphite Cast Iron Tube Annual Revenue by Company (2019-2024)
  - 3.2.1 Global Spheroidal Graphite Cast Iron Tube Revenue by Company (2019-2024)
- 3.2.2 Global Spheroidal Graphite Cast Iron Tube Revenue Market Share by Company (2019-2024)
- 3.3 Global Spheroidal Graphite Cast Iron Tube Sale Price by Company
- 3.4 Key Manufacturers Spheroidal Graphite Cast Iron Tube Producing Area Distribution, Sales Area, Product Type
- 3.4.1 Key Manufacturers Spheroidal Graphite Cast Iron Tube Product Location Distribution
- 3.4.2 Players Spheroidal Graphite Cast Iron Tube Products Offered
- 3.5 Market Concentration Rate Analysis
  - 3.5.1 Competition Landscape Analysis
  - 3.5.2 Concentration Ratio (CR3, CR5 and CR10) & (2019-2024)
- 3.6 New Products and Potential Entrants
- 3.7 Market M&A Activity & Strategy

### 4 WORLD HISTORIC REVIEW FOR SPHEROIDAL GRAPHITE CAST IRON TUBE BY GEOGRAPHIC REGION

- 4.1 World Historic Spheroidal Graphite Cast Iron Tube Market Size by Geographic Region (2019-2024)
- 4.1.1 Global Spheroidal Graphite Cast Iron Tube Annual Sales by Geographic Region (2019-2024)
- 4.1.2 Global Spheroidal Graphite Cast Iron Tube Annual Revenue by Geographic



#### Region (2019-2024)

- 4.2 World Historic Spheroidal Graphite Cast Iron Tube Market Size by Country/Region (2019-2024)
- 4.2.1 Global Spheroidal Graphite Cast Iron Tube Annual Sales by Country/Region (2019-2024)
- 4.2.2 Global Spheroidal Graphite Cast Iron Tube Annual Revenue by Country/Region (2019-2024)
- 4.3 Americas Spheroidal Graphite Cast Iron Tube Sales Growth
- 4.4 APAC Spheroidal Graphite Cast Iron Tube Sales Growth
- 4.5 Europe Spheroidal Graphite Cast Iron Tube Sales Growth
- 4.6 Middle East & Africa Spheroidal Graphite Cast Iron Tube Sales Growth

#### **5 AMERICAS**

- 5.1 Americas Spheroidal Graphite Cast Iron Tube Sales by Country
  - 5.1.1 Americas Spheroidal Graphite Cast Iron Tube Sales by Country (2019-2024)
- 5.1.2 Americas Spheroidal Graphite Cast Iron Tube Revenue by Country (2019-2024)
- 5.2 Americas Spheroidal Graphite Cast Iron Tube Sales by Type (2019-2024)
- 5.3 Americas Spheroidal Graphite Cast Iron Tube Sales by Application (2019-2024)
- 5.4 United States
- 5.5 Canada
- 5.6 Mexico
- 5.7 Brazil

#### 6 APAC

- 6.1 APAC Spheroidal Graphite Cast Iron Tube Sales by Region
  - 6.1.1 APAC Spheroidal Graphite Cast Iron Tube Sales by Region (2019-2024)
  - 6.1.2 APAC Spheroidal Graphite Cast Iron Tube Revenue by Region (2019-2024)
- 6.2 APAC Spheroidal Graphite Cast Iron Tube Sales by Type (2019-2024)
- 6.3 APAC Spheroidal Graphite Cast Iron Tube Sales by Application (2019-2024)
- 6.4 China
- 6.5 Japan
- 6.6 South Korea
- 6.7 Southeast Asia
- 6.8 India
- 6.9 Australia
- 6.10 China Taiwan



#### **7 EUROPE**

- 7.1 Europe Spheroidal Graphite Cast Iron Tube by Country
  - 7.1.1 Europe Spheroidal Graphite Cast Iron Tube Sales by Country (2019-2024)
  - 7.1.2 Europe Spheroidal Graphite Cast Iron Tube Revenue by Country (2019-2024)
- 7.2 Europe Spheroidal Graphite Cast Iron Tube Sales by Type (2019-2024)
- 7.3 Europe Spheroidal Graphite Cast Iron Tube Sales by Application (2019-2024)
- 7.4 Germany
- 7.5 France
- 7.6 UK
- 7.7 Italy
- 7.8 Russia

#### **8 MIDDLE EAST & AFRICA**

- 8.1 Middle East & Africa Spheroidal Graphite Cast Iron Tube by Country
- 8.1.1 Middle East & Africa Spheroidal Graphite Cast Iron Tube Sales by Country (2019-2024)
- 8.1.2 Middle East & Africa Spheroidal Graphite Cast Iron Tube Revenue by Country (2019-2024)
- 8.2 Middle East & Africa Spheroidal Graphite Cast Iron Tube Sales by Type (2019-2024)
- 8.3 Middle East & Africa Spheroidal Graphite Cast Iron Tube Sales by Application (2019-2024)
- 8.4 Egypt
- 8.5 South Africa
- 8.6 Israel
- 8.7 Turkey
- 8.8 GCC Countries

#### 9 MARKET DRIVERS, CHALLENGES AND TRENDS

- 9.1 Market Drivers & Growth Opportunities
- 9.2 Market Challenges & Risks
- 9.3 Industry Trends

#### 10 MANUFACTURING COST STRUCTURE ANALYSIS

10.1 Raw Material and Suppliers



- 10.2 Manufacturing Cost Structure Analysis of Spheroidal Graphite Cast Iron Tube
- 10.3 Manufacturing Process Analysis of Spheroidal Graphite Cast Iron Tube
- 10.4 Industry Chain Structure of Spheroidal Graphite Cast Iron Tube

#### 11 MARKETING, DISTRIBUTORS AND CUSTOMER

- 11.1 Sales Channel
- 11.1.1 Direct Channels
- 11.1.2 Indirect Channels
- 11.2 Spheroidal Graphite Cast Iron Tube Distributors
- 11.3 Spheroidal Graphite Cast Iron Tube Customer

# 12 WORLD FORECAST REVIEW FOR SPHEROIDAL GRAPHITE CAST IRON TUBE BY GEOGRAPHIC REGION

- 12.1 Global Spheroidal Graphite Cast Iron Tube Market Size Forecast by Region
  - 12.1.1 Global Spheroidal Graphite Cast Iron Tube Forecast by Region (2025-2030)
- 12.1.2 Global Spheroidal Graphite Cast Iron Tube Annual Revenue Forecast by Region (2025-2030)
- 12.2 Americas Forecast by Country (2025-2030)
- 12.3 APAC Forecast by Region (2025-2030)
- 12.4 Europe Forecast by Country (2025-2030)
- 12.5 Middle East & Africa Forecast by Country (2025-2030)
- 12.6 Global Spheroidal Graphite Cast Iron Tube Forecast by Type (2025-2030)
- 12.7 Global Spheroidal Graphite Cast Iron Tube Forecast by Application (2025-2030)

#### 13 KEY PLAYERS ANALYSIS

- 13.1 Saint-Gobain
  - 13.1.1 Saint-Gobain Company Information
- 13.1.2 Saint-Gobain Spheroidal Graphite Cast Iron Tube Product Portfolios and Specifications
- 13.1.3 Saint-Gobain Spheroidal Graphite Cast Iron Tube Sales, Revenue, Price and Gross Margin (2019-2024)
  - 13.1.4 Saint-Gobain Main Business Overview
  - 13.1.5 Saint-Gobain Latest Developments
- 13.2 Kubota
  - 13.2.1 Kubota Company Information
  - 13.2.2 Kubota Spheroidal Graphite Cast Iron Tube Product Portfolios and



#### Specifications

- 13.2.3 Kubota Spheroidal Graphite Cast Iron Tube Sales, Revenue, Price and Gross Margin (2019-2024)
  - 13.2.4 Kubota Main Business Overview
  - 13.2.5 Kubota Latest Developments
- 13.3 US Pipe
  - 13.3.1 US Pipe Company Information
- 13.3.2 US Pipe Spheroidal Graphite Cast Iron Tube Product Portfolios and Specifications
- 13.3.3 US Pipe Spheroidal Graphite Cast Iron Tube Sales, Revenue, Price and Gross Margin (2019-2024)
  - 13.3.4 US Pipe Main Business Overview
  - 13.3.5 US Pipe Latest Developments
- 13.4 Jindal SAW
  - 13.4.1 Jindal SAW Company Information
- 13.4.2 Jindal SAW Spheroidal Graphite Cast Iron Tube Product Portfolios and Specifications
- 13.4.3 Jindal SAW Spheroidal Graphite Cast Iron Tube Sales, Revenue, Price and Gross Margin (2019-2024)
  - 13.4.4 Jindal SAW Main Business Overview
  - 13.4.5 Jindal SAW Latest Developments
- 13.5 Electro-steel Steels
  - 13.5.1 Electro-steel Steels Company Information
- 13.5.2 Electro-steel Steels Spheroidal Graphite Cast Iron Tube Product Portfolios and Specifications
- 13.5.3 Electro-steel Steels Spheroidal Graphite Cast Iron Tube Sales, Revenue, Price and Gross Margin (2019-2024)
  - 13.5.4 Electro-steel Steels Main Business Overview
  - 13.5.5 Electro-steel Steels Latest Developments
- 13.6 Mcwane
  - 13.6.1 Mcwane Company Information
- 13.6.2 Mcwane Spheroidal Graphite Cast Iron Tube Product Portfolios and Specifications
- 13.6.3 Mcwane Spheroidal Graphite Cast Iron Tube Sales, Revenue, Price and Gross Margin (2019-2024)
  - 13.6.4 Mcwane Main Business Overview
  - 13.6.5 Mcwane Latest Developments
- 13.7 AMERICAN Cast Iron Pipe
  - 13.7.1 AMERICAN Cast Iron Pipe Company Information



- 13.7.2 AMERICAN Cast Iron Pipe Spheroidal Graphite Cast Iron Tube Product Portfolios and Specifications
- 13.7.3 AMERICAN Cast Iron Pipe Spheroidal Graphite Cast Iron Tube Sales,
- Revenue, Price and Gross Margin (2019-2024)
  - 13.7.4 AMERICAN Cast Iron Pipe Main Business Overview
  - 13.7.5 AMERICAN Cast Iron Pipe Latest Developments
- 13.8 Kurimoto
  - 13.8.1 Kurimoto Company Information
- 13.8.2 Kurimoto Spheroidal Graphite Cast Iron Tube Product Portfolios and Specifications
- 13.8.3 Kurimoto Spheroidal Graphite Cast Iron Tube Sales, Revenue, Price and Gross Margin (2019-2024)
  - 13.8.4 Kurimoto Main Business Overview
  - 13.8.5 Kurimoto Latest Developments
- 13.9 Xinxing Ductile Iron Pipes
- 13.9.1 Xinxing Ductile Iron Pipes Company Information
- 13.9.2 Xinxing Ductile Iron Pipes Spheroidal Graphite Cast Iron Tube Product Portfolios and Specifications
- 13.9.3 Xinxing Ductile Iron Pipes Spheroidal Graphite Cast Iron Tube Sales, Revenue, Price and Gross Margin (2019-2024)
  - 13.9.4 Xinxing Ductile Iron Pipes Main Business Overview
  - 13.9.5 Xinxing Ductile Iron Pipes Latest Developments
- 13.10 Shandong Ductile Pipes
- 13.10.1 Shandong Ductile Pipes Company Information
- 13.10.2 Shandong Ductile Pipes Spheroidal Graphite Cast Iron Tube Product Portfolios and Specifications
- 13.10.3 Shandong Ductile Pipes Spheroidal Graphite Cast Iron Tube Sales, Revenue, Price and Gross Margin (2019-2024)
  - 13.10.4 Shandong Ductile Pipes Main Business Overview
  - 13.10.5 Shandong Ductile Pipes Latest Developments
- 13.11 Benxi Beitai
  - 13.11.1 Benxi Beitai Company Information
- 13.11.2 Benxi Beitai Spheroidal Graphite Cast Iron Tube Product Portfolios and Specifications
- 13.11.3 Benxi Beitai Spheroidal Graphite Cast Iron Tube Sales, Revenue, Price and Gross Margin (2019-2024)
  - 13.11.4 Benxi Beitai Main Business Overview
  - 13.11.5 Benxi Beitai Latest Developments
- 13.12 Angang Group



- 13.12.1 Angang Group Company Information
- 13.12.2 Angang Group Spheroidal Graphite Cast Iron Tube Product Portfolios and Specifications
- 13.12.3 Angang Group Spheroidal Graphite Cast Iron Tube Sales, Revenue, Price and Gross Margin (2019-2024)
  - 13.12.4 Angang Group Main Business Overview
  - 13.12.5 Angang Group Latest Developments
- 13.13 SUNS
  - 13.13.1 SUNS Company Information
- 13.13.2 SUNS Spheroidal Graphite Cast Iron Tube Product Portfolios and Specifications
- 13.13.3 SUNS Spheroidal Graphite Cast Iron Tube Sales, Revenue, Price and Gross Margin (2019-2024)
  - 13.13.4 SUNS Main Business Overview
  - 13.13.5 SUNS Latest Developments
- 13.14 Shanxi Guanghua
  - 13.14.1 Shanxi Guanghua Company Information
- 13.14.2 Shanxi Guanghua Spheroidal Graphite Cast Iron Tube Product Portfolios and Specifications
- 13.14.3 Shanxi Guanghua Spheroidal Graphite Cast Iron Tube Sales, Revenue, Price and Gross Margin (2019-2024)
  - 13.14.4 Shanxi Guanghua Main Business Overview
  - 13.14.5 Shanxi Guanghua Latest Developments
- 13.15 Jiangsu Yongyi
  - 13.15.1 Jiangsu Yongyi Company Information
- 13.15.2 Jiangsu Yongyi Spheroidal Graphite Cast Iron Tube Product Portfolios and Specifications
- 13.15.3 Jiangsu Yongyi Spheroidal Graphite Cast Iron Tube Sales, Revenue, Price and Gross Margin (2019-2024)
  - 13.15.4 Jiangsu Yongyi Main Business Overview
  - 13.15.5 Jiangsu Yongyi Latest Developments

#### 14 RESEARCH FINDINGS AND CONCLUSION



#### **List Of Tables**

#### LIST OF TABLES

- Table 1. Spheroidal Graphite Cast Iron Tube Annual Sales CAGR by Geographic Region (2019, 2023 & 2030) & (\$ millions)
- Table 2. Spheroidal Graphite Cast Iron Tube Annual Sales CAGR by Country/Region (2019, 2023 & 2030) & (\$ millions)
- Table 3. Major Players of DN 80mm-300mm
- Table 4. Major Players of DN 350mm-1000mm
- Table 5. Major Players of DN 1100mm-1200mm
- Table 6. Major Players of DN 1400mm-2000mm
- Table 7. Major Players of Others
- Table 8. Global Spheroidal Graphite Cast Iron Tube Sales by Type (2019-2024) & (K MT)
- Table 9. Global Spheroidal Graphite Cast Iron Tube Sales Market Share by Type (2019-2024)
- Table 10. Global Spheroidal Graphite Cast Iron Tube Revenue by Type (2019-2024) & (\$ million)
- Table 11. Global Spheroidal Graphite Cast Iron Tube Revenue Market Share by Type (2019-2024)
- Table 12. Global Spheroidal Graphite Cast Iron Tube Sale Price by Type (2019-2024) & (USD/MT)
- Table 13. Global Spheroidal Graphite Cast Iron Tube Sale by Application (2019-2024) & (K MT)
- Table 14. Global Spheroidal Graphite Cast Iron Tube Sale Market Share by Application (2019-2024)
- Table 15. Global Spheroidal Graphite Cast Iron Tube Revenue by Application (2019-2024) & (\$ million)
- Table 16. Global Spheroidal Graphite Cast Iron Tube Revenue Market Share by Application (2019-2024)
- Table 17. Global Spheroidal Graphite Cast Iron Tube Sale Price by Application (2019-2024) & (USD/MT)
- Table 18. Global Spheroidal Graphite Cast Iron Tube Sales by Company (2019-2024) & (K MT)
- Table 19. Global Spheroidal Graphite Cast Iron Tube Sales Market Share by Company (2019-2024)
- Table 20. Global Spheroidal Graphite Cast Iron Tube Revenue by Company (2019-2024) & (\$ millions)



- Table 21. Global Spheroidal Graphite Cast Iron Tube Revenue Market Share by Company (2019-2024)
- Table 22. Global Spheroidal Graphite Cast Iron Tube Sale Price by Company (2019-2024) & (USD/MT)
- Table 23. Key Manufacturers Spheroidal Graphite Cast Iron Tube Producing Area Distribution and Sales Area
- Table 24. Players Spheroidal Graphite Cast Iron Tube Products Offered
- Table 25. Spheroidal Graphite Cast Iron Tube Concentration Ratio (CR3, CR5 and CR10) & (2019-2024)
- Table 26. New Products and Potential Entrants
- Table 27. Market M&A Activity & Strategy
- Table 28. Global Spheroidal Graphite Cast Iron Tube Sales by Geographic Region (2019-2024) & (K MT)
- Table 29. Global Spheroidal Graphite Cast Iron Tube Sales Market Share Geographic Region (2019-2024)
- Table 30. Global Spheroidal Graphite Cast Iron Tube Revenue by Geographic Region (2019-2024) & (\$ millions)
- Table 31. Global Spheroidal Graphite Cast Iron Tube Revenue Market Share by Geographic Region (2019-2024)
- Table 32. Global Spheroidal Graphite Cast Iron Tube Sales by Country/Region (2019-2024) & (K MT)
- Table 33. Global Spheroidal Graphite Cast Iron Tube Sales Market Share by Country/Region (2019-2024)
- Table 34. Global Spheroidal Graphite Cast Iron Tube Revenue by Country/Region (2019-2024) & (\$ millions)
- Table 35. Global Spheroidal Graphite Cast Iron Tube Revenue Market Share by Country/Region (2019-2024)
- Table 36. Americas Spheroidal Graphite Cast Iron Tube Sales by Country (2019-2024) & (K MT)
- Table 37. Americas Spheroidal Graphite Cast Iron Tube Sales Market Share by Country (2019-2024)
- Table 38. Americas Spheroidal Graphite Cast Iron Tube Revenue by Country (2019-2024) & (\$ millions)
- Table 39. Americas Spheroidal Graphite Cast Iron Tube Sales by Type (2019-2024) & (K MT)
- Table 40. Americas Spheroidal Graphite Cast Iron Tube Sales by Application (2019-2024) & (K MT)
- Table 41. APAC Spheroidal Graphite Cast Iron Tube Sales by Region (2019-2024) & (K MT)



- Table 42. APAC Spheroidal Graphite Cast Iron Tube Sales Market Share by Region (2019-2024)
- Table 43. APAC Spheroidal Graphite Cast Iron Tube Revenue by Region (2019-2024) & (\$ millions)
- Table 44. APAC Spheroidal Graphite Cast Iron Tube Sales by Type (2019-2024) & (K MT)
- Table 45. APAC Spheroidal Graphite Cast Iron Tube Sales by Application (2019-2024) & (K MT)
- Table 46. Europe Spheroidal Graphite Cast Iron Tube Sales by Country (2019-2024) & (K MT)
- Table 47. Europe Spheroidal Graphite Cast Iron Tube Revenue by Country (2019-2024) & (\$ millions)
- Table 48. Europe Spheroidal Graphite Cast Iron Tube Sales by Type (2019-2024) & (K MT)
- Table 49. Europe Spheroidal Graphite Cast Iron Tube Sales by Application (2019-2024) & (K MT)
- Table 50. Middle East & Africa Spheroidal Graphite Cast Iron Tube Sales by Country (2019-2024) & (K MT)
- Table 51. Middle East & Africa Spheroidal Graphite Cast Iron Tube Revenue Market Share by Country (2019-2024)
- Table 52. Middle East & Africa Spheroidal Graphite Cast Iron Tube Sales by Type (2019-2024) & (K MT)
- Table 53. Middle East & Africa Spheroidal Graphite Cast Iron Tube Sales by Application (2019-2024) & (K MT)
- Table 54. Key Market Drivers & Growth Opportunities of Spheroidal Graphite Cast Iron Tube
- Table 55. Key Market Challenges & Risks of Spheroidal Graphite Cast Iron Tube
- Table 56. Key Industry Trends of Spheroidal Graphite Cast Iron Tube
- Table 57. Spheroidal Graphite Cast Iron Tube Raw Material
- Table 58. Key Suppliers of Raw Materials
- Table 59. Spheroidal Graphite Cast Iron Tube Distributors List
- Table 60. Spheroidal Graphite Cast Iron Tube Customer List
- Table 61. Global Spheroidal Graphite Cast Iron Tube Sales Forecast by Region (2025-2030) & (K MT)
- Table 62. Global Spheroidal Graphite Cast Iron Tube Revenue Forecast by Region (2025-2030) & (\$ millions)
- Table 63. Americas Spheroidal Graphite Cast Iron Tube Sales Forecast by Country (2025-2030) & (K MT)
- Table 64. Americas Spheroidal Graphite Cast Iron Tube Annual Revenue Forecast by



Country (2025-2030) & (\$ millions)

Table 65. APAC Spheroidal Graphite Cast Iron Tube Sales Forecast by Region (2025-2030) & (K MT)

Table 66. APAC Spheroidal Graphite Cast Iron Tube Annual Revenue Forecast by Region (2025-2030) & (\$ millions)

Table 67. Europe Spheroidal Graphite Cast Iron Tube Sales Forecast by Country (2025-2030) & (K MT)

Table 68. Europe Spheroidal Graphite Cast Iron Tube Revenue Forecast by Country (2025-2030) & (\$ millions)

Table 69. Middle East & Africa Spheroidal Graphite Cast Iron Tube Sales Forecast by Country (2025-2030) & (K MT)

Table 70. Middle East & Africa Spheroidal Graphite Cast Iron Tube Revenue Forecast by Country (2025-2030) & (\$ millions)

Table 71. Global Spheroidal Graphite Cast Iron Tube Sales Forecast by Type (2025-2030) & (K MT)

Table 72. Global Spheroidal Graphite Cast Iron Tube Revenue Forecast by Type (2025-2030) & (\$ millions)

Table 73. Global Spheroidal Graphite Cast Iron Tube Sales Forecast by Application (2025-2030) & (K MT)

Table 74. Global Spheroidal Graphite Cast Iron Tube Revenue Forecast by Application (2025-2030) & (\$ millions)

Table 75. Saint-Gobain Basic Information, Spheroidal Graphite Cast Iron Tube Manufacturing Base, Sales Area and Its Competitors

Table 76. Saint-Gobain Spheroidal Graphite Cast Iron Tube Product Portfolios and Specifications

Table 77. Saint-Gobain Spheroidal Graphite Cast Iron Tube Sales (K MT), Revenue (\$ Million), Price (USD/MT) and Gross Margin (2019-2024)

Table 78. Saint-Gobain Main Business

Table 79. Saint-Gobain Latest Developments

Table 80. Kubota Basic Information, Spheroidal Graphite Cast Iron Tube Manufacturing Base, Sales Area and Its Competitors

Table 81. Kubota Spheroidal Graphite Cast Iron Tube Product Portfolios and Specifications

Table 82. Kubota Spheroidal Graphite Cast Iron Tube Sales (K MT), Revenue (\$ Million), Price (USD/MT) and Gross Margin (2019-2024)

Table 83. Kubota Main Business

Table 84. Kubota Latest Developments

Table 85. US Pipe Basic Information, Spheroidal Graphite Cast Iron Tube Manufacturing Base, Sales Area and Its Competitors



Table 86. US Pipe Spheroidal Graphite Cast Iron Tube Product Portfolios and Specifications

Table 87. US Pipe Spheroidal Graphite Cast Iron Tube Sales (K MT), Revenue (\$ Million), Price (USD/MT) and Gross Margin (2019-2024)

Table 88. US Pipe Main Business

Table 89. US Pipe Latest Developments

Table 90. Jindal SAW Basic Information, Spheroidal Graphite Cast Iron Tube Manufacturing Base, Sales Area and Its Competitors

Table 91. Jindal SAW Spheroidal Graphite Cast Iron Tube Product Portfolios and Specifications

Table 92. Jindal SAW Spheroidal Graphite Cast Iron Tube Sales (K MT), Revenue (\$ Million), Price (USD/MT) and Gross Margin (2019-2024)

Table 93. Jindal SAW Main Business

Table 94. Jindal SAW Latest Developments

Table 95. Electro-steel Steels Basic Information, Spheroidal Graphite Cast Iron Tube Manufacturing Base, Sales Area and Its Competitors

Table 96. Electro-steel Steels Spheroidal Graphite Cast Iron Tube Product Portfolios and Specifications

Table 97. Electro-steel Steels Spheroidal Graphite Cast Iron Tube Sales (K MT),

Revenue (\$ Million), Price (USD/MT) and Gross Margin (2019-2024)

Table 98. Electro-steel Steels Main Business

Table 99. Electro-steel Steels Latest Developments

Table 100. Mcwane Basic Information, Spheroidal Graphite Cast Iron Tube Manufacturing Base, Sales Area and Its Competitors

Table 101. Mcwane Spheroidal Graphite Cast Iron Tube Product Portfolios and Specifications

Table 102. Mcwane Spheroidal Graphite Cast Iron Tube Sales (K MT), Revenue (\$ Million), Price (USD/MT) and Gross Margin (2019-2024)

Table 103. Mcwane Main Business

Table 104. Mcwane Latest Developments

Table 105. AMERICAN Cast Iron Pipe Basic Information, Spheroidal Graphite Cast Iron Tube Manufacturing Base, Sales Area and Its Competitors

Table 106. AMERICAN Cast Iron Pipe Spheroidal Graphite Cast Iron Tube Product Portfolios and Specifications

Table 107. AMERICAN Cast Iron Pipe Spheroidal Graphite Cast Iron Tube Sales (K MT), Revenue (\$ Million), Price (USD/MT) and Gross Margin (2019-2024)

Table 108. AMERICAN Cast Iron Pipe Main Business

Table 109. AMERICAN Cast Iron Pipe Latest Developments

Table 110. Kurimoto Basic Information, Spheroidal Graphite Cast Iron Tube



Manufacturing Base, Sales Area and Its Competitors

Table 111. Kurimoto Spheroidal Graphite Cast Iron Tube Product Portfolios and Specifications

Table 112. Kurimoto Spheroidal Graphite Cast Iron Tube Sales (K MT), Revenue (\$ Million), Price (USD/MT) and Gross Margin (2019-2024)

Table 113. Kurimoto Main Business

Table 114. Kurimoto Latest Developments

Table 115. Xinxing Ductile Iron Pipes Basic Information, Spheroidal Graphite Cast Iron Tube Manufacturing Base, Sales Area and Its Competitors

Table 116. Xinxing Ductile Iron Pipes Spheroidal Graphite Cast Iron Tube Product Portfolios and Specifications

Table 117. Xinxing Ductile Iron Pipes Spheroidal Graphite Cast Iron Tube Sales (K MT), Revenue (\$ Million), Price (USD/MT) and Gross Margin (2019-2024)

Table 118. Xinxing Ductile Iron Pipes Main Business

Table 119. Xinxing Ductile Iron Pipes Latest Developments

Table 120. Shandong Ductile Pipes Basic Information, Spheroidal Graphite Cast Iron Tube Manufacturing Base, Sales Area and Its Competitors

Table 121. Shandong Ductile Pipes Spheroidal Graphite Cast Iron Tube Product Portfolios and Specifications

Table 122. Shandong Ductile Pipes Spheroidal Graphite Cast Iron Tube Sales (K MT), Revenue (\$ Million), Price (USD/MT) and Gross Margin (2019-2024)

Table 123. Shandong Ductile Pipes Main Business

Table 124. Shandong Ductile Pipes Latest Developments

Table 125. Benxi Beitai Basic Information, Spheroidal Graphite Cast Iron Tube Manufacturing Base, Sales Area and Its Competitors

Table 126. Benxi Beitai Spheroidal Graphite Cast Iron Tube Product Portfolios and Specifications

Table 127. Benxi Beitai Spheroidal Graphite Cast Iron Tube Sales (K MT), Revenue (\$ Million), Price (USD/MT) and Gross Margin (2019-2024)

Table 128. Benxi Beitai Main Business

Table 129. Benxi Beitai Latest Developments

Table 130. Angang Group Basic Information, Spheroidal Graphite Cast Iron Tube Manufacturing Base, Sales Area and Its Competitors

Table 131. Angang Group Spheroidal Graphite Cast Iron Tube Product Portfolios and Specifications

Table 132. Angang Group Spheroidal Graphite Cast Iron Tube Sales (K MT), Revenue (\$ Million), Price (USD/MT) and Gross Margin (2019-2024)

Table 133. Angang Group Main Business

Table 134. Angang Group Latest Developments



Table 135. SUNS Basic Information, Spheroidal Graphite Cast Iron Tube Manufacturing Base, Sales Area and Its Competitors

Table 136. SUNS Spheroidal Graphite Cast Iron Tube Product Portfolios and Specifications

Table 137. SUNS Spheroidal Graphite Cast Iron Tube Sales (K MT), Revenue (\$ Million), Price (USD/MT) and Gross Margin (2019-2024)

Table 138. SUNS Main Business

Table 139. SUNS Latest Developments

Table 140. Shanxi Guanghua Basic Information, Spheroidal Graphite Cast Iron Tube Manufacturing Base, Sales Area and Its Competitors

Table 141. Shanxi Guanghua Spheroidal Graphite Cast Iron Tube Product Portfolios and Specifications

Table 142. Shanxi Guanghua Spheroidal Graphite Cast Iron Tube Sales (K MT),

Revenue (\$ Million), Price (USD/MT) and Gross Margin (2019-2024)

Table 143. Shanxi Guanghua Main Business

Table 144. Shanxi Guanghua Latest Developments

Table 145. Jiangsu Yongyi Basic Information, Spheroidal Graphite Cast Iron Tube Manufacturing Base, Sales Area and Its Competitors

Table 146. Jiangsu Yongyi Spheroidal Graphite Cast Iron Tube Product Portfolios and Specifications

Table 147. Jiangsu Yongyi Spheroidal Graphite Cast Iron Tube Sales (K MT), Revenue (\$ Million), Price (USD/MT) and Gross Margin (2019-2024)

Table 148. Jiangsu Yongyi Main Business

Table 149. Jiangsu Yongyi Latest Developments



## **List Of Figures**

#### LIST OF FIGURES

- Figure 1. Picture of Spheroidal Graphite Cast Iron Tube
- Figure 2. Spheroidal Graphite Cast Iron Tube Report Years Considered
- Figure 3. Research Objectives
- Figure 4. Research Methodology
- Figure 5. Research Process and Data Source
- Figure 6. Global Spheroidal Graphite Cast Iron Tube Sales Growth Rate 2019-2030 (K MT)
- Figure 7. Global Spheroidal Graphite Cast Iron Tube Revenue Growth Rate 2019-2030 (\$ millions)
- Figure 8. Spheroidal Graphite Cast Iron Tube Sales by Geographic Region (2019, 2023 & 2030) & (\$ millions)
- Figure 9. Spheroidal Graphite Cast Iron Tube Sales Market Share by Country/Region (2023)
- Figure 10. Spheroidal Graphite Cast Iron Tube Sales Market Share by Country/Region (2019, 2023 & 2030)
- Figure 11. Product Picture of DN 80mm-300mm
- Figure 12. Product Picture of DN 350mm-1000mm
- Figure 13. Product Picture of DN 1100mm-1200mm
- Figure 14. Product Picture of DN 1400mm-2000mm
- Figure 15. Product Picture of Others
- Figure 16. Global Spheroidal Graphite Cast Iron Tube Sales Market Share by Type in 2023
- Figure 17. Global Spheroidal Graphite Cast Iron Tube Revenue Market Share by Type (2019-2024)
- Figure 18. Spheroidal Graphite Cast Iron Tube Consumed in Water Supply
- Figure 19. Global Spheroidal Graphite Cast Iron Tube Market: Water Supply (2019-2024) & (K MT)
- Figure 20. Spheroidal Graphite Cast Iron Tube Consumed in Gas/Oil Supply
- Figure 21. Global Spheroidal Graphite Cast Iron Tube Market: Gas/Oil Supply (2019-2024) & (K MT)
- Figure 22. Spheroidal Graphite Cast Iron Tube Consumed in Mining
- Figure 23. Global Spheroidal Graphite Cast Iron Tube Market: Mining (2019-2024) & (K MT)
- Figure 24. Spheroidal Graphite Cast Iron Tube Consumed in Others
- Figure 25. Global Spheroidal Graphite Cast Iron Tube Market: Others (2019-2024) & (K



#### MT)

- Figure 26. Global Spheroidal Graphite Cast Iron Tube Sale Market Share by Application (2023)
- Figure 27. Global Spheroidal Graphite Cast Iron Tube Revenue Market Share by Application in 2023
- Figure 28. Spheroidal Graphite Cast Iron Tube Sales by Company in 2023 (K MT)
- Figure 29. Global Spheroidal Graphite Cast Iron Tube Sales Market Share by Company in 2023
- Figure 30. Spheroidal Graphite Cast Iron Tube Revenue by Company in 2023 (\$ millions)
- Figure 31. Global Spheroidal Graphite Cast Iron Tube Revenue Market Share by Company in 2023
- Figure 32. Global Spheroidal Graphite Cast Iron Tube Sales Market Share by Geographic Region (2019-2024)
- Figure 33. Global Spheroidal Graphite Cast Iron Tube Revenue Market Share by Geographic Region in 2023
- Figure 34. Americas Spheroidal Graphite Cast Iron Tube Sales 2019-2024 (K MT)
- Figure 35. Americas Spheroidal Graphite Cast Iron Tube Revenue 2019-2024 (\$ millions)
- Figure 36. APAC Spheroidal Graphite Cast Iron Tube Sales 2019-2024 (K MT)
- Figure 37. APAC Spheroidal Graphite Cast Iron Tube Revenue 2019-2024 (\$ millions)
- Figure 38. Europe Spheroidal Graphite Cast Iron Tube Sales 2019-2024 (K MT)
- Figure 39. Europe Spheroidal Graphite Cast Iron Tube Revenue 2019-2024 (\$ millions)
- Figure 40. Middle East & Africa Spheroidal Graphite Cast Iron Tube Sales 2019-2024 (K MT)
- Figure 41. Middle East & Africa Spheroidal Graphite Cast Iron Tube Revenue 2019-2024 (\$ millions)
- Figure 42. Americas Spheroidal Graphite Cast Iron Tube Sales Market Share by Country in 2023
- Figure 43. Americas Spheroidal Graphite Cast Iron Tube Revenue Market Share by Country (2019-2024)
- Figure 44. Americas Spheroidal Graphite Cast Iron Tube Sales Market Share by Type (2019-2024)
- Figure 45. Americas Spheroidal Graphite Cast Iron Tube Sales Market Share by Application (2019-2024)
- Figure 46. United States Spheroidal Graphite Cast Iron Tube Revenue Growth 2019-2024 (\$ millions)
- Figure 47. Canada Spheroidal Graphite Cast Iron Tube Revenue Growth 2019-2024 (\$ millions)



- Figure 48. Mexico Spheroidal Graphite Cast Iron Tube Revenue Growth 2019-2024 (\$ millions)
- Figure 49. Brazil Spheroidal Graphite Cast Iron Tube Revenue Growth 2019-2024 (\$ millions)
- Figure 50. APAC Spheroidal Graphite Cast Iron Tube Sales Market Share by Region in 2023
- Figure 51. APAC Spheroidal Graphite Cast Iron Tube Revenue Market Share by Region (2019-2024)
- Figure 52. APAC Spheroidal Graphite Cast Iron Tube Sales Market Share by Type (2019-2024)
- Figure 53. APAC Spheroidal Graphite Cast Iron Tube Sales Market Share by Application (2019-2024)
- Figure 54. China Spheroidal Graphite Cast Iron Tube Revenue Growth 2019-2024 (\$ millions)
- Figure 55. Japan Spheroidal Graphite Cast Iron Tube Revenue Growth 2019-2024 (\$ millions)
- Figure 56. South Korea Spheroidal Graphite Cast Iron Tube Revenue Growth 2019-2024 (\$ millions)
- Figure 57. Southeast Asia Spheroidal Graphite Cast Iron Tube Revenue Growth 2019-2024 (\$ millions)
- Figure 58. India Spheroidal Graphite Cast Iron Tube Revenue Growth 2019-2024 (\$ millions)
- Figure 59. Australia Spheroidal Graphite Cast Iron Tube Revenue Growth 2019-2024 (\$ millions)
- Figure 60. China Taiwan Spheroidal Graphite Cast Iron Tube Revenue Growth 2019-2024 (\$ millions)
- Figure 61. Europe Spheroidal Graphite Cast Iron Tube Sales Market Share by Country in 2023
- Figure 62. Europe Spheroidal Graphite Cast Iron Tube Revenue Market Share by Country (2019-2024)
- Figure 63. Europe Spheroidal Graphite Cast Iron Tube Sales Market Share by Type (2019-2024)
- Figure 64. Europe Spheroidal Graphite Cast Iron Tube Sales Market Share by Application (2019-2024)
- Figure 65. Germany Spheroidal Graphite Cast Iron Tube Revenue Growth 2019-2024 (\$ millions)
- Figure 66. France Spheroidal Graphite Cast Iron Tube Revenue Growth 2019-2024 (\$ millions)
- Figure 67. UK Spheroidal Graphite Cast Iron Tube Revenue Growth 2019-2024 (\$



millions)

Figure 68. Italy Spheroidal Graphite Cast Iron Tube Revenue Growth 2019-2024 (\$ millions)

Figure 69. Russia Spheroidal Graphite Cast Iron Tube Revenue Growth 2019-2024 (\$ millions)

Figure 70. Middle East & Africa Spheroidal Graphite Cast Iron Tube Sales Market Share by Country (2019-2024)

Figure 71. Middle East & Africa Spheroidal Graphite Cast Iron Tube Sales Market Share by Type (2019-2024)

Figure 72. Middle East & Africa Spheroidal Graphite Cast Iron Tube Sales Market Share by Application (2019-2024)

Figure 73. Egypt Spheroidal Graphite Cast Iron Tube Revenue Growth 2019-2024 (\$ millions)

Figure 74. South Africa Spheroidal Graphite Cast Iron Tube Revenue Growth 2019-2024 (\$ millions)

Figure 75. Israel Spheroidal Graphite Cast Iron Tube Revenue Growth 2019-2024 (\$ millions)

Figure 76. Turkey Spheroidal Graphite Cast Iron Tube Revenue Growth 2019-2024 (\$ millions)

Figure 77. GCC Countries Spheroidal Graphite Cast Iron Tube Revenue Growth 2019-2024 (\$ millions)

Figure 78. Manufacturing Cost Structure Analysis of Spheroidal Graphite Cast Iron Tube in 2023

Figure 79. Manufacturing Process Analysis of Spheroidal Graphite Cast Iron Tube

Figure 80. Industry Chain Structure of Spheroidal Graphite Cast Iron Tube

Figure 81. Channels of Distribution

Figure 82. Global Spheroidal Graphite Cast Iron Tube Sales Market Forecast by Region (2025-2030)

Figure 83. Global Spheroidal Graphite Cast Iron Tube Revenue Market Share Forecast by Region (2025-2030)

Figure 84. Global Spheroidal Graphite Cast Iron Tube Sales Market Share Forecast by Type (2025-2030)

Figure 85. Global Spheroidal Graphite Cast Iron Tube Revenue Market Share Forecast by Type (2025-2030)

Figure 86. Global Spheroidal Graphite Cast Iron Tube Sales Market Share Forecast by Application (2025-2030)

Figure 87. Global Spheroidal Graphite Cast Iron Tube Revenue Market Share Forecast by Application (2025-2030)



#### I would like to order

Product name: Global Spheroidal Graphite Cast Iron Tube Market Growth 2024-2030

Product link: <a href="https://marketpublishers.com/r/GC7E69F305CEN.html">https://marketpublishers.com/r/GC7E69F305CEN.html</a>

Price: US\$ 3,660.00 (Single User License / Electronic Delivery)

If you want to order Corporate License or Hard Copy, please, contact our Customer

Service:

info@marketpublishers.com

# **Payment**

To pay by Credit Card (Visa, MasterCard, American Express, PayPal), please, click button on product page <a href="https://marketpublishers.com/r/GC7E69F305CEN.html">https://marketpublishers.com/r/GC7E69F305CEN.html</a>

To pay by Wire Transfer, please, fill in your contact details in the form below:

First name:	
Last name:	
Email:	
Company:	
Address:	
City:	
Zip code:	
Country:	
Tel:	
Fax:	
Your message:	
	**All fields are required
	Custumer signature

& Conditions at <a href="https://marketpublishers.com/docs/terms.html">https://marketpublishers.com/docs/terms.html</a>

Please, note that by ordering from marketpublishers.com you are agreeing to our Terms

To place an order via fax simply print this form, fill in the information below and fax the completed form to +44 20 7900 3970