

# Global Spherical Precious Metal Powder Market Growth 2024-2030

https://marketpublishers.com/r/GFE7B0B88011EN.html

Date: August 2024

Pages: 121

Price: US\$ 3,660.00 (Single User License)

ID: GFE7B0B88011EN

### **Abstracts**

The report requires updating with new data and is sent in 48 hours after order is placed.

In the advanced manufacturing and materials science sectors, spherical metal powders are at the cutting edge, driving innovations across a diverse array of industries. Spherical metal powders are tiny, round particles of metal produced primarily through gas atomization or plasma atomization. These methods ensure that the particles are uniform in size and have a smooth surface, contributing to their high demand in precision manufacturing processes.

The global Spherical Precious Metal Powder market size is projected to grow from US\$ million in 2024 to US\$ million in 2030; it is expected to grow at a CAGR of %from 2024 to 2030.

LP Information, Inc. (LPI) 'newest research report, the "Spherical Precious Metal Powder Industry Forecast" looks at past sales and reviews total world Spherical Precious Metal Powder sales in 2023, providing a comprehensive analysis by region and market sector of projected Spherical Precious Metal Powder sales for 2024 through 2030. With Spherical Precious Metal Powder sales broken down by region, market sector and sub-sector, this report provides a detailed analysis in US\$ millions of the world Spherical Precious Metal Powder industry.

This Insight Report provides a comprehensive analysis of the global Spherical Precious Metal Powder landscape and highlights key trends related to product segmentation, company formation, revenue, and market share, latest development, and M&A activity. This report also analyzes the strategies of leading global companies with a focus on Spherical Precious Metal Powder portfolios and capabilities, market entry strategies,



market positions, and geographic footprints, to better understand these firms' unique position in an accelerating global Spherical Precious Metal Powder market.

This Insight Report evaluates the key market trends, drivers, and affecting factors shaping the global outlook for Spherical Precious Metal Powder and breaks down the forecast by Type, by Application, geography, and market size to highlight emerging pockets of opportunity. With a transparent methodology based on hundreds of bottom-up qualitative and quantitative market inputs, this study forecast offers a highly nuanced view of the current state and future trajectory in the global Spherical Precious Metal Powder.

United States market for Spherical Precious Metal Powder is estimated to increase from US\$ million in 2023 to US\$ million by 2030, at a CAGR of % from 2024 through 2030.

China market for Spherical Precious Metal Powder is estimated to increase from US\$ million in 2023 to US\$ million by 2030, at a CAGR of % from 2024 through 2030.

Europe market for Spherical Precious Metal Powder is estimated to increase from US\$ million in 2023 to US\$ million by 2030, at a CAGR of % from 2024 through 2030.

Global key Spherical Precious Metal Powder players cover TANAKA, Hilderbrand, C.HAFNER, Ames Goldsmith, Johnson Matthey, etc. In terms of revenue, the global two largest companies occupied for a share nearly

% in 2023.

This report presents a comprehensive overview, market shares, and growth opportunities of Spherical Precious Metal Powder market by product type, application, key manufacturers and key regions and countries.

Segmentation by Type:

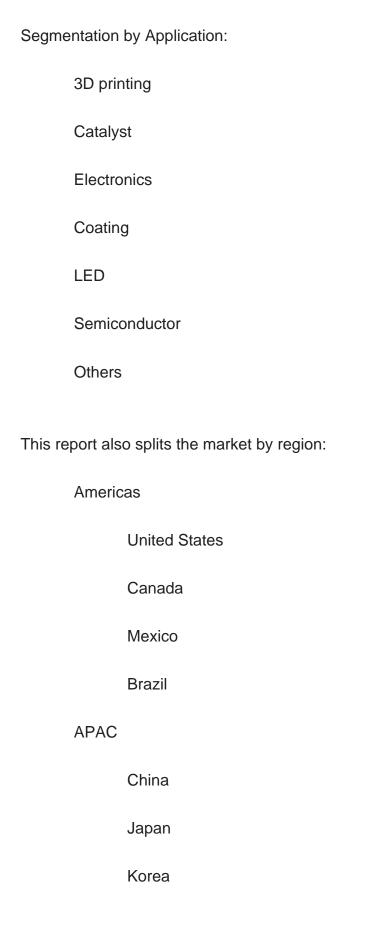
Less than 1?m

1-10?m

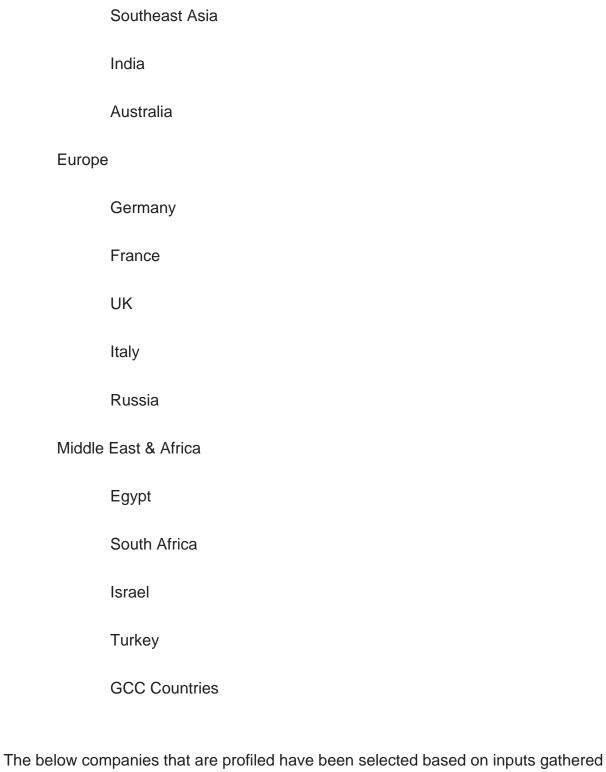
10-20?m

More than 20?m







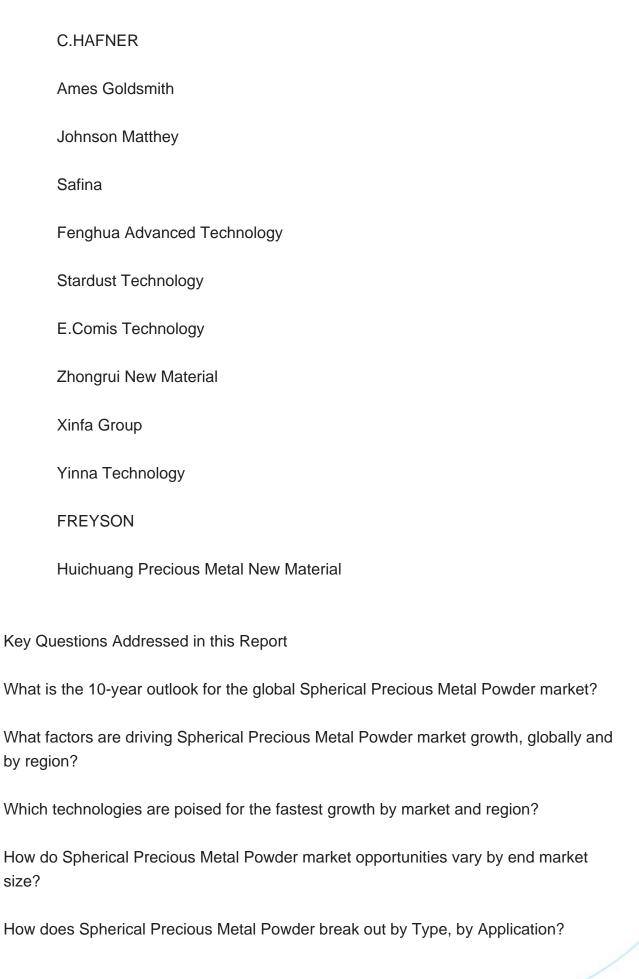


The below companies that are profiled have been selected based on inputs gathered from primary experts and analysing the company's coverage, product portfolio, its market penetration.

**TANAKA** 

Hilderbrand







#### **Contents**

#### 1 SCOPE OF THE REPORT

- 1.1 Market Introduction
- 1.2 Years Considered
- 1.3 Research Objectives
- 1.4 Market Research Methodology
- 1.5 Research Process and Data Source
- 1.6 Economic Indicators
- 1.7 Currency Considered
- 1.8 Market Estimation Caveats

#### **2 EXECUTIVE SUMMARY**

- 2.1 World Market Overview
  - 2.1.1 Global Spherical Precious Metal Powder Annual Sales 2019-2030
- 2.1.2 World Current & Future Analysis for Spherical Precious Metal Powder by Geographic Region, 2019, 2023 & 2030
- 2.1.3 World Current & Future Analysis for Spherical Precious Metal Powder by Country/Region, 2019, 2023 & 2030
- 2.2 Spherical Precious Metal Powder Segment by Type
  - 2.2.1 Less than 1?m
  - 2.2.2 1-10?m
  - 2.2.3 10-20?m
  - 2.2.4 More than 20?m
- 2.3 Spherical Precious Metal Powder Sales by Type
- 2.3.1 Global Spherical Precious Metal Powder Sales Market Share by Type (2019-2024)
- 2.3.2 Global Spherical Precious Metal Powder Revenue and Market Share by Type (2019-2024)
  - 2.3.3 Global Spherical Precious Metal Powder Sale Price by Type (2019-2024)
- 2.4 Spherical Precious Metal Powder Segment by Application
  - 2.4.1 3D printing
  - 2.4.2 Catalyst
  - 2.4.3 Electronics
  - 2.4.4 Coating
  - 2.4.5 LED
  - 2.4.6 Semiconductor



- 2.4.7 Others
- 2.5 Spherical Precious Metal Powder Sales by Application
- 2.5.1 Global Spherical Precious Metal Powder Sale Market Share by Application (2019-2024)
- 2.5.2 Global Spherical Precious Metal Powder Revenue and Market Share by Application (2019-2024)
  - 2.5.3 Global Spherical Precious Metal Powder Sale Price by Application (2019-2024)

#### **3 GLOBAL BY COMPANY**

- 3.1 Global Spherical Precious Metal Powder Breakdown Data by Company
- 3.1.1 Global Spherical Precious Metal Powder Annual Sales by Company (2019-2024)
- 3.1.2 Global Spherical Precious Metal Powder Sales Market Share by Company (2019-2024)
- 3.2 Global Spherical Precious Metal Powder Annual Revenue by Company (2019-2024)
  - 3.2.1 Global Spherical Precious Metal Powder Revenue by Company (2019-2024)
- 3.2.2 Global Spherical Precious Metal Powder Revenue Market Share by Company (2019-2024)
- 3.3 Global Spherical Precious Metal Powder Sale Price by Company
- 3.4 Key Manufacturers Spherical Precious Metal Powder Producing Area Distribution, Sales Area, Product Type
- 3.4.1 Key Manufacturers Spherical Precious Metal Powder Product Location Distribution
- 3.4.2 Players Spherical Precious Metal Powder Products Offered
- 3.5 Market Concentration Rate Analysis
  - 3.5.1 Competition Landscape Analysis
  - 3.5.2 Concentration Ratio (CR3, CR5 and CR10) & (2019-2024)
- 3.6 New Products and Potential Entrants
- 3.7 Market M&A Activity & Strategy

# 4 WORLD HISTORIC REVIEW FOR SPHERICAL PRECIOUS METAL POWDER BY GEOGRAPHIC REGION

- 4.1 World Historic Spherical Precious Metal Powder Market Size by Geographic Region (2019-2024)
- 4.1.1 Global Spherical Precious Metal Powder Annual Sales by Geographic Region (2019-2024)
- 4.1.2 Global Spherical Precious Metal Powder Annual Revenue by Geographic Region (2019-2024)



- 4.2 World Historic Spherical Precious Metal Powder Market Size by Country/Region (2019-2024)
- 4.2.1 Global Spherical Precious Metal Powder Annual Sales by Country/Region (2019-2024)
- 4.2.2 Global Spherical Precious Metal Powder Annual Revenue by Country/Region (2019-2024)
- 4.3 Americas Spherical Precious Metal Powder Sales Growth
- 4.4 APAC Spherical Precious Metal Powder Sales Growth
- 4.5 Europe Spherical Precious Metal Powder Sales Growth
- 4.6 Middle East & Africa Spherical Precious Metal Powder Sales Growth

#### **5 AMERICAS**

- 5.1 Americas Spherical Precious Metal Powder Sales by Country
- 5.1.1 Americas Spherical Precious Metal Powder Sales by Country (2019-2024)
- 5.1.2 Americas Spherical Precious Metal Powder Revenue by Country (2019-2024)
- 5.2 Americas Spherical Precious Metal Powder Sales by Type (2019-2024)
- 5.3 Americas Spherical Precious Metal Powder Sales by Application (2019-2024)
- 5.4 United States
- 5.5 Canada
- 5.6 Mexico
- 5.7 Brazil

#### 6 APAC

- 6.1 APAC Spherical Precious Metal Powder Sales by Region
  - 6.1.1 APAC Spherical Precious Metal Powder Sales by Region (2019-2024)
  - 6.1.2 APAC Spherical Precious Metal Powder Revenue by Region (2019-2024)
- 6.2 APAC Spherical Precious Metal Powder Sales by Type (2019-2024)
- 6.3 APAC Spherical Precious Metal Powder Sales by Application (2019-2024)
- 6.4 China
- 6.5 Japan
- 6.6 South Korea
- 6.7 Southeast Asia
- 6.8 India
- 6.9 Australia
- 6.10 China Taiwan

#### **7 EUROPE**



- 7.1 Europe Spherical Precious Metal Powder by Country
  - 7.1.1 Europe Spherical Precious Metal Powder Sales by Country (2019-2024)
- 7.1.2 Europe Spherical Precious Metal Powder Revenue by Country (2019-2024)
- 7.2 Europe Spherical Precious Metal Powder Sales by Type (2019-2024)
- 7.3 Europe Spherical Precious Metal Powder Sales by Application (2019-2024)
- 7.4 Germany
- 7.5 France
- 7.6 UK
- 7.7 Italy
- 7.8 Russia

#### **8 MIDDLE EAST & AFRICA**

- 8.1 Middle East & Africa Spherical Precious Metal Powder by Country
- 8.1.1 Middle East & Africa Spherical Precious Metal Powder Sales by Country (2019-2024)
- 8.1.2 Middle East & Africa Spherical Precious Metal Powder Revenue by Country (2019-2024)
- 8.2 Middle East & Africa Spherical Precious Metal Powder Sales by Type (2019-2024)
- 8.3 Middle East & Africa Spherical Precious Metal Powder Sales by Application (2019-2024)
- 8.4 Egypt
- 8.5 South Africa
- 8.6 Israel
- 8.7 Turkey
- 8.8 GCC Countries

#### 9 MARKET DRIVERS, CHALLENGES AND TRENDS

- 9.1 Market Drivers & Growth Opportunities
- 9.2 Market Challenges & Risks
- 9.3 Industry Trends

#### 10 MANUFACTURING COST STRUCTURE ANALYSIS

- 10.1 Raw Material and Suppliers
- 10.2 Manufacturing Cost Structure Analysis of Spherical Precious Metal Powder
- 10.3 Manufacturing Process Analysis of Spherical Precious Metal Powder



### 10.4 Industry Chain Structure of Spherical Precious Metal Powder

#### 11 MARKETING, DISTRIBUTORS AND CUSTOMER

- 11.1 Sales Channel
- 11.1.1 Direct Channels
- 11.1.2 Indirect Channels
- 11.2 Spherical Precious Metal Powder Distributors
- 11.3 Spherical Precious Metal Powder Customer

# 12 WORLD FORECAST REVIEW FOR SPHERICAL PRECIOUS METAL POWDER BY GEOGRAPHIC REGION

- 12.1 Global Spherical Precious Metal Powder Market Size Forecast by Region
  - 12.1.1 Global Spherical Precious Metal Powder Forecast by Region (2025-2030)
- 12.1.2 Global Spherical Precious Metal Powder Annual Revenue Forecast by Region (2025-2030)
- 12.2 Americas Forecast by Country (2025-2030)
- 12.3 APAC Forecast by Region (2025-2030)
- 12.4 Europe Forecast by Country (2025-2030)
- 12.5 Middle East & Africa Forecast by Country (2025-2030)
- 12.6 Global Spherical Precious Metal Powder Forecast by Type (2025-2030)
- 12.7 Global Spherical Precious Metal Powder Forecast by Application (2025-2030)

#### 13 KEY PLAYERS ANALYSIS

- 13.1 TANAKA
  - 13.1.1 TANAKA Company Information
- 13.1.2 TANAKA Spherical Precious Metal Powder Product Portfolios and Specifications
- 13.1.3 TANAKA Spherical Precious Metal Powder Sales, Revenue, Price and Gross Margin (2019-2024)
  - 13.1.4 TANAKA Main Business Overview
  - 13.1.5 TANAKA Latest Developments
- 13.2 Hilderbrand
  - 13.2.1 Hilderbrand Company Information
- 13.2.2 Hilderbrand Spherical Precious Metal Powder Product Portfolios and Specifications
  - 13.2.3 Hilderbrand Spherical Precious Metal Powder Sales, Revenue, Price and Gross



- Margin (2019-2024)
  - 13.2.4 Hilderbrand Main Business Overview
  - 13.2.5 Hilderbrand Latest Developments
- 13.3 C.HAFNER
- 13.3.1 C.HAFNER Company Information
- 13.3.2 C.HAFNER Spherical Precious Metal Powder Product Portfolios and

#### Specifications

- 13.3.3 C.HAFNER Spherical Precious Metal Powder Sales, Revenue, Price and Gross Margin (2019-2024)
  - 13.3.4 C.HAFNER Main Business Overview
  - 13.3.5 C.HAFNER Latest Developments
- 13.4 Ames Goldsmith
- 13.4.1 Ames Goldsmith Company Information
- 13.4.2 Ames Goldsmith Spherical Precious Metal Powder Product Portfolios and Specifications
- 13.4.3 Ames Goldsmith Spherical Precious Metal Powder Sales, Revenue, Price and Gross Margin (2019-2024)
  - 13.4.4 Ames Goldsmith Main Business Overview
  - 13.4.5 Ames Goldsmith Latest Developments
- 13.5 Johnson Matthey
  - 13.5.1 Johnson Matthey Company Information
- 13.5.2 Johnson Matthey Spherical Precious Metal Powder Product Portfolios and Specifications
- 13.5.3 Johnson Matthey Spherical Precious Metal Powder Sales, Revenue, Price and Gross Margin (2019-2024)
  - 13.5.4 Johnson Matthey Main Business Overview
  - 13.5.5 Johnson Matthey Latest Developments
- 13.6 Safina
  - 13.6.1 Safina Company Information
  - 13.6.2 Safina Spherical Precious Metal Powder Product Portfolios and Specifications
- 13.6.3 Safina Spherical Precious Metal Powder Sales, Revenue, Price and Gross Margin (2019-2024)
  - 13.6.4 Safina Main Business Overview
  - 13.6.5 Safina Latest Developments
- 13.7 Fenghua Advanced Technology
  - 13.7.1 Fenghua Advanced Technology Company Information
- 13.7.2 Fenghua Advanced Technology Spherical Precious Metal Powder Product Portfolios and Specifications
  - 13.7.3 Fenghua Advanced Technology Spherical Precious Metal Powder Sales,



- Revenue, Price and Gross Margin (2019-2024)
  - 13.7.4 Fenghua Advanced Technology Main Business Overview
  - 13.7.5 Fenghua Advanced Technology Latest Developments
- 13.8 Stardust Technology
- 13.8.1 Stardust Technology Company Information
- 13.8.2 Stardust Technology Spherical Precious Metal Powder Product Portfolios and Specifications
- 13.8.3 Stardust Technology Spherical Precious Metal Powder Sales, Revenue, Price and Gross Margin (2019-2024)
  - 13.8.4 Stardust Technology Main Business Overview
  - 13.8.5 Stardust Technology Latest Developments
- 13.9 E.Comis Technology
  - 13.9.1 E.Comis Technology Company Information
- 13.9.2 E.Comis Technology Spherical Precious Metal Powder Product Portfolios and Specifications
- 13.9.3 E.Comis Technology Spherical Precious Metal Powder Sales, Revenue, Price and Gross Margin (2019-2024)
  - 13.9.4 E.Comis Technology Main Business Overview
  - 13.9.5 E.Comis Technology Latest Developments
- 13.10 Zhongrui New Material
  - 13.10.1 Zhongrui New Material Company Information
- 13.10.2 Zhongrui New Material Spherical Precious Metal Powder Product Portfolios and Specifications
- 13.10.3 Zhongrui New Material Spherical Precious Metal Powder Sales, Revenue, Price and Gross Margin (2019-2024)
  - 13.10.4 Zhongrui New Material Main Business Overview
  - 13.10.5 Zhongrui New Material Latest Developments
- 13.11 Xinfa Group
  - 13.11.1 Xinfa Group Company Information
- 13.11.2 Xinfa Group Spherical Precious Metal Powder Product Portfolios and Specifications
- 13.11.3 Xinfa Group Spherical Precious Metal Powder Sales, Revenue, Price and Gross Margin (2019-2024)
  - 13.11.4 Xinfa Group Main Business Overview
  - 13.11.5 Xinfa Group Latest Developments
- 13.12 Yinna Technology
  - 13.12.1 Yinna Technology Company Information
- 13.12.2 Yinna Technology Spherical Precious Metal Powder Product Portfolios and Specifications



- 13.12.3 Yinna Technology Spherical Precious Metal Powder Sales, Revenue, Price and Gross Margin (2019-2024)
  - 13.12.4 Yinna Technology Main Business Overview
  - 13.12.5 Yinna Technology Latest Developments
- 13.13 FREYSON
  - 13.13.1 FREYSON Company Information
- 13.13.2 FREYSON Spherical Precious Metal Powder Product Portfolios and Specifications
- 13.13.3 FREYSON Spherical Precious Metal Powder Sales, Revenue, Price and Gross Margin (2019-2024)
  - 13.13.4 FREYSON Main Business Overview
  - 13.13.5 FREYSON Latest Developments
- 13.14 Huichuang Precious Metal New Material
  - 13.14.1 Huichuang Precious Metal New Material Company Information
- 13.14.2 Huichuang Precious Metal New Material Spherical Precious Metal Powder Product Portfolios and Specifications
- 13.14.3 Huichuang Precious Metal New Material Spherical Precious Metal Powder Sales, Revenue, Price and Gross Margin (2019-2024)
  - 13.14.4 Huichuang Precious Metal New Material Main Business Overview
  - 13.14.5 Huichuang Precious Metal New Material Latest Developments

#### 14 RESEARCH FINDINGS AND CONCLUSION



#### **List Of Tables**

#### LIST OF TABLES

Table 1. Spherical Precious Metal Powder Annual Sales CAGR by Geographic Region (2019, 2023 & 2030) & (\$ millions)

Table 2. Spherical Precious Metal Powder Annual Sales CAGR by Country/Region (2019, 2023 & 2030) & (\$ millions)

Table 3. Major Players of Less than 1?m

Table 4. Major Players of 1-10?m

Table 5. Major Players of 10-20?m

Table 6. Major Players of More than 20?m

Table 7. Global Spherical Precious Metal Powder Sales by Type (2019-2024) & (Tons)

Table 8. Global Spherical Precious Metal Powder Sales Market Share by Type (2019-2024)

Table 9. Global Spherical Precious Metal Powder Revenue by Type (2019-2024) & (\$ million)

Table 10. Global Spherical Precious Metal Powder Revenue Market Share by Type (2019-2024)

Table 11. Global Spherical Precious Metal Powder Sale Price by Type (2019-2024) & (US\$/Ton)

Table 12. Global Spherical Precious Metal Powder Sale by Application (2019-2024) & (Tons)

Table 13. Global Spherical Precious Metal Powder Sale Market Share by Application (2019-2024)

Table 14. Global Spherical Precious Metal Powder Revenue by Application (2019-2024) & (\$ million)

Table 15. Global Spherical Precious Metal Powder Revenue Market Share by Application (2019-2024)

Table 16. Global Spherical Precious Metal Powder Sale Price by Application (2019-2024) & (US\$/Ton)

Table 17. Global Spherical Precious Metal Powder Sales by Company (2019-2024) & (Tons)

Table 18. Global Spherical Precious Metal Powder Sales Market Share by Company (2019-2024)

Table 19. Global Spherical Precious Metal Powder Revenue by Company (2019-2024) & (\$ millions)

Table 20. Global Spherical Precious Metal Powder Revenue Market Share by Company (2019-2024)



Table 21. Global Spherical Precious Metal Powder Sale Price by Company (2019-2024) & (US\$/Ton)

Table 22. Key Manufacturers Spherical Precious Metal Powder Producing Area Distribution and Sales Area

Table 23. Players Spherical Precious Metal Powder Products Offered

Table 24. Spherical Precious Metal Powder Concentration Ratio (CR3, CR5 and CR10) & (2019-2024)

Table 25. New Products and Potential Entrants

Table 26. Market M&A Activity & Strategy

Table 27. Global Spherical Precious Metal Powder Sales by Geographic Region (2019-2024) & (Tons)

Table 28. Global Spherical Precious Metal Powder Sales Market Share Geographic Region (2019-2024)

Table 29. Global Spherical Precious Metal Powder Revenue by Geographic Region (2019-2024) & (\$ millions)

Table 30. Global Spherical Precious Metal Powder Revenue Market Share by Geographic Region (2019-2024)

Table 31. Global Spherical Precious Metal Powder Sales by Country/Region (2019-2024) & (Tons)

Table 32. Global Spherical Precious Metal Powder Sales Market Share by Country/Region (2019-2024)

Table 33. Global Spherical Precious Metal Powder Revenue by Country/Region (2019-2024) & (\$ millions)

Table 34. Global Spherical Precious Metal Powder Revenue Market Share by Country/Region (2019-2024)

Table 35. Americas Spherical Precious Metal Powder Sales by Country (2019-2024) & (Tons)

Table 36. Americas Spherical Precious Metal Powder Sales Market Share by Country (2019-2024)

Table 37. Americas Spherical Precious Metal Powder Revenue by Country (2019-2024) & (\$ millions)

Table 38. Americas Spherical Precious Metal Powder Sales by Type (2019-2024) & (Tons)

Table 39. Americas Spherical Precious Metal Powder Sales by Application (2019-2024) & (Tons)

Table 40. APAC Spherical Precious Metal Powder Sales by Region (2019-2024) & (Tons)

Table 41. APAC Spherical Precious Metal Powder Sales Market Share by Region (2019-2024)



- Table 42. APAC Spherical Precious Metal Powder Revenue by Region (2019-2024) & (\$ millions)
- Table 43. APAC Spherical Precious Metal Powder Sales by Type (2019-2024) & (Tons)
- Table 44. APAC Spherical Precious Metal Powder Sales by Application (2019-2024) & (Tons)
- Table 45. Europe Spherical Precious Metal Powder Sales by Country (2019-2024) & (Tons)
- Table 46. Europe Spherical Precious Metal Powder Revenue by Country (2019-2024) & (\$ millions)
- Table 47. Europe Spherical Precious Metal Powder Sales by Type (2019-2024) & (Tons)
- Table 48. Europe Spherical Precious Metal Powder Sales by Application (2019-2024) & (Tons)
- Table 49. Middle East & Africa Spherical Precious Metal Powder Sales by Country (2019-2024) & (Tons)
- Table 50. Middle East & Africa Spherical Precious Metal Powder Revenue Market Share by Country (2019-2024)
- Table 51. Middle East & Africa Spherical Precious Metal Powder Sales by Type (2019-2024) & (Tons)
- Table 52. Middle East & Africa Spherical Precious Metal Powder Sales by Application (2019-2024) & (Tons)
- Table 53. Key Market Drivers & Growth Opportunities of Spherical Precious Metal Powder
- Table 54. Key Market Challenges & Risks of Spherical Precious Metal Powder
- Table 55. Key Industry Trends of Spherical Precious Metal Powder
- Table 56. Spherical Precious Metal Powder Raw Material
- Table 57. Key Suppliers of Raw Materials
- Table 58. Spherical Precious Metal Powder Distributors List
- Table 59. Spherical Precious Metal Powder Customer List
- Table 60. Global Spherical Precious Metal Powder Sales Forecast by Region (2025-2030) & (Tons)
- Table 61. Global Spherical Precious Metal Powder Revenue Forecast by Region (2025-2030) & (\$ millions)
- Table 62. Americas Spherical Precious Metal Powder Sales Forecast by Country (2025-2030) & (Tons)
- Table 63. Americas Spherical Precious Metal Powder Annual Revenue Forecast by Country (2025-2030) & (\$ millions)
- Table 64. APAC Spherical Precious Metal Powder Sales Forecast by Region (2025-2030) & (Tons)



Table 65. APAC Spherical Precious Metal Powder Annual Revenue Forecast by Region (2025-2030) & (\$ millions)

Table 66. Europe Spherical Precious Metal Powder Sales Forecast by Country (2025-2030) & (Tons)

Table 67. Europe Spherical Precious Metal Powder Revenue Forecast by Country (2025-2030) & (\$ millions)

Table 68. Middle East & Africa Spherical Precious Metal Powder Sales Forecast by Country (2025-2030) & (Tons)

Table 69. Middle East & Africa Spherical Precious Metal Powder Revenue Forecast by Country (2025-2030) & (\$ millions)

Table 70. Global Spherical Precious Metal Powder Sales Forecast by Type (2025-2030) & (Tons)

Table 71. Global Spherical Precious Metal Powder Revenue Forecast by Type (2025-2030) & (\$ millions)

Table 72. Global Spherical Precious Metal Powder Sales Forecast by Application (2025-2030) & (Tons)

Table 73. Global Spherical Precious Metal Powder Revenue Forecast by Application (2025-2030) & (\$ millions)

Table 74. TANAKA Basic Information, Spherical Precious Metal Powder Manufacturing Base, Sales Area and Its Competitors

Table 75. TANAKA Spherical Precious Metal Powder Product Portfolios and Specifications

Table 76. TANAKA Spherical Precious Metal Powder Sales (Tons), Revenue (\$ Million), Price (US\$/Ton) and Gross Margin (2019-2024)

Table 77. TANAKA Main Business

Table 78. TANAKA Latest Developments

Table 79. Hilderbrand Basic Information, Spherical Precious Metal Powder

Manufacturing Base, Sales Area and Its Competitors

Table 80. Hilderbrand Spherical Precious Metal Powder Product Portfolios and Specifications

Table 81. Hilderbrand Spherical Precious Metal Powder Sales (Tons), Revenue (\$ Million), Price (US\$/Ton) and Gross Margin (2019-2024)

Table 82. Hilderbrand Main Business

Table 83. Hilderbrand Latest Developments

Table 84. C.HAFNER Basic Information, Spherical Precious Metal Powder

Manufacturing Base, Sales Area and Its Competitors

Table 85. C.HAFNER Spherical Precious Metal Powder Product Portfolios and Specifications

Table 86. C.HAFNER Spherical Precious Metal Powder Sales (Tons), Revenue (\$



Million), Price (US\$/Ton) and Gross Margin (2019-2024)

Table 87. C.HAFNER Main Business

Table 88. C.HAFNER Latest Developments

Table 89. Ames Goldsmith Basic Information, Spherical Precious Metal Powder

Manufacturing Base, Sales Area and Its Competitors

Table 90. Ames Goldsmith Spherical Precious Metal Powder Product Portfolios and Specifications

Table 91. Ames Goldsmith Spherical Precious Metal Powder Sales (Tons), Revenue (\$ Million), Price (US\$/Ton) and Gross Margin (2019-2024)

Table 92. Ames Goldsmith Main Business

Table 93. Ames Goldsmith Latest Developments

Table 94. Johnson Matthey Basic Information, Spherical Precious Metal Powder

Manufacturing Base, Sales Area and Its Competitors

Table 95. Johnson Matthey Spherical Precious Metal Powder Product Portfolios and Specifications

Table 96. Johnson Matthey Spherical Precious Metal Powder Sales (Tons), Revenue (\$ Million), Price (US\$/Ton) and Gross Margin (2019-2024)

Table 97. Johnson Matthey Main Business

Table 98. Johnson Matthey Latest Developments

Table 99. Safina Basic Information, Spherical Precious Metal Powder Manufacturing

Base, Sales Area and Its Competitors

Table 100. Safina Spherical Precious Metal Powder Product Portfolios and Specifications

Table 101. Safina Spherical Precious Metal Powder Sales (Tons), Revenue (\$ Million),

Price (US\$/Ton) and Gross Margin (2019-2024)

Table 102. Safina Main Business

Table 103. Safina Latest Developments

Table 104. Fenghua Advanced Technology Basic Information, Spherical Precious Metal Powder Manufacturing Base, Sales Area and Its Competitors

Table 105. Fenghua Advanced Technology Spherical Precious Metal Powder Product Portfolios and Specifications

Table 106. Fenghua Advanced Technology Spherical Precious Metal Powder Sales (Tons), Revenue (\$ Million), Price (US\$/Ton) and Gross Margin (2019-2024)

Table 107. Fenghua Advanced Technology Main Business

Table 108. Fenghua Advanced Technology Latest Developments

Table 109. Stardust Technology Basic Information, Spherical Precious Metal Powder Manufacturing Base, Sales Area and Its Competitors

Table 110. Stardust Technology Spherical Precious Metal Powder Product Portfolios and Specifications



Table 111. Stardust Technology Spherical Precious Metal Powder Sales (Tons),

Revenue (\$ Million), Price (US\$/Ton) and Gross Margin (2019-2024)

Table 112. Stardust Technology Main Business

Table 113. Stardust Technology Latest Developments

Table 114. E.Comis Technology Basic Information, Spherical Precious Metal Powder Manufacturing Base, Sales Area and Its Competitors

Table 115. E.Comis Technology Spherical Precious Metal Powder Product Portfolios and Specifications

Table 116. E.Comis Technology Spherical Precious Metal Powder Sales (Tons),

Revenue (\$ Million), Price (US\$/Ton) and Gross Margin (2019-2024)

Table 117. E.Comis Technology Main Business

Table 118. E.Comis Technology Latest Developments

Table 119. Zhongrui New Material Basic Information, Spherical Precious Metal Powder Manufacturing Base, Sales Area and Its Competitors

Table 120. Zhongrui New Material Spherical Precious Metal Powder Product Portfolios and Specifications

Table 121. Zhongrui New Material Spherical Precious Metal Powder Sales (Tons),

Revenue (\$ Million), Price (US\$/Ton) and Gross Margin (2019-2024)

Table 122. Zhongrui New Material Main Business

Table 123. Zhongrui New Material Latest Developments

Table 124. Xinfa Group Basic Information, Spherical Precious Metal Powder

Manufacturing Base, Sales Area and Its Competitors

Table 125. Xinfa Group Spherical Precious Metal Powder Product Portfolios and Specifications

Table 126. Xinfa Group Spherical Precious Metal Powder Sales (Tons), Revenue (\$ Million), Price (US\$/Ton) and Gross Margin (2019-2024)

Table 127. Xinfa Group Main Business

Table 128. Xinfa Group Latest Developments

Table 129. Yinna Technology Basic Information, Spherical Precious Metal Powder Manufacturing Base, Sales Area and Its Competitors

Table 130. Yinna Technology Spherical Precious Metal Powder Product Portfolios and Specifications

Table 131. Yinna Technology Spherical Precious Metal Powder Sales (Tons), Revenue (\$ Million), Price (US\$/Ton) and Gross Margin (2019-2024)

Table 132. Yinna Technology Main Business

Table 133. Yinna Technology Latest Developments

Table 134. FREYSON Basic Information, Spherical Precious Metal Powder

Manufacturing Base, Sales Area and Its Competitors

Table 135. FREYSON Spherical Precious Metal Powder Product Portfolios and



#### **Specifications**

Table 136. FREYSON Spherical Precious Metal Powder Sales (Tons), Revenue (\$

Million), Price (US\$/Ton) and Gross Margin (2019-2024)

Table 137. FREYSON Main Business

Table 138. FREYSON Latest Developments

Table 139. Huichuang Precious Metal New Material Basic Information, Spherical

Precious Metal Powder Manufacturing Base, Sales Area and Its Competitors

Table 140. Huichuang Precious Metal New Material Spherical Precious Metal Powder

Product Portfolios and Specifications

Table 141. Huichuang Precious Metal New Material Spherical Precious Metal Powder

Sales (Tons), Revenue (\$ Million), Price (US\$/Ton) and Gross Margin (2019-2024)

Table 142. Huichuang Precious Metal New Material Main Business

Table 143. Huichuang Precious Metal New Material Latest Developments



# **List Of Figures**

#### LIST OF FIGURES

- Figure 1. Picture of Spherical Precious Metal Powder
- Figure 2. Spherical Precious Metal Powder Report Years Considered
- Figure 3. Research Objectives
- Figure 4. Research Methodology
- Figure 5. Research Process and Data Source
- Figure 6. Global Spherical Precious Metal Powder Sales Growth Rate 2019-2030 (Tons)
- Figure 7. Global Spherical Precious Metal Powder Revenue Growth Rate 2019-2030 (\$ millions)
- Figure 8. Spherical Precious Metal Powder Sales by Geographic Region (2019, 2023 & 2030) & (\$ millions)
- Figure 9. Spherical Precious Metal Powder Sales Market Share by Country/Region (2023)
- Figure 10. Spherical Precious Metal Powder Sales Market Share by Country/Region (2019, 2023 & 2030)
- Figure 11. Product Picture of Less than 1?m
- Figure 12. Product Picture of 1-10?m
- Figure 13. Product Picture of 10-20?m
- Figure 14. Product Picture of More than 20?m
- Figure 15. Global Spherical Precious Metal Powder Sales Market Share by Type in 2023
- Figure 16. Global Spherical Precious Metal Powder Revenue Market Share by Type (2019-2024)
- Figure 17. Spherical Precious Metal Powder Consumed in 3D printing
- Figure 18. Global Spherical Precious Metal Powder Market: 3D printing (2019-2024) & (Tons)
- Figure 19. Spherical Precious Metal Powder Consumed in Catalyst
- Figure 20. Global Spherical Precious Metal Powder Market: Catalyst (2019-2024) & (Tons)
- Figure 21. Spherical Precious Metal Powder Consumed in Electronics
- Figure 22. Global Spherical Precious Metal Powder Market: Electronics (2019-2024) & (Tons)
- Figure 23. Spherical Precious Metal Powder Consumed in Coating
- Figure 24. Global Spherical Precious Metal Powder Market: Coating (2019-2024) & (Tons)



- Figure 25. Spherical Precious Metal Powder Consumed in LED
- Figure 26. Global Spherical Precious Metal Powder Market: LED (2019-2024) & (Tons)
- Figure 27. Spherical Precious Metal Powder Consumed in Semiconductor
- Figure 28. Global Spherical Precious Metal Powder Market: Semiconductor (2019-2024) & (Tons)
- Figure 29. Spherical Precious Metal Powder Consumed in Others
- Figure 30. Global Spherical Precious Metal Powder Market: Others (2019-2024) & (Tons)
- Figure 31. Global Spherical Precious Metal Powder Sale Market Share by Application (2023)
- Figure 32. Global Spherical Precious Metal Powder Revenue Market Share by Application in 2023
- Figure 33. Spherical Precious Metal Powder Sales by Company in 2023 (Tons)
- Figure 34. Global Spherical Precious Metal Powder Sales Market Share by Company in 2023
- Figure 35. Spherical Precious Metal Powder Revenue by Company in 2023 (\$ millions)
- Figure 36. Global Spherical Precious Metal Powder Revenue Market Share by Company in 2023
- Figure 37. Global Spherical Precious Metal Powder Sales Market Share by Geographic Region (2019-2024)
- Figure 38. Global Spherical Precious Metal Powder Revenue Market Share by Geographic Region in 2023
- Figure 39. Americas Spherical Precious Metal Powder Sales 2019-2024 (Tons)
- Figure 40. Americas Spherical Precious Metal Powder Revenue 2019-2024 (\$ millions)
- Figure 41. APAC Spherical Precious Metal Powder Sales 2019-2024 (Tons)
- Figure 42. APAC Spherical Precious Metal Powder Revenue 2019-2024 (\$ millions)
- Figure 43. Europe Spherical Precious Metal Powder Sales 2019-2024 (Tons)
- Figure 44. Europe Spherical Precious Metal Powder Revenue 2019-2024 (\$ millions)
- Figure 45. Middle East & Africa Spherical Precious Metal Powder Sales 2019-2024 (Tons)
- Figure 46. Middle East & Africa Spherical Precious Metal Powder Revenue 2019-2024 (\$ millions)
- Figure 47. Americas Spherical Precious Metal Powder Sales Market Share by Country in 2023
- Figure 48. Americas Spherical Precious Metal Powder Revenue Market Share by Country (2019-2024)
- Figure 49. Americas Spherical Precious Metal Powder Sales Market Share by Type (2019-2024)
- Figure 50. Americas Spherical Precious Metal Powder Sales Market Share by



Application (2019-2024)

Figure 51. United States Spherical Precious Metal Powder Revenue Growth 2019-2024 (\$ millions)

Figure 52. Canada Spherical Precious Metal Powder Revenue Growth 2019-2024 (\$ millions)

Figure 53. Mexico Spherical Precious Metal Powder Revenue Growth 2019-2024 (\$ millions)

Figure 54. Brazil Spherical Precious Metal Powder Revenue Growth 2019-2024 (\$ millions)

Figure 55. APAC Spherical Precious Metal Powder Sales Market Share by Region in 2023

Figure 56. APAC Spherical Precious Metal Powder Revenue Market Share by Region (2019-2024)

Figure 57. APAC Spherical Precious Metal Powder Sales Market Share by Type (2019-2024)

Figure 58. APAC Spherical Precious Metal Powder Sales Market Share by Application (2019-2024)

Figure 59. China Spherical Precious Metal Powder Revenue Growth 2019-2024 (\$ millions)

Figure 60. Japan Spherical Precious Metal Powder Revenue Growth 2019-2024 (\$ millions)

Figure 61. South Korea Spherical Precious Metal Powder Revenue Growth 2019-2024 (\$ millions)

Figure 62. Southeast Asia Spherical Precious Metal Powder Revenue Growth 2019-2024 (\$ millions)

Figure 63. India Spherical Precious Metal Powder Revenue Growth 2019-2024 (\$ millions)

Figure 64. Australia Spherical Precious Metal Powder Revenue Growth 2019-2024 (\$ millions)

Figure 65. China Taiwan Spherical Precious Metal Powder Revenue Growth 2019-2024 (\$ millions)

Figure 66. Europe Spherical Precious Metal Powder Sales Market Share by Country in 2023

Figure 67. Europe Spherical Precious Metal Powder Revenue Market Share by Country (2019-2024)

Figure 68. Europe Spherical Precious Metal Powder Sales Market Share by Type (2019-2024)

Figure 69. Europe Spherical Precious Metal Powder Sales Market Share by Application (2019-2024)



- Figure 70. Germany Spherical Precious Metal Powder Revenue Growth 2019-2024 (\$ millions)
- Figure 71. France Spherical Precious Metal Powder Revenue Growth 2019-2024 (\$ millions)
- Figure 72. UK Spherical Precious Metal Powder Revenue Growth 2019-2024 (\$ millions)
- Figure 73. Italy Spherical Precious Metal Powder Revenue Growth 2019-2024 (\$ millions)
- Figure 74. Russia Spherical Precious Metal Powder Revenue Growth 2019-2024 (\$ millions)
- Figure 75. Middle East & Africa Spherical Precious Metal Powder Sales Market Share by Country (2019-2024)
- Figure 76. Middle East & Africa Spherical Precious Metal Powder Sales Market Share by Type (2019-2024)
- Figure 77. Middle East & Africa Spherical Precious Metal Powder Sales Market Share by Application (2019-2024)
- Figure 78. Egypt Spherical Precious Metal Powder Revenue Growth 2019-2024 (\$ millions)
- Figure 79. South Africa Spherical Precious Metal Powder Revenue Growth 2019-2024 (\$ millions)
- Figure 80. Israel Spherical Precious Metal Powder Revenue Growth 2019-2024 (\$ millions)
- Figure 81. Turkey Spherical Precious Metal Powder Revenue Growth 2019-2024 (\$ millions)
- Figure 82. GCC Countries Spherical Precious Metal Powder Revenue Growth 2019-2024 (\$ millions)
- Figure 83. Manufacturing Cost Structure Analysis of Spherical Precious Metal Powder in 2023
- Figure 84. Manufacturing Process Analysis of Spherical Precious Metal Powder
- Figure 85. Industry Chain Structure of Spherical Precious Metal Powder
- Figure 86. Channels of Distribution
- Figure 87. Global Spherical Precious Metal Powder Sales Market Forecast by Region (2025-2030)
- Figure 88. Global Spherical Precious Metal Powder Revenue Market Share Forecast by Region (2025-2030)
- Figure 89. Global Spherical Precious Metal Powder Sales Market Share Forecast by Type (2025-2030)
- Figure 90. Global Spherical Precious Metal Powder Revenue Market Share Forecast by Type (2025-2030)



Figure 91. Global Spherical Precious Metal Powder Sales Market Share Forecast by Application (2025-2030)

Figure 92. Global Spherical Precious Metal Powder Revenue Market Share Forecast by Application (2025-2030)



#### I would like to order

Product name: Global Spherical Precious Metal Powder Market Growth 2024-2030

Product link: https://marketpublishers.com/r/GFE7B0B88011EN.html

Price: US\$ 3,660.00 (Single User License / Electronic Delivery)

If you want to order Corporate License or Hard Copy, please, contact our Customer

Service:

info@marketpublishers.com

## **Payment**

First name: Last name:

To pay by Credit Card (Visa, MasterCard, American Express, PayPal), please, click button on product page <a href="https://marketpublishers.com/r/GFE7B0B88011EN.html">https://marketpublishers.com/r/GFE7B0B88011EN.html</a>

To pay by Wire Transfer, please, fill in your contact details in the form below:

Email:	
Company:	
Address:	
City:	
Zip code:	
Country:	
Tel:	
Fax:	
Your message:	
	**All fields are required
	Custumer signature

Please, note that by ordering from marketpublishers.com you are agreeing to our Terms & Conditions at <a href="https://marketpublishers.com/docs/terms.html">https://marketpublishers.com/docs/terms.html</a>

To place an order via fax simply print this form, fill in the information below and fax the completed form to +44 20 7900 3970