

# Global SOx Scrubber System Market Growth 2024-2030

https://marketpublishers.com/r/G30F6FD60BC7EN.html

Date: June 2024

Pages: 132

Price: US\$ 3,660.00 (Single User License)

ID: G30F6FD60BC7EN

#### **Abstracts**

The report requires updating with new data and is sent in 48 hours after order is placed.

According to our LPI (LP Information) latest study, the global SOx Scrubber System market size was valued at US\$ million in 2023. With growing demand in downstream market, the SOx Scrubber System is forecast to a readjusted size of US\$ million by 2030 with a CAGR of % during review period.

The research report highlights the growth potential of the global SOx Scrubber System market. SOx Scrubber System are expected to show stable growth in the future market. However, product differentiation, reducing costs, and supply chain optimization remain crucial for the widespread adoption of SOx Scrubber System. Market players need to invest in research and development, forge strategic partnerships, and align their offerings with evolving consumer preferences to capitalize on the immense opportunities presented by the SOx Scrubber System market.

#### Key Features:

The report on SOx Scrubber System market reflects various aspects and provide valuable insights into the industry.

Market Size and Growth: The research report provide an overview of the current size and growth of the SOx Scrubber System market. It may include historical data, market segmentation by Type (e.g., Wet Scrubber System, Dry Scrubber System), and regional breakdowns.

Market Drivers and Challenges: The report can identify and analyse the factors driving



the growth of the SOx Scrubber System market, such as government regulations, environmental concerns, technological advancements, and changing consumer preferences. It can also highlight the challenges faced by the industry, including infrastructure limitations, range anxiety, and high upfront costs.

Competitive Landscape: The research report provides analysis of the competitive landscape within the SOx Scrubber System market. It includes profiles of key players, their market share, strategies, and product offerings. The report can also highlight emerging players and their potential impact on the market.

Technological Developments: The research report can delve into the latest technological developments in the SOx Scrubber System industry. This include advancements in SOx Scrubber System technology, SOx Scrubber System new entrants, SOx Scrubber System new investment, and other innovations that are shaping the future of SOx Scrubber System.

Downstream Procumbent Preference: The report can shed light on customer procumbent behaviour and adoption trends in the SOx Scrubber System market. It includes factors influencing customer 'purchasing decisions, preferences for SOx Scrubber System product.

Government Policies and Incentives: The research report analyse the impact of government policies and incentives on the SOx Scrubber System market. This may include an assessment of regulatory frameworks, subsidies, tax incentives, and other measures aimed at promoting SOx Scrubber System market. The report also evaluates the effectiveness of these policies in driving market growth.

Environmental Impact and Sustainability: The research report assess the environmental impact and sustainability aspects of the SOx Scrubber System market.

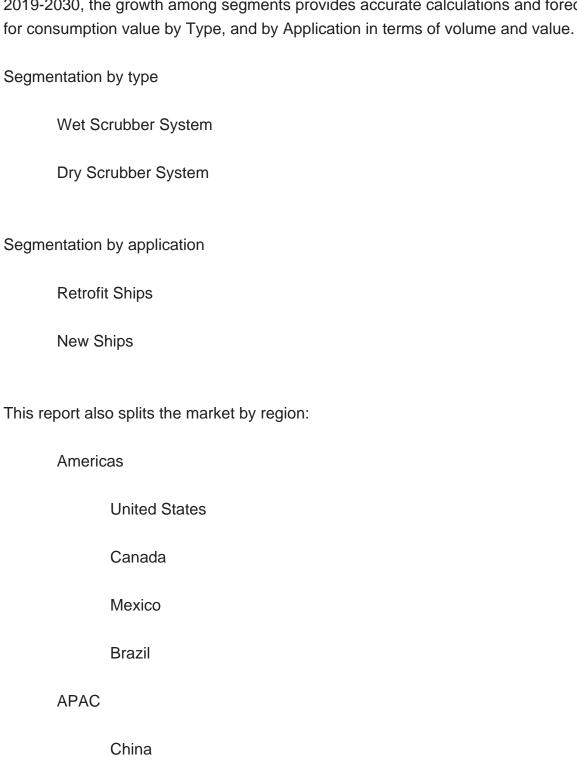
Market Forecasts and Future Outlook: Based on the analysis conducted, the research report provide market forecasts and outlook for the SOx Scrubber System industry. This includes projections of market size, growth rates, regional trends, and predictions on technological advancements and policy developments.

Recommendations and Opportunities: The report conclude with recommendations for industry stakeholders, policymakers, and investors. It highlights potential opportunities for market players to capitalize on emerging trends, overcome challenges, and contribute to the growth and development of the SOx Scrubber System market.



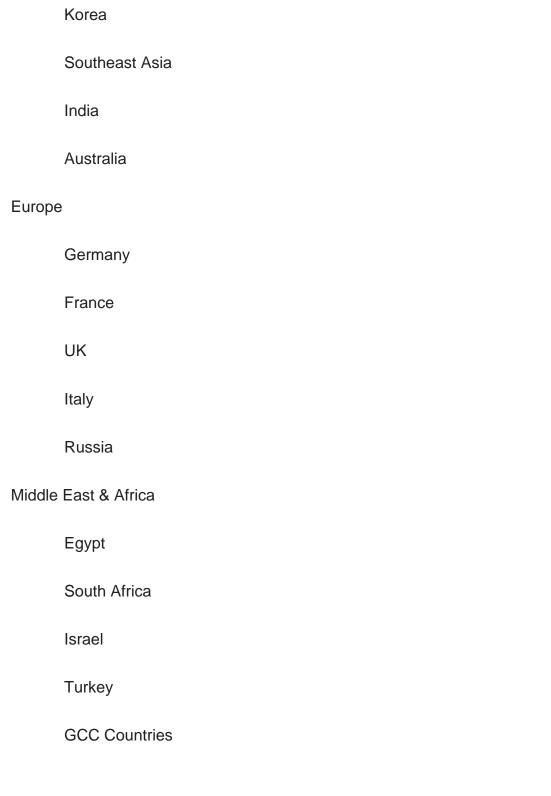
#### Market Segmentation:

SOx Scrubber System market is split by Type and by Application. For the period 2019-2030, the growth among segments provides accurate calculations and forecasts



Japan

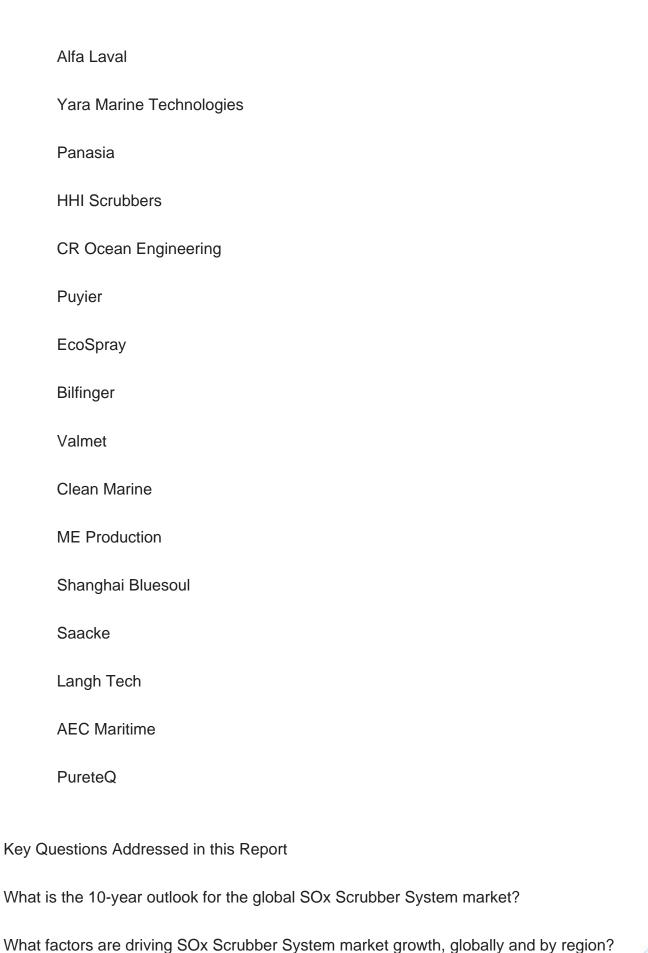




The below companies that are profiled have been selected based on inputs gathered from primary experts and analyzing the company's coverage, product portfolio, its market penetration.

Wartsila







Which technologies are poised for the fastest growth by market and region?

How do SOx Scrubber System market opportunities vary by end market size?

How does SOx Scrubber System break out type, application?



#### **Contents**

#### 1 SCOPE OF THE REPORT

- 1.1 Market Introduction
- 1.2 Years Considered
- 1.3 Research Objectives
- 1.4 Market Research Methodology
- 1.5 Research Process and Data Source
- 1.6 Economic Indicators
- 1.7 Currency Considered
- 1.8 Market Estimation Caveats

#### 2 EXECUTIVE SUMMARY

- 2.1 World Market Overview
  - 2.1.1 Global SOx Scrubber System Annual Sales 2019-2030
- 2.1.2 World Current & Future Analysis for SOx Scrubber System by Geographic Region, 2019, 2023 & 2030
- 2.1.3 World Current & Future Analysis for SOx Scrubber System by Country/Region, 2019, 2023 & 2030
- 2.2 SOx Scrubber System Segment by Type
  - 2.2.1 Wet Scrubber System
  - 2.2.2 Dry Scrubber System
- 2.3 SOx Scrubber System Sales by Type
  - 2.3.1 Global SOx Scrubber System Sales Market Share by Type (2019-2024)
  - 2.3.2 Global SOx Scrubber System Revenue and Market Share by Type (2019-2024)
  - 2.3.3 Global SOx Scrubber System Sale Price by Type (2019-2024)
- 2.4 SOx Scrubber System Segment by Application
  - 2.4.1 Retrofit Ships
  - 2.4.2 New Ships
- 2.5 SOx Scrubber System Sales by Application
  - 2.5.1 Global SOx Scrubber System Sale Market Share by Application (2019-2024)
- 2.5.2 Global SOx Scrubber System Revenue and Market Share by Application (2019-2024)
- 2.5.3 Global SOx Scrubber System Sale Price by Application (2019-2024)

#### 3 GLOBAL SOX SCRUBBER SYSTEM BY COMPANY



- 3.1 Global SOx Scrubber System Breakdown Data by Company
  - 3.1.1 Global SOx Scrubber System Annual Sales by Company (2019-2024)
  - 3.1.2 Global SOx Scrubber System Sales Market Share by Company (2019-2024)
- 3.2 Global SOx Scrubber System Annual Revenue by Company (2019-2024)
- 3.2.1 Global SOx Scrubber System Revenue by Company (2019-2024)
- 3.2.2 Global SOx Scrubber System Revenue Market Share by Company (2019-2024)
- 3.3 Global SOx Scrubber System Sale Price by Company
- 3.4 Key Manufacturers SOx Scrubber System Producing Area Distribution, Sales Area, Product Type
  - 3.4.1 Key Manufacturers SOx Scrubber System Product Location Distribution
  - 3.4.2 Players SOx Scrubber System Products Offered
- 3.5 Market Concentration Rate Analysis
  - 3.5.1 Competition Landscape Analysis
  - 3.5.2 Concentration Ratio (CR3, CR5 and CR10) & (2019-2024)
- 3.6 New Products and Potential Entrants
- 3.7 Mergers & Acquisitions, Expansion

# 4 WORLD HISTORIC REVIEW FOR SOX SCRUBBER SYSTEM BY GEOGRAPHIC REGION

- 4.1 World Historic SOx Scrubber System Market Size by Geographic Region (2019-2024)
  - 4.1.1 Global SOx Scrubber System Annual Sales by Geographic Region (2019-2024)
- 4.1.2 Global SOx Scrubber System Annual Revenue by Geographic Region (2019-2024)
- 4.2 World Historic SOx Scrubber System Market Size by Country/Region (2019-2024)
- 4.2.1 Global SOx Scrubber System Annual Sales by Country/Region (2019-2024)
- 4.2.2 Global SOx Scrubber System Annual Revenue by Country/Region (2019-2024)
- 4.3 Americas SOx Scrubber System Sales Growth
- 4.4 APAC SOx Scrubber System Sales Growth
- 4.5 Europe SOx Scrubber System Sales Growth
- 4.6 Middle East & Africa SOx Scrubber System Sales Growth

#### **5 AMERICAS**

- 5.1 Americas SOx Scrubber System Sales by Country
  - 5.1.1 Americas SOx Scrubber System Sales by Country (2019-2024)
  - 5.1.2 Americas SOx Scrubber System Revenue by Country (2019-2024)
- 5.2 Americas SOx Scrubber System Sales by Type



- 5.3 Americas SOx Scrubber System Sales by Application
- 5.4 United States
- 5.5 Canada
- 5.6 Mexico
- 5.7 Brazil

#### 6 APAC

- 6.1 APAC SOx Scrubber System Sales by Region
  - 6.1.1 APAC SOx Scrubber System Sales by Region (2019-2024)
  - 6.1.2 APAC SOx Scrubber System Revenue by Region (2019-2024)
- 6.2 APAC SOx Scrubber System Sales by Type
- 6.3 APAC SOx Scrubber System Sales by Application
- 6.4 China
- 6.5 Japan
- 6.6 South Korea
- 6.7 Southeast Asia
- 6.8 India
- 6.9 Australia
- 6.10 China Taiwan

#### **7 EUROPE**

- 7.1 Europe SOx Scrubber System by Country
  - 7.1.1 Europe SOx Scrubber System Sales by Country (2019-2024)
  - 7.1.2 Europe SOx Scrubber System Revenue by Country (2019-2024)
- 7.2 Europe SOx Scrubber System Sales by Type
- 7.3 Europe SOx Scrubber System Sales by Application
- 7.4 Germany
- 7.5 France
- 7.6 UK
- 7.7 Italy
- 7.8 Russia

#### **8 MIDDLE EAST & AFRICA**

- 8.1 Middle East & Africa SOx Scrubber System by Country
- 8.1.1 Middle East & Africa SOx Scrubber System Sales by Country (2019-2024)
- 8.1.2 Middle East & Africa SOx Scrubber System Revenue by Country (2019-2024)



- 8.2 Middle East & Africa SOx Scrubber System Sales by Type
- 8.3 Middle East & Africa SOx Scrubber System Sales by Application
- 8.4 Egypt
- 8.5 South Africa
- 8.6 Israel
- 8.7 Turkey
- 8.8 GCC Countries

#### 9 MARKET DRIVERS, CHALLENGES AND TRENDS

- 9.1 Market Drivers & Growth Opportunities
- 9.2 Market Challenges & Risks
- 9.3 Industry Trends

#### 10 MANUFACTURING COST STRUCTURE ANALYSIS

- 10.1 Raw Material and Suppliers
- 10.2 Manufacturing Cost Structure Analysis of SOx Scrubber System
- 10.3 Manufacturing Process Analysis of SOx Scrubber System
- 10.4 Industry Chain Structure of SOx Scrubber System

#### 11 MARKETING, DISTRIBUTORS AND CUSTOMER

- 11.1 Sales Channel
  - 11.1.1 Direct Channels
  - 11.1.2 Indirect Channels
- 11.2 SOx Scrubber System Distributors
- 11.3 SOx Scrubber System Customer

## 12 WORLD FORECAST REVIEW FOR SOX SCRUBBER SYSTEM BY GEOGRAPHIC REGION

- 12.1 Global SOx Scrubber System Market Size Forecast by Region
  - 12.1.1 Global SOx Scrubber System Forecast by Region (2025-2030)
- 12.1.2 Global SOx Scrubber System Annual Revenue Forecast by Region (2025-2030)
- 12.2 Americas Forecast by Country
- 12.3 APAC Forecast by Region
- 12.4 Europe Forecast by Country



- 12.5 Middle East & Africa Forecast by Country
- 12.6 Global SOx Scrubber System Forecast by Type
- 12.7 Global SOx Scrubber System Forecast by Application

#### 13 KEY PLAYERS ANALYSIS

- 13.1 Wartsila
  - 13.1.1 Wartsila Company Information
  - 13.1.2 Wartsila SOx Scrubber System Product Portfolios and Specifications
- 13.1.3 Wartsila SOx Scrubber System Sales, Revenue, Price and Gross Margin (2019-2024)
  - 13.1.4 Wartsila Main Business Overview
  - 13.1.5 Wartsila Latest Developments
- 13.2 Alfa Laval
  - 13.2.1 Alfa Laval Company Information
- 13.2.2 Alfa Laval SOx Scrubber System Product Portfolios and Specifications
- 13.2.3 Alfa Laval SOx Scrubber System Sales, Revenue, Price and Gross Margin (2019-2024)
  - 13.2.4 Alfa Laval Main Business Overview
  - 13.2.5 Alfa Laval Latest Developments
- 13.3 Yara Marine Technologies
  - 13.3.1 Yara Marine Technologies Company Information
- 13.3.2 Yara Marine Technologies SOx Scrubber System Product Portfolios and Specifications
- 13.3.3 Yara Marine Technologies SOx Scrubber System Sales, Revenue, Price and Gross Margin (2019-2024)
  - 13.3.4 Yara Marine Technologies Main Business Overview
  - 13.3.5 Yara Marine Technologies Latest Developments
- 13.4 Panasia
  - 13.4.1 Panasia Company Information
  - 13.4.2 Panasia SOx Scrubber System Product Portfolios and Specifications
- 13.4.3 Panasia SOx Scrubber System Sales, Revenue, Price and Gross Margin (2019-2024)
  - 13.4.4 Panasia Main Business Overview
  - 13.4.5 Panasia Latest Developments
- 13.5 HHI Scrubbers
- 13.5.1 HHI Scrubbers Company Information
- 13.5.2 HHI Scrubbers SOx Scrubber System Product Portfolios and Specifications
- 13.5.3 HHI Scrubbers SOx Scrubber System Sales, Revenue, Price and Gross Margin



#### (2019-2024)

- 13.5.4 HHI Scrubbers Main Business Overview
- 13.5.5 HHI Scrubbers Latest Developments
- 13.6 CR Ocean Engineering
  - 13.6.1 CR Ocean Engineering Company Information
- 13.6.2 CR Ocean Engineering SOx Scrubber System Product Portfolios and Specifications
- 13.6.3 CR Ocean Engineering SOx Scrubber System Sales, Revenue, Price and Gross Margin (2019-2024)
  - 13.6.4 CR Ocean Engineering Main Business Overview
  - 13.6.5 CR Ocean Engineering Latest Developments
- 13.7 Puyier
  - 13.7.1 Puyier Company Information
- 13.7.2 Puyier SOx Scrubber System Product Portfolios and Specifications
- 13.7.3 Puyier SOx Scrubber System Sales, Revenue, Price and Gross Margin (2019-2024)
- 13.7.4 Puyier Main Business Overview
- 13.7.5 Puyier Latest Developments
- 13.8 EcoSpray
  - 13.8.1 EcoSpray Company Information
  - 13.8.2 EcoSpray SOx Scrubber System Product Portfolios and Specifications
- 13.8.3 EcoSpray SOx Scrubber System Sales, Revenue, Price and Gross Margin (2019-2024)
  - 13.8.4 EcoSpray Main Business Overview
  - 13.8.5 EcoSpray Latest Developments
- 13.9 Bilfinger
  - 13.9.1 Bilfinger Company Information
  - 13.9.2 Bilfinger SOx Scrubber System Product Portfolios and Specifications
- 13.9.3 Bilfinger SOx Scrubber System Sales, Revenue, Price and Gross Margin (2019-2024)
  - 13.9.4 Bilfinger Main Business Overview
  - 13.9.5 Bilfinger Latest Developments
- 13.10 Valmet
  - 13.10.1 Valmet Company Information
  - 13.10.2 Valmet SOx Scrubber System Product Portfolios and Specifications
- 13.10.3 Valmet SOx Scrubber System Sales, Revenue, Price and Gross Margin (2019-2024)
  - 13.10.4 Valmet Main Business Overview
  - 13.10.5 Valmet Latest Developments



- 13.11 Clean Marine
  - 13.11.1 Clean Marine Company Information
  - 13.11.2 Clean Marine SOx Scrubber System Product Portfolios and Specifications
- 13.11.3 Clean Marine SOx Scrubber System Sales, Revenue, Price and Gross Margin (2019-2024)
  - 13.11.4 Clean Marine Main Business Overview
  - 13.11.5 Clean Marine Latest Developments
- 13.12 ME Production
  - 13.12.1 ME Production Company Information
  - 13.12.2 ME Production SOx Scrubber System Product Portfolios and Specifications
- 13.12.3 ME Production SOx Scrubber System Sales, Revenue, Price and Gross Margin (2019-2024)
  - 13.12.4 ME Production Main Business Overview
  - 13.12.5 ME Production Latest Developments
- 13.13 Shanghai Bluesoul
  - 13.13.1 Shanghai Bluesoul Company Information
- 13.13.2 Shanghai Bluesoul SOx Scrubber System Product Portfolios and Specifications
- 13.13.3 Shanghai Bluesoul SOx Scrubber System Sales, Revenue, Price and Gross Margin (2019-2024)
  - 13.13.4 Shanghai Bluesoul Main Business Overview
  - 13.13.5 Shanghai Bluesoul Latest Developments
- 13.14 Saacke
  - 13.14.1 Saacke Company Information
  - 13.14.2 Saacke SOx Scrubber System Product Portfolios and Specifications
- 13.14.3 Saacke SOx Scrubber System Sales, Revenue, Price and Gross Margin (2019-2024)
  - 13.14.4 Saacke Main Business Overview
  - 13.14.5 Saacke Latest Developments
- 13.15 Langh Tech
  - 13.15.1 Langh Tech Company Information
  - 13.15.2 Langh Tech SOx Scrubber System Product Portfolios and Specifications
- 13.15.3 Langh Tech SOx Scrubber System Sales, Revenue, Price and Gross Margin (2019-2024)
  - 13.15.4 Langh Tech Main Business Overview
  - 13.15.5 Langh Tech Latest Developments
- 13.16 AEC Maritime
- 13.16.1 AEC Maritime Company Information
- 13.16.2 AEC Maritime SOx Scrubber System Product Portfolios and Specifications



- 13.16.3 AEC Maritime SOx Scrubber System Sales, Revenue, Price and Gross Margin (2019-2024)
  - 13.16.4 AEC Maritime Main Business Overview
  - 13.16.5 AEC Maritime Latest Developments
- 13.17 PureteQ
  - 13.17.1 PureteQ Company Information
  - 13.17.2 PureteQ SOx Scrubber System Product Portfolios and Specifications
- 13.17.3 PureteQ SOx Scrubber System Sales, Revenue, Price and Gross Margin (2019-2024)
  - 13.17.4 PureteQ Main Business Overview
  - 13.17.5 PureteQ Latest Developments

#### 14 RESEARCH FINDINGS AND CONCLUSION



#### **List Of Tables**

#### LIST OF TABLES

- Table 1. SOx Scrubber System Annual Sales CAGR by Geographic Region (2019, 2023 & 2030) & (\$ millions)
- Table 2. SOx Scrubber System Annual Sales CAGR by Country/Region (2019, 2023 & 2030) & (\$ millions)
- Table 3. Major Players of Wet Scrubber System
- Table 4. Major Players of Dry Scrubber System
- Table 5. Global SOx Scrubber System Sales by Type (2019-2024) & (K Units)
- Table 6. Global SOx Scrubber System Sales Market Share by Type (2019-2024)
- Table 7. Global SOx Scrubber System Revenue by Type (2019-2024) & (\$ million)
- Table 8. Global SOx Scrubber System Revenue Market Share by Type (2019-2024)
- Table 9. Global SOx Scrubber System Sale Price by Type (2019-2024) & (USD/Unit)
- Table 10. Global SOx Scrubber System Sales by Application (2019-2024) & (K Units)
- Table 11. Global SOx Scrubber System Sales Market Share by Application (2019-2024)
- Table 12. Global SOx Scrubber System Revenue by Application (2019-2024)
- Table 13. Global SOx Scrubber System Revenue Market Share by Application (2019-2024)
- Table 14. Global SOx Scrubber System Sale Price by Application (2019-2024) & (USD/Unit)
- Table 15. Global SOx Scrubber System Sales by Company (2019-2024) & (K Units)
- Table 16. Global SOx Scrubber System Sales Market Share by Company (2019-2024)
- Table 17. Global SOx Scrubber System Revenue by Company (2019-2024) (\$ Millions)
- Table 18. Global SOx Scrubber System Revenue Market Share by Company (2019-2024)
- Table 19. Global SOx Scrubber System Sale Price by Company (2019-2024) & (USD/Unit)
- Table 20. Key Manufacturers SOx Scrubber System Producing Area Distribution and Sales Area
- Table 21. Players SOx Scrubber System Products Offered
- Table 22. SOx Scrubber System Concentration Ratio (CR3, CR5 and CR10) & (2019-2024)
- Table 23. New Products and Potential Entrants
- Table 24. Mergers & Acquisitions, Expansion
- Table 25. Global SOx Scrubber System Sales by Geographic Region (2019-2024) & (K Units)
- Table 26. Global SOx Scrubber System Sales Market Share Geographic Region



(2019-2024)

- Table 27. Global SOx Scrubber System Revenue by Geographic Region (2019-2024) & (\$ millions)
- Table 28. Global SOx Scrubber System Revenue Market Share by Geographic Region (2019-2024)
- Table 29. Global SOx Scrubber System Sales by Country/Region (2019-2024) & (K Units)
- Table 30. Global SOx Scrubber System Sales Market Share by Country/Region (2019-2024)
- Table 31. Global SOx Scrubber System Revenue by Country/Region (2019-2024) & (\$ millions)
- Table 32. Global SOx Scrubber System Revenue Market Share by Country/Region (2019-2024)
- Table 33. Americas SOx Scrubber System Sales by Country (2019-2024) & (K Units)
- Table 34. Americas SOx Scrubber System Sales Market Share by Country (2019-2024)
- Table 35. Americas SOx Scrubber System Revenue by Country (2019-2024) & (\$ Millions)
- Table 36. Americas SOx Scrubber System Revenue Market Share by Country (2019-2024)
- Table 37. Americas SOx Scrubber System Sales by Type (2019-2024) & (K Units)
- Table 38. Americas SOx Scrubber System Sales by Application (2019-2024) & (K Units)
- Table 39. APAC SOx Scrubber System Sales by Region (2019-2024) & (K Units)
- Table 40. APAC SOx Scrubber System Sales Market Share by Region (2019-2024)
- Table 41. APAC SOx Scrubber System Revenue by Region (2019-2024) & (\$ Millions)
- Table 42. APAC SOx Scrubber System Revenue Market Share by Region (2019-2024)
- Table 43. APAC SOx Scrubber System Sales by Type (2019-2024) & (K Units)
- Table 44. APAC SOx Scrubber System Sales by Application (2019-2024) & (K Units)
- Table 45. Europe SOx Scrubber System Sales by Country (2019-2024) & (K Units)
- Table 46. Europe SOx Scrubber System Sales Market Share by Country (2019-2024)
- Table 47. Europe SOx Scrubber System Revenue by Country (2019-2024) & (\$ Millions)
- Table 48. Europe SOx Scrubber System Revenue Market Share by Country (2019-2024)
- Table 49. Europe SOx Scrubber System Sales by Type (2019-2024) & (K Units)
- Table 50. Europe SOx Scrubber System Sales by Application (2019-2024) & (K Units)
- Table 51. Middle East & Africa SOx Scrubber System Sales by Country (2019-2024) & (K Units)
- Table 52. Middle East & Africa SOx Scrubber System Sales Market Share by Country (2019-2024)



Table 53. Middle East & Africa SOx Scrubber System Revenue by Country (2019-2024) & (\$ Millions)

Table 54. Middle East & Africa SOx Scrubber System Revenue Market Share by Country (2019-2024)

Table 55. Middle East & Africa SOx Scrubber System Sales by Type (2019-2024) & (K Units)

Table 56. Middle East & Africa SOx Scrubber System Sales by Application (2019-2024) & (K Units)

Table 57. Key Market Drivers & Growth Opportunities of SOx Scrubber System

Table 58. Key Market Challenges & Risks of SOx Scrubber System

Table 59. Key Industry Trends of SOx Scrubber System

Table 60. SOx Scrubber System Raw Material

Table 61. Key Suppliers of Raw Materials

Table 62. SOx Scrubber System Distributors List

Table 63. SOx Scrubber System Customer List

Table 64. Global SOx Scrubber System Sales Forecast by Region (2025-2030) & (K Units)

Table 65. Global SOx Scrubber System Revenue Forecast by Region (2025-2030) & (\$ millions)

Table 66. Americas SOx Scrubber System Sales Forecast by Country (2025-2030) & (K Units)

Table 67. Americas SOx Scrubber System Revenue Forecast by Country (2025-2030) & (\$ millions)

Table 68. APAC SOx Scrubber System Sales Forecast by Region (2025-2030) & (K Units)

Table 69. APAC SOx Scrubber System Revenue Forecast by Region (2025-2030) & (\$ millions)

Table 70. Europe SOx Scrubber System Sales Forecast by Country (2025-2030) & (K Units)

Table 71. Europe SOx Scrubber System Revenue Forecast by Country (2025-2030) & (\$ millions)

Table 72. Middle East & Africa SOx Scrubber System Sales Forecast by Country (2025-2030) & (K Units)

Table 73. Middle East & Africa SOx Scrubber System Revenue Forecast by Country (2025-2030) & (\$ millions)

Table 74. Global SOx Scrubber System Sales Forecast by Type (2025-2030) & (K Units)

Table 75. Global SOx Scrubber System Revenue Forecast by Type (2025-2030) & (\$ Millions)



Table 76. Global SOx Scrubber System Sales Forecast by Application (2025-2030) & (K Units)

Table 77. Global SOx Scrubber System Revenue Forecast by Application (2025-2030) & (\$ Millions)

Table 78. Wartsila Basic Information, SOx Scrubber System Manufacturing Base, Sales Area and Its Competitors

Table 79. Wartsila SOx Scrubber System Product Portfolios and Specifications

Table 80. Wartsila SOx Scrubber System Sales (K Units), Revenue (\$ Million), Price (USD/Unit) and Gross Margin (2019-2024)

Table 81. Wartsila Main Business

Table 82. Wartsila Latest Developments

Table 83. Alfa Laval Basic Information, SOx Scrubber System Manufacturing Base,

Sales Area and Its Competitors

Table 84. Alfa Laval SOx Scrubber System Product Portfolios and Specifications

Table 85. Alfa Laval SOx Scrubber System Sales (K Units), Revenue (\$ Million), Price (USD/Unit) and Gross Margin (2019-2024)

Table 86. Alfa Laval Main Business

Table 87. Alfa Laval Latest Developments

Table 88. Yara Marine Technologies Basic Information, SOx Scrubber System

Manufacturing Base, Sales Area and Its Competitors

Table 89. Yara Marine Technologies SOx Scrubber System Product Portfolios and Specifications

Table 90. Yara Marine Technologies SOx Scrubber System Sales (K Units), Revenue (\$ Million), Price (USD/Unit) and Gross Margin (2019-2024)

Table 91. Yara Marine Technologies Main Business

Table 92. Yara Marine Technologies Latest Developments

Table 93. Panasia Basic Information, SOx Scrubber System Manufacturing Base, Sales Area and Its Competitors

Table 94. Panasia SOx Scrubber System Product Portfolios and Specifications

Table 95. Panasia SOx Scrubber System Sales (K Units), Revenue (\$ Million), Price (USD/Unit) and Gross Margin (2019-2024)

Table 96. Panasia Main Business

Table 97. Panasia Latest Developments

Table 98. HHI Scrubbers Basic Information, SOx Scrubber System Manufacturing Base, Sales Area and Its Competitors

Table 99. HHI Scrubbers SOx Scrubber System Product Portfolios and Specifications

Table 100. HHI Scrubbers SOx Scrubber System Sales (K Units), Revenue (\$ Million),

Price (USD/Unit) and Gross Margin (2019-2024)

Table 101. HHI Scrubbers Main Business



Table 102. HHI Scrubbers Latest Developments

Table 103. CR Ocean Engineering Basic Information, SOx Scrubber System

Manufacturing Base, Sales Area and Its Competitors

Table 104. CR Ocean Engineering SOx Scrubber System Product Portfolios and Specifications

Table 105. CR Ocean Engineering SOx Scrubber System Sales (K Units), Revenue (\$ Million), Price (USD/Unit) and Gross Margin (2019-2024)

Table 106. CR Ocean Engineering Main Business

Table 107. CR Ocean Engineering Latest Developments

Table 108. Puyier Basic Information, SOx Scrubber System Manufacturing Base, Sales Area and Its Competitors

Table 109. Puyier SOx Scrubber System Product Portfolios and Specifications

Table 110. Puyier SOx Scrubber System Sales (K Units), Revenue (\$ Million), Price (USD/Unit) and Gross Margin (2019-2024)

Table 111. Puyier Main Business

Table 112. Puyier Latest Developments

Table 113. EcoSpray Basic Information, SOx Scrubber System Manufacturing Base,

Sales Area and Its Competitors

Table 114. EcoSpray SOx Scrubber System Product Portfolios and Specifications

Table 115. EcoSpray SOx Scrubber System Sales (K Units), Revenue (\$ Million), Price (USD/Unit) and Gross Margin (2019-2024)

Table 116. EcoSpray Main Business

Table 117. EcoSpray Latest Developments

Table 118. Bilfinger Basic Information, SOx Scrubber System Manufacturing Base,

Sales Area and Its Competitors

Table 119. Bilfinger SOx Scrubber System Product Portfolios and Specifications

Table 120. Bilfinger SOx Scrubber System Sales (K Units), Revenue (\$ Million), Price (USD/Unit) and Gross Margin (2019-2024)

Table 121. Bilfinger Main Business

Table 122. Bilfinger Latest Developments

Table 123. Valmet Basic Information, SOx Scrubber System Manufacturing Base, Sales Area and Its Competitors

Table 124. Valmet SOx Scrubber System Product Portfolios and Specifications

Table 125. Valmet SOx Scrubber System Sales (K Units), Revenue (\$ Million), Price (USD/Unit) and Gross Margin (2019-2024)

Table 126. Valmet Main Business

Table 127. Valmet Latest Developments

Table 128. Clean Marine Basic Information, SOx Scrubber System Manufacturing Base,

Sales Area and Its Competitors



Table 129. Clean Marine SOx Scrubber System Product Portfolios and Specifications

Table 130. Clean Marine SOx Scrubber System Sales (K Units), Revenue (\$ Million),

Price (USD/Unit) and Gross Margin (2019-2024)

Table 131. Clean Marine Main Business

Table 132. Clean Marine Latest Developments

Table 133. ME Production Basic Information, SOx Scrubber System Manufacturing

Base, Sales Area and Its Competitors

Table 134. ME Production SOx Scrubber System Product Portfolios and Specifications

Table 135. ME Production SOx Scrubber System Sales (K Units), Revenue (\$ Million),

Price (USD/Unit) and Gross Margin (2019-2024)

Table 136. ME Production Main Business

Table 137. ME Production Latest Developments

Table 138. Shanghai Bluesoul Basic Information, SOx Scrubber System Manufacturing

Base, Sales Area and Its Competitors

Table 139. Shanghai Bluesoul SOx Scrubber System Product Portfolios and

Specifications

Table 140. Shanghai Bluesoul SOx Scrubber System Sales (K Units), Revenue (\$

Million), Price (USD/Unit) and Gross Margin (2019-2024)

Table 141. Shanghai Bluesoul Main Business

Table 142. Shanghai Bluesoul Latest Developments

Table 143. Saacke Basic Information, SOx Scrubber System Manufacturing Base,

Sales Area and Its Competitors

Table 144. Saacke SOx Scrubber System Product Portfolios and Specifications

Table 145. Saacke SOx Scrubber System Sales (K Units), Revenue (\$ Million), Price

(USD/Unit) and Gross Margin (2019-2024)

Table 146. Saacke Main Business

Table 147. Saacke Latest Developments

Table 148. Langh Tech Basic Information, SOx Scrubber System Manufacturing Base,

Sales Area and Its Competitors

Table 149. Langh Tech SOx Scrubber System Product Portfolios and Specifications

Table 150. Langh Tech SOx Scrubber System Sales (K Units), Revenue (\$ Million),

Price (USD/Unit) and Gross Margin (2019-2024)

Table 151. Langh Tech Main Business

Table 152. Langh Tech Latest Developments

Table 153. AEC Maritime Basic Information, SOx Scrubber System Manufacturing

Base, Sales Area and Its Competitors

Table 154. AEC Maritime SOx Scrubber System Product Portfolios and Specifications

Table 155. AEC Maritime SOx Scrubber System Sales (K Units), Revenue (\$ Million),

Price (USD/Unit) and Gross Margin (2019-2024)



Table 156. AEC Maritime Main Business

Table 157. AEC Maritime Latest Developments

Table 158. PureteQ Basic Information, SOx Scrubber System Manufacturing Base,

Sales Area and Its Competitors

Table 159. PureteQ SOx Scrubber System Product Portfolios and Specifications

Table 160. PureteQ SOx Scrubber System Sales (K Units), Revenue (\$ Million), Price

(USD/Unit) and Gross Margin (2019-2024)

Table 161. PureteQ Main Business

Table 162. PureteQ Latest Developments



### **List Of Figures**

#### **LIST OF FIGURES**

- Figure 1. Picture of SOx Scrubber System
- Figure 2. SOx Scrubber System Report Years Considered
- Figure 3. Research Objectives
- Figure 4. Research Methodology
- Figure 5. Research Process and Data Source
- Figure 6. Global SOx Scrubber System Sales Growth Rate 2019-2030 (K Units)
- Figure 7. Global SOx Scrubber System Revenue Growth Rate 2019-2030 (\$ Millions)
- Figure 8. SOx Scrubber System Sales by Region (2019, 2023 & 2030) & (\$ Millions)
- Figure 9. Product Picture of Wet Scrubber System
- Figure 10. Product Picture of Dry Scrubber System
- Figure 11. Global SOx Scrubber System Sales Market Share by Type in 2023
- Figure 12. Global SOx Scrubber System Revenue Market Share by Type (2019-2024)
- Figure 13. SOx Scrubber System Consumed in Retrofit Ships
- Figure 14. Global SOx Scrubber System Market: Retrofit Ships (2019-2024) & (K Units)
- Figure 15. SOx Scrubber System Consumed in New Ships
- Figure 16. Global SOx Scrubber System Market: New Ships (2019-2024) & (K Units)
- Figure 17. Global SOx Scrubber System Sales Market Share by Application (2023)
- Figure 18. Global SOx Scrubber System Revenue Market Share by Application in 2023
- Figure 19. SOx Scrubber System Sales Market by Company in 2023 (K Units)
- Figure 20. Global SOx Scrubber System Sales Market Share by Company in 2023
- Figure 21. SOx Scrubber System Revenue Market by Company in 2023 (\$ Million)
- Figure 22. Global SOx Scrubber System Revenue Market Share by Company in 2023
- Figure 23. Global SOx Scrubber System Sales Market Share by Geographic Region (2019-2024)
- Figure 24. Global SOx Scrubber System Revenue Market Share by Geographic Region in 2023
- Figure 25. Americas SOx Scrubber System Sales 2019-2024 (K Units)
- Figure 26. Americas SOx Scrubber System Revenue 2019-2024 (\$ Millions)
- Figure 27. APAC SOx Scrubber System Sales 2019-2024 (K Units)
- Figure 28. APAC SOx Scrubber System Revenue 2019-2024 (\$ Millions)
- Figure 29. Europe SOx Scrubber System Sales 2019-2024 (K Units)
- Figure 30. Europe SOx Scrubber System Revenue 2019-2024 (\$ Millions)
- Figure 31. Middle East & Africa SOx Scrubber System Sales 2019-2024 (K Units)
- Figure 32. Middle East & Africa SOx Scrubber System Revenue 2019-2024 (\$ Millions)
- Figure 33. Americas SOx Scrubber System Sales Market Share by Country in 2023



- Figure 34. Americas SOx Scrubber System Revenue Market Share by Country in 2023
- Figure 35. Americas SOx Scrubber System Sales Market Share by Type (2019-2024)
- Figure 36. Americas SOx Scrubber System Sales Market Share by Application (2019-2024)
- Figure 37. United States SOx Scrubber System Revenue Growth 2019-2024 (\$ Millions)
- Figure 38. Canada SOx Scrubber System Revenue Growth 2019-2024 (\$ Millions)
- Figure 39. Mexico SOx Scrubber System Revenue Growth 2019-2024 (\$ Millions)
- Figure 40. Brazil SOx Scrubber System Revenue Growth 2019-2024 (\$ Millions)
- Figure 41. APAC SOx Scrubber System Sales Market Share by Region in 2023
- Figure 42. APAC SOx Scrubber System Revenue Market Share by Regions in 2023
- Figure 43. APAC SOx Scrubber System Sales Market Share by Type (2019-2024)
- Figure 44. APAC SOx Scrubber System Sales Market Share by Application (2019-2024)
- Figure 45. China SOx Scrubber System Revenue Growth 2019-2024 (\$ Millions)
- Figure 46. Japan SOx Scrubber System Revenue Growth 2019-2024 (\$ Millions)
- Figure 47. South Korea SOx Scrubber System Revenue Growth 2019-2024 (\$ Millions)
- Figure 48. Southeast Asia SOx Scrubber System Revenue Growth 2019-2024 (\$ Millions)
- Figure 49. India SOx Scrubber System Revenue Growth 2019-2024 (\$ Millions)
- Figure 50. Australia SOx Scrubber System Revenue Growth 2019-2024 (\$ Millions)
- Figure 51. China Taiwan SOx Scrubber System Revenue Growth 2019-2024 (\$ Millions)
- Figure 52. Europe SOx Scrubber System Sales Market Share by Country in 2023
- Figure 53. Europe SOx Scrubber System Revenue Market Share by Country in 2023
- Figure 54. Europe SOx Scrubber System Sales Market Share by Type (2019-2024)
- Figure 55. Europe SOx Scrubber System Sales Market Share by Application (2019-2024)
- Figure 56. Germany SOx Scrubber System Revenue Growth 2019-2024 (\$ Millions)
- Figure 57. France SOx Scrubber System Revenue Growth 2019-2024 (\$ Millions)
- Figure 58. UK SOx Scrubber System Revenue Growth 2019-2024 (\$ Millions)
- Figure 59. Italy SOx Scrubber System Revenue Growth 2019-2024 (\$ Millions)
- Figure 60. Russia SOx Scrubber System Revenue Growth 2019-2024 (\$ Millions)
- Figure 61. Middle East & Africa SOx Scrubber System Sales Market Share by Country in 2023
- Figure 62. Middle East & Africa SOx Scrubber System Revenue Market Share by Country in 2023
- Figure 63. Middle East & Africa SOx Scrubber System Sales Market Share by Type (2019-2024)
- Figure 64. Middle East & Africa SOx Scrubber System Sales Market Share by Application (2019-2024)



- Figure 65. Egypt SOx Scrubber System Revenue Growth 2019-2024 (\$ Millions)
- Figure 66. South Africa SOx Scrubber System Revenue Growth 2019-2024 (\$ Millions)
- Figure 67. Israel SOx Scrubber System Revenue Growth 2019-2024 (\$ Millions)
- Figure 68. Turkey SOx Scrubber System Revenue Growth 2019-2024 (\$ Millions)
- Figure 69. GCC Country SOx Scrubber System Revenue Growth 2019-2024 (\$ Millions)
- Figure 70. Manufacturing Cost Structure Analysis of SOx Scrubber System in 2023
- Figure 71. Manufacturing Process Analysis of SOx Scrubber System
- Figure 72. Industry Chain Structure of SOx Scrubber System
- Figure 73. Channels of Distribution
- Figure 74. Global SOx Scrubber System Sales Market Forecast by Region (2025-2030)
- Figure 75. Global SOx Scrubber System Revenue Market Share Forecast by Region (2025-2030)
- Figure 76. Global SOx Scrubber System Sales Market Share Forecast by Type (2025-2030)
- Figure 77. Global SOx Scrubber System Revenue Market Share Forecast by Type (2025-2030)
- Figure 78. Global SOx Scrubber System Sales Market Share Forecast by Application (2025-2030)
- Figure 79. Global SOx Scrubber System Revenue Market Share Forecast by Application (2025-2030)



#### I would like to order

Product name: Global SOx Scrubber System Market Growth 2024-2030 Product link: <a href="https://marketpublishers.com/r/G30F6FD60BC7EN.html">https://marketpublishers.com/r/G30F6FD60BC7EN.html</a>

Price: US\$ 3,660.00 (Single User License / Electronic Delivery)

If you want to order Corporate License or Hard Copy, please, contact our Customer

Service:

info@marketpublishers.com

### **Payment**

To pay by Credit Card (Visa, MasterCard, American Express, PayPal), please, click button on product page <a href="https://marketpublishers.com/r/G30F6FD60BC7EN.html">https://marketpublishers.com/r/G30F6FD60BC7EN.html</a>

To pay by Wire Transfer, please, fill in your contact details in the form below:

First name:	
Last name:	
Email:	
Company:	
Address:	
City:	
Zip code:	
Country:	
Tel:	
Fax:	
Your message:	
	**All fields are required
	Custumer signature

Please, note that by ordering from marketpublishers.com you are agreeing to our Terms & Conditions at <a href="https://marketpublishers.com/docs/terms.html">https://marketpublishers.com/docs/terms.html</a>

To place an order via fax simply print this form, fill in the information below and fax the completed form to +44 20 7900 3970