

Global Solvent Paint and Coating Stripper Market Growth 2023-2029

https://marketpublishers.com/r/GBCE94F571C3EN.html

Date: March 2023

Pages: 102

Price: US\$ 3,660.00 (Single User License)

ID: GBCE94F571C3EN

Abstracts

The report requires updating with new data and is sent in 48 hours after order is placed.

Solvent paint and coating strippers are basically formed by the N-methylpyrrolidone, orange oil, or other terpene solvents, esters such as dibasic esters, aromatic hydrocarbon, dimethylformamide and other different types of solvents. Paint and coating strippers are available in liquid and gel forms.

LPI (LP Information)' newest research report, the "Solvent Paint and Coating Stripper Industry Forecast" looks at past sales and reviews total world Solvent Paint and Coating Stripper sales in 2022, providing a comprehensive analysis by region and market sector of projected Solvent Paint and Coating Stripper sales for 2023 through 2029. With Solvent Paint and Coating Stripper sales broken down by region, market sector and sub-sector, this report provides a detailed analysis in US\$ millions of the world Solvent Paint and Coating Stripper industry.

This Insight Report provides a comprehensive analysis of the global Solvent Paint and Coating Stripper landscape and highlights key trends related to product segmentation, company formation, revenue, and market share, latest development, and M&A activity. This report also analyzes the strategies of leading global companies with a focus on Solvent Paint and Coating Stripper portfolios and capabilities, market entry strategies, market positions, and geographic footprints, to better understand these firms' unique position in an accelerating global Solvent Paint and Coating Stripper market.

This Insight Report evaluates the key market trends, drivers, and affecting factors shaping the global outlook for Solvent Paint and Coating Stripper and breaks down the forecast by type, by application, geography, and market size to highlight emerging



pockets of opportunity. With a transparent methodology based on hundreds of bottom-up qualitative and quantitative market inputs, this study forecast offers a highly nuanced view of the current state and future trajectory in the global Solvent Paint and Coating Stripper.

The global Solvent Paint and Coating Stripper market size is projected to grow from US\$ million in 2022 to US\$ million in 2029; it is expected to grow at a CAGR of % from 2023 to 2029.

United States market for Solvent Paint and Coating Stripper is estimated to increase from US\$ million in 2022 to US\$ million by 2029, at a CAGR of % from 2023 through 2029.

China market for Solvent Paint and Coating Stripper is estimated to increase from US\$ million in 2022 to US\$ million by 2029, at a CAGR of % from 2023 through 2029.

Europe market for Solvent Paint and Coating Stripper is estimated to increase from US\$ million in 2022 to US\$ million by 2029, at a CAGR of % from 2023 through 2029.

Global key Solvent Paint and Coating Stripper players cover 3M Company, Absolute Coatings, Changsha Guterui, Dumond, EZ Strip, Fiberlock Technologies, Henkel, Kimetsan and PPG Industries, etc. In terms of revenue, the global two largest companies occupied for a share nearly % in 2022.

This report presents a comprehensive overview, market shares, and growth opportunities of Solvent Paint and Coating Stripper market by product type, application, key manufacturers and key regions and countries.

Market Segmentation:

Segmentation by type

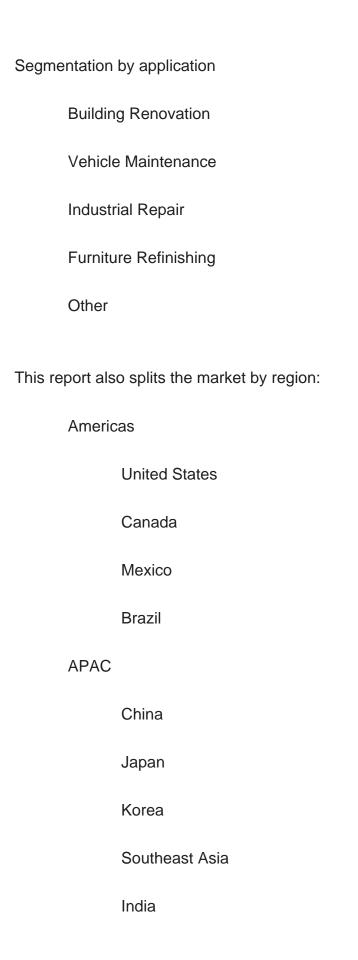
N-methylpyrrolidone

Orange Oil

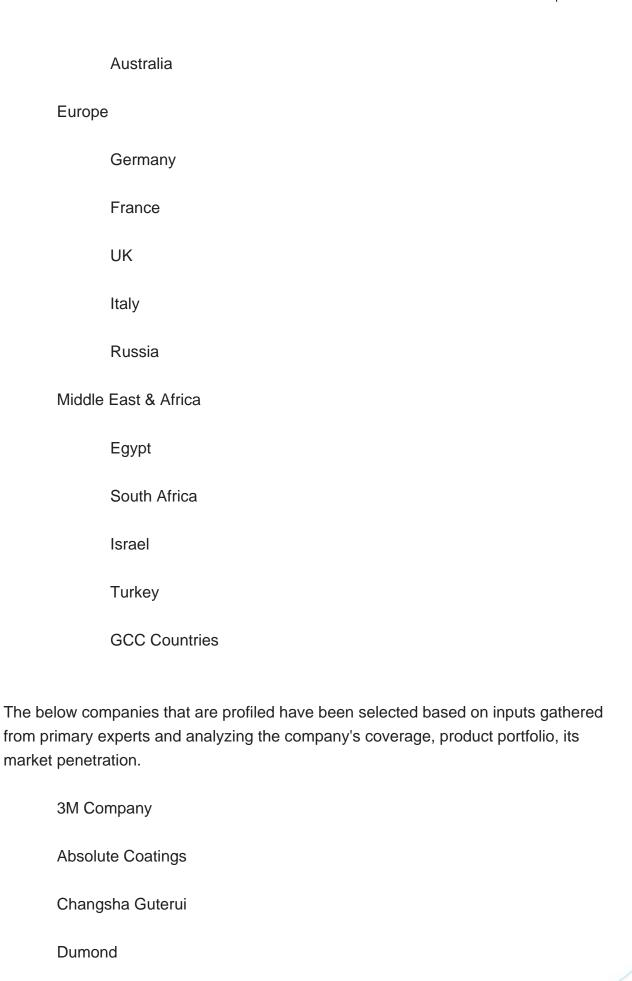
Esters

Others

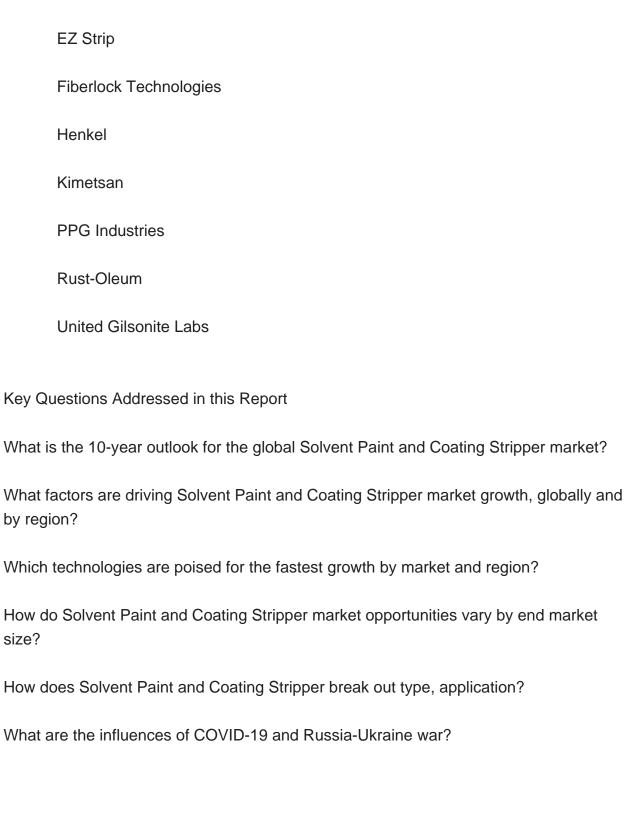














Contents

1 SCOPE OF THE REPORT

- 1.1 Market Introduction
- 1.2 Years Considered
- 1.3 Research Objectives
- 1.4 Market Research Methodology
- 1.5 Research Process and Data Source
- 1.6 Economic Indicators
- 1.7 Currency Considered
- 1.8 Market Estimation Caveats

2 EXECUTIVE SUMMARY

- 2.1 World Market Overview
 - 2.1.1 Global Solvent Paint and Coating Stripper Annual Sales 2018-2029
- 2.1.2 World Current & Future Analysis for Solvent Paint and Coating Stripper by Geographic Region, 2018, 2022 & 2029
- 2.1.3 World Current & Future Analysis for Solvent Paint and Coating Stripper by Country/Region, 2018, 2022 & 2029
- 2.2 Solvent Paint and Coating Stripper Segment by Type
 - 2.2.1 N-methylpyrrolidone
 - 2.2.2 Orange Oil
 - 2.2.3 Esters
 - 2.2.4 Others
- 2.3 Solvent Paint and Coating Stripper Sales by Type
- 2.3.1 Global Solvent Paint and Coating Stripper Sales Market Share by Type (2018-2023)
- 2.3.2 Global Solvent Paint and Coating Stripper Revenue and Market Share by Type (2018-2023)
 - 2.3.3 Global Solvent Paint and Coating Stripper Sale Price by Type (2018-2023)
- 2.4 Solvent Paint and Coating Stripper Segment by Application
 - 2.4.1 Building Renovation
 - 2.4.2 Vehicle Maintenance
 - 2.4.3 Industrial Repair
 - 2.4.4 Furniture Refinishing
 - 2.4.5 Other
- 2.5 Solvent Paint and Coating Stripper Sales by Application



- 2.5.1 Global Solvent Paint and Coating Stripper Sale Market Share by Application (2018-2023)
- 2.5.2 Global Solvent Paint and Coating Stripper Revenue and Market Share by Application (2018-2023)
- 2.5.3 Global Solvent Paint and Coating Stripper Sale Price by Application (2018-2023)

3 GLOBAL SOLVENT PAINT AND COATING STRIPPER BY COMPANY

- 3.1 Global Solvent Paint and Coating Stripper Breakdown Data by Company
- 3.1.1 Global Solvent Paint and Coating Stripper Annual Sales by Company (2018-2023)
- 3.1.2 Global Solvent Paint and Coating Stripper Sales Market Share by Company (2018-2023)
- 3.2 Global Solvent Paint and Coating Stripper Annual Revenue by Company (2018-2023)
 - 3.2.1 Global Solvent Paint and Coating Stripper Revenue by Company (2018-2023)
- 3.2.2 Global Solvent Paint and Coating Stripper Revenue Market Share by Company (2018-2023)
- 3.3 Global Solvent Paint and Coating Stripper Sale Price by Company
- 3.4 Key Manufacturers Solvent Paint and Coating Stripper Producing Area Distribution, Sales Area, Product Type
- 3.4.1 Key Manufacturers Solvent Paint and Coating Stripper Product Location Distribution
- 3.4.2 Players Solvent Paint and Coating Stripper Products Offered
- 3.5 Market Concentration Rate Analysis
 - 3.5.1 Competition Landscape Analysis
 - 3.5.2 Concentration Ratio (CR3, CR5 and CR10) & (2018-2023)
- 3.6 New Products and Potential Entrants
- 3.7 Mergers & Acquisitions, Expansion

4 WORLD HISTORIC REVIEW FOR SOLVENT PAINT AND COATING STRIPPER BY GEOGRAPHIC REGION

- 4.1 World Historic Solvent Paint and Coating Stripper Market Size by Geographic Region (2018-2023)
- 4.1.1 Global Solvent Paint and Coating Stripper Annual Sales by Geographic Region (2018-2023)
- 4.1.2 Global Solvent Paint and Coating Stripper Annual Revenue by Geographic Region (2018-2023)



- 4.2 World Historic Solvent Paint and Coating Stripper Market Size by Country/Region (2018-2023)
- 4.2.1 Global Solvent Paint and Coating Stripper Annual Sales by Country/Region (2018-2023)
- 4.2.2 Global Solvent Paint and Coating Stripper Annual Revenue by Country/Region (2018-2023)
- 4.3 Americas Solvent Paint and Coating Stripper Sales Growth
- 4.4 APAC Solvent Paint and Coating Stripper Sales Growth
- 4.5 Europe Solvent Paint and Coating Stripper Sales Growth
- 4.6 Middle East & Africa Solvent Paint and Coating Stripper Sales Growth

5 AMERICAS

- 5.1 Americas Solvent Paint and Coating Stripper Sales by Country
 - 5.1.1 Americas Solvent Paint and Coating Stripper Sales by Country (2018-2023)
- 5.1.2 Americas Solvent Paint and Coating Stripper Revenue by Country (2018-2023)
- 5.2 Americas Solvent Paint and Coating Stripper Sales by Type
- 5.3 Americas Solvent Paint and Coating Stripper Sales by Application
- 5.4 United States
- 5.5 Canada
- 5.6 Mexico
- 5.7 Brazil

6 APAC

- 6.1 APAC Solvent Paint and Coating Stripper Sales by Region
 - 6.1.1 APAC Solvent Paint and Coating Stripper Sales by Region (2018-2023)
 - 6.1.2 APAC Solvent Paint and Coating Stripper Revenue by Region (2018-2023)
- 6.2 APAC Solvent Paint and Coating Stripper Sales by Type
- 6.3 APAC Solvent Paint and Coating Stripper Sales by Application
- 6.4 China
- 6.5 Japan
- 6.6 South Korea
- 6.7 Southeast Asia
- 6.8 India
- 6.9 Australia
- 6.10 China Taiwan

7 EUROPE



- 7.1 Europe Solvent Paint and Coating Stripper by Country
 - 7.1.1 Europe Solvent Paint and Coating Stripper Sales by Country (2018-2023)
 - 7.1.2 Europe Solvent Paint and Coating Stripper Revenue by Country (2018-2023)
- 7.2 Europe Solvent Paint and Coating Stripper Sales by Type
- 7.3 Europe Solvent Paint and Coating Stripper Sales by Application
- 7.4 Germany
- 7.5 France
- 7.6 UK
- 7.7 Italy
- 7.8 Russia

8 MIDDLE EAST & AFRICA

- 8.1 Middle East & Africa Solvent Paint and Coating Stripper by Country
- 8.1.1 Middle East & Africa Solvent Paint and Coating Stripper Sales by Country (2018-2023)
- 8.1.2 Middle East & Africa Solvent Paint and Coating Stripper Revenue by Country (2018-2023)
- 8.2 Middle East & Africa Solvent Paint and Coating Stripper Sales by Type
- 8.3 Middle East & Africa Solvent Paint and Coating Stripper Sales by Application
- 8.4 Egypt
- 8.5 South Africa
- 8.6 Israel
- 8.7 Turkey
- 8.8 GCC Countries

9 MARKET DRIVERS, CHALLENGES AND TRENDS

- 9.1 Market Drivers & Growth Opportunities
- 9.2 Market Challenges & Risks
- 9.3 Industry Trends

10 MANUFACTURING COST STRUCTURE ANALYSIS

- 10.1 Raw Material and Suppliers
- 10.2 Manufacturing Cost Structure Analysis of Solvent Paint and Coating Stripper
- 10.3 Manufacturing Process Analysis of Solvent Paint and Coating Stripper
- 10.4 Industry Chain Structure of Solvent Paint and Coating Stripper



11 MARKETING, DISTRIBUTORS AND CUSTOMER

- 11.1 Sales Channel
 - 11.1.1 Direct Channels
 - 11.1.2 Indirect Channels
- 11.2 Solvent Paint and Coating Stripper Distributors
- 11.3 Solvent Paint and Coating Stripper Customer

12 WORLD FORECAST REVIEW FOR SOLVENT PAINT AND COATING STRIPPER BY GEOGRAPHIC REGION

- 12.1 Global Solvent Paint and Coating Stripper Market Size Forecast by Region
- 12.1.1 Global Solvent Paint and Coating Stripper Forecast by Region (2024-2029)
- 12.1.2 Global Solvent Paint and Coating Stripper Annual Revenue Forecast by Region (2024-2029)
- 12.2 Americas Forecast by Country
- 12.3 APAC Forecast by Region
- 12.4 Europe Forecast by Country
- 12.5 Middle East & Africa Forecast by Country
- 12.6 Global Solvent Paint and Coating Stripper Forecast by Type
- 12.7 Global Solvent Paint and Coating Stripper Forecast by Application

13 KEY PLAYERS ANALYSIS

- 13.1 3M Company
 - 13.1.1 3M Company Company Information
- 13.1.2 3M Company Solvent Paint and Coating Stripper Product Portfolios and Specifications
- 13.1.3 3M Company Solvent Paint and Coating Stripper Sales, Revenue, Price and Gross Margin (2018-2023)
 - 13.1.4 3M Company Main Business Overview
 - 13.1.5 3M Company Latest Developments
- 13.2 Absolute Coatings
- 13.2.1 Absolute Coatings Company Information
- 13.2.2 Absolute Coatings Solvent Paint and Coating Stripper Product Portfolios and Specifications
- 13.2.3 Absolute Coatings Solvent Paint and Coating Stripper Sales, Revenue, Price and Gross Margin (2018-2023)



- 13.2.4 Absolute Coatings Main Business Overview
- 13.2.5 Absolute Coatings Latest Developments
- 13.3 Changsha Guterui
- 13.3.1 Changsha Guterui Company Information
- 13.3.2 Changsha Guterui Solvent Paint and Coating Stripper Product Portfolios and Specifications
- 13.3.3 Changsha Guterui Solvent Paint and Coating Stripper Sales, Revenue, Price and Gross Margin (2018-2023)
 - 13.3.4 Changsha Guterui Main Business Overview
 - 13.3.5 Changsha Guterui Latest Developments
- 13.4 Dumond
 - 13.4.1 Dumond Company Information
- 13.4.2 Dumond Solvent Paint and Coating Stripper Product Portfolios and Specifications
- 13.4.3 Dumond Solvent Paint and Coating Stripper Sales, Revenue, Price and Gross Margin (2018-2023)
 - 13.4.4 Dumond Main Business Overview
 - 13.4.5 Dumond Latest Developments
- 13.5 EZ Strip
 - 13.5.1 EZ Strip Company Information
- 13.5.2 EZ Strip Solvent Paint and Coating Stripper Product Portfolios and Specifications
- 13.5.3 EZ Strip Solvent Paint and Coating Stripper Sales, Revenue, Price and Gross Margin (2018-2023)
 - 13.5.4 EZ Strip Main Business Overview
 - 13.5.5 EZ Strip Latest Developments
- 13.6 Fiberlock Technologies
 - 13.6.1 Fiberlock Technologies Company Information
- 13.6.2 Fiberlock Technologies Solvent Paint and Coating Stripper Product Portfolios and Specifications
- 13.6.3 Fiberlock Technologies Solvent Paint and Coating Stripper Sales, Revenue, Price and Gross Margin (2018-2023)
 - 13.6.4 Fiberlock Technologies Main Business Overview
 - 13.6.5 Fiberlock Technologies Latest Developments
- 13.7 Henkel
 - 13.7.1 Henkel Company Information
 - 13.7.2 Henkel Solvent Paint and Coating Stripper Product Portfolios and Specifications
- 13.7.3 Henkel Solvent Paint and Coating Stripper Sales, Revenue, Price and Gross Margin (2018-2023)



- 13.7.4 Henkel Main Business Overview
- 13.7.5 Henkel Latest Developments
- 13.8 Kimetsan
 - 13.8.1 Kimetsan Company Information
- 13.8.2 Kimetsan Solvent Paint and Coating Stripper Product Portfolios and Specifications
- 13.8.3 Kimetsan Solvent Paint and Coating Stripper Sales, Revenue, Price and Gross Margin (2018-2023)
 - 13.8.4 Kimetsan Main Business Overview
 - 13.8.5 Kimetsan Latest Developments
- 13.9 PPG Industries
 - 13.9.1 PPG Industries Company Information
- 13.9.2 PPG Industries Solvent Paint and Coating Stripper Product Portfolios and Specifications
- 13.9.3 PPG Industries Solvent Paint and Coating Stripper Sales, Revenue, Price and Gross Margin (2018-2023)
 - 13.9.4 PPG Industries Main Business Overview
 - 13.9.5 PPG Industries Latest Developments
- 13.10 Rust-Oleum
- 13.10.1 Rust-Oleum Company Information
- 13.10.2 Rust-Oleum Solvent Paint and Coating Stripper Product Portfolios and Specifications
- 13.10.3 Rust-Oleum Solvent Paint and Coating Stripper Sales, Revenue, Price and Gross Margin (2018-2023)
 - 13.10.4 Rust-Oleum Main Business Overview
 - 13.10.5 Rust-Oleum Latest Developments
- 13.11 United Gilsonite Labs
 - 13.11.1 United Gilsonite Labs Company Information
- 13.11.2 United Gilsonite Labs Solvent Paint and Coating Stripper Product Portfolios and Specifications
- 13.11.3 United Gilsonite Labs Solvent Paint and Coating Stripper Sales, Revenue, Price and Gross Margin (2018-2023)
 - 13.11.4 United Gilsonite Labs Main Business Overview
 - 13.11.5 United Gilsonite Labs Latest Developments

14 RESEARCH FINDINGS AND CONCLUSION



List Of Tables

LIST OF TABLES

Table 1. Solvent Paint and Coating Stripper Annual Sales CAGR by Geographic Region (2018, 2022 & 2029) & (\$ millions)

Table 2. Solvent Paint and Coating Stripper Annual Sales CAGR by Country/Region (2018, 2022 & 2029) & (\$ millions)

Table 3. Major Players of N-methylpyrrolidone

Table 4. Major Players of Orange Oil

Table 5. Major Players of Esters

Table 6. Major Players of Others

Table 7. Global Solvent Paint and Coating Stripper Sales by Type (2018-2023) & (Kiloton)

Table 8. Global Solvent Paint and Coating Stripper Sales Market Share by Type (2018-2023)

Table 9. Global Solvent Paint and Coating Stripper Revenue by Type (2018-2023) & (\$ million)

Table 10. Global Solvent Paint and Coating Stripper Revenue Market Share by Type (2018-2023)

Table 11. Global Solvent Paint and Coating Stripper Sale Price by Type (2018-2023) & (US\$/Ton)

Table 12. Global Solvent Paint and Coating Stripper Sales by Application (2018-2023) & (Kiloton)

Table 13. Global Solvent Paint and Coating Stripper Sales Market Share by Application (2018-2023)

Table 14. Global Solvent Paint and Coating Stripper Revenue by Application (2018-2023)

Table 15. Global Solvent Paint and Coating Stripper Revenue Market Share by Application (2018-2023)

Table 16. Global Solvent Paint and Coating Stripper Sale Price by Application (2018-2023) & (US\$/Ton)

Table 17. Global Solvent Paint and Coating Stripper Sales by Company (2018-2023) & (Kiloton)

Table 18. Global Solvent Paint and Coating Stripper Sales Market Share by Company (2018-2023)

Table 19. Global Solvent Paint and Coating Stripper Revenue by Company (2018-2023) (\$ Millions)

Table 20. Global Solvent Paint and Coating Stripper Revenue Market Share by



Company (2018-2023)

Table 21. Global Solvent Paint and Coating Stripper Sale Price by Company (2018-2023) & (US\$/Ton)

Table 22. Key Manufacturers Solvent Paint and Coating Stripper Producing Area Distribution and Sales Area

Table 23. Players Solvent Paint and Coating Stripper Products Offered

Table 24. Solvent Paint and Coating Stripper Concentration Ratio (CR3, CR5 and CR10) & (2018-2023)

Table 25. New Products and Potential Entrants

Table 26. Mergers & Acquisitions, Expansion

Table 27. Global Solvent Paint and Coating Stripper Sales by Geographic Region (2018-2023) & (Kiloton)

Table 28. Global Solvent Paint and Coating Stripper Sales Market Share Geographic Region (2018-2023)

Table 29. Global Solvent Paint and Coating Stripper Revenue by Geographic Region (2018-2023) & (\$ millions)

Table 30. Global Solvent Paint and Coating Stripper Revenue Market Share by Geographic Region (2018-2023)

Table 31. Global Solvent Paint and Coating Stripper Sales by Country/Region (2018-2023) & (Kiloton)

Table 32. Global Solvent Paint and Coating Stripper Sales Market Share by Country/Region (2018-2023)

Table 33. Global Solvent Paint and Coating Stripper Revenue by Country/Region (2018-2023) & (\$ millions)

Table 34. Global Solvent Paint and Coating Stripper Revenue Market Share by Country/Region (2018-2023)

Table 35. Americas Solvent Paint and Coating Stripper Sales by Country (2018-2023) & (Kiloton)

Table 36. Americas Solvent Paint and Coating Stripper Sales Market Share by Country (2018-2023)

Table 37. Americas Solvent Paint and Coating Stripper Revenue by Country (2018-2023) & (\$ Millions)

Table 38. Americas Solvent Paint and Coating Stripper Revenue Market Share by Country (2018-2023)

Table 39. Americas Solvent Paint and Coating Stripper Sales by Type (2018-2023) & (Kiloton)

Table 40. Americas Solvent Paint and Coating Stripper Sales by Application (2018-2023) & (Kiloton)

Table 41. APAC Solvent Paint and Coating Stripper Sales by Region (2018-2023) &



(Kiloton)

Table 42. APAC Solvent Paint and Coating Stripper Sales Market Share by Region (2018-2023)

Table 43. APAC Solvent Paint and Coating Stripper Revenue by Region (2018-2023) & (\$ Millions)

Table 44. APAC Solvent Paint and Coating Stripper Revenue Market Share by Region (2018-2023)

Table 45. APAC Solvent Paint and Coating Stripper Sales by Type (2018-2023) & (Kiloton)

Table 46. APAC Solvent Paint and Coating Stripper Sales by Application (2018-2023) & (Kiloton)

Table 47. Europe Solvent Paint and Coating Stripper Sales by Country (2018-2023) & (Kiloton)

Table 48. Europe Solvent Paint and Coating Stripper Sales Market Share by Country (2018-2023)

Table 49. Europe Solvent Paint and Coating Stripper Revenue by Country (2018-2023) & (\$ Millions)

Table 50. Europe Solvent Paint and Coating Stripper Revenue Market Share by Country (2018-2023)

Table 51. Europe Solvent Paint and Coating Stripper Sales by Type (2018-2023) & (Kiloton)

Table 52. Europe Solvent Paint and Coating Stripper Sales by Application (2018-2023) & (Kiloton)

Table 53. Middle East & Africa Solvent Paint and Coating Stripper Sales by Country (2018-2023) & (Kiloton)

Table 54. Middle East & Africa Solvent Paint and Coating Stripper Sales Market Share by Country (2018-2023)

Table 55. Middle East & Africa Solvent Paint and Coating Stripper Revenue by Country (2018-2023) & (\$ Millions)

Table 56. Middle East & Africa Solvent Paint and Coating Stripper Revenue Market Share by Country (2018-2023)

Table 57. Middle East & Africa Solvent Paint and Coating Stripper Sales by Type (2018-2023) & (Kiloton)

Table 58. Middle East & Africa Solvent Paint and Coating Stripper Sales by Application (2018-2023) & (Kiloton)

Table 59. Key Market Drivers & Growth Opportunities of Solvent Paint and Coating Stripper

Table 60. Key Market Challenges & Risks of Solvent Paint and Coating Stripper

Table 61. Key Industry Trends of Solvent Paint and Coating Stripper



- Table 62. Solvent Paint and Coating Stripper Raw Material
- Table 63. Key Suppliers of Raw Materials
- Table 64. Solvent Paint and Coating Stripper Distributors List
- Table 65. Solvent Paint and Coating Stripper Customer List
- Table 66. Global Solvent Paint and Coating Stripper Sales Forecast by Region (2024-2029) & (Kiloton)
- Table 67. Global Solvent Paint and Coating Stripper Revenue Forecast by Region (2024-2029) & (\$ millions)
- Table 68. Americas Solvent Paint and Coating Stripper Sales Forecast by Country (2024-2029) & (Kiloton)
- Table 69. Americas Solvent Paint and Coating Stripper Revenue Forecast by Country (2024-2029) & (\$ millions)
- Table 70. APAC Solvent Paint and Coating Stripper Sales Forecast by Region (2024-2029) & (Kiloton)
- Table 71. APAC Solvent Paint and Coating Stripper Revenue Forecast by Region (2024-2029) & (\$ millions)
- Table 72. Europe Solvent Paint and Coating Stripper Sales Forecast by Country (2024-2029) & (Kiloton)
- Table 73. Europe Solvent Paint and Coating Stripper Revenue Forecast by Country (2024-2029) & (\$ millions)
- Table 74. Middle East & Africa Solvent Paint and Coating Stripper Sales Forecast by Country (2024-2029) & (Kiloton)
- Table 75. Middle East & Africa Solvent Paint and Coating Stripper Revenue Forecast by Country (2024-2029) & (\$ millions)
- Table 76. Global Solvent Paint and Coating Stripper Sales Forecast by Type (2024-2029) & (Kiloton)
- Table 77. Global Solvent Paint and Coating Stripper Revenue Forecast by Type (2024-2029) & (\$ Millions)
- Table 78. Global Solvent Paint and Coating Stripper Sales Forecast by Application (2024-2029) & (Kiloton)
- Table 79. Global Solvent Paint and Coating Stripper Revenue Forecast by Application (2024-2029) & (\$ Millions)
- Table 80. 3M Company Basic Information, Solvent Paint and Coating Stripper Manufacturing Base, Sales Area and Its Competitors
- Table 81. 3M Company Solvent Paint and Coating Stripper Product Portfolios and Specifications
- Table 82. 3M Company Solvent Paint and Coating Stripper Sales (Kiloton), Revenue (\$ Million), Price (US\$/Ton) and Gross Margin (2018-2023)
- Table 83. 3M Company Main Business



Table 84. 3M Company Latest Developments

Table 85. Absolute Coatings Basic Information, Solvent Paint and Coating Stripper Manufacturing Base, Sales Area and Its Competitors

Table 86. Absolute Coatings Solvent Paint and Coating Stripper Product Portfolios and Specifications

Table 87. Absolute Coatings Solvent Paint and Coating Stripper Sales (Kiloton),

Revenue (\$ Million), Price (US\$/Ton) and Gross Margin (2018-2023)

Table 88. Absolute Coatings Main Business

Table 89. Absolute Coatings Latest Developments

Table 90. Changsha Guterui Basic Information, Solvent Paint and Coating Stripper

Manufacturing Base, Sales Area and Its Competitors

Table 91. Changsha Guterui Solvent Paint and Coating Stripper Product Portfolios and Specifications

Table 92. Changsha Guterui Solvent Paint and Coating Stripper Sales (Kiloton),

Revenue (\$ Million), Price (US\$/Ton) and Gross Margin (2018-2023)

Table 93. Changsha Guterui Main Business

Table 94. Changsha Guterui Latest Developments

Table 95. Dumond Basic Information, Solvent Paint and Coating Stripper Manufacturing Base, Sales Area and Its Competitors

Table 96. Dumond Solvent Paint and Coating Stripper Product Portfolios and Specifications

Table 97. Dumond Solvent Paint and Coating Stripper Sales (Kiloton), Revenue (\$

Million), Price (US\$/Ton) and Gross Margin (2018-2023)

Table 98. Dumond Main Business

Table 99. Dumond Latest Developments

Table 100. EZ Strip Basic Information, Solvent Paint and Coating Stripper

Manufacturing Base, Sales Area and Its Competitors

Table 101. EZ Strip Solvent Paint and Coating Stripper Product Portfolios and Specifications

Table 102. EZ Strip Solvent Paint and Coating Stripper Sales (Kiloton), Revenue (\$

Million), Price (US\$/Ton) and Gross Margin (2018-2023)

Table 103. EZ Strip Main Business

Table 104. EZ Strip Latest Developments

Table 105. Fiberlock Technologies Basic Information, Solvent Paint and Coating

Stripper Manufacturing Base, Sales Area and Its Competitors

Table 106. Fiberlock Technologies Solvent Paint and Coating Stripper Product

Portfolios and Specifications

Table 107. Fiberlock Technologies Solvent Paint and Coating Stripper Sales (Kiloton),

Revenue (\$ Million), Price (US\$/Ton) and Gross Margin (2018-2023)



Table 108. Fiberlock Technologies Main Business

Table 109. Fiberlock Technologies Latest Developments

Table 110. Henkel Basic Information, Solvent Paint and Coating Stripper Manufacturing

Base, Sales Area and Its Competitors

Table 111. Henkel Solvent Paint and Coating Stripper Product Portfolios and Specifications

Table 112. Henkel Solvent Paint and Coating Stripper Sales (Kiloton), Revenue (\$

Million), Price (US\$/Ton) and Gross Margin (2018-2023)

Table 113. Henkel Main Business

Table 114. Henkel Latest Developments

Table 115. Kimetsan Basic Information, Solvent Paint and Coating Stripper

Manufacturing Base, Sales Area and Its Competitors

Table 116. Kimetsan Solvent Paint and Coating Stripper Product Portfolios and Specifications

Table 117. Kimetsan Solvent Paint and Coating Stripper Sales (Kiloton), Revenue (\$

Million), Price (US\$/Ton) and Gross Margin (2018-2023)

Table 118. Kimetsan Main Business

Table 119. Kimetsan Latest Developments

Table 120. PPG Industries Basic Information, Solvent Paint and Coating Stripper

Manufacturing Base, Sales Area and Its Competitors

Table 121. PPG Industries Solvent Paint and Coating Stripper Product Portfolios and Specifications

Table 122. PPG Industries Solvent Paint and Coating Stripper Sales (Kiloton), Revenue

(\$ Million), Price (US\$/Ton) and Gross Margin (2018-2023)

Table 123. PPG Industries Main Business

Table 124. PPG Industries Latest Developments

Table 125. Rust-Oleum Basic Information, Solvent Paint and Coating Stripper

Manufacturing Base, Sales Area and Its Competitors

Table 126. Rust-Oleum Solvent Paint and Coating Stripper Product Portfolios and Specifications

Table 127. Rust-Oleum Solvent Paint and Coating Stripper Sales (Kiloton), Revenue (\$

Million), Price (US\$/Ton) and Gross Margin (2018-2023)

Table 128. Rust-Oleum Main Business

Table 129. Rust-Oleum Latest Developments

Table 130. United Gilsonite Labs Basic Information, Solvent Paint and Coating Stripper

Manufacturing Base, Sales Area and Its Competitors

Table 131. United Gilsonite Labs Solvent Paint and Coating Stripper Product Portfolios and Specifications

Table 132. United Gilsonite Labs Solvent Paint and Coating Stripper Sales (Kiloton),



Revenue (\$ Million), Price (US\$/Ton) and Gross Margin (2018-2023)

Table 133. United Gilsonite Labs Main Business

Table 134. United Gilsonite Labs Latest Developments



List Of Figures

LIST OF FIGURES

- Figure 1. Picture of Solvent Paint and Coating Stripper
- Figure 2. Solvent Paint and Coating Stripper Report Years Considered
- Figure 3. Research Objectives
- Figure 4. Research Methodology
- Figure 5. Research Process and Data Source
- Figure 6. Global Solvent Paint and Coating Stripper Sales Growth Rate 2018-2029 (Kiloton)
- Figure 7. Global Solvent Paint and Coating Stripper Revenue Growth Rate 2018-2029 (\$ Millions)
- Figure 8. Solvent Paint and Coating Stripper Sales by Region (2018, 2022 & 2029) & (\$ Millions)
- Figure 9. Product Picture of N-methylpyrrolidone
- Figure 10. Product Picture of Orange Oil
- Figure 11. Product Picture of Esters
- Figure 12. Product Picture of Others
- Figure 13. Global Solvent Paint and Coating Stripper Sales Market Share by Type in 2022
- Figure 14. Global Solvent Paint and Coating Stripper Revenue Market Share by Type (2018-2023)
- Figure 15. Solvent Paint and Coating Stripper Consumed in Building Renovation
- Figure 16. Global Solvent Paint and Coating Stripper Market: Building Renovation (2018-2023) & (Kiloton)
- Figure 17. Solvent Paint and Coating Stripper Consumed in Vehicle Maintenance
- Figure 18. Global Solvent Paint and Coating Stripper Market: Vehicle Maintenance (2018-2023) & (Kiloton)
- Figure 19. Solvent Paint and Coating Stripper Consumed in Industrial Repair
- Figure 20. Global Solvent Paint and Coating Stripper Market: Industrial Repair (2018-2023) & (Kiloton)
- Figure 21. Solvent Paint and Coating Stripper Consumed in Furniture Refinishing
- Figure 22. Global Solvent Paint and Coating Stripper Market: Furniture Refinishing (2018-2023) & (Kiloton)
- Figure 23. Solvent Paint and Coating Stripper Consumed in Other
- Figure 24. Global Solvent Paint and Coating Stripper Market: Other (2018-2023) & (Kiloton)
- Figure 25. Global Solvent Paint and Coating Stripper Sales Market Share by Application



(2022)

- Figure 26. Global Solvent Paint and Coating Stripper Revenue Market Share by Application in 2022
- Figure 27. Solvent Paint and Coating Stripper Sales Market by Company in 2022 (Kiloton)
- Figure 28. Global Solvent Paint and Coating Stripper Sales Market Share by Company in 2022
- Figure 29. Solvent Paint and Coating Stripper Revenue Market by Company in 2022 (\$ Million)
- Figure 30. Global Solvent Paint and Coating Stripper Revenue Market Share by Company in 2022
- Figure 31. Global Solvent Paint and Coating Stripper Sales Market Share by Geographic Region (2018-2023)
- Figure 32. Global Solvent Paint and Coating Stripper Revenue Market Share by Geographic Region in 2022
- Figure 33. Americas Solvent Paint and Coating Stripper Sales 2018-2023 (Kiloton)
- Figure 34. Americas Solvent Paint and Coating Stripper Revenue 2018-2023 (\$ Millions)
- Figure 35. APAC Solvent Paint and Coating Stripper Sales 2018-2023 (Kiloton)
- Figure 36. APAC Solvent Paint and Coating Stripper Revenue 2018-2023 (\$ Millions)
- Figure 37. Europe Solvent Paint and Coating Stripper Sales 2018-2023 (Kiloton)
- Figure 38. Europe Solvent Paint and Coating Stripper Revenue 2018-2023 (\$ Millions)
- Figure 39. Middle East & Africa Solvent Paint and Coating Stripper Sales 2018-2023 (Kiloton)
- Figure 40. Middle East & Africa Solvent Paint and Coating Stripper Revenue 2018-2023 (\$ Millions)
- Figure 41. Americas Solvent Paint and Coating Stripper Sales Market Share by Country in 2022
- Figure 42. Americas Solvent Paint and Coating Stripper Revenue Market Share by Country in 2022
- Figure 43. Americas Solvent Paint and Coating Stripper Sales Market Share by Type (2018-2023)
- Figure 44. Americas Solvent Paint and Coating Stripper Sales Market Share by Application (2018-2023)
- Figure 45. United States Solvent Paint and Coating Stripper Revenue Growth 2018-2023 (\$ Millions)
- Figure 46. Canada Solvent Paint and Coating Stripper Revenue Growth 2018-2023 (\$ Millions)
- Figure 47. Mexico Solvent Paint and Coating Stripper Revenue Growth 2018-2023 (\$



Millions)

Figure 48. Brazil Solvent Paint and Coating Stripper Revenue Growth 2018-2023 (\$ Millions)

Figure 49. APAC Solvent Paint and Coating Stripper Sales Market Share by Region in 2022

Figure 50. APAC Solvent Paint and Coating Stripper Revenue Market Share by Regions in 2022

Figure 51. APAC Solvent Paint and Coating Stripper Sales Market Share by Type (2018-2023)

Figure 52. APAC Solvent Paint and Coating Stripper Sales Market Share by Application (2018-2023)

Figure 53. China Solvent Paint and Coating Stripper Revenue Growth 2018-2023 (\$ Millions)

Figure 54. Japan Solvent Paint and Coating Stripper Revenue Growth 2018-2023 (\$ Millions)

Figure 55. South Korea Solvent Paint and Coating Stripper Revenue Growth 2018-2023 (\$ Millions)

Figure 56. Southeast Asia Solvent Paint and Coating Stripper Revenue Growth 2018-2023 (\$ Millions)

Figure 57. India Solvent Paint and Coating Stripper Revenue Growth 2018-2023 (\$ Millions)

Figure 58. Australia Solvent Paint and Coating Stripper Revenue Growth 2018-2023 (\$ Millions)

Figure 59. China Taiwan Solvent Paint and Coating Stripper Revenue Growth 2018-2023 (\$ Millions)

Figure 60. Europe Solvent Paint and Coating Stripper Sales Market Share by Country in 2022

Figure 61. Europe Solvent Paint and Coating Stripper Revenue Market Share by Country in 2022

Figure 62. Europe Solvent Paint and Coating Stripper Sales Market Share by Type (2018-2023)

Figure 63. Europe Solvent Paint and Coating Stripper Sales Market Share by Application (2018-2023)

Figure 64. Germany Solvent Paint and Coating Stripper Revenue Growth 2018-2023 (\$ Millions)

Figure 65. France Solvent Paint and Coating Stripper Revenue Growth 2018-2023 (\$ Millions)

Figure 66. UK Solvent Paint and Coating Stripper Revenue Growth 2018-2023 (\$ Millions)



- Figure 67. Italy Solvent Paint and Coating Stripper Revenue Growth 2018-2023 (\$ Millions)
- Figure 68. Russia Solvent Paint and Coating Stripper Revenue Growth 2018-2023 (\$ Millions)
- Figure 69. Middle East & Africa Solvent Paint and Coating Stripper Sales Market Share by Country in 2022
- Figure 70. Middle East & Africa Solvent Paint and Coating Stripper Revenue Market Share by Country in 2022
- Figure 71. Middle East & Africa Solvent Paint and Coating Stripper Sales Market Share by Type (2018-2023)
- Figure 72. Middle East & Africa Solvent Paint and Coating Stripper Sales Market Share by Application (2018-2023)
- Figure 73. Egypt Solvent Paint and Coating Stripper Revenue Growth 2018-2023 (\$ Millions)
- Figure 74. South Africa Solvent Paint and Coating Stripper Revenue Growth 2018-2023 (\$ Millions)
- Figure 75. Israel Solvent Paint and Coating Stripper Revenue Growth 2018-2023 (\$ Millions)
- Figure 76. Turkey Solvent Paint and Coating Stripper Revenue Growth 2018-2023 (\$ Millions)
- Figure 77. GCC Country Solvent Paint and Coating Stripper Revenue Growth 2018-2023 (\$ Millions)
- Figure 78. Manufacturing Cost Structure Analysis of Solvent Paint and Coating Stripper in 2022
- Figure 79. Manufacturing Process Analysis of Solvent Paint and Coating Stripper
- Figure 80. Industry Chain Structure of Solvent Paint and Coating Stripper
- Figure 81. Channels of Distribution
- Figure 82. Global Solvent Paint and Coating Stripper Sales Market Forecast by Region (2024-2029)
- Figure 83. Global Solvent Paint and Coating Stripper Revenue Market Share Forecast by Region (2024-2029)
- Figure 84. Global Solvent Paint and Coating Stripper Sales Market Share Forecast by Type (2024-2029)
- Figure 85. Global Solvent Paint and Coating Stripper Revenue Market Share Forecast by Type (2024-2029)
- Figure 86. Global Solvent Paint and Coating Stripper Sales Market Share Forecast by Application (2024-2029)
- Figure 87. Global Solvent Paint and Coating Stripper Revenue Market Share Forecast by Application (2024-2029)



I would like to order

Product name: Global Solvent Paint and Coating Stripper Market Growth 2023-2029

Product link: https://marketpublishers.com/r/GBCE94F571C3EN.html

Price: US\$ 3,660.00 (Single User License / Electronic Delivery)

If you want to order Corporate License or Hard Copy, please, contact our Customer

Service:

info@marketpublishers.com

Payment

To pay by Credit Card (Visa, MasterCard, American Express, PayPal), please, click button on product page https://marketpublishers.com/r/GBCE94F571C3EN.html

To pay by Wire Transfer, please, fill in your contact details in the form below:

First name:	
Last name:	
Email:	
Company:	
Address:	
City:	
Zip code:	
Country:	
Tel:	
Fax:	
Your message:	
	**All fields are required
	Custumer signature

Please, note that by ordering from marketpublishers.com you are agreeing to our Terms & Conditions at https://marketpublishers.com/docs/terms.html

To place an order via fax simply print this form, fill in the information below and fax the completed form to +44 20 7900 3970