

Global Softball Cleats Market Growth 2024-2030

https://marketpublishers.com/r/GBBD453484CEN.html

Date: February 2024

Pages: 109

Price: US\$ 3,660.00 (Single User License)

ID: GBBD453484CEN

Abstracts

The report requires updating with new data and is sent in 48 hours after order is placed.

According to our LPI (LP Information) latest study, the global Softball Cleats market size was valued at US\$ million in 2023. With growing demand in downstream market, the Softball Cleats is forecast to a readjusted size of US\$ million by 2030 with a CAGR of % during review period.

The research report highlights the growth potential of the global Softball Cleats market. Softball Cleats are expected to show stable growth in the future market. However, product differentiation, reducing costs, and supply chain optimization remain crucial for the widespread adoption of Softball Cleats. Market players need to invest in research and development, forge strategic partnerships, and align their offerings with evolving consumer preferences to capitalize on the immense opportunities presented by the Softball Cleats market.

Cleats or studs are protrusions on the sole of a shoe, or on an external attachment to a shoe, that provide additional traction on a soft or slippery surface. They can be conical or blade-like in shape, and made of plastic, rubber or metal. The type worn depends on the environment of play, whether it be grass, ice, artificial turf, or other grounds.

Key Features:

The report on Softball Cleats market reflects various aspects and provide valuable insights into the industry.

Market Size and Growth: The research report provide an overview of the current size and growth of the Softball Cleats market. It may include historical data, market segmentation by Type (e.g., Soft Ground, Hard Groud), and regional breakdowns.



Market Drivers and Challenges: The report can identify and analyse the factors driving the growth of the Softball Cleats market, such as government regulations, environmental concerns, technological advancements, and changing consumer preferences. It can also highlight the challenges faced by the industry, including infrastructure limitations, range anxiety, and high upfront costs.

Competitive Landscape: The research report provides analysis of the competitive landscape within the Softball Cleats market. It includes profiles of key players, their market share, strategies, and product offerings. The report can also highlight emerging players and their potential impact on the market.

Technological Developments: The research report can delve into the latest technological developments in the Softball Cleats industry. This include advancements in Softball Cleats technology, Softball Cleats new entrants, Softball Cleats new investment, and other innovations that are shaping the future of Softball Cleats.

Downstream Procumbent Preference: The report can shed light on customer procumbent behaviour and adoption trends in the Softball Cleats market. It includes factors influencing customer 'purchasing decisions, preferences for Softball Cleats product.

Government Policies and Incentives: The research report analyse the impact of government policies and incentives on the Softball Cleats market. This may include an assessment of regulatory frameworks, subsidies, tax incentives, and other measures aimed at promoting Softball Cleats market. The report also evaluates the effectiveness of these policies in driving market growth.

Environmental Impact and Sustainability: The research report assess the environmental impact and sustainability aspects of the Softball Cleats market.

Market Forecasts and Future Outlook: Based on the analysis conducted, the research report provide market forecasts and outlook for the Softball Cleats industry. This includes projections of market size, growth rates, regional trends, and predictions on technological advancements and policy developments.

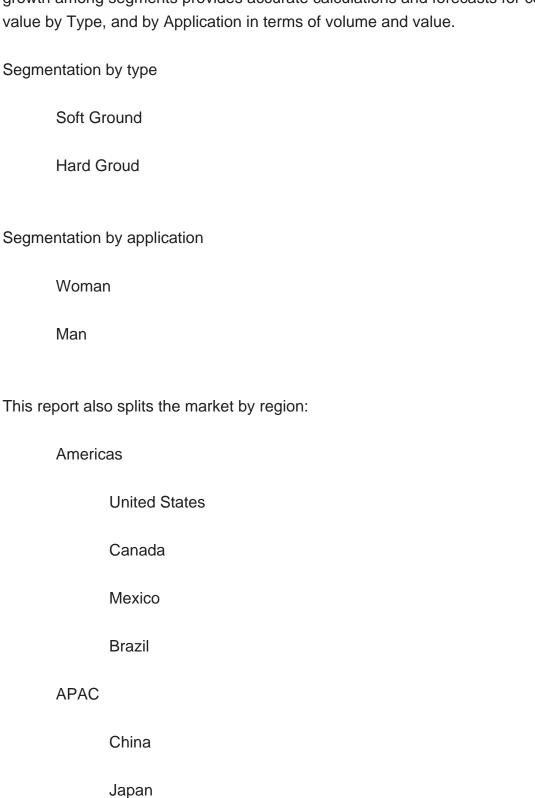
Recommendations and Opportunities: The report conclude with recommendations for industry stakeholders, policymakers, and investors. It highlights potential opportunities for market players to capitalize on emerging trends, overcome challenges, and



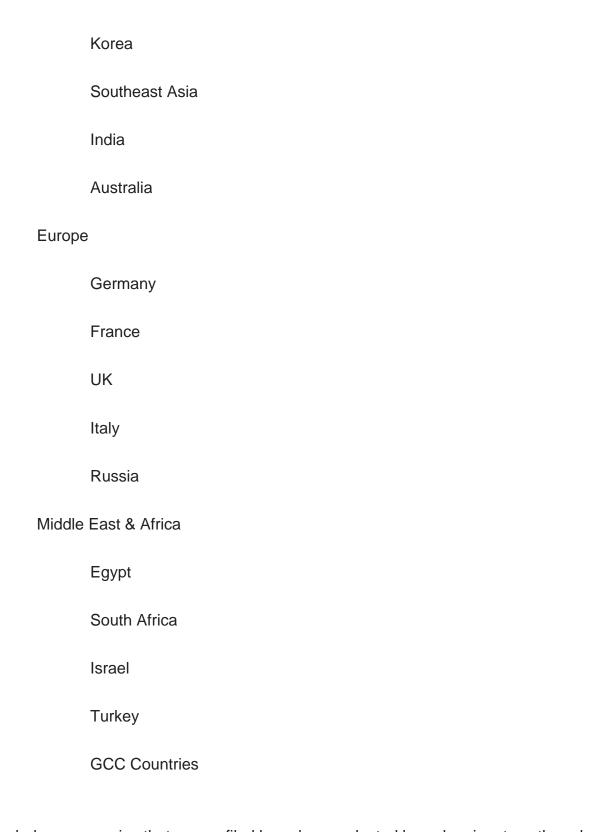
contribute to the growth and development of the Softball Cleats market.

Market Segmentation:

Softball Cleats market is split by Type and by Application. For the period 2019-2030, the growth among segments provides accurate calculations and forecasts for consumption value by Type, and by Application in terms of volume and value.



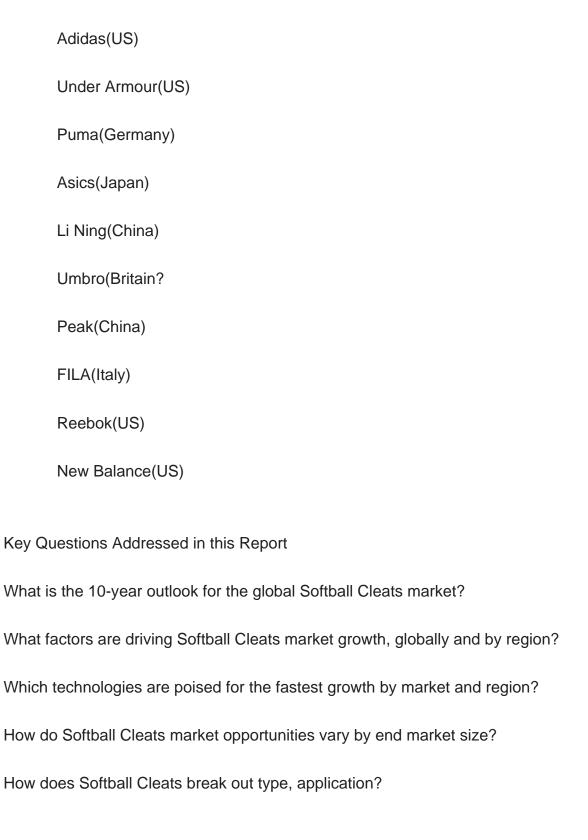




The below companies that are profiled have been selected based on inputs gathered from primary experts and analyzing the company's coverage, product portfolio, its market penetration.

Nike(US)







Contents

1 SCOPE OF THE REPORT

- 1.1 Market Introduction
- 1.2 Years Considered
- 1.3 Research Objectives
- 1.4 Market Research Methodology
- 1.5 Research Process and Data Source
- 1.6 Economic Indicators
- 1.7 Currency Considered
- 1.8 Market Estimation Caveats

2 EXECUTIVE SUMMARY

- 2.1 World Market Overview
 - 2.1.1 Global Softball Cleats Annual Sales 2019-2030
- 2.1.2 World Current & Future Analysis for Softball Cleats by Geographic Region, 2019, 2023 & 2030
- 2.1.3 World Current & Future Analysis for Softball Cleats by Country/Region, 2019, 2023 & 2030
- 2.2 Softball Cleats Segment by Type
 - 2.2.1 Soft Ground
 - 2.2.2 Hard Groud
- 2.3 Softball Cleats Sales by Type
 - 2.3.1 Global Softball Cleats Sales Market Share by Type (2019-2024)
 - 2.3.2 Global Softball Cleats Revenue and Market Share by Type (2019-2024)
 - 2.3.3 Global Softball Cleats Sale Price by Type (2019-2024)
- 2.4 Softball Cleats Segment by Application
 - 2.4.1 Woman
 - 2.4.2 Man
- 2.5 Softball Cleats Sales by Application
 - 2.5.1 Global Softball Cleats Sale Market Share by Application (2019-2024)
 - 2.5.2 Global Softball Cleats Revenue and Market Share by Application (2019-2024)
 - 2.5.3 Global Softball Cleats Sale Price by Application (2019-2024)

3 GLOBAL SOFTBALL CLEATS BY COMPANY

3.1 Global Softball Cleats Breakdown Data by Company



- 3.1.1 Global Softball Cleats Annual Sales by Company (2019-2024)
- 3.1.2 Global Softball Cleats Sales Market Share by Company (2019-2024)
- 3.2 Global Softball Cleats Annual Revenue by Company (2019-2024)
 - 3.2.1 Global Softball Cleats Revenue by Company (2019-2024)
 - 3.2.2 Global Softball Cleats Revenue Market Share by Company (2019-2024)
- 3.3 Global Softball Cleats Sale Price by Company
- 3.4 Key Manufacturers Softball Cleats Producing Area Distribution, Sales Area, Product Type
 - 3.4.1 Key Manufacturers Softball Cleats Product Location Distribution
 - 3.4.2 Players Softball Cleats Products Offered
- 3.5 Market Concentration Rate Analysis
 - 3.5.1 Competition Landscape Analysis
 - 3.5.2 Concentration Ratio (CR3, CR5 and CR10) & (2019-2024)
- 3.6 New Products and Potential Entrants
- 3.7 Mergers & Acquisitions, Expansion

4 WORLD HISTORIC REVIEW FOR SOFTBALL CLEATS BY GEOGRAPHIC REGION

- 4.1 World Historic Softball Cleats Market Size by Geographic Region (2019-2024)
- 4.1.1 Global Softball Cleats Annual Sales by Geographic Region (2019-2024)
- 4.1.2 Global Softball Cleats Annual Revenue by Geographic Region (2019-2024)
- 4.2 World Historic Softball Cleats Market Size by Country/Region (2019-2024)
- 4.2.1 Global Softball Cleats Annual Sales by Country/Region (2019-2024)
- 4.2.2 Global Softball Cleats Annual Revenue by Country/Region (2019-2024)
- 4.3 Americas Softball Cleats Sales Growth
- 4.4 APAC Softball Cleats Sales Growth
- 4.5 Europe Softball Cleats Sales Growth
- 4.6 Middle East & Africa Softball Cleats Sales Growth

5 AMERICAS

- 5.1 Americas Softball Cleats Sales by Country
- 5.1.1 Americas Softball Cleats Sales by Country (2019-2024)
- 5.1.2 Americas Softball Cleats Revenue by Country (2019-2024)
- 5.2 Americas Softball Cleats Sales by Type
- 5.3 Americas Softball Cleats Sales by Application
- 5.4 United States
- 5.5 Canada



- 5.6 Mexico
- 5.7 Brazil

6 APAC

- 6.1 APAC Softball Cleats Sales by Region
 - 6.1.1 APAC Softball Cleats Sales by Region (2019-2024)
 - 6.1.2 APAC Softball Cleats Revenue by Region (2019-2024)
- 6.2 APAC Softball Cleats Sales by Type
- 6.3 APAC Softball Cleats Sales by Application
- 6.4 China
- 6.5 Japan
- 6.6 South Korea
- 6.7 Southeast Asia
- 6.8 India
- 6.9 Australia
- 6.10 China Taiwan

7 EUROPE

- 7.1 Europe Softball Cleats by Country
 - 7.1.1 Europe Softball Cleats Sales by Country (2019-2024)
 - 7.1.2 Europe Softball Cleats Revenue by Country (2019-2024)
- 7.2 Europe Softball Cleats Sales by Type
- 7.3 Europe Softball Cleats Sales by Application
- 7.4 Germany
- 7.5 France
- 7.6 UK
- 7.7 Italy
- 7.8 Russia

8 MIDDLE EAST & AFRICA

- 8.1 Middle East & Africa Softball Cleats by Country
 - 8.1.1 Middle East & Africa Softball Cleats Sales by Country (2019-2024)
 - 8.1.2 Middle East & Africa Softball Cleats Revenue by Country (2019-2024)
- 8.2 Middle East & Africa Softball Cleats Sales by Type
- 8.3 Middle East & Africa Softball Cleats Sales by Application
- 8.4 Egypt



- 8.5 South Africa
- 8.6 Israel
- 8.7 Turkey
- 8.8 GCC Countries

9 MARKET DRIVERS, CHALLENGES AND TRENDS

- 9.1 Market Drivers & Growth Opportunities
- 9.2 Market Challenges & Risks
- 9.3 Industry Trends

10 MANUFACTURING COST STRUCTURE ANALYSIS

- 10.1 Raw Material and Suppliers
- 10.2 Manufacturing Cost Structure Analysis of Softball Cleats
- 10.3 Manufacturing Process Analysis of Softball Cleats
- 10.4 Industry Chain Structure of Softball Cleats

11 MARKETING, DISTRIBUTORS AND CUSTOMER

- 11.1 Sales Channel
 - 11.1.1 Direct Channels
 - 11.1.2 Indirect Channels
- 11.2 Softball Cleats Distributors
- 11.3 Softball Cleats Customer

12 WORLD FORECAST REVIEW FOR SOFTBALL CLEATS BY GEOGRAPHIC REGION

- 12.1 Global Softball Cleats Market Size Forecast by Region
 - 12.1.1 Global Softball Cleats Forecast by Region (2025-2030)
 - 12.1.2 Global Softball Cleats Annual Revenue Forecast by Region (2025-2030)
- 12.2 Americas Forecast by Country
- 12.3 APAC Forecast by Region
- 12.4 Europe Forecast by Country
- 12.5 Middle East & Africa Forecast by Country
- 12.6 Global Softball Cleats Forecast by Type
- 12.7 Global Softball Cleats Forecast by Application



13 KEY PLAYERS ANALYSIS

- 13.1 Nike(US)
 - 13.1.1 Nike(US) Company Information
 - 13.1.2 Nike(US) Softball Cleats Product Portfolios and Specifications
 - 13.1.3 Nike(US) Softball Cleats Sales, Revenue, Price and Gross Margin (2019-2024)
 - 13.1.4 Nike(US) Main Business Overview
 - 13.1.5 Nike(US) Latest Developments
- 13.2 Adidas(US)
 - 13.2.1 Adidas(US) Company Information
 - 13.2.2 Adidas(US) Softball Cleats Product Portfolios and Specifications
- 13.2.3 Adidas(US) Softball Cleats Sales, Revenue, Price and Gross Margin (2019-2024)
 - 13.2.4 Adidas(US) Main Business Overview
 - 13.2.5 Adidas(US) Latest Developments
- 13.3 Under Armour(US)
 - 13.3.1 Under Armour(US) Company Information
 - 13.3.2 Under Armour(US) Softball Cleats Product Portfolios and Specifications
- 13.3.3 Under Armour(US) Softball Cleats Sales, Revenue, Price and Gross Margin (2019-2024)
 - 13.3.4 Under Armour(US) Main Business Overview
 - 13.3.5 Under Armour(US) Latest Developments
- 13.4 Puma(Germany)
 - 13.4.1 Puma(Germany) Company Information
 - 13.4.2 Puma(Germany) Softball Cleats Product Portfolios and Specifications
- 13.4.3 Puma(Germany) Softball Cleats Sales, Revenue, Price and Gross Margin (2019-2024)
 - 13.4.4 Puma(Germany) Main Business Overview
 - 13.4.5 Puma(Germany) Latest Developments
- 13.5 Asics(Japan)
 - 13.5.1 Asics(Japan) Company Information
 - 13.5.2 Asics(Japan) Softball Cleats Product Portfolios and Specifications
- 13.5.3 Asics(Japan) Softball Cleats Sales, Revenue, Price and Gross Margin (2019-2024)
 - 13.5.4 Asics(Japan) Main Business Overview
 - 13.5.5 Asics(Japan) Latest Developments
- 13.6 Li Ning(China)
- 13.6.1 Li Ning(China) Company Information
- 13.6.2 Li Ning(China) Softball Cleats Product Portfolios and Specifications



- 13.6.3 Li Ning(China) Softball Cleats Sales, Revenue, Price and Gross Margin (2019-2024)
 - 13.6.4 Li Ning(China) Main Business Overview
 - 13.6.5 Li Ning(China) Latest Developments
- 13.7 Umbro(Britain?
 - 13.7.1 Umbro(Britain? Company Information
 - 13.7.2 Umbro(Britain? Softball Cleats Product Portfolios and Specifications
- 13.7.3 Umbro(Britain? Softball Cleats Sales, Revenue, Price and Gross Margin (2019-2024)
 - 13.7.4 Umbro(Britain? Main Business Overview
 - 13.7.5 Umbro(Britain? Latest Developments
- 13.8 Peak(China)
 - 13.8.1 Peak(China) Company Information
 - 13.8.2 Peak(China) Softball Cleats Product Portfolios and Specifications
- 13.8.3 Peak(China) Softball Cleats Sales, Revenue, Price and Gross Margin (2019-2024)
 - 13.8.4 Peak(China) Main Business Overview
 - 13.8.5 Peak(China) Latest Developments
- 13.9 FILA(Italy)
 - 13.9.1 FILA(Italy) Company Information
 - 13.9.2 FILA(Italy) Softball Cleats Product Portfolios and Specifications
- 13.9.3 FILA(Italy) Softball Cleats Sales, Revenue, Price and Gross Margin (2019-2024)
 - 13.9.4 FILA(Italy) Main Business Overview
 - 13.9.5 FILA(Italy) Latest Developments
- 13.10 Reebok(US)
 - 13.10.1 Reebok(US) Company Information
 - 13.10.2 Reebok(US) Softball Cleats Product Portfolios and Specifications
- 13.10.3 Reebok(US) Softball Cleats Sales, Revenue, Price and Gross Margin (2019-2024)
 - 13.10.4 Reebok(US) Main Business Overview
 - 13.10.5 Reebok(US) Latest Developments
- 13.11 New Balance(US)
- 13.11.1 New Balance(US) Company Information
- 13.11.2 New Balance(US) Softball Cleats Product Portfolios and Specifications
- 13.11.3 New Balance(US) Softball Cleats Sales, Revenue, Price and Gross Margin (2019-2024)
 - 13.11.4 New Balance(US) Main Business Overview
 - 13.11.5 New Balance(US) Latest Developments



14 RESEARCH FINDINGS AND CONCLUSION



List Of Tables

LIST OF TABLES

- Table 1. Softball Cleats Annual Sales CAGR by Geographic Region (2019, 2023 &
- 2030) & (\$ millions)
- Table 2. Softball Cleats Annual Sales CAGR by Country/Region (2019, 2023 & 2030) & (\$ millions)
- Table 3. Major Players of Soft Ground
- Table 4. Major Players of Hard Groud
- Table 5. Global Softball Cleats Sales by Type (2019-2024) & (K Pairs)
- Table 6. Global Softball Cleats Sales Market Share by Type (2019-2024)
- Table 7. Global Softball Cleats Revenue by Type (2019-2024) & (\$ million)
- Table 8. Global Softball Cleats Revenue Market Share by Type (2019-2024)
- Table 9. Global Softball Cleats Sale Price by Type (2019-2024) & (USD/Pairs)
- Table 10. Global Softball Cleats Sales by Application (2019-2024) & (K Pairs)
- Table 11. Global Softball Cleats Sales Market Share by Application (2019-2024)
- Table 12. Global Softball Cleats Revenue by Application (2019-2024)
- Table 13. Global Softball Cleats Revenue Market Share by Application (2019-2024)
- Table 14. Global Softball Cleats Sale Price by Application (2019-2024) & (USD/Pairs)
- Table 15. Global Softball Cleats Sales by Company (2019-2024) & (K Pairs)
- Table 16. Global Softball Cleats Sales Market Share by Company (2019-2024)
- Table 17. Global Softball Cleats Revenue by Company (2019-2024) (\$ Millions)
- Table 18. Global Softball Cleats Revenue Market Share by Company (2019-2024)
- Table 19. Global Softball Cleats Sale Price by Company (2019-2024) & (USD/Pairs)
- Table 20. Key Manufacturers Softball Cleats Producing Area Distribution and Sales Area
- Table 21. Players Softball Cleats Products Offered
- Table 22. Softball Cleats Concentration Ratio (CR3, CR5 and CR10) & (2019-2024)
- Table 23. New Products and Potential Entrants
- Table 24. Mergers & Acquisitions, Expansion
- Table 25. Global Softball Cleats Sales by Geographic Region (2019-2024) & (K Pairs)
- Table 26. Global Softball Cleats Sales Market Share Geographic Region (2019-2024)
- Table 27. Global Softball Cleats Revenue by Geographic Region (2019-2024) & (\$ millions)
- Table 28. Global Softball Cleats Revenue Market Share by Geographic Region (2019-2024)
- Table 29. Global Softball Cleats Sales by Country/Region (2019-2024) & (K Pairs)
- Table 30. Global Softball Cleats Sales Market Share by Country/Region (2019-2024)



- Table 31. Global Softball Cleats Revenue by Country/Region (2019-2024) & (\$ millions)
- Table 32. Global Softball Cleats Revenue Market Share by Country/Region (2019-2024)
- Table 33. Americas Softball Cleats Sales by Country (2019-2024) & (K Pairs)
- Table 34. Americas Softball Cleats Sales Market Share by Country (2019-2024)
- Table 35. Americas Softball Cleats Revenue by Country (2019-2024) & (\$ Millions)
- Table 36. Americas Softball Cleats Revenue Market Share by Country (2019-2024)
- Table 37. Americas Softball Cleats Sales by Type (2019-2024) & (K Pairs)
- Table 38. Americas Softball Cleats Sales by Application (2019-2024) & (K Pairs)
- Table 39. APAC Softball Cleats Sales by Region (2019-2024) & (K Pairs)
- Table 40. APAC Softball Cleats Sales Market Share by Region (2019-2024)
- Table 41. APAC Softball Cleats Revenue by Region (2019-2024) & (\$ Millions)
- Table 42. APAC Softball Cleats Revenue Market Share by Region (2019-2024)
- Table 43. APAC Softball Cleats Sales by Type (2019-2024) & (K Pairs)
- Table 44. APAC Softball Cleats Sales by Application (2019-2024) & (K Pairs)
- Table 45. Europe Softball Cleats Sales by Country (2019-2024) & (K Pairs)
- Table 46. Europe Softball Cleats Sales Market Share by Country (2019-2024)
- Table 47. Europe Softball Cleats Revenue by Country (2019-2024) & (\$ Millions)
- Table 48. Europe Softball Cleats Revenue Market Share by Country (2019-2024)
- Table 49. Europe Softball Cleats Sales by Type (2019-2024) & (K Pairs)
- Table 50. Europe Softball Cleats Sales by Application (2019-2024) & (K Pairs)
- Table 51. Middle East & Africa Softball Cleats Sales by Country (2019-2024) & (K Pairs)
- Table 52. Middle East & Africa Softball Cleats Sales Market Share by Country (2019-2024)
- Table 53. Middle East & Africa Softball Cleats Revenue by Country (2019-2024) & (\$ Millions)
- Table 54. Middle East & Africa Softball Cleats Revenue Market Share by Country (2019-2024)
- Table 55. Middle East & Africa Softball Cleats Sales by Type (2019-2024) & (K Pairs)
- Table 56. Middle East & Africa Softball Cleats Sales by Application (2019-2024) & (K Pairs)
- Table 57. Key Market Drivers & Growth Opportunities of Softball Cleats
- Table 58. Key Market Challenges & Risks of Softball Cleats
- Table 59. Key Industry Trends of Softball Cleats
- Table 60. Softball Cleats Raw Material
- Table 61. Key Suppliers of Raw Materials
- Table 62. Softball Cleats Distributors List
- Table 63. Softball Cleats Customer List
- Table 64. Global Softball Cleats Sales Forecast by Region (2025-2030) & (K Pairs)
- Table 65. Global Softball Cleats Revenue Forecast by Region (2025-2030) & (\$



millions)

- Table 66. Americas Softball Cleats Sales Forecast by Country (2025-2030) & (K Pairs)
- Table 67. Americas Softball Cleats Revenue Forecast by Country (2025-2030) & (\$ millions)
- Table 68. APAC Softball Cleats Sales Forecast by Region (2025-2030) & (K Pairs)
- Table 69. APAC Softball Cleats Revenue Forecast by Region (2025-2030) & (\$ millions)
- Table 70. Europe Softball Cleats Sales Forecast by Country (2025-2030) & (K Pairs)
- Table 71. Europe Softball Cleats Revenue Forecast by Country (2025-2030) & (\$ millions)
- Table 72. Middle East & Africa Softball Cleats Sales Forecast by Country (2025-2030) & (K Pairs)
- Table 73. Middle East & Africa Softball Cleats Revenue Forecast by Country (2025-2030) & (\$ millions)
- Table 74. Global Softball Cleats Sales Forecast by Type (2025-2030) & (K Pairs)
- Table 75. Global Softball Cleats Revenue Forecast by Type (2025-2030) & (\$ Millions)
- Table 76. Global Softball Cleats Sales Forecast by Application (2025-2030) & (K Pairs)
- Table 77. Global Softball Cleats Revenue Forecast by Application (2025-2030) & (\$ Millions)
- Table 78. Nike(US) Basic Information, Softball Cleats Manufacturing Base, Sales Area and Its Competitors
- Table 79. Nike(US) Softball Cleats Product Portfolios and Specifications
- Table 80. Nike(US) Softball Cleats Sales (K Pairs), Revenue (\$ Million), Price (USD/Pairs) and Gross Margin (2019-2024)
- Table 81. Nike(US) Main Business
- Table 82. Nike(US) Latest Developments
- Table 83. Adidas(US) Basic Information, Softball Cleats Manufacturing Base, Sales Area and Its Competitors
- Table 84. Adidas(US) Softball Cleats Product Portfolios and Specifications
- Table 85. Adidas(US) Softball Cleats Sales (K Pairs), Revenue (\$ Million), Price (USD/Pairs) and Gross Margin (2019-2024)
- Table 86. Adidas(US) Main Business
- Table 87. Adidas(US) Latest Developments
- Table 88. Under Armour(US) Basic Information, Softball Cleats Manufacturing Base, Sales Area and Its Competitors
- Table 89. Under Armour(US) Softball Cleats Product Portfolios and Specifications
- Table 90. Under Armour(US) Softball Cleats Sales (K Pairs), Revenue (\$ Million), Price (USD/Pairs) and Gross Margin (2019-2024)
- Table 91. Under Armour(US) Main Business
- Table 92. Under Armour(US) Latest Developments



Table 93. Puma(Germany) Basic Information, Softball Cleats Manufacturing Base, Sales Area and Its Competitors

Table 94. Puma(Germany) Softball Cleats Product Portfolios and Specifications

Table 95. Puma(Germany) Softball Cleats Sales (K Pairs), Revenue (\$ Million), Price (USD/Pairs) and Gross Margin (2019-2024)

Table 96. Puma(Germany) Main Business

Table 97. Puma(Germany) Latest Developments

Table 98. Asics(Japan) Basic Information, Softball Cleats Manufacturing Base, Sales Area and Its Competitors

Table 99. Asics(Japan) Softball Cleats Product Portfolios and Specifications

Table 100. Asics(Japan) Softball Cleats Sales (K Pairs), Revenue (\$ Million), Price (USD/Pairs) and Gross Margin (2019-2024)

Table 101. Asics(Japan) Main Business

Table 102. Asics(Japan) Latest Developments

Table 103. Li Ning(China) Basic Information, Softball Cleats Manufacturing Base, Sales Area and Its Competitors

Table 104. Li Ning(China) Softball Cleats Product Portfolios and Specifications

Table 105. Li Ning(China) Softball Cleats Sales (K Pairs), Revenue (\$ Million), Price (USD/Pairs) and Gross Margin (2019-2024)

Table 106. Li Ning(China) Main Business

Table 107. Li Ning(China) Latest Developments

Table 108. Umbro(Britain? Basic Information, Softball Cleats Manufacturing Base, Sales Area and Its Competitors

Table 109. Umbro(Britain? Softball Cleats Product Portfolios and Specifications

Table 110. Umbro(Britain? Softball Cleats Sales (K Pairs), Revenue (\$ Million), Price (USD/Pairs) and Gross Margin (2019-2024)

Table 111. Umbro(Britain? Main Business

Table 112. Umbro(Britain? Latest Developments

Table 113. Peak(China) Basic Information, Softball Cleats Manufacturing Base, Sales Area and Its Competitors

Table 114. Peak(China) Softball Cleats Product Portfolios and Specifications

Table 115. Peak(China) Softball Cleats Sales (K Pairs), Revenue (\$ Million), Price (USD/Pairs) and Gross Margin (2019-2024)

Table 116. Peak(China) Main Business

Table 117. Peak(China) Latest Developments

Table 118. FILA(Italy) Basic Information, Softball Cleats Manufacturing Base, Sales Area and Its Competitors

Table 119. FILA(Italy) Softball Cleats Product Portfolios and Specifications

Table 120. FILA(Italy) Softball Cleats Sales (K Pairs), Revenue (\$ Million), Price



(USD/Pairs) and Gross Margin (2019-2024)

Table 121. FILA(Italy) Main Business

Table 122. FILA(Italy) Latest Developments

Table 123. Reebok(US) Basic Information, Softball Cleats Manufacturing Base, Sales Area and Its Competitors

Table 124. Reebok(US) Softball Cleats Product Portfolios and Specifications

Table 125. Reebok(US) Softball Cleats Sales (K Pairs), Revenue (\$ Million), Price (USD/Pairs) and Gross Margin (2019-2024)

Table 126. Reebok(US) Main Business

Table 127. Reebok(US) Latest Developments

Table 128. New Balance(US) Basic Information, Softball Cleats Manufacturing Base,

Sales Area and Its Competitors

Table 129. New Balance(US) Softball Cleats Product Portfolios and Specifications

Table 130. New Balance(US) Softball Cleats Sales (K Pairs), Revenue (\$ Million), Price (USD/Pairs) and Gross Margin (2019-2024)

Table 131. New Balance(US) Main Business

Table 132. New Balance(US) Latest Developments



List Of Figures

LIST OF FIGURES

- Figure 1. Picture of Softball Cleats
- Figure 2. Softball Cleats Report Years Considered
- Figure 3. Research Objectives
- Figure 4. Research Methodology
- Figure 5. Research Process and Data Source
- Figure 6. Global Softball Cleats Sales Growth Rate 2019-2030 (K Pairs)
- Figure 7. Global Softball Cleats Revenue Growth Rate 2019-2030 (\$ Millions)
- Figure 8. Softball Cleats Sales by Region (2019, 2023 & 2030) & (\$ Millions)
- Figure 9. Product Picture of Soft Ground
- Figure 10. Product Picture of Hard Groud
- Figure 11. Global Softball Cleats Sales Market Share by Type in 2023
- Figure 12. Global Softball Cleats Revenue Market Share by Type (2019-2024)
- Figure 13. Softball Cleats Consumed in Woman
- Figure 14. Global Softball Cleats Market: Woman (2019-2024) & (K Pairs)
- Figure 15. Softball Cleats Consumed in Man
- Figure 16. Global Softball Cleats Market: Man (2019-2024) & (K Pairs)
- Figure 17. Global Softball Cleats Sales Market Share by Application (2023)
- Figure 18. Global Softball Cleats Revenue Market Share by Application in 2023
- Figure 19. Softball Cleats Sales Market by Company in 2023 (K Pairs)
- Figure 20. Global Softball Cleats Sales Market Share by Company in 2023
- Figure 21. Softball Cleats Revenue Market by Company in 2023 (\$ Million)
- Figure 22. Global Softball Cleats Revenue Market Share by Company in 2023
- Figure 23. Global Softball Cleats Sales Market Share by Geographic Region (2019-2024)
- Figure 24. Global Softball Cleats Revenue Market Share by Geographic Region in 2023
- Figure 25. Americas Softball Cleats Sales 2019-2024 (K Pairs)
- Figure 26. Americas Softball Cleats Revenue 2019-2024 (\$ Millions)
- Figure 27. APAC Softball Cleats Sales 2019-2024 (K Pairs)
- Figure 28. APAC Softball Cleats Revenue 2019-2024 (\$ Millions)
- Figure 29. Europe Softball Cleats Sales 2019-2024 (K Pairs)
- Figure 30. Europe Softball Cleats Revenue 2019-2024 (\$ Millions)
- Figure 31. Middle East & Africa Softball Cleats Sales 2019-2024 (K Pairs)
- Figure 32. Middle East & Africa Softball Cleats Revenue 2019-2024 (\$ Millions)
- Figure 33. Americas Softball Cleats Sales Market Share by Country in 2023
- Figure 34. Americas Softball Cleats Revenue Market Share by Country in 2023



- Figure 35. Americas Softball Cleats Sales Market Share by Type (2019-2024)
- Figure 36. Americas Softball Cleats Sales Market Share by Application (2019-2024)
- Figure 37. United States Softball Cleats Revenue Growth 2019-2024 (\$ Millions)
- Figure 38. Canada Softball Cleats Revenue Growth 2019-2024 (\$ Millions)
- Figure 39. Mexico Softball Cleats Revenue Growth 2019-2024 (\$ Millions)
- Figure 40. Brazil Softball Cleats Revenue Growth 2019-2024 (\$ Millions)
- Figure 41. APAC Softball Cleats Sales Market Share by Region in 2023
- Figure 42. APAC Softball Cleats Revenue Market Share by Regions in 2023
- Figure 43. APAC Softball Cleats Sales Market Share by Type (2019-2024)
- Figure 44. APAC Softball Cleats Sales Market Share by Application (2019-2024)
- Figure 45. China Softball Cleats Revenue Growth 2019-2024 (\$ Millions)
- Figure 46. Japan Softball Cleats Revenue Growth 2019-2024 (\$ Millions)
- Figure 47. South Korea Softball Cleats Revenue Growth 2019-2024 (\$ Millions)
- Figure 48. Southeast Asia Softball Cleats Revenue Growth 2019-2024 (\$ Millions)
- Figure 49. India Softball Cleats Revenue Growth 2019-2024 (\$ Millions)
- Figure 50. Australia Softball Cleats Revenue Growth 2019-2024 (\$ Millions)
- Figure 51. China Taiwan Softball Cleats Revenue Growth 2019-2024 (\$ Millions)
- Figure 52. Europe Softball Cleats Sales Market Share by Country in 2023
- Figure 53. Europe Softball Cleats Revenue Market Share by Country in 2023
- Figure 54. Europe Softball Cleats Sales Market Share by Type (2019-2024)
- Figure 55. Europe Softball Cleats Sales Market Share by Application (2019-2024)
- Figure 56. Germany Softball Cleats Revenue Growth 2019-2024 (\$ Millions)
- Figure 57. France Softball Cleats Revenue Growth 2019-2024 (\$ Millions)
- Figure 58. UK Softball Cleats Revenue Growth 2019-2024 (\$ Millions)
- Figure 59. Italy Softball Cleats Revenue Growth 2019-2024 (\$ Millions)
- Figure 60. Russia Softball Cleats Revenue Growth 2019-2024 (\$ Millions)
- Figure 61. Middle East & Africa Softball Cleats Sales Market Share by Country in 2023
- Figure 62. Middle East & Africa Softball Cleats Revenue Market Share by Country in 2023
- Figure 63. Middle East & Africa Softball Cleats Sales Market Share by Type (2019-2024)
- Figure 64. Middle East & Africa Softball Cleats Sales Market Share by Application (2019-2024)
- Figure 65. Egypt Softball Cleats Revenue Growth 2019-2024 (\$ Millions)
- Figure 66. South Africa Softball Cleats Revenue Growth 2019-2024 (\$ Millions)
- Figure 67. Israel Softball Cleats Revenue Growth 2019-2024 (\$ Millions)
- Figure 68. Turkey Softball Cleats Revenue Growth 2019-2024 (\$ Millions)
- Figure 69. GCC Country Softball Cleats Revenue Growth 2019-2024 (\$ Millions)
- Figure 70. Manufacturing Cost Structure Analysis of Softball Cleats in 2023



- Figure 71. Manufacturing Process Analysis of Softball Cleats
- Figure 72. Industry Chain Structure of Softball Cleats
- Figure 73. Channels of Distribution
- Figure 74. Global Softball Cleats Sales Market Forecast by Region (2025-2030)
- Figure 75. Global Softball Cleats Revenue Market Share Forecast by Region (2025-2030)
- Figure 76. Global Softball Cleats Sales Market Share Forecast by Type (2025-2030)
- Figure 77. Global Softball Cleats Revenue Market Share Forecast by Type (2025-2030)
- Figure 78. Global Softball Cleats Sales Market Share Forecast by Application (2025-2030)
- Figure 79. Global Softball Cleats Revenue Market Share Forecast by Application (2025-2030)



I would like to order

Product name: Global Softball Cleats Market Growth 2024-2030

Product link: https://marketpublishers.com/r/GBBD453484CEN.html

Price: US\$ 3,660.00 (Single User License / Electronic Delivery)

If you want to order Corporate License or Hard Copy, please, contact our Customer

Service:

info@marketpublishers.com

Payment

To pay by Credit Card (Visa, MasterCard, American Express, PayPal), please, click button on product page https://marketpublishers.com/r/GBBD453484CEN.html

To pay by Wire Transfer, please, fill in your contact details in the form below:

First name:		
Last name:		
Email:		
Company:		
Address:		
City:		
Zip code:		
Country:		
Tel:		
Fax:		
Your message:		
	**All fields are required	
	Custumer signature	

Please, note that by ordering from marketpublishers.com you are agreeing to our Terms & Conditions at https://marketpublishers.com/docs/terms.html

To place an order via fax simply print this form, fill in the information below and fax the completed form to +44 20 7900 3970