

Global Soft Waffle Production Line Market Growth 2023-2029

https://marketpublishers.com/r/G3E98D545D0FEN.html

Date: August 2023

Pages: 102

Price: US\$ 3,660.00 (Single User License)

ID: G3E98D545D0FEN

Abstracts

The report requires updating with new data and is sent in 48 hours after order is placed.

According to our (LP Info Research) latest study, the global Soft Waffle Production Line market size was valued at US\$ million in 2022. With growing demand in downstream market and recovery from influence of COVID-19 and the Russia-Ukraine War, the Soft Waffle Production Line is forecast to a readjusted size of US\$ million by 2029 with a CAGR of % during review period.

The research report highlights the growth potential of the global Soft Waffle Production Line market. With recovery from influence of COVID-19 and the Russia-Ukraine War, Soft Waffle Production Line are expected to show stable growth in the future market. However, product differentiation, reducing costs, and supply chain optimization remain crucial for the widespread adoption of Soft Waffle Production Line. Market players need to invest in research and development, forge strategic partnerships, and align their offerings with evolving consumer preferences to capitalize on the immense opportunities presented by the Soft Waffle Production Line market.

Key Features:

The report on Soft Waffle Production Line market reflects various aspects and provide valuable insights into the industry.

Market Size and Growth: The research report provide an overview of the current size and growth of the Soft Waffle Production Line market. It may include historical data, market segmentation by Type (e.g., Gas Heating, Electric Heating), and regional breakdowns.



Market Drivers and Challenges: The report can identify and analyse the factors driving the growth of the Soft Waffle Production Line market, such as government regulations, environmental concerns, technological advancements, and changing consumer preferences. It can also highlight the challenges faced by the industry, including infrastructure limitations, range anxiety, and high upfront costs.

Competitive Landscape: The research report provides analysis of the competitive landscape within the Soft Waffle Production Line market. It includes profiles of key players, their market share, strategies, and product offerings. The report can also highlight emerging players and their potential impact on the market.

Technological Developments: The research report can delve into the latest technological developments in the Soft Waffle Production Line industry. This include advancements in Soft Waffle Production Line technology, Soft Waffle Production Line new entrants, Soft Waffle Production Line new investment, and other innovations that are shaping the future of Soft Waffle Production Line.

Downstream Procumbent Preference: The report can shed light on customer procumbent behaviour and adoption trends in the Soft Waffle Production Line market. It includes factors influencing customer 'purchasing decisions, preferences for Soft Waffle Production Line product.

Government Policies and Incentives: The research report analyse the impact of government policies and incentives on the Soft Waffle Production Line market. This may include an assessment of regulatory frameworks, subsidies, tax incentives, and other measures aimed at promoting Soft Waffle Production Line market. The report also evaluates the effectiveness of these policies in driving market growth.

Environmental Impact and Sustainability: The research report assess the environmental impact and sustainability aspects of the Soft Waffle Production Line market.

Market Forecasts and Future Outlook: Based on the analysis conducted, the research report provide market forecasts and outlook for the Soft Waffle Production Line industry. This includes projections of market size, growth rates, regional trends, and predictions on technological advancements and policy developments.

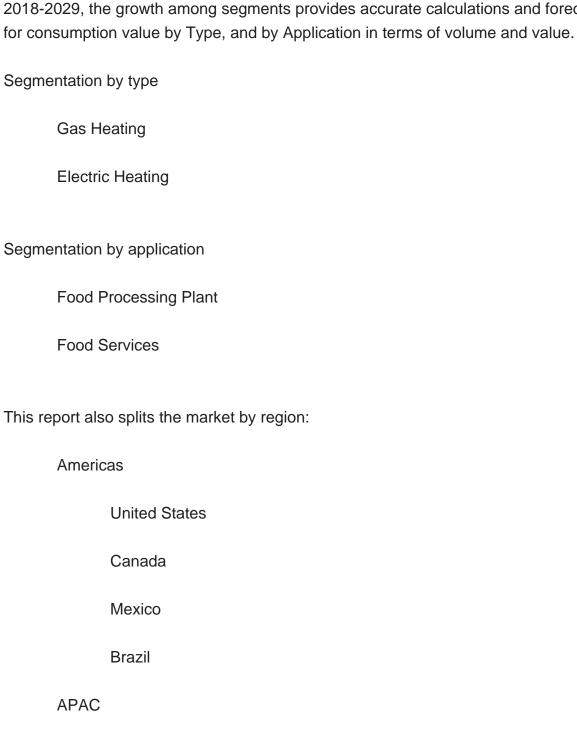
Recommendations and Opportunities: The report conclude with recommendations for industry stakeholders, policymakers, and investors. It highlights potential opportunities



for market players to capitalize on emerging trends, overcome challenges, and contribute to the growth and development of the Soft Waffle Production Line market.

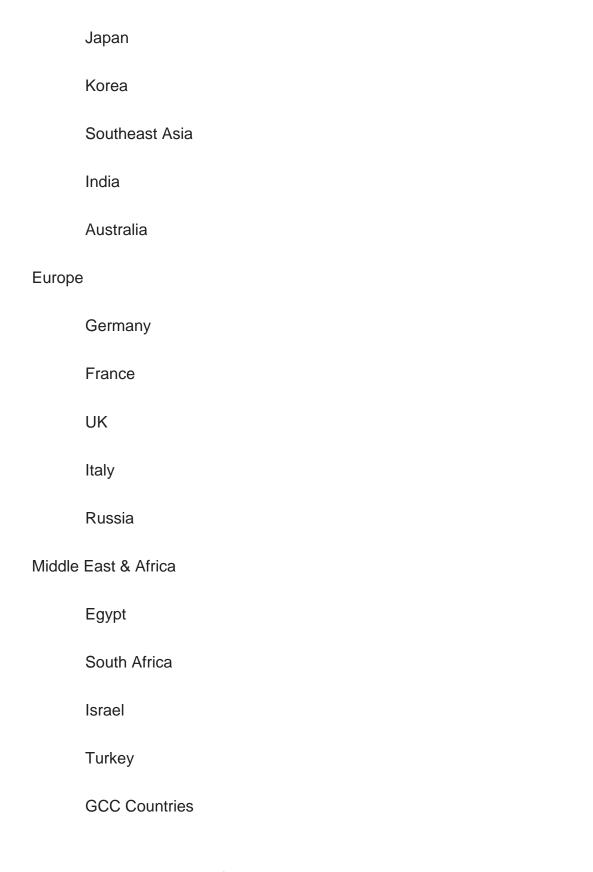
Market Segmentation:

Soft Waffle Production Line market is split by Type and by Application. For the period 2018-2029, the growth among segments provides accurate calculations and forecasts



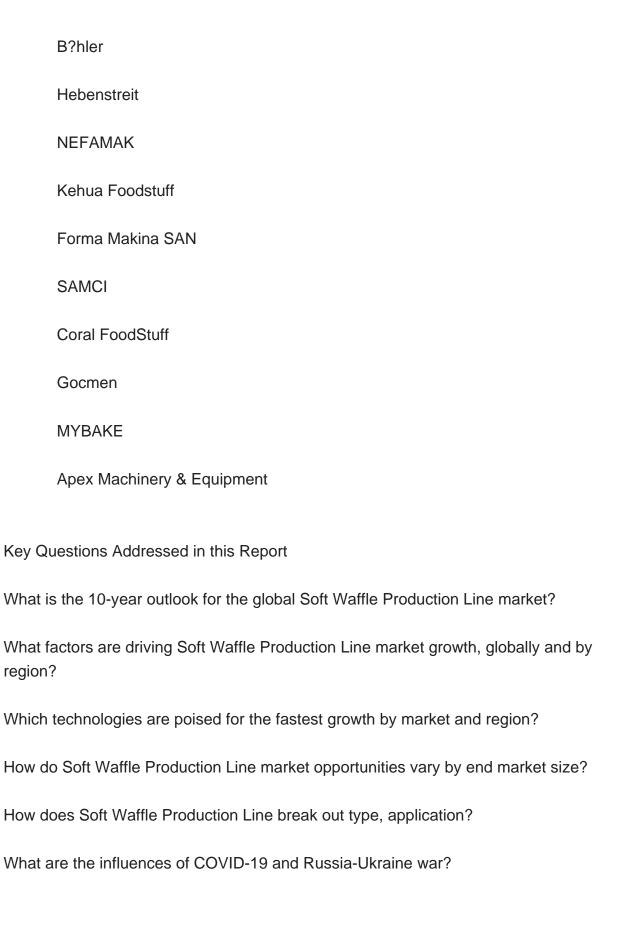
China





The below companies that are profiled have been selected based on inputs gathered from primary experts and analyzing the company's coverage, product portfolio, its market penetration.







Contents

1 SCOPE OF THE REPORT

- 1.1 Market Introduction
- 1.2 Years Considered
- 1.3 Research Objectives
- 1.4 Market Research Methodology
- 1.5 Research Process and Data Source
- 1.6 Economic Indicators
- 1.7 Currency Considered
- 1.8 Market Estimation Caveats

2 EXECUTIVE SUMMARY

- 2.1 World Market Overview
 - 2.1.1 Global Soft Waffle Production Line Annual Sales 2018-2029
- 2.1.2 World Current & Future Analysis for Soft Waffle Production Line by Geographic Region, 2018, 2022 & 2029
- 2.1.3 World Current & Future Analysis for Soft Waffle Production Line by Country/Region, 2018, 2022 & 2029
- 2.2 Soft Waffle Production Line Segment by Type
 - 2.2.1 Gas Heating
 - 2.2.2 Electric Heating
- 2.3 Soft Waffle Production Line Sales by Type
 - 2.3.1 Global Soft Waffle Production Line Sales Market Share by Type (2018-2023)
- 2.3.2 Global Soft Waffle Production Line Revenue and Market Share by Type (2018-2023)
- 2.3.3 Global Soft Waffle Production Line Sale Price by Type (2018-2023)
- 2.4 Soft Waffle Production Line Segment by Application
 - 2.4.1 Food Processing Plant
 - 2.4.2 Food Services
- 2.5 Soft Waffle Production Line Sales by Application
- 2.5.1 Global Soft Waffle Production Line Sale Market Share by Application (2018-2023)
- 2.5.2 Global Soft Waffle Production Line Revenue and Market Share by Application (2018-2023)
 - 2.5.3 Global Soft Waffle Production Line Sale Price by Application (2018-2023)



3 GLOBAL SOFT WAFFLE PRODUCTION LINE BY COMPANY

- 3.1 Global Soft Waffle Production Line Breakdown Data by Company
 - 3.1.1 Global Soft Waffle Production Line Annual Sales by Company (2018-2023)
- 3.1.2 Global Soft Waffle Production Line Sales Market Share by Company (2018-2023)
- 3.2 Global Soft Waffle Production Line Annual Revenue by Company (2018-2023)
 - 3.2.1 Global Soft Waffle Production Line Revenue by Company (2018-2023)
- 3.2.2 Global Soft Waffle Production Line Revenue Market Share by Company (2018-2023)
- 3.3 Global Soft Waffle Production Line Sale Price by Company
- 3.4 Key Manufacturers Soft Waffle Production Line Producing Area Distribution, Sales Area, Product Type
 - 3.4.1 Key Manufacturers Soft Waffle Production Line Product Location Distribution
 - 3.4.2 Players Soft Waffle Production Line Products Offered
- 3.5 Market Concentration Rate Analysis
 - 3.5.1 Competition Landscape Analysis
 - 3.5.2 Concentration Ratio (CR3, CR5 and CR10) & (2018-2023)
- 3.6 New Products and Potential Entrants
- 3.7 Mergers & Acquisitions, Expansion

4 WORLD HISTORIC REVIEW FOR SOFT WAFFLE PRODUCTION LINE BY GEOGRAPHIC REGION

- 4.1 World Historic Soft Waffle Production Line Market Size by Geographic Region (2018-2023)
- 4.1.1 Global Soft Waffle Production Line Annual Sales by Geographic Region (2018-2023)
- 4.1.2 Global Soft Waffle Production Line Annual Revenue by Geographic Region (2018-2023)
- 4.2 World Historic Soft Waffle Production Line Market Size by Country/Region (2018-2023)
- 4.2.1 Global Soft Waffle Production Line Annual Sales by Country/Region (2018-2023)
- 4.2.2 Global Soft Waffle Production Line Annual Revenue by Country/Region (2018-2023)
- 4.3 Americas Soft Waffle Production Line Sales Growth
- 4.4 APAC Soft Waffle Production Line Sales Growth
- 4.5 Europe Soft Waffle Production Line Sales Growth
- 4.6 Middle East & Africa Soft Waffle Production Line Sales Growth



5 AMERICAS

- 5.1 Americas Soft Waffle Production Line Sales by Country
 - 5.1.1 Americas Soft Waffle Production Line Sales by Country (2018-2023)
 - 5.1.2 Americas Soft Waffle Production Line Revenue by Country (2018-2023)
- 5.2 Americas Soft Waffle Production Line Sales by Type
- 5.3 Americas Soft Waffle Production Line Sales by Application
- 5.4 United States
- 5.5 Canada
- 5.6 Mexico
- 5.7 Brazil

6 APAC

- 6.1 APAC Soft Waffle Production Line Sales by Region
 - 6.1.1 APAC Soft Waffle Production Line Sales by Region (2018-2023)
 - 6.1.2 APAC Soft Waffle Production Line Revenue by Region (2018-2023)
- 6.2 APAC Soft Waffle Production Line Sales by Type
- 6.3 APAC Soft Waffle Production Line Sales by Application
- 6.4 China
- 6.5 Japan
- 6.6 South Korea
- 6.7 Southeast Asia
- 6.8 India
- 6.9 Australia
- 6.10 China Taiwan

7 EUROPE

- 7.1 Europe Soft Waffle Production Line by Country
 - 7.1.1 Europe Soft Waffle Production Line Sales by Country (2018-2023)
 - 7.1.2 Europe Soft Waffle Production Line Revenue by Country (2018-2023)
- 7.2 Europe Soft Waffle Production Line Sales by Type
- 7.3 Europe Soft Waffle Production Line Sales by Application
- 7.4 Germany
- 7.5 France
- 7.6 UK
- 7.7 Italy



7.8 Russia

8 MIDDLE EAST & AFRICA

- 8.1 Middle East & Africa Soft Waffle Production Line by Country
 - 8.1.1 Middle East & Africa Soft Waffle Production Line Sales by Country (2018-2023)
- 8.1.2 Middle East & Africa Soft Waffle Production Line Revenue by Country (2018-2023)
- 8.2 Middle East & Africa Soft Waffle Production Line Sales by Type
- 8.3 Middle East & Africa Soft Waffle Production Line Sales by Application
- 8.4 Egypt
- 8.5 South Africa
- 8.6 Israel
- 8.7 Turkey
- 8.8 GCC Countries

9 MARKET DRIVERS, CHALLENGES AND TRENDS

- 9.1 Market Drivers & Growth Opportunities
- 9.2 Market Challenges & Risks
- 9.3 Industry Trends

10 MANUFACTURING COST STRUCTURE ANALYSIS

- 10.1 Raw Material and Suppliers
- 10.2 Manufacturing Cost Structure Analysis of Soft Waffle Production Line
- 10.3 Manufacturing Process Analysis of Soft Waffle Production Line
- 10.4 Industry Chain Structure of Soft Waffle Production Line

11 MARKETING, DISTRIBUTORS AND CUSTOMER

- 11.1 Sales Channel
 - 11.1.1 Direct Channels
 - 11.1.2 Indirect Channels
- 11.2 Soft Waffle Production Line Distributors
- 11.3 Soft Waffle Production Line Customer

12 WORLD FORECAST REVIEW FOR SOFT WAFFLE PRODUCTION LINE BY GEOGRAPHIC REGION



- 12.1 Global Soft Waffle Production Line Market Size Forecast by Region
 - 12.1.1 Global Soft Waffle Production Line Forecast by Region (2024-2029)
- 12.1.2 Global Soft Waffle Production Line Annual Revenue Forecast by Region (2024-2029)
- 12.2 Americas Forecast by Country
- 12.3 APAC Forecast by Region
- 12.4 Europe Forecast by Country
- 12.5 Middle East & Africa Forecast by Country
- 12.6 Global Soft Waffle Production Line Forecast by Type
- 12.7 Global Soft Waffle Production Line Forecast by Application

13 KEY PLAYERS ANALYSIS

- 13.1 B?hler
 - 13.1.1 B?hler Company Information
 - 13.1.2 B?hler Soft Waffle Production Line Product Portfolios and Specifications
- 13.1.3 B?hler Soft Waffle Production Line Sales, Revenue, Price and Gross Margin (2018-2023)
 - 13.1.4 B?hler Main Business Overview
 - 13.1.5 B?hler Latest Developments
- 13.2 Hebenstreit
 - 13.2.1 Hebenstreit Company Information
 - 13.2.2 Hebenstreit Soft Waffle Production Line Product Portfolios and Specifications
- 13.2.3 Hebenstreit Soft Waffle Production Line Sales, Revenue, Price and Gross Margin (2018-2023)
 - 13.2.4 Hebenstreit Main Business Overview
 - 13.2.5 Hebenstreit Latest Developments
- 13.3 NEFAMAK
 - 13.3.1 NEFAMAK Company Information
- 13.3.2 NEFAMAK Soft Waffle Production Line Product Portfolios and Specifications
- 13.3.3 NEFAMAK Soft Waffle Production Line Sales, Revenue, Price and Gross Margin (2018-2023)
 - 13.3.4 NEFAMAK Main Business Overview
 - 13.3.5 NEFAMAK Latest Developments
- 13.4 Kehua Foodstuff
 - 13.4.1 Kehua Foodstuff Company Information
- 13.4.2 Kehua Foodstuff Soft Waffle Production Line Product Portfolios and Specifications



- 13.4.3 Kehua Foodstuff Soft Waffle Production Line Sales, Revenue, Price and Gross Margin (2018-2023)
 - 13.4.4 Kehua Foodstuff Main Business Overview
 - 13.4.5 Kehua Foodstuff Latest Developments
- 13.5 Forma Makina SAN
 - 13.5.1 Forma Makina SAN Company Information
- 13.5.2 Forma Makina SAN Soft Waffle Production Line Product Portfolios and Specifications
- 13.5.3 Forma Makina SAN Soft Waffle Production Line Sales, Revenue, Price and Gross Margin (2018-2023)
 - 13.5.4 Forma Makina SAN Main Business Overview
 - 13.5.5 Forma Makina SAN Latest Developments
- 13.6 SAMCI
 - 13.6.1 SAMCI Company Information
 - 13.6.2 SAMCI Soft Waffle Production Line Product Portfolios and Specifications
- 13.6.3 SAMCI Soft Waffle Production Line Sales, Revenue, Price and Gross Margin (2018-2023)
 - 13.6.4 SAMCI Main Business Overview
 - 13.6.5 SAMCI Latest Developments
- 13.7 Coral FoodStuff
 - 13.7.1 Coral FoodStuff Company Information
- 13.7.2 Coral FoodStuff Soft Waffle Production Line Product Portfolios and

Specifications

- 13.7.3 Coral FoodStuff Soft Waffle Production Line Sales, Revenue, Price and Gross Margin (2018-2023)
 - 13.7.4 Coral FoodStuff Main Business Overview
 - 13.7.5 Coral FoodStuff Latest Developments
- 13.8 Gocmen
 - 13.8.1 Gocmen Company Information
- 13.8.2 Gocmen Soft Waffle Production Line Product Portfolios and Specifications
- 13.8.3 Gocmen Soft Waffle Production Line Sales, Revenue, Price and Gross Margin (2018-2023)
 - 13.8.4 Gocmen Main Business Overview
 - 13.8.5 Gocmen Latest Developments
- 13.9 MYBAKE
 - 13.9.1 MYBAKE Company Information
 - 13.9.2 MYBAKE Soft Waffle Production Line Product Portfolios and Specifications
- 13.9.3 MYBAKE Soft Waffle Production Line Sales, Revenue, Price and Gross Margin (2018-2023)



- 13.9.4 MYBAKE Main Business Overview
- 13.9.5 MYBAKE Latest Developments
- 13.10 Apex Machinery & Equipment
 - 13.10.1 Apex Machinery & Equipment Company Information
- 13.10.2 Apex Machinery & Equipment Soft Waffle Production Line Product Portfolios and Specifications
- 13.10.3 Apex Machinery & Equipment Soft Waffle Production Line Sales, Revenue, Price and Gross Margin (2018-2023)
 - 13.10.4 Apex Machinery & Equipment Main Business Overview
 - 13.10.5 Apex Machinery & Equipment Latest Developments

14 RESEARCH FINDINGS AND CONCLUSION



List Of Tables

LIST OF TABLES

- Table 1. Soft Waffle Production Line Annual Sales CAGR by Geographic Region (2018, 2022 & 2029) & (\$ millions)
- Table 2. Soft Waffle Production Line Annual Sales CAGR by Country/Region (2018, 2022 & 2029) & (\$ millions)
- Table 3. Major Players of Gas Heating
- Table 4. Major Players of Electric Heating
- Table 5. Global Soft Waffle Production Line Sales by Type (2018-2023) & (Units)
- Table 6. Global Soft Waffle Production Line Sales Market Share by Type (2018-2023)
- Table 7. Global Soft Waffle Production Line Revenue by Type (2018-2023) & (\$ million)
- Table 8. Global Soft Waffle Production Line Revenue Market Share by Type (2018-2023)
- Table 9. Global Soft Waffle Production Line Sale Price by Type (2018-2023) & (K US\$/Unit)
- Table 10. Global Soft Waffle Production Line Sales by Application (2018-2023) & (Units)
- Table 11. Global Soft Waffle Production Line Sales Market Share by Application (2018-2023)
- Table 12. Global Soft Waffle Production Line Revenue by Application (2018-2023)
- Table 13. Global Soft Waffle Production Line Revenue Market Share by Application (2018-2023)
- Table 14. Global Soft Waffle Production Line Sale Price by Application (2018-2023) & (K US\$/Unit)
- Table 15. Global Soft Waffle Production Line Sales by Company (2018-2023) & (Units)
- Table 16. Global Soft Waffle Production Line Sales Market Share by Company (2018-2023)
- Table 17. Global Soft Waffle Production Line Revenue by Company (2018-2023) (\$ Millions)
- Table 18. Global Soft Waffle Production Line Revenue Market Share by Company (2018-2023)
- Table 19. Global Soft Waffle Production Line Sale Price by Company (2018-2023) & (K US\$/Unit)
- Table 20. Key Manufacturers Soft Waffle Production Line Producing Area Distribution and Sales Area
- Table 21. Players Soft Waffle Production Line Products Offered
- Table 22. Soft Waffle Production Line Concentration Ratio (CR3, CR5 and CR10) & (2018-2023)



- Table 23. New Products and Potential Entrants
- Table 24. Mergers & Acquisitions, Expansion
- Table 25. Global Soft Waffle Production Line Sales by Geographic Region (2018-2023) & (Units)
- Table 26. Global Soft Waffle Production Line Sales Market Share Geographic Region (2018-2023)
- Table 27. Global Soft Waffle Production Line Revenue by Geographic Region (2018-2023) & (\$ millions)
- Table 28. Global Soft Waffle Production Line Revenue Market Share by Geographic Region (2018-2023)
- Table 29. Global Soft Waffle Production Line Sales by Country/Region (2018-2023) & (Units)
- Table 30. Global Soft Waffle Production Line Sales Market Share by Country/Region (2018-2023)
- Table 31. Global Soft Waffle Production Line Revenue by Country/Region (2018-2023) & (\$ millions)
- Table 32. Global Soft Waffle Production Line Revenue Market Share by Country/Region (2018-2023)
- Table 33. Americas Soft Waffle Production Line Sales by Country (2018-2023) & (Units)
- Table 34. Americas Soft Waffle Production Line Sales Market Share by Country (2018-2023)
- Table 35. Americas Soft Waffle Production Line Revenue by Country (2018-2023) & (\$ Millions)
- Table 36. Americas Soft Waffle Production Line Revenue Market Share by Country (2018-2023)
- Table 37. Americas Soft Waffle Production Line Sales by Type (2018-2023) & (Units)
- Table 38. Americas Soft Waffle Production Line Sales by Application (2018-2023) & (Units)
- Table 39. APAC Soft Waffle Production Line Sales by Region (2018-2023) & (Units)
- Table 40. APAC Soft Waffle Production Line Sales Market Share by Region (2018-2023)
- Table 41. APAC Soft Waffle Production Line Revenue by Region (2018-2023) & (\$ Millions)
- Table 42. APAC Soft Waffle Production Line Revenue Market Share by Region (2018-2023)
- Table 43. APAC Soft Waffle Production Line Sales by Type (2018-2023) & (Units)
- Table 44. APAC Soft Waffle Production Line Sales by Application (2018-2023) & (Units)
- Table 45. Europe Soft Waffle Production Line Sales by Country (2018-2023) & (Units)
- Table 46. Europe Soft Waffle Production Line Sales Market Share by Country



(2018-2023)

Table 47. Europe Soft Waffle Production Line Revenue by Country (2018-2023) & (\$ Millions)

Table 48. Europe Soft Waffle Production Line Revenue Market Share by Country (2018-2023)

Table 49. Europe Soft Waffle Production Line Sales by Type (2018-2023) & (Units)

Table 50. Europe Soft Waffle Production Line Sales by Application (2018-2023) & (Units)

Table 51. Middle East & Africa Soft Waffle Production Line Sales by Country (2018-2023) & (Units)

Table 52. Middle East & Africa Soft Waffle Production Line Sales Market Share by Country (2018-2023)

Table 53. Middle East & Africa Soft Waffle Production Line Revenue by Country (2018-2023) & (\$ Millions)

Table 54. Middle East & Africa Soft Waffle Production Line Revenue Market Share by Country (2018-2023)

Table 55. Middle East & Africa Soft Waffle Production Line Sales by Type (2018-2023) & (Units)

Table 56. Middle East & Africa Soft Waffle Production Line Sales by Application (2018-2023) & (Units)

Table 57. Key Market Drivers & Growth Opportunities of Soft Waffle Production Line

Table 58. Key Market Challenges & Risks of Soft Waffle Production Line

Table 59. Key Industry Trends of Soft Waffle Production Line

Table 60. Soft Waffle Production Line Raw Material

Table 61. Key Suppliers of Raw Materials

Table 62. Soft Waffle Production Line Distributors List

Table 63. Soft Waffle Production Line Customer List

Table 64. Global Soft Waffle Production Line Sales Forecast by Region (2024-2029) & (Units)

Table 65. Global Soft Waffle Production Line Revenue Forecast by Region (2024-2029) & (\$ millions)

Table 66. Americas Soft Waffle Production Line Sales Forecast by Country (2024-2029) & (Units)

Table 67. Americas Soft Waffle Production Line Revenue Forecast by Country (2024-2029) & (\$ millions)

Table 68. APAC Soft Waffle Production Line Sales Forecast by Region (2024-2029) & (Units)

Table 69. APAC Soft Waffle Production Line Revenue Forecast by Region (2024-2029) & (\$ millions)



Table 70. Europe Soft Waffle Production Line Sales Forecast by Country (2024-2029) & (Units)

Table 71. Europe Soft Waffle Production Line Revenue Forecast by Country (2024-2029) & (\$ millions)

Table 72. Middle East & Africa Soft Waffle Production Line Sales Forecast by Country (2024-2029) & (Units)

Table 73. Middle East & Africa Soft Waffle Production Line Revenue Forecast by Country (2024-2029) & (\$ millions)

Table 74. Global Soft Waffle Production Line Sales Forecast by Type (2024-2029) & (Units)

Table 75. Global Soft Waffle Production Line Revenue Forecast by Type (2024-2029) & (\$ Millions)

Table 76. Global Soft Waffle Production Line Sales Forecast by Application (2024-2029) & (Units)

Table 77. Global Soft Waffle Production Line Revenue Forecast by Application (2024-2029) & (\$ Millions)

Table 78. B?hler Basic Information, Soft Waffle Production Line Manufacturing Base, Sales Area and Its Competitors

Table 79. B?hler Soft Waffle Production Line Product Portfolios and Specifications

Table 80. B?hler Soft Waffle Production Line Sales (Units), Revenue (\$ Million), Price (K US\$/Unit) and Gross Margin (2018-2023)

Table 81. B?hler Main Business

Table 82. B?hler Latest Developments

Table 83. Hebenstreit Basic Information, Soft Waffle Production Line Manufacturing

Base, Sales Area and Its Competitors

Table 84. Hebenstreit Soft Waffle Production Line Product Portfolios and Specifications

Table 85. Hebenstreit Soft Waffle Production Line Sales (Units), Revenue (\$ Million),

Price (K US\$/Unit) and Gross Margin (2018-2023)

Table 86. Hebenstreit Main Business

Table 87. Hebenstreit Latest Developments

Table 88. NEFAMAK Basic Information, Soft Waffle Production Line Manufacturing

Base, Sales Area and Its Competitors

Table 89. NEFAMAK Soft Waffle Production Line Product Portfolios and Specifications

Table 90. NEFAMAK Soft Waffle Production Line Sales (Units), Revenue (\$ Million),

Price (K US\$/Unit) and Gross Margin (2018-2023)

Table 91. NEFAMAK Main Business

Table 92. NEFAMAK Latest Developments

Table 93. Kehua Foodstuff Basic Information, Soft Waffle Production Line

Manufacturing Base, Sales Area and Its Competitors



Table 94. Kehua Foodstuff Soft Waffle Production Line Product Portfolios and Specifications

Table 95. Kehua Foodstuff Soft Waffle Production Line Sales (Units), Revenue (\$

Million), Price (K US\$/Unit) and Gross Margin (2018-2023)

Table 96. Kehua Foodstuff Main Business

Table 97. Kehua Foodstuff Latest Developments

Table 98. Forma Makina SAN Basic Information, Soft Waffle Production Line

Manufacturing Base, Sales Area and Its Competitors

Table 99. Forma Makina SAN Soft Waffle Production Line Product Portfolios and Specifications

Table 100. Forma Makina SAN Soft Waffle Production Line Sales (Units), Revenue (\$ Million), Price (K US\$/Unit) and Gross Margin (2018-2023)

Table 101. Forma Makina SAN Main Business

Table 102. Forma Makina SAN Latest Developments

Table 103. SAMCI Basic Information, Soft Waffle Production Line Manufacturing Base,

Sales Area and Its Competitors

Table 104. SAMCI Soft Waffle Production Line Product Portfolios and Specifications

Table 105. SAMCI Soft Waffle Production Line Sales (Units), Revenue (\$ Million), Price

(K US\$/Unit) and Gross Margin (2018-2023)

Table 106. SAMCI Main Business

Table 107. SAMCI Latest Developments

Table 108. Coral FoodStuff Basic Information, Soft Waffle Production Line

Manufacturing Base, Sales Area and Its Competitors

Table 109. Coral FoodStuff Soft Waffle Production Line Product Portfolios and Specifications

Table 110. Coral FoodStuff Soft Waffle Production Line Sales (Units), Revenue (\$

Million), Price (K US\$/Unit) and Gross Margin (2018-2023)

Table 111. Coral FoodStuff Main Business

Table 112. Coral FoodStuff Latest Developments

Table 113. Gocmen Basic Information, Soft Waffle Production Line Manufacturing Base,

Sales Area and Its Competitors

Table 114. Gocmen Soft Waffle Production Line Product Portfolios and Specifications

Table 115. Gocmen Soft Waffle Production Line Sales (Units), Revenue (\$ Million),

Price (K US\$/Unit) and Gross Margin (2018-2023)

Table 116. Gocmen Main Business

Table 117. Gocmen Latest Developments

Table 118. MYBAKE Basic Information, Soft Waffle Production Line Manufacturing

Base, Sales Area and Its Competitors

Table 119. MYBAKE Soft Waffle Production Line Product Portfolios and Specifications



Table 120. MYBAKE Soft Waffle Production Line Sales (Units), Revenue (\$ Million),

Price (K US\$/Unit) and Gross Margin (2018-2023)

Table 121. MYBAKE Main Business

Table 122. MYBAKE Latest Developments

Table 123. Apex Machinery & Equipment Basic Information, Soft Waffle Production Line Manufacturing Base, Sales Area and Its Competitors

Table 124. Apex Machinery & Equipment Soft Waffle Production Line Product Portfolios and Specifications

Table 125. Apex Machinery & Equipment Soft Waffle Production Line Sales (Units),

Revenue (\$ Million), Price (K US\$/Unit) and Gross Margin (2018-2023)

Table 126. Apex Machinery & Equipment Main Business

Table 127. Apex Machinery & Equipment Latest Developments



List Of Figures

LIST OF FIGURES

- Figure 1. Picture of Soft Waffle Production Line
- Figure 2. Soft Waffle Production Line Report Years Considered
- Figure 3. Research Objectives
- Figure 4. Research Methodology
- Figure 5. Research Process and Data Source
- Figure 6. Global Soft Waffle Production Line Sales Growth Rate 2018-2029 (Units)
- Figure 7. Global Soft Waffle Production Line Revenue Growth Rate 2018-2029 (\$ Millions)
- Figure 8. Soft Waffle Production Line Sales by Region (2018, 2022 & 2029) & (\$ Millions)
- Figure 9. Product Picture of Gas Heating
- Figure 10. Product Picture of Electric Heating
- Figure 11. Global Soft Waffle Production Line Sales Market Share by Type in 2022
- Figure 12. Global Soft Waffle Production Line Revenue Market Share by Type (2018-2023)
- Figure 13. Soft Waffle Production Line Consumed in Food Processing Plant
- Figure 14. Global Soft Waffle Production Line Market: Food Processing Plant (2018-2023) & (Units)
- Figure 15. Soft Waffle Production Line Consumed in Food Services
- Figure 16. Global Soft Waffle Production Line Market: Food Services (2018-2023) & (Units)
- Figure 17. Global Soft Waffle Production Line Sales Market Share by Application (2022)
- Figure 18. Global Soft Waffle Production Line Revenue Market Share by Application in 2022
- Figure 19. Soft Waffle Production Line Sales Market by Company in 2022 (Units)
- Figure 20. Global Soft Waffle Production Line Sales Market Share by Company in 2022
- Figure 21. Soft Waffle Production Line Revenue Market by Company in 2022 (\$ Million)
- Figure 22. Global Soft Waffle Production Line Revenue Market Share by Company in 2022
- Figure 23. Global Soft Waffle Production Line Sales Market Share by Geographic Region (2018-2023)
- Figure 24. Global Soft Waffle Production Line Revenue Market Share by Geographic Region in 2022
- Figure 25. Americas Soft Waffle Production Line Sales 2018-2023 (Units)
- Figure 26. Americas Soft Waffle Production Line Revenue 2018-2023 (\$ Millions)



- Figure 27. APAC Soft Waffle Production Line Sales 2018-2023 (Units)
- Figure 28. APAC Soft Waffle Production Line Revenue 2018-2023 (\$ Millions)
- Figure 29. Europe Soft Waffle Production Line Sales 2018-2023 (Units)
- Figure 30. Europe Soft Waffle Production Line Revenue 2018-2023 (\$ Millions)
- Figure 31. Middle East & Africa Soft Waffle Production Line Sales 2018-2023 (Units)
- Figure 32. Middle East & Africa Soft Waffle Production Line Revenue 2018-2023 (\$ Millions)
- Figure 33. Americas Soft Waffle Production Line Sales Market Share by Country in 2022
- Figure 34. Americas Soft Waffle Production Line Revenue Market Share by Country in 2022
- Figure 35. Americas Soft Waffle Production Line Sales Market Share by Type (2018-2023)
- Figure 36. Americas Soft Waffle Production Line Sales Market Share by Application (2018-2023)
- Figure 37. United States Soft Waffle Production Line Revenue Growth 2018-2023 (\$ Millions)
- Figure 38. Canada Soft Waffle Production Line Revenue Growth 2018-2023 (\$ Millions)
- Figure 39. Mexico Soft Waffle Production Line Revenue Growth 2018-2023 (\$ Millions)
- Figure 40. Brazil Soft Waffle Production Line Revenue Growth 2018-2023 (\$ Millions)
- Figure 41. APAC Soft Waffle Production Line Sales Market Share by Region in 2022
- Figure 42. APAC Soft Waffle Production Line Revenue Market Share by Regions in 2022
- Figure 43. APAC Soft Waffle Production Line Sales Market Share by Type (2018-2023)
- Figure 44. APAC Soft Waffle Production Line Sales Market Share by Application (2018-2023)
- Figure 45. China Soft Waffle Production Line Revenue Growth 2018-2023 (\$ Millions)
- Figure 46. Japan Soft Waffle Production Line Revenue Growth 2018-2023 (\$ Millions)
- Figure 47. South Korea Soft Waffle Production Line Revenue Growth 2018-2023 (\$ Millions)
- Figure 48. Southeast Asia Soft Waffle Production Line Revenue Growth 2018-2023 (\$ Millions)
- Figure 49. India Soft Waffle Production Line Revenue Growth 2018-2023 (\$ Millions)
- Figure 50. Australia Soft Waffle Production Line Revenue Growth 2018-2023 (\$ Millions)
- Figure 51. China Taiwan Soft Waffle Production Line Revenue Growth 2018-2023 (\$ Millions)
- Figure 52. Europe Soft Waffle Production Line Sales Market Share by Country in 2022
- Figure 53. Europe Soft Waffle Production Line Revenue Market Share by Country in



2022

- Figure 54. Europe Soft Waffle Production Line Sales Market Share by Type (2018-2023)
- Figure 55. Europe Soft Waffle Production Line Sales Market Share by Application (2018-2023)
- Figure 56. Germany Soft Waffle Production Line Revenue Growth 2018-2023 (\$ Millions)
- Figure 57. France Soft Waffle Production Line Revenue Growth 2018-2023 (\$ Millions)
- Figure 58. UK Soft Waffle Production Line Revenue Growth 2018-2023 (\$ Millions)
- Figure 59. Italy Soft Waffle Production Line Revenue Growth 2018-2023 (\$ Millions)
- Figure 60. Russia Soft Waffle Production Line Revenue Growth 2018-2023 (\$ Millions)
- Figure 61. Middle East & Africa Soft Waffle Production Line Sales Market Share by Country in 2022
- Figure 62. Middle East & Africa Soft Waffle Production Line Revenue Market Share by Country in 2022
- Figure 63. Middle East & Africa Soft Waffle Production Line Sales Market Share by Type (2018-2023)
- Figure 64. Middle East & Africa Soft Waffle Production Line Sales Market Share by Application (2018-2023)
- Figure 65. Egypt Soft Waffle Production Line Revenue Growth 2018-2023 (\$ Millions)
- Figure 66. South Africa Soft Waffle Production Line Revenue Growth 2018-2023 (\$ Millions)
- Figure 67. Israel Soft Waffle Production Line Revenue Growth 2018-2023 (\$ Millions)
- Figure 68. Turkey Soft Waffle Production Line Revenue Growth 2018-2023 (\$ Millions)
- Figure 69. GCC Country Soft Waffle Production Line Revenue Growth 2018-2023 (\$ Millions)
- Figure 70. Manufacturing Cost Structure Analysis of Soft Waffle Production Line in 2022
- Figure 71. Manufacturing Process Analysis of Soft Waffle Production Line
- Figure 72. Industry Chain Structure of Soft Waffle Production Line
- Figure 73. Channels of Distribution
- Figure 74. Global Soft Waffle Production Line Sales Market Forecast by Region (2024-2029)
- Figure 75. Global Soft Waffle Production Line Revenue Market Share Forecast by Region (2024-2029)
- Figure 76. Global Soft Waffle Production Line Sales Market Share Forecast by Type (2024-2029)
- Figure 77. Global Soft Waffle Production Line Revenue Market Share Forecast by Type (2024-2029)
- Figure 78. Global Soft Waffle Production Line Sales Market Share Forecast by



Application (2024-2029)

Figure 79. Global Soft Waffle Production Line Revenue Market Share Forecast by Application (2024-2029)



I would like to order

Product name: Global Soft Waffle Production Line Market Growth 2023-2029

Product link: https://marketpublishers.com/r/G3E98D545D0FEN.html

Price: US\$ 3,660.00 (Single User License / Electronic Delivery)

If you want to order Corporate License or Hard Copy, please, contact our Customer

Service:

info@marketpublishers.com

Payment

To pay by Credit Card (Visa, MasterCard, American Express, PayPal), please, click button on product page https://marketpublishers.com/r/G3E98D545D0FEN.html

To pay by Wire Transfer, please, fill in your contact details in the form below:

First name:		
Last name:		
Email:		
Company:		
Address:		
City:		
Zip code:		
Country:		
Tel:		
Fax:		
Your message:		
	**All fields are required	
	Custumer signature	

Please, note that by ordering from marketpublishers.com you are agreeing to our Terms & Conditions at https://marketpublishers.com/docs/terms.html

To place an order via fax simply print this form, fill in the information below and fax the completed form to +44 20 7900 3970