

Global Sodium Myristate Reagent Market Growth 2023-2029

https://marketpublishers.com/r/GFDE026A5D00EN.html

Date: October 2023

Pages: 107

Price: US\$ 3,660.00 (Single User License)

ID: GFDE026A5D00EN

Abstracts

The report requires updating with new data and is sent in 48 hours after order is placed.

According to our LPI (LP Information) latest study, the global Sodium Myristate Reagent market size was valued at US\$ million in 2022. With growing demand in downstream market, the Sodium Myristate Reagent is forecast to a readjusted size of US\$ million by 2029 with a CAGR of % during review period.

The research report highlights the growth potential of the global Sodium Myristate Reagent market. Sodium Myristate Reagent are expected to show stable growth in the future market. However, product differentiation, reducing costs, and supply chain optimization remain crucial for the widespread adoption of Sodium Myristate Reagent. Market players need to invest in research and development, forge strategic partnerships, and align their offerings with evolving consumer preferences to capitalize on the immense opportunities presented by the Sodium Myristate Reagent market.

Key Features:

The report on Sodium Myristate Reagent market reflects various aspects and provide valuable insights into the industry.

Market Size and Growth: The research report provide an overview of the current size and growth of the Sodium Myristate Reagent market. It may include historical data, market segmentation by Type (e.g., Purity 98%, Purity Greater Than 98%), and regional breakdowns.

Market Drivers and Challenges: The report can identify and analyse the factors driving



the growth of the Sodium Myristate Reagent market, such as government regulations, environmental concerns, technological advancements, and changing consumer preferences. It can also highlight the challenges faced by the industry, including infrastructure limitations, range anxiety, and high upfront costs.

Competitive Landscape: The research report provides analysis of the competitive landscape within the Sodium Myristate Reagent market. It includes profiles of key players, their market share, strategies, and product offerings. The report can also highlight emerging players and their potential impact on the market.

Technological Developments: The research report can delve into the latest technological developments in the Sodium Myristate Reagent industry. This include advancements in Sodium Myristate Reagent technology, Sodium Myristate Reagent new entrants, Sodium Myristate Reagent new investment, and other innovations that are shaping the future of Sodium Myristate Reagent.

Downstream Procumbent Preference: The report can shed light on customer procumbent behaviour and adoption trends in the Sodium Myristate Reagent market. It includes factors influencing customer 'purchasing decisions, preferences for Sodium Myristate Reagent product.

Government Policies and Incentives: The research report analyse the impact of government policies and incentives on the Sodium Myristate Reagent market. This may include an assessment of regulatory frameworks, subsidies, tax incentives, and other measures aimed at promoting Sodium Myristate Reagent market. The report also evaluates the effectiveness of these policies in driving market growth.

Environmental Impact and Sustainability: The research report assess the environmental impact and sustainability aspects of the Sodium Myristate Reagent market.

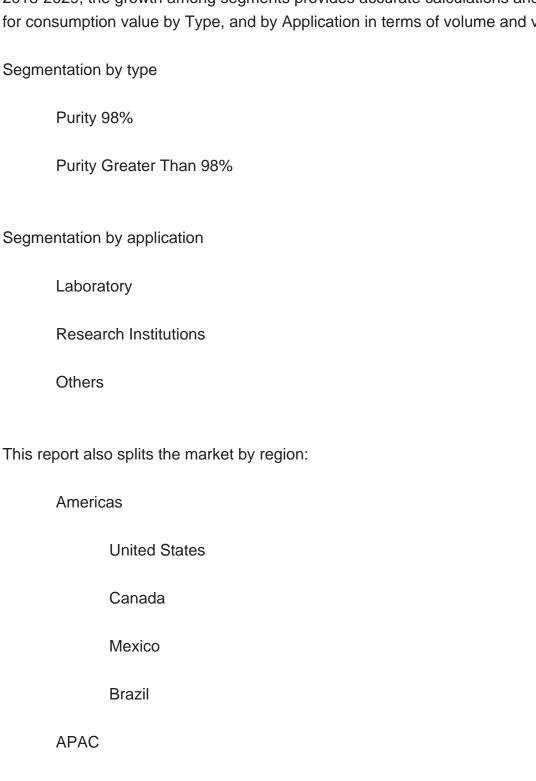
Market Forecasts and Future Outlook: Based on the analysis conducted, the research report provide market forecasts and outlook for the Sodium Myristate Reagent industry. This includes projections of market size, growth rates, regional trends, and predictions on technological advancements and policy developments.

Recommendations and Opportunities: The report conclude with recommendations for industry stakeholders, policymakers, and investors. It highlights potential opportunities for market players to capitalize on emerging trends, overcome challenges, and contribute to the growth and development of the Sodium Myristate Reagent market.



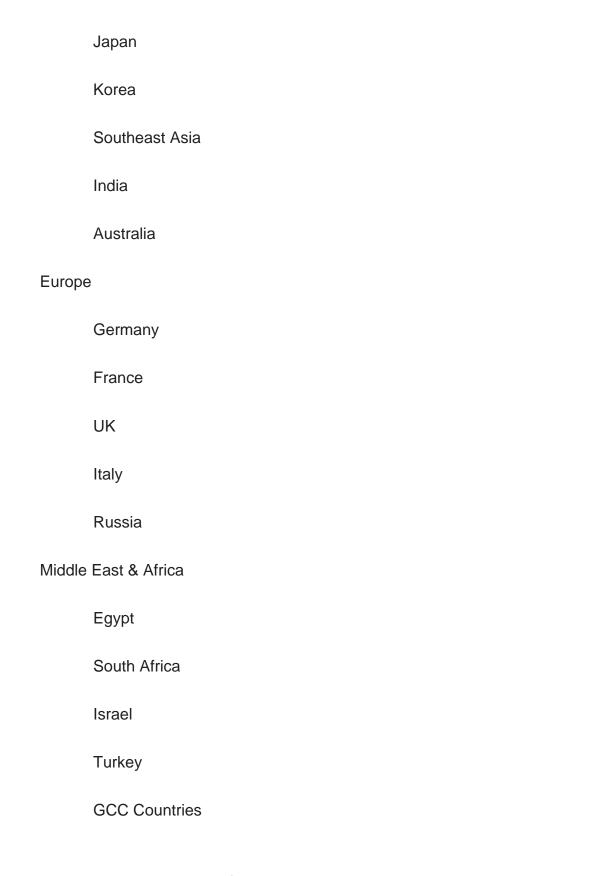
Market Segmentation:

Sodium Myristate Reagent market is split by Type and by Application. For the period 2018-2029, the growth among segments provides accurate calculations and forecasts for consumption value by Type, and by Application in terms of volume and value.



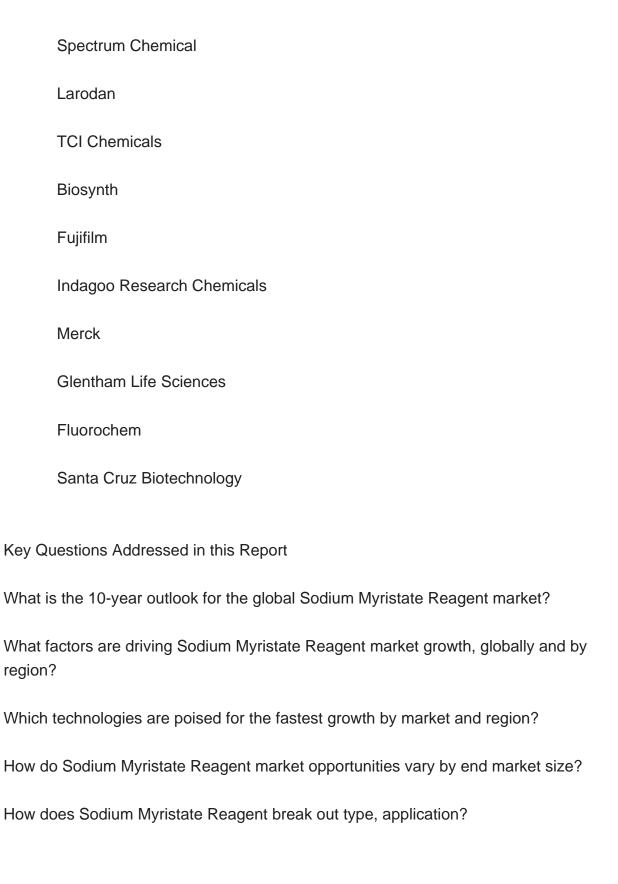
China





The below companies that are profiled have been selected based on inputs gathered from primary experts and analyzing the company's coverage, product portfolio, its market penetration.







Contents

1 SCOPE OF THE REPORT

- 1.1 Market Introduction
- 1.2 Years Considered
- 1.3 Research Objectives
- 1.4 Market Research Methodology
- 1.5 Research Process and Data Source
- 1.6 Economic Indicators
- 1.7 Currency Considered
- 1.8 Market Estimation Caveats

2 EXECUTIVE SUMMARY

- 2.1 World Market Overview
 - 2.1.1 Global Sodium Myristate Reagent Annual Sales 2018-2029
- 2.1.2 World Current & Future Analysis for Sodium Myristate Reagent by Geographic Region, 2018, 2022 & 2029
- 2.1.3 World Current & Future Analysis for Sodium Myristate Reagent by Country/Region, 2018, 2022 & 2029
- 2.2 Sodium Myristate Reagent Segment by Type
 - 2.2.1 Purity 98%
 - 2.2.2 Purity Greater Than 98%
- 2.3 Sodium Myristate Reagent Sales by Type
 - 2.3.1 Global Sodium Myristate Reagent Sales Market Share by Type (2018-2023)
- 2.3.2 Global Sodium Myristate Reagent Revenue and Market Share by Type (2018-2023)
 - 2.3.3 Global Sodium Myristate Reagent Sale Price by Type (2018-2023)
- 2.4 Sodium Myristate Reagent Segment by Application
 - 2.4.1 Laboratory
 - 2.4.2 Research Institutions
 - 2.4.3 Others
- 2.5 Sodium Myristate Reagent Sales by Application
 - 2.5.1 Global Sodium Myristate Reagent Sale Market Share by Application (2018-2023)
- 2.5.2 Global Sodium Myristate Reagent Revenue and Market Share by Application (2018-2023)
 - 2.5.3 Global Sodium Myristate Reagent Sale Price by Application (2018-2023)



3 GLOBAL SODIUM MYRISTATE REAGENT BY COMPANY

- 3.1 Global Sodium Myristate Reagent Breakdown Data by Company
 - 3.1.1 Global Sodium Myristate Reagent Annual Sales by Company (2018-2023)
 - 3.1.2 Global Sodium Myristate Reagent Sales Market Share by Company (2018-2023)
- 3.2 Global Sodium Myristate Reagent Annual Revenue by Company (2018-2023)
 - 3.2.1 Global Sodium Myristate Reagent Revenue by Company (2018-2023)
- 3.2.2 Global Sodium Myristate Reagent Revenue Market Share by Company (2018-2023)
- 3.3 Global Sodium Myristate Reagent Sale Price by Company
- 3.4 Key Manufacturers Sodium Myristate Reagent Producing Area Distribution, Sales Area, Product Type
 - 3.4.1 Key Manufacturers Sodium Myristate Reagent Product Location Distribution
 - 3.4.2 Players Sodium Myristate Reagent Products Offered
- 3.5 Market Concentration Rate Analysis
 - 3.5.1 Competition Landscape Analysis
 - 3.5.2 Concentration Ratio (CR3, CR5 and CR10) & (2018-2023)
- 3.6 New Products and Potential Entrants
- 3.7 Mergers & Acquisitions, Expansion

4 WORLD HISTORIC REVIEW FOR SODIUM MYRISTATE REAGENT BY GEOGRAPHIC REGION

- 4.1 World Historic Sodium Myristate Reagent Market Size by Geographic Region (2018-2023)
- 4.1.1 Global Sodium Myristate Reagent Annual Sales by Geographic Region (2018-2023)
- 4.1.2 Global Sodium Myristate Reagent Annual Revenue by Geographic Region (2018-2023)
- 4.2 World Historic Sodium Myristate Reagent Market Size by Country/Region (2018-2023)
 - 4.2.1 Global Sodium Myristate Reagent Annual Sales by Country/Region (2018-2023)
- 4.2.2 Global Sodium Myristate Reagent Annual Revenue by Country/Region (2018-2023)
- 4.3 Americas Sodium Myristate Reagent Sales Growth
- 4.4 APAC Sodium Myristate Reagent Sales Growth
- 4.5 Europe Sodium Myristate Reagent Sales Growth
- 4.6 Middle East & Africa Sodium Myristate Reagent Sales Growth



5 AMERICAS

- 5.1 Americas Sodium Myristate Reagent Sales by Country
 - 5.1.1 Americas Sodium Myristate Reagent Sales by Country (2018-2023)
 - 5.1.2 Americas Sodium Myristate Reagent Revenue by Country (2018-2023)
- 5.2 Americas Sodium Myristate Reagent Sales by Type
- 5.3 Americas Sodium Myristate Reagent Sales by Application
- 5.4 United States
- 5.5 Canada
- 5.6 Mexico
- 5.7 Brazil

6 APAC

- 6.1 APAC Sodium Myristate Reagent Sales by Region
 - 6.1.1 APAC Sodium Myristate Reagent Sales by Region (2018-2023)
 - 6.1.2 APAC Sodium Myristate Reagent Revenue by Region (2018-2023)
- 6.2 APAC Sodium Myristate Reagent Sales by Type
- 6.3 APAC Sodium Myristate Reagent Sales by Application
- 6.4 China
- 6.5 Japan
- 6.6 South Korea
- 6.7 Southeast Asia
- 6.8 India
- 6.9 Australia
- 6.10 China Taiwan

7 EUROPE

- 7.1 Europe Sodium Myristate Reagent by Country
 - 7.1.1 Europe Sodium Myristate Reagent Sales by Country (2018-2023)
- 7.1.2 Europe Sodium Myristate Reagent Revenue by Country (2018-2023)
- 7.2 Europe Sodium Myristate Reagent Sales by Type
- 7.3 Europe Sodium Myristate Reagent Sales by Application
- 7.4 Germany
- 7.5 France
- 7.6 UK
- 7.7 Italy
- 7.8 Russia



8 MIDDLE EAST & AFRICA

- 8.1 Middle East & Africa Sodium Myristate Reagent by Country
 - 8.1.1 Middle East & Africa Sodium Myristate Reagent Sales by Country (2018-2023)
- 8.1.2 Middle East & Africa Sodium Myristate Reagent Revenue by Country (2018-2023)
- 8.2 Middle East & Africa Sodium Myristate Reagent Sales by Type
- 8.3 Middle East & Africa Sodium Myristate Reagent Sales by Application
- 8.4 Egypt
- 8.5 South Africa
- 8.6 Israel
- 8.7 Turkey
- 8.8 GCC Countries

9 MARKET DRIVERS, CHALLENGES AND TRENDS

- 9.1 Market Drivers & Growth Opportunities
- 9.2 Market Challenges & Risks
- 9.3 Industry Trends

10 MANUFACTURING COST STRUCTURE ANALYSIS

- 10.1 Raw Material and Suppliers
- 10.2 Manufacturing Cost Structure Analysis of Sodium Myristate Reagent
- 10.3 Manufacturing Process Analysis of Sodium Myristate Reagent
- 10.4 Industry Chain Structure of Sodium Myristate Reagent

11 MARKETING, DISTRIBUTORS AND CUSTOMER

- 11.1 Sales Channel
 - 11.1.1 Direct Channels
 - 11.1.2 Indirect Channels
- 11.2 Sodium Myristate Reagent Distributors
- 11.3 Sodium Myristate Reagent Customer

12 WORLD FORECAST REVIEW FOR SODIUM MYRISTATE REAGENT BY GEOGRAPHIC REGION



- 12.1 Global Sodium Myristate Reagent Market Size Forecast by Region
 - 12.1.1 Global Sodium Myristate Reagent Forecast by Region (2024-2029)
- 12.1.2 Global Sodium Myristate Reagent Annual Revenue Forecast by Region (2024-2029)
- 12.2 Americas Forecast by Country
- 12.3 APAC Forecast by Region
- 12.4 Europe Forecast by Country
- 12.5 Middle East & Africa Forecast by Country
- 12.6 Global Sodium Myristate Reagent Forecast by Type
- 12.7 Global Sodium Myristate Reagent Forecast by Application

13 KEY PLAYERS ANALYSIS

- 13.1 Spectrum Chemical
 - 13.1.1 Spectrum Chemical Company Information
- 13.1.2 Spectrum Chemical Sodium Myristate Reagent Product Portfolios and Specifications
- 13.1.3 Spectrum Chemical Sodium Myristate Reagent Sales, Revenue, Price and Gross Margin (2018-2023)
 - 13.1.4 Spectrum Chemical Main Business Overview
 - 13.1.5 Spectrum Chemical Latest Developments
- 13.2 Larodan
 - 13.2.1 Larodan Company Information
 - 13.2.2 Larodan Sodium Myristate Reagent Product Portfolios and Specifications
- 13.2.3 Larodan Sodium Myristate Reagent Sales, Revenue, Price and Gross Margin (2018-2023)
 - 13.2.4 Larodan Main Business Overview
 - 13.2.5 Larodan Latest Developments
- 13.3 TCI Chemicals
 - 13.3.1 TCI Chemicals Company Information
 - 13.3.2 TCI Chemicals Sodium Myristate Reagent Product Portfolios and Specifications
- 13.3.3 TCI Chemicals Sodium Myristate Reagent Sales, Revenue, Price and Gross Margin (2018-2023)
 - 13.3.4 TCI Chemicals Main Business Overview
 - 13.3.5 TCI Chemicals Latest Developments
- 13.4 Biosynth
 - 13.4.1 Biosynth Company Information
 - 13.4.2 Biosynth Sodium Myristate Reagent Product Portfolios and Specifications
- 13.4.3 Biosynth Sodium Myristate Reagent Sales, Revenue, Price and Gross Margin



(2018-2023)

- 13.4.4 Biosynth Main Business Overview
- 13.4.5 Biosynth Latest Developments
- 13.5 Fujifilm
 - 13.5.1 Fujifilm Company Information
- 13.5.2 Fujifilm Sodium Myristate Reagent Product Portfolios and Specifications
- 13.5.3 Fujifilm Sodium Myristate Reagent Sales, Revenue, Price and Gross Margin (2018-2023)
 - 13.5.4 Fujifilm Main Business Overview
 - 13.5.5 Fujifilm Latest Developments
- 13.6 Indagoo Research Chemicals
 - 13.6.1 Indagoo Research Chemicals Company Information
- 13.6.2 Indagoo Research Chemicals Sodium Myristate Reagent Product Portfolios and Specifications
- 13.6.3 Indagoo Research Chemicals Sodium Myristate Reagent Sales, Revenue, Price and Gross Margin (2018-2023)
 - 13.6.4 Indagoo Research Chemicals Main Business Overview
 - 13.6.5 Indagoo Research Chemicals Latest Developments
- 13.7 Merck
 - 13.7.1 Merck Company Information
 - 13.7.2 Merck Sodium Myristate Reagent Product Portfolios and Specifications
- 13.7.3 Merck Sodium Myristate Reagent Sales, Revenue, Price and Gross Margin (2018-2023)
 - 13.7.4 Merck Main Business Overview
 - 13.7.5 Merck Latest Developments
- 13.8 Glentham Life Sciences
 - 13.8.1 Glentham Life Sciences Company Information
- 13.8.2 Glentham Life Sciences Sodium Myristate Reagent Product Portfolios and Specifications
- 13.8.3 Glentham Life Sciences Sodium Myristate Reagent Sales, Revenue, Price and Gross Margin (2018-2023)
 - 13.8.4 Glentham Life Sciences Main Business Overview
 - 13.8.5 Glentham Life Sciences Latest Developments
- 13.9 Fluorochem
 - 13.9.1 Fluorochem Company Information
 - 13.9.2 Fluorochem Sodium Myristate Reagent Product Portfolios and Specifications
- 13.9.3 Fluorochem Sodium Myristate Reagent Sales, Revenue, Price and Gross Margin (2018-2023)
 - 13.9.4 Fluorochem Main Business Overview



- 13.9.5 Fluorochem Latest Developments
- 13.10 Santa Cruz Biotechnology
 - 13.10.1 Santa Cruz Biotechnology Company Information
- 13.10.2 Santa Cruz Biotechnology Sodium Myristate Reagent Product Portfolios and Specifications
- 13.10.3 Santa Cruz Biotechnology Sodium Myristate Reagent Sales, Revenue, Price and Gross Margin (2018-2023)
 - 13.10.4 Santa Cruz Biotechnology Main Business Overview
 - 13.10.5 Santa Cruz Biotechnology Latest Developments

14 RESEARCH FINDINGS AND CONCLUSION



List Of Tables

LIST OF TABLES

- Table 1. Sodium Myristate Reagent Annual Sales CAGR by Geographic Region (2018, 2022 & 2029) & (\$ millions)
- Table 2. Sodium Myristate Reagent Annual Sales CAGR by Country/Region (2018, 2022 & 2029) & (\$ millions)
- Table 3. Major Players of Purity 98%
- Table 4. Major Players of Purity Greater Than 98%
- Table 5. Global Sodium Myristate Reagent Sales by Type (2018-2023) & (G)
- Table 6. Global Sodium Myristate Reagent Sales Market Share by Type (2018-2023)
- Table 7. Global Sodium Myristate Reagent Revenue by Type (2018-2023) & (\$ million)
- Table 8. Global Sodium Myristate Reagent Revenue Market Share by Type (2018-2023)
- Table 9. Global Sodium Myristate Reagent Sale Price by Type (2018-2023) & (US\$/G)
- Table 10. Global Sodium Myristate Reagent Sales by Application (2018-2023) & (G)
- Table 11. Global Sodium Myristate Reagent Sales Market Share by Application (2018-2023)
- Table 12. Global Sodium Myristate Reagent Revenue by Application (2018-2023)
- Table 13. Global Sodium Myristate Reagent Revenue Market Share by Application (2018-2023)
- Table 14. Global Sodium Myristate Reagent Sale Price by Application (2018-2023) & (US\$/G)
- Table 15. Global Sodium Myristate Reagent Sales by Company (2018-2023) & (G)
- Table 16. Global Sodium Myristate Reagent Sales Market Share by Company (2018-2023)
- Table 17. Global Sodium Myristate Reagent Revenue by Company (2018-2023) (\$ Millions)
- Table 18. Global Sodium Myristate Reagent Revenue Market Share by Company (2018-2023)
- Table 19. Global Sodium Myristate Reagent Sale Price by Company (2018-2023) & (US\$/G)
- Table 20. Key Manufacturers Sodium Myristate Reagent Producing Area Distribution and Sales Area
- Table 21. Players Sodium Myristate Reagent Products Offered
- Table 22. Sodium Myristate Reagent Concentration Ratio (CR3, CR5 and CR10) & (2018-2023)
- Table 23. New Products and Potential Entrants
- Table 24. Mergers & Acquisitions, Expansion



- Table 25. Global Sodium Myristate Reagent Sales by Geographic Region (2018-2023) & (G)
- Table 26. Global Sodium Myristate Reagent Sales Market Share Geographic Region (2018-2023)
- Table 27. Global Sodium Myristate Reagent Revenue by Geographic Region (2018-2023) & (\$ millions)
- Table 28. Global Sodium Myristate Reagent Revenue Market Share by Geographic Region (2018-2023)
- Table 29. Global Sodium Myristate Reagent Sales by Country/Region (2018-2023) & (G)
- Table 30. Global Sodium Myristate Reagent Sales Market Share by Country/Region (2018-2023)
- Table 31. Global Sodium Myristate Reagent Revenue by Country/Region (2018-2023) & (\$ millions)
- Table 32. Global Sodium Myristate Reagent Revenue Market Share by Country/Region (2018-2023)
- Table 33. Americas Sodium Myristate Reagent Sales by Country (2018-2023) & (G)
- Table 34. Americas Sodium Myristate Reagent Sales Market Share by Country (2018-2023)
- Table 35. Americas Sodium Myristate Reagent Revenue by Country (2018-2023) & (\$ Millions)
- Table 36. Americas Sodium Myristate Reagent Revenue Market Share by Country (2018-2023)
- Table 37. Americas Sodium Myristate Reagent Sales by Type (2018-2023) & (G)
- Table 38. Americas Sodium Myristate Reagent Sales by Application (2018-2023) & (G)
- Table 39. APAC Sodium Myristate Reagent Sales by Region (2018-2023) & (G)
- Table 40. APAC Sodium Myristate Reagent Sales Market Share by Region (2018-2023)
- Table 41. APAC Sodium Myristate Reagent Revenue by Region (2018-2023) & (\$ Millions)
- Table 42. APAC Sodium Myristate Reagent Revenue Market Share by Region (2018-2023)
- Table 43. APAC Sodium Myristate Reagent Sales by Type (2018-2023) & (G)
- Table 44. APAC Sodium Myristate Reagent Sales by Application (2018-2023) & (G)
- Table 45. Europe Sodium Myristate Reagent Sales by Country (2018-2023) & (G)
- Table 46. Europe Sodium Myristate Reagent Sales Market Share by Country (2018-2023)
- Table 47. Europe Sodium Myristate Reagent Revenue by Country (2018-2023) & (\$ Millions)
- Table 48. Europe Sodium Myristate Reagent Revenue Market Share by Country



(2018-2023)

Table 49. Europe Sodium Myristate Reagent Sales by Type (2018-2023) & (G)

Table 50. Europe Sodium Myristate Reagent Sales by Application (2018-2023) & (G)

Table 51. Middle East & Africa Sodium Myristate Reagent Sales by Country (2018-2023) & (G)

Table 52. Middle East & Africa Sodium Myristate Reagent Sales Market Share by Country (2018-2023)

Table 53. Middle East & Africa Sodium Myristate Reagent Revenue by Country (2018-2023) & (\$ Millions)

Table 54. Middle East & Africa Sodium Myristate Reagent Revenue Market Share by Country (2018-2023)

Table 55. Middle East & Africa Sodium Myristate Reagent Sales by Type (2018-2023) & (G)

Table 56. Middle East & Africa Sodium Myristate Reagent Sales by Application (2018-2023) & (G)

Table 57. Key Market Drivers & Growth Opportunities of Sodium Myristate Reagent

Table 58. Key Market Challenges & Risks of Sodium Myristate Reagent

Table 59. Key Industry Trends of Sodium Myristate Reagent

Table 60. Sodium Myristate Reagent Raw Material

Table 61. Key Suppliers of Raw Materials

Table 62. Sodium Myristate Reagent Distributors List

Table 63. Sodium Myristate Reagent Customer List

Table 64. Global Sodium Myristate Reagent Sales Forecast by Region (2024-2029) & (G)

Table 65. Global Sodium Myristate Reagent Revenue Forecast by Region (2024-2029) & (\$ millions)

Table 66. Americas Sodium Myristate Reagent Sales Forecast by Country (2024-2029) & (G)

Table 67. Americas Sodium Myristate Reagent Revenue Forecast by Country (2024-2029) & (\$ millions)

Table 68. APAC Sodium Myristate Reagent Sales Forecast by Region (2024-2029) & (G)

Table 69. APAC Sodium Myristate Reagent Revenue Forecast by Region (2024-2029) & (\$ millions)

Table 70. Europe Sodium Myristate Reagent Sales Forecast by Country (2024-2029) & (G)

Table 71. Europe Sodium Myristate Reagent Revenue Forecast by Country (2024-2029) & (\$ millions)

Table 72. Middle East & Africa Sodium Myristate Reagent Sales Forecast by Country



(2024-2029) & (G)

Table 73. Middle East & Africa Sodium Myristate Reagent Revenue Forecast by Country (2024-2029) & (\$ millions)

Table 74. Global Sodium Myristate Reagent Sales Forecast by Type (2024-2029) & (G)

Table 75. Global Sodium Myristate Reagent Revenue Forecast by Type (2024-2029) & (\$ Millions)

Table 76. Global Sodium Myristate Reagent Sales Forecast by Application (2024-2029) & (G)

Table 77. Global Sodium Myristate Reagent Revenue Forecast by Application (2024-2029) & (\$ Millions)

Table 78. Spectrum Chemical Basic Information, Sodium Myristate Reagent Manufacturing Base, Sales Area and Its Competitors

Table 79. Spectrum Chemical Sodium Myristate Reagent Product Portfolios and Specifications

Table 80. Spectrum Chemical Sodium Myristate Reagent Sales (G), Revenue (\$ Million), Price (US\$/G) and Gross Margin (2018-2023)

Table 81. Spectrum Chemical Main Business

Table 82. Spectrum Chemical Latest Developments

Table 83. Larodan Basic Information, Sodium Myristate Reagent Manufacturing Base, Sales Area and Its Competitors

Table 84. Larodan Sodium Myristate Reagent Product Portfolios and Specifications

Table 85. Larodan Sodium Myristate Reagent Sales (G), Revenue (\$ Million), Price (US\$/G) and Gross Margin (2018-2023)

Table 86. Larodan Main Business

Table 87. Larodan Latest Developments

Table 88. TCI Chemicals Basic Information, Sodium Myristate Reagent Manufacturing Base, Sales Area and Its Competitors

Table 89. TCI Chemicals Sodium Myristate Reagent Product Portfolios and Specifications

Table 90. TCI Chemicals Sodium Myristate Reagent Sales (G), Revenue (\$ Million),

Price (US\$/G) and Gross Margin (2018-2023)

Table 91. TCI Chemicals Main Business

Table 92. TCI Chemicals Latest Developments

Table 93. Biosynth Basic Information, Sodium Myristate Reagent Manufacturing Base, Sales Area and Its Competitors

Table 94. Biosynth Sodium Myristate Reagent Product Portfolios and Specifications

Table 95. Biosynth Sodium Myristate Reagent Sales (G), Revenue (\$ Million), Price

(US\$/G) and Gross Margin (2018-2023)

Table 96. Biosynth Main Business



Table 97. Biosynth Latest Developments

Table 98. Fujifilm Basic Information, Sodium Myristate Reagent Manufacturing Base, Sales Area and Its Competitors

Table 99. Fujifilm Sodium Myristate Reagent Product Portfolios and Specifications

Table 100. Fujifilm Sodium Myristate Reagent Sales (G), Revenue (\$ Million), Price (US\$/G) and Gross Margin (2018-2023)

Table 101. Fujifilm Main Business

Table 102. Fujifilm Latest Developments

Table 103. Indagoo Research Chemicals Basic Information, Sodium Myristate Reagent Manufacturing Base, Sales Area and Its Competitors

Table 104. Indagoo Research Chemicals Sodium Myristate Reagent Product Portfolios and Specifications

Table 105. Indagoo Research Chemicals Sodium Myristate Reagent Sales (G),

Revenue (\$ Million), Price (US\$/G) and Gross Margin (2018-2023)

Table 106. Indagoo Research Chemicals Main Business

Table 107. Indagoo Research Chemicals Latest Developments

Table 108. Merck Basic Information, Sodium Myristate Reagent Manufacturing Base, Sales Area and Its Competitors

Table 109. Merck Sodium Myristate Reagent Product Portfolios and Specifications

Table 110. Merck Sodium Myristate Reagent Sales (G), Revenue (\$ Million), Price (US\$/G) and Gross Margin (2018-2023)

Table 111. Merck Main Business

Table 112. Merck Latest Developments

Table 113. Glentham Life Sciences Basic Information, Sodium Myristate Reagent Manufacturing Base, Sales Area and Its Competitors

Table 114. Glentham Life Sciences Sodium Myristate Reagent Product Portfolios and Specifications

Table 115. Glentham Life Sciences Sodium Myristate Reagent Sales (G), Revenue (\$ Million), Price (US\$/G) and Gross Margin (2018-2023)

Table 116. Glentham Life Sciences Main Business

Table 117. Glentham Life Sciences Latest Developments

Table 118. Fluorochem Basic Information, Sodium Myristate Reagent Manufacturing

Base, Sales Area and Its Competitors

Table 119. Fluorochem Sodium Myristate Reagent Product Portfolios and Specifications

Table 120. Fluorochem Sodium Myristate Reagent Sales (G), Revenue (\$ Million), Price (US\$/G) and Gross Margin (2018-2023)

Table 121. Fluorochem Main Business

Table 122. Fluorochem Latest Developments

Table 123. Santa Cruz Biotechnology Basic Information, Sodium Myristate Reagent



Manufacturing Base, Sales Area and Its Competitors

Table 124. Santa Cruz Biotechnology Sodium Myristate Reagent Product Portfolios and Specifications

Table 125. Santa Cruz Biotechnology Sodium Myristate Reagent Sales (G), Revenue (\$ Million), Price (US\$/G) and Gross Margin (2018-2023)

Table 126. Santa Cruz Biotechnology Main Business

Table 127. Santa Cruz Biotechnology Latest Developments



List Of Figures

LIST OF FIGURES

- Figure 1. Picture of Sodium Myristate Reagent
- Figure 2. Sodium Myristate Reagent Report Years Considered
- Figure 3. Research Objectives
- Figure 4. Research Methodology
- Figure 5. Research Process and Data Source
- Figure 6. Global Sodium Myristate Reagent Sales Growth Rate 2018-2029 (G)
- Figure 7. Global Sodium Myristate Reagent Revenue Growth Rate 2018-2029 (\$ Millions)
- Figure 8. Sodium Myristate Reagent Sales by Region (2018, 2022 & 2029) & (\$ Millions)
- Figure 9. Product Picture of Purity 98%
- Figure 10. Product Picture of Purity Greater Than 98%
- Figure 11. Global Sodium Myristate Reagent Sales Market Share by Type in 2022
- Figure 12. Global Sodium Myristate Reagent Revenue Market Share by Type (2018-2023)
- Figure 13. Sodium Myristate Reagent Consumed in Laboratory
- Figure 14. Global Sodium Myristate Reagent Market: Laboratory (2018-2023) & (G)
- Figure 15. Sodium Myristate Reagent Consumed in Research Institutions
- Figure 16. Global Sodium Myristate Reagent Market: Research Institutions (2018-2023) & (G)
- Figure 17. Sodium Myristate Reagent Consumed in Others
- Figure 18. Global Sodium Myristate Reagent Market: Others (2018-2023) & (G)
- Figure 19. Global Sodium Myristate Reagent Sales Market Share by Application (2022)
- Figure 20. Global Sodium Myristate Reagent Revenue Market Share by Application in 2022
- Figure 21. Sodium Myristate Reagent Sales Market by Company in 2022 (G)
- Figure 22. Global Sodium Myristate Reagent Sales Market Share by Company in 2022
- Figure 23. Sodium Myristate Reagent Revenue Market by Company in 2022 (\$ Million)
- Figure 24. Global Sodium Myristate Reagent Revenue Market Share by Company in 2022
- Figure 25. Global Sodium Myristate Reagent Sales Market Share by Geographic Region (2018-2023)
- Figure 26. Global Sodium Myristate Reagent Revenue Market Share by Geographic Region in 2022
- Figure 27. Americas Sodium Myristate Reagent Sales 2018-2023 (G)



- Figure 28. Americas Sodium Myristate Reagent Revenue 2018-2023 (\$ Millions)
- Figure 29. APAC Sodium Myristate Reagent Sales 2018-2023 (G)
- Figure 30. APAC Sodium Myristate Reagent Revenue 2018-2023 (\$ Millions)
- Figure 31. Europe Sodium Myristate Reagent Sales 2018-2023 (G)
- Figure 32. Europe Sodium Myristate Reagent Revenue 2018-2023 (\$ Millions)
- Figure 33. Middle East & Africa Sodium Myristate Reagent Sales 2018-2023 (G)
- Figure 34. Middle East & Africa Sodium Myristate Reagent Revenue 2018-2023 (\$ Millions)
- Figure 35. Americas Sodium Myristate Reagent Sales Market Share by Country in 2022
- Figure 36. Americas Sodium Myristate Reagent Revenue Market Share by Country in 2022
- Figure 37. Americas Sodium Myristate Reagent Sales Market Share by Type (2018-2023)
- Figure 38. Americas Sodium Myristate Reagent Sales Market Share by Application (2018-2023)
- Figure 39. United States Sodium Myristate Reagent Revenue Growth 2018-2023 (\$ Millions)
- Figure 40. Canada Sodium Myristate Reagent Revenue Growth 2018-2023 (\$ Millions)
- Figure 41. Mexico Sodium Myristate Reagent Revenue Growth 2018-2023 (\$ Millions)
- Figure 42. Brazil Sodium Myristate Reagent Revenue Growth 2018-2023 (\$ Millions)
- Figure 43. APAC Sodium Myristate Reagent Sales Market Share by Region in 2022.
- Figure 44. APAC Sodium Myristate Reagent Revenue Market Share by Regions in 2022
- Figure 45. APAC Sodium Myristate Reagent Sales Market Share by Type (2018-2023)
- Figure 46. APAC Sodium Myristate Reagent Sales Market Share by Application (2018-2023)
- Figure 47. China Sodium Myristate Reagent Revenue Growth 2018-2023 (\$ Millions)
- Figure 48. Japan Sodium Myristate Reagent Revenue Growth 2018-2023 (\$ Millions)
- Figure 49. South Korea Sodium Myristate Reagent Revenue Growth 2018-2023 (\$ Millions)
- Figure 50. Southeast Asia Sodium Myristate Reagent Revenue Growth 2018-2023 (\$ Millions)
- Figure 51. India Sodium Myristate Reagent Revenue Growth 2018-2023 (\$ Millions)
- Figure 52. Australia Sodium Myristate Reagent Revenue Growth 2018-2023 (\$ Millions)
- Figure 53. China Taiwan Sodium Myristate Reagent Revenue Growth 2018-2023 (\$ Millions)
- Figure 54. Europe Sodium Myristate Reagent Sales Market Share by Country in 2022
- Figure 55. Europe Sodium Myristate Reagent Revenue Market Share by Country in 2022
- Figure 56. Europe Sodium Myristate Reagent Sales Market Share by Type (2018-2023)



- Figure 57. Europe Sodium Myristate Reagent Sales Market Share by Application (2018-2023)
- Figure 58. Germany Sodium Myristate Reagent Revenue Growth 2018-2023 (\$ Millions)
- Figure 59. France Sodium Myristate Reagent Revenue Growth 2018-2023 (\$ Millions)
- Figure 60. UK Sodium Myristate Reagent Revenue Growth 2018-2023 (\$ Millions)
- Figure 61. Italy Sodium Myristate Reagent Revenue Growth 2018-2023 (\$ Millions)
- Figure 62. Russia Sodium Myristate Reagent Revenue Growth 2018-2023 (\$ Millions)
- Figure 63. Middle East & Africa Sodium Myristate Reagent Sales Market Share by Country in 2022
- Figure 64. Middle East & Africa Sodium Myristate Reagent Revenue Market Share by Country in 2022
- Figure 65. Middle East & Africa Sodium Myristate Reagent Sales Market Share by Type (2018-2023)
- Figure 66. Middle East & Africa Sodium Myristate Reagent Sales Market Share by Application (2018-2023)
- Figure 67. Egypt Sodium Myristate Reagent Revenue Growth 2018-2023 (\$ Millions)
- Figure 68. South Africa Sodium Myristate Reagent Revenue Growth 2018-2023 (\$ Millions)
- Figure 69. Israel Sodium Myristate Reagent Revenue Growth 2018-2023 (\$ Millions)
- Figure 70. Turkey Sodium Myristate Reagent Revenue Growth 2018-2023 (\$ Millions)
- Figure 71. GCC Country Sodium Myristate Reagent Revenue Growth 2018-2023 (\$ Millions)
- Figure 72. Manufacturing Cost Structure Analysis of Sodium Myristate Reagent in 2022
- Figure 73. Manufacturing Process Analysis of Sodium Myristate Reagent
- Figure 74. Industry Chain Structure of Sodium Myristate Reagent
- Figure 75. Channels of Distribution
- Figure 76. Global Sodium Myristate Reagent Sales Market Forecast by Region (2024-2029)
- Figure 77. Global Sodium Myristate Reagent Revenue Market Share Forecast by Region (2024-2029)
- Figure 78. Global Sodium Myristate Reagent Sales Market Share Forecast by Type (2024-2029)
- Figure 79. Global Sodium Myristate Reagent Revenue Market Share Forecast by Type (2024-2029)
- Figure 80. Global Sodium Myristate Reagent Sales Market Share Forecast by Application (2024-2029)
- Figure 81. Global Sodium Myristate Reagent Revenue Market Share Forecast by Application (2024-2029)



I would like to order

Product name: Global Sodium Myristate Reagent Market Growth 2023-2029

Product link: https://marketpublishers.com/r/GFDE026A5D00EN.html

Price: US\$ 3,660.00 (Single User License / Electronic Delivery)

If you want to order Corporate License or Hard Copy, please, contact our Customer

Service:

info@marketpublishers.com

Payment

To pay by Credit Card (Visa, MasterCard, American Express, PayPal), please, click button on product page https://marketpublishers.com/r/GFDE026A5D00EN.html

To pay by Wire Transfer, please, fill in your contact details in the form below:

First name:	
Last name:	
Email:	
Company:	
Address:	
City:	
Zip code:	
Country:	
Tel:	
Fax:	
Your message:	
	**All fields are required
	Custumer signature

Please, note that by ordering from marketpublishers.com you are agreeing to our Terms & Conditions at https://marketpublishers.com/docs/terms.html

To place an order via fax simply print this form, fill in the information below and fax the completed form to +44 20 7900 3970