

Global Sodium Citrate ESR Test Tube Market Growth 2023-2029

https://marketpublishers.com/r/G01229D81069EN.html

Date: November 2023

Pages: 129

Price: US\$ 3,660.00 (Single User License)

ID: G01229D81069EN

Abstracts

The report requires updating with new data and is sent in 48 hours after order is placed.

According to our LPI (LP Information) latest study, the global Sodium Citrate ESR Test Tube market size was valued at US\$ 112.5 million in 2022. With growing demand in downstream market, the Sodium Citrate ESR Test Tube is forecast to a readjusted size of US\$ 149.5 million by 2029 with a CAGR of 4.1% during review period.

The research report highlights the growth potential of the global Sodium Citrate ESR Test Tube market. Sodium Citrate ESR Test Tube are expected to show stable growth in the future market. However, product differentiation, reducing costs, and supply chain optimization remain crucial for the widespread adoption of Sodium Citrate ESR Test Tube. Market players need to invest in research and development, forge strategic partnerships, and align their offerings with evolving consumer preferences to capitalize on the immense opportunities presented by the Sodium Citrate ESR Test Tube market.

ESR Tube is specially used in blood collection and anticoagulation for Automated Erythrocyte Sedimentation Rate Analyzers sedimentation rate test with the mixing ratio of sodium citrate and blood is 1:4.

According to our research, the global market for medical devices is estimated at US\$ 603 billion in the year 2023, and will be growing at a CAGR of 5% during next six years. The global healthcare spending contributes to occupy 10% of the global GDP and is continuously rising in recent years due to the increasing health needs of the aging population, the growing prevalence of chronic and infectious diseases and the expansion of emerging markets. The medical devices market plays a significant role in the healthcare industry. The market is driven by several factors, including the increasing



demand for advanced healthcare services globally, advancements in medical technology, growing geriatric population, rising healthcare expenditure, and increasing awareness about early disease diagnosis and treatment.

Key Features:

The report on Sodium Citrate ESR Test Tube market reflects various aspects and provide valuable insights into the industry.

Market Size and Growth: The research report provide an overview of the current size and growth of the Sodium Citrate ESR Test Tube market. It may include historical data, market segmentation by Type (e.g., 1.6ml, 2.4ml), and regional breakdowns.

Market Drivers and Challenges: The report can identify and analyse the factors driving the growth of the Sodium Citrate ESR Test Tube market, such as government regulations, environmental concerns, technological advancements, and changing consumer preferences. It can also highlight the challenges faced by the industry, including infrastructure limitations, range anxiety, and high upfront costs.

Competitive Landscape: The research report provides analysis of the competitive landscape within the Sodium Citrate ESR Test Tube market. It includes profiles of key players, their market share, strategies, and product offerings. The report can also highlight emerging players and their potential impact on the market.

Technological Developments: The research report can delve into the latest technological developments in the Sodium Citrate ESR Test Tube industry. This include advancements in Sodium Citrate ESR Test Tube technology, Sodium Citrate ESR Test Tube new entrants, Sodium Citrate ESR Test Tube new investment, and other innovations that are shaping the future of Sodium Citrate ESR Test Tube.

Downstream Procumbent Preference: The report can shed light on customer procumbent behaviour and adoption trends in the Sodium Citrate ESR Test Tube market. It includes factors influencing customer 'purchasing decisions, preferences for Sodium Citrate ESR Test Tube product.

Government Policies and Incentives: The research report analyse the impact of government policies and incentives on the Sodium Citrate ESR Test Tube market. This may include an assessment of regulatory frameworks, subsidies, tax incentives, and other measures aimed at promoting Sodium Citrate ESR Test Tube market. The report



also evaluates the effectiveness of these policies in driving market growth.

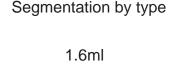
Environmental Impact and Sustainability: The research report assess the environmental impact and sustainability aspects of the Sodium Citrate ESR Test Tube market.

Market Forecasts and Future Outlook: Based on the analysis conducted, the research report provide market forecasts and outlook for the Sodium Citrate ESR Test Tube industry. This includes projections of market size, growth rates, regional trends, and predictions on technological advancements and policy developments.

Recommendations and Opportunities: The report conclude with recommendations for industry stakeholders, policymakers, and investors. It highlights potential opportunities for market players to capitalize on emerging trends, overcome challenges, and contribute to the growth and development of the Sodium Citrate ESR Test Tube market.

Market Segmentation:

Sodium Citrate ESR Test Tube market is split by Type and by Application. For the period 2018-2029, the growth among segments provides accurate calculations and forecasts for consumption value by Type, and by Application in terms of volume and value.



2.4ml

3.2ml

Other

Segmentation by application

Hospital

Laboratory



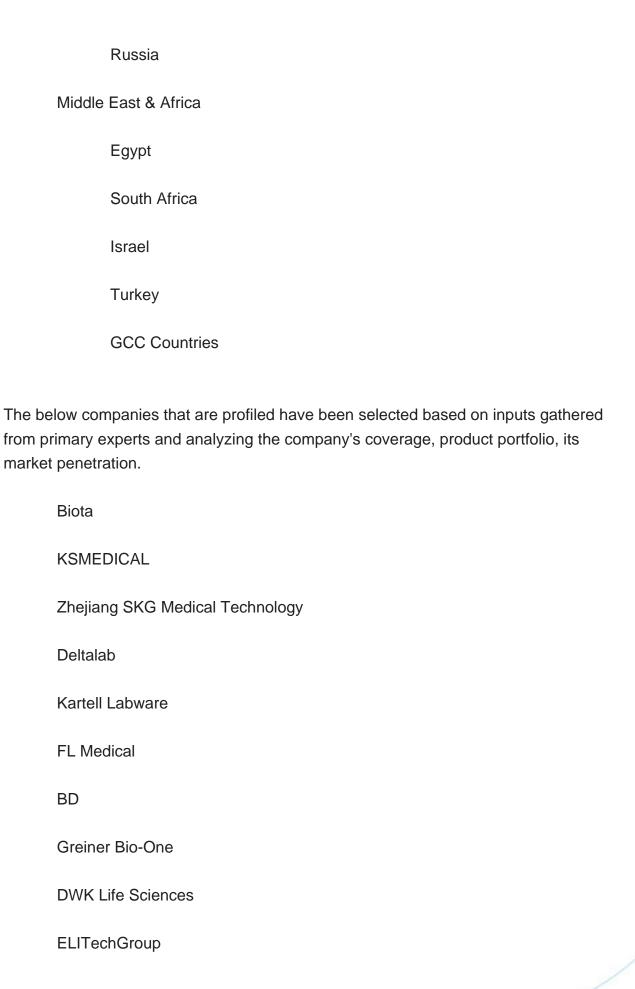
Other

This report a	also s	splits	the	market	by	region:
---------------	--------	--------	-----	--------	----	---------

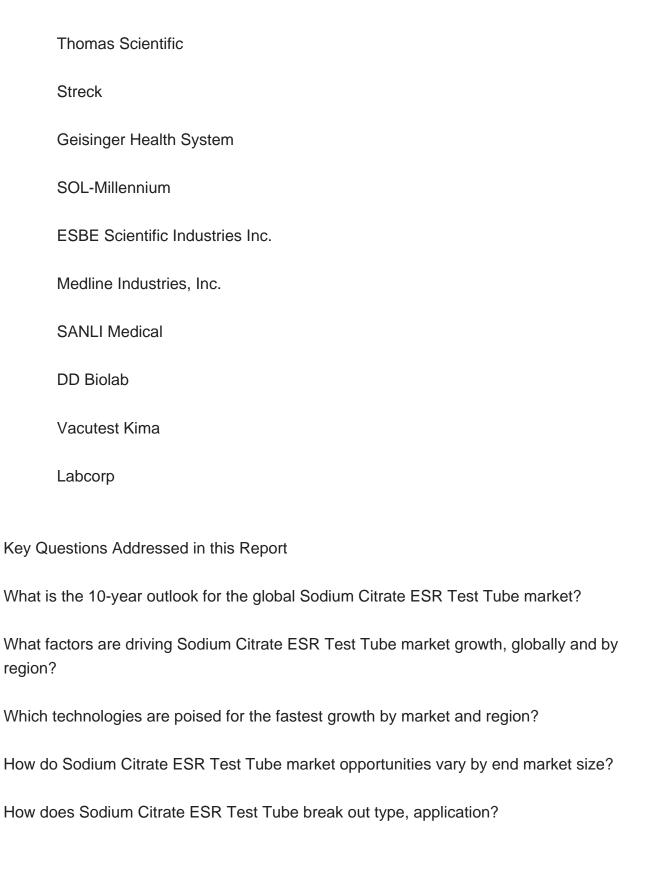
nis report also splits the market by region:		
Americas		
	United States	
	Canada	
	Mexico	
	Brazil	
APAC		
	China	
	Japan	
	Korea	
	Southeast Asia	
	India	
	Australia	
Europe		
	Germany	
	France	
	UK	

Italy











Contents

1 SCOPE OF THE REPORT

- 1.1 Market Introduction
- 1.2 Years Considered
- 1.3 Research Objectives
- 1.4 Market Research Methodology
- 1.5 Research Process and Data Source
- 1.6 Economic Indicators
- 1.7 Currency Considered
- 1.8 Market Estimation Caveats

2 EXECUTIVE SUMMARY

- 2.1 World Market Overview
 - 2.1.1 Global Sodium Citrate ESR Test Tube Annual Sales 2018-2029
- 2.1.2 World Current & Future Analysis for Sodium Citrate ESR Test Tube by Geographic Region, 2018, 2022 & 2029
- 2.1.3 World Current & Future Analysis for Sodium Citrate ESR Test Tube by Country/Region, 2018, 2022 & 2029
- 2.2 Sodium Citrate ESR Test Tube Segment by Type
 - 2.2.1 1.6ml
 - 2.2.2 2.4ml
 - 2.2.3 3.2ml
 - 2.2.4 Other
- 2.3 Sodium Citrate ESR Test Tube Sales by Type
 - 2.3.1 Global Sodium Citrate ESR Test Tube Sales Market Share by Type (2018-2023)
- 2.3.2 Global Sodium Citrate ESR Test Tube Revenue and Market Share by Type (2018-2023)
 - 2.3.3 Global Sodium Citrate ESR Test Tube Sale Price by Type (2018-2023)
- 2.4 Sodium Citrate ESR Test Tube Segment by Application
 - 2.4.1 Hospital
 - 2.4.2 Laboratory
 - 2.4.3 Other
- 2.5 Sodium Citrate ESR Test Tube Sales by Application
- 2.5.1 Global Sodium Citrate ESR Test Tube Sale Market Share by Application (2018-2023)
- 2.5.2 Global Sodium Citrate ESR Test Tube Revenue and Market Share by Application



(2018-2023)

2.5.3 Global Sodium Citrate ESR Test Tube Sale Price by Application (2018-2023)

3 GLOBAL SODIUM CITRATE ESR TEST TUBE BY COMPANY

- 3.1 Global Sodium Citrate ESR Test Tube Breakdown Data by Company
- 3.1.1 Global Sodium Citrate ESR Test Tube Annual Sales by Company (2018-2023)
- 3.1.2 Global Sodium Citrate ESR Test Tube Sales Market Share by Company (2018-2023)
- 3.2 Global Sodium Citrate ESR Test Tube Annual Revenue by Company (2018-2023)
 - 3.2.1 Global Sodium Citrate ESR Test Tube Revenue by Company (2018-2023)
- 3.2.2 Global Sodium Citrate ESR Test Tube Revenue Market Share by Company (2018-2023)
- 3.3 Global Sodium Citrate ESR Test Tube Sale Price by Company
- 3.4 Key Manufacturers Sodium Citrate ESR Test Tube Producing Area Distribution, Sales Area, Product Type
- 3.4.1 Key Manufacturers Sodium Citrate ESR Test Tube Product Location Distribution
- 3.4.2 Players Sodium Citrate ESR Test Tube Products Offered
- 3.5 Market Concentration Rate Analysis
 - 3.5.1 Competition Landscape Analysis
 - 3.5.2 Concentration Ratio (CR3, CR5 and CR10) & (2018-2023)
- 3.6 New Products and Potential Entrants
- 3.7 Mergers & Acquisitions, Expansion

4 WORLD HISTORIC REVIEW FOR SODIUM CITRATE ESR TEST TUBE BY GEOGRAPHIC REGION

- 4.1 World Historic Sodium Citrate ESR Test Tube Market Size by Geographic Region (2018-2023)
- 4.1.1 Global Sodium Citrate ESR Test Tube Annual Sales by Geographic Region (2018-2023)
- 4.1.2 Global Sodium Citrate ESR Test Tube Annual Revenue by Geographic Region (2018-2023)
- 4.2 World Historic Sodium Citrate ESR Test Tube Market Size by Country/Region (2018-2023)
- 4.2.1 Global Sodium Citrate ESR Test Tube Annual Sales by Country/Region (2018-2023)
- 4.2.2 Global Sodium Citrate ESR Test Tube Annual Revenue by Country/Region (2018-2023)



- 4.3 Americas Sodium Citrate ESR Test Tube Sales Growth
- 4.4 APAC Sodium Citrate ESR Test Tube Sales Growth
- 4.5 Europe Sodium Citrate ESR Test Tube Sales Growth
- 4.6 Middle East & Africa Sodium Citrate ESR Test Tube Sales Growth

5 AMERICAS

- 5.1 Americas Sodium Citrate ESR Test Tube Sales by Country
 - 5.1.1 Americas Sodium Citrate ESR Test Tube Sales by Country (2018-2023)
 - 5.1.2 Americas Sodium Citrate ESR Test Tube Revenue by Country (2018-2023)
- 5.2 Americas Sodium Citrate ESR Test Tube Sales by Type
- 5.3 Americas Sodium Citrate ESR Test Tube Sales by Application
- 5.4 United States
- 5.5 Canada
- 5.6 Mexico
- 5.7 Brazil

6 APAC

- 6.1 APAC Sodium Citrate ESR Test Tube Sales by Region
 - 6.1.1 APAC Sodium Citrate ESR Test Tube Sales by Region (2018-2023)
 - 6.1.2 APAC Sodium Citrate ESR Test Tube Revenue by Region (2018-2023)
- 6.2 APAC Sodium Citrate ESR Test Tube Sales by Type
- 6.3 APAC Sodium Citrate ESR Test Tube Sales by Application
- 6.4 China
- 6.5 Japan
- 6.6 South Korea
- 6.7 Southeast Asia
- 6.8 India
- 6.9 Australia
- 6.10 China Taiwan

7 EUROPE

- 7.1 Europe Sodium Citrate ESR Test Tube by Country
- 7.1.1 Europe Sodium Citrate ESR Test Tube Sales by Country (2018-2023)
- 7.1.2 Europe Sodium Citrate ESR Test Tube Revenue by Country (2018-2023)
- 7.2 Europe Sodium Citrate ESR Test Tube Sales by Type
- 7.3 Europe Sodium Citrate ESR Test Tube Sales by Application



- 7.4 Germany
- 7.5 France
- 7.6 UK
- 7.7 Italy
- 7.8 Russia

8 MIDDLE EAST & AFRICA

- 8.1 Middle East & Africa Sodium Citrate ESR Test Tube by Country
- 8.1.1 Middle East & Africa Sodium Citrate ESR Test Tube Sales by Country (2018-2023)
- 8.1.2 Middle East & Africa Sodium Citrate ESR Test Tube Revenue by Country (2018-2023)
- 8.2 Middle East & Africa Sodium Citrate ESR Test Tube Sales by Type
- 8.3 Middle East & Africa Sodium Citrate ESR Test Tube Sales by Application
- 8.4 Egypt
- 8.5 South Africa
- 8.6 Israel
- 8.7 Turkey
- 8.8 GCC Countries

9 MARKET DRIVERS, CHALLENGES AND TRENDS

- 9.1 Market Drivers & Growth Opportunities
- 9.2 Market Challenges & Risks
- 9.3 Industry Trends

10 MANUFACTURING COST STRUCTURE ANALYSIS

- 10.1 Raw Material and Suppliers
- 10.2 Manufacturing Cost Structure Analysis of Sodium Citrate ESR Test Tube
- 10.3 Manufacturing Process Analysis of Sodium Citrate ESR Test Tube
- 10.4 Industry Chain Structure of Sodium Citrate ESR Test Tube

11 MARKETING, DISTRIBUTORS AND CUSTOMER

- 11.1 Sales Channel
 - 11.1.1 Direct Channels
 - 11.1.2 Indirect Channels



- 11.2 Sodium Citrate ESR Test Tube Distributors
- 11.3 Sodium Citrate ESR Test Tube Customer

12 WORLD FORECAST REVIEW FOR SODIUM CITRATE ESR TEST TUBE BY GEOGRAPHIC REGION

- 12.1 Global Sodium Citrate ESR Test Tube Market Size Forecast by Region
- 12.1.1 Global Sodium Citrate ESR Test Tube Forecast by Region (2024-2029)
- 12.1.2 Global Sodium Citrate ESR Test Tube Annual Revenue Forecast by Region (2024-2029)
- 12.2 Americas Forecast by Country
- 12.3 APAC Forecast by Region
- 12.4 Europe Forecast by Country
- 12.5 Middle East & Africa Forecast by Country
- 12.6 Global Sodium Citrate ESR Test Tube Forecast by Type
- 12.7 Global Sodium Citrate ESR Test Tube Forecast by Application

13 KEY PLAYERS ANALYSIS

- 13.1 Biota
 - 13.1.1 Biota Company Information
 - 13.1.2 Biota Sodium Citrate ESR Test Tube Product Portfolios and Specifications
- 13.1.3 Biota Sodium Citrate ESR Test Tube Sales, Revenue, Price and Gross Margin (2018-2023)
 - 13.1.4 Biota Main Business Overview
 - 13.1.5 Biota Latest Developments
- 13.2 KSMEDICAL
 - 13.2.1 KSMEDICAL Company Information
- 13.2.2 KSMEDICAL Sodium Citrate ESR Test Tube Product Portfolios and Specifications
- 13.2.3 KSMEDICAL Sodium Citrate ESR Test Tube Sales, Revenue, Price and Gross Margin (2018-2023)
 - 13.2.4 KSMEDICAL Main Business Overview
 - 13.2.5 KSMEDICAL Latest Developments
- 13.3 Zhejiang SKG Medical Technology
 - 13.3.1 Zhejiang SKG Medical Technology Company Information
- 13.3.2 Zhejiang SKG Medical Technology Sodium Citrate ESR Test Tube Product Portfolios and Specifications
 - 13.3.3 Zhejiang SKG Medical Technology Sodium Citrate ESR Test Tube Sales,



- Revenue, Price and Gross Margin (2018-2023)
 - 13.3.4 Zhejiang SKG Medical Technology Main Business Overview
 - 13.3.5 Zhejiang SKG Medical Technology Latest Developments
- 13.4 Deltalab
 - 13.4.1 Deltalab Company Information
- 13.4.2 Deltalab Sodium Citrate ESR Test Tube Product Portfolios and Specifications
- 13.4.3 Deltalab Sodium Citrate ESR Test Tube Sales, Revenue, Price and Gross
- Margin (2018-2023)
 - 13.4.4 Deltalab Main Business Overview
 - 13.4.5 Deltalab Latest Developments
- 13.5 Kartell Labware
 - 13.5.1 Kartell Labware Company Information
- 13.5.2 Kartell Labware Sodium Citrate ESR Test Tube Product Portfolios and Specifications
- 13.5.3 Kartell Labware Sodium Citrate ESR Test Tube Sales, Revenue, Price and Gross Margin (2018-2023)
 - 13.5.4 Kartell Labware Main Business Overview
 - 13.5.5 Kartell Labware Latest Developments
- 13.6 FL Medical
 - 13.6.1 FL Medical Company Information
- 13.6.2 FL Medical Sodium Citrate ESR Test Tube Product Portfolios and Specifications
- 13.6.3 FL Medical Sodium Citrate ESR Test Tube Sales, Revenue, Price and Gross Margin (2018-2023)
 - 13.6.4 FL Medical Main Business Overview
 - 13.6.5 FL Medical Latest Developments
- 13.7 BD
 - 13.7.1 BD Company Information
 - 13.7.2 BD Sodium Citrate ESR Test Tube Product Portfolios and Specifications
- 13.7.3 BD Sodium Citrate ESR Test Tube Sales, Revenue, Price and Gross Margin (2018-2023)
 - 13.7.4 BD Main Business Overview
 - 13.7.5 BD Latest Developments
- 13.8 Greiner Bio-One
 - 13.8.1 Greiner Bio-One Company Information
- 13.8.2 Greiner Bio-One Sodium Citrate ESR Test Tube Product Portfolios and Specifications
- 13.8.3 Greiner Bio-One Sodium Citrate ESR Test Tube Sales, Revenue, Price and Gross Margin (2018-2023)



- 13.8.4 Greiner Bio-One Main Business Overview
- 13.8.5 Greiner Bio-One Latest Developments
- 13.9 DWK Life Sciences
 - 13.9.1 DWK Life Sciences Company Information
- 13.9.2 DWK Life Sciences Sodium Citrate ESR Test Tube Product Portfolios and Specifications
- 13.9.3 DWK Life Sciences Sodium Citrate ESR Test Tube Sales, Revenue, Price and Gross Margin (2018-2023)
 - 13.9.4 DWK Life Sciences Main Business Overview
 - 13.9.5 DWK Life Sciences Latest Developments
- 13.10 ELITechGroup
 - 13.10.1 ELITechGroup Company Information
- 13.10.2 ELITechGroup Sodium Citrate ESR Test Tube Product Portfolios and Specifications
- 13.10.3 ELITechGroup Sodium Citrate ESR Test Tube Sales, Revenue, Price and Gross Margin (2018-2023)
 - 13.10.4 ELITechGroup Main Business Overview
 - 13.10.5 ELITechGroup Latest Developments
- 13.11 Thomas Scientific
 - 13.11.1 Thomas Scientific Company Information
- 13.11.2 Thomas Scientific Sodium Citrate ESR Test Tube Product Portfolios and Specifications
- 13.11.3 Thomas Scientific Sodium Citrate ESR Test Tube Sales, Revenue, Price and Gross Margin (2018-2023)
 - 13.11.4 Thomas Scientific Main Business Overview
 - 13.11.5 Thomas Scientific Latest Developments
- 13.12 Streck
 - 13.12.1 Streck Company Information
 - 13.12.2 Streck Sodium Citrate ESR Test Tube Product Portfolios and Specifications
- 13.12.3 Streck Sodium Citrate ESR Test Tube Sales, Revenue, Price and Gross Margin (2018-2023)
 - 13.12.4 Streck Main Business Overview
 - 13.12.5 Streck Latest Developments
- 13.13 Geisinger Health System
 - 13.13.1 Geisinger Health System Company Information
- 13.13.2 Geisinger Health System Sodium Citrate ESR Test Tube Product Portfolios and Specifications
- 13.13.3 Geisinger Health System Sodium Citrate ESR Test Tube Sales, Revenue, Price and Gross Margin (2018-2023)



- 13.13.4 Geisinger Health System Main Business Overview
- 13.13.5 Geisinger Health System Latest Developments
- 13.14 SOL-Millennium
 - 13.14.1 SOL-Millennium Company Information
- 13.14.2 SOL-Millennium Sodium Citrate ESR Test Tube Product Portfolios and Specifications
- 13.14.3 SOL-Millennium Sodium Citrate ESR Test Tube Sales, Revenue, Price and Gross Margin (2018-2023)
 - 13.14.4 SOL-Millennium Main Business Overview
 - 13.14.5 SOL-Millennium Latest Developments
- 13.15 ESBE Scientific Industries Inc.
- 13.15.1 ESBE Scientific Industries Inc. Company Information
- 13.15.2 ESBE Scientific Industries Inc. Sodium Citrate ESR Test Tube Product Portfolios and Specifications
- 13.15.3 ESBE Scientific Industries Inc. Sodium Citrate ESR Test Tube Sales,

Revenue, Price and Gross Margin (2018-2023)

- 13.15.4 ESBE Scientific Industries Inc. Main Business Overview
- 13.15.5 ESBE Scientific Industries Inc. Latest Developments
- 13.16 Medline Industries, Inc.
 - 13.16.1 Medline Industries, Inc. Company Information
- 13.16.2 Medline Industries, Inc. Sodium Citrate ESR Test Tube Product Portfolios and Specifications
- 13.16.3 Medline Industries, Inc. Sodium Citrate ESR Test Tube Sales, Revenue, Price and Gross Margin (2018-2023)
 - 13.16.4 Medline Industries, Inc. Main Business Overview
 - 13.16.5 Medline Industries, Inc. Latest Developments
- 13.17 SANLI Medical
 - 13.17.1 SANLI Medical Company Information
- 13.17.2 SANLI Medical Sodium Citrate ESR Test Tube Product Portfolios and Specifications
- 13.17.3 SANLI Medical Sodium Citrate ESR Test Tube Sales, Revenue, Price and Gross Margin (2018-2023)
 - 13.17.4 SANLI Medical Main Business Overview
 - 13.17.5 SANLI Medical Latest Developments
- 13.18 DD Biolab
 - 13.18.1 DD Biolab Company Information
- 13.18.2 DD Biolab Sodium Citrate ESR Test Tube Product Portfolios and Specifications
- 13.18.3 DD Biolab Sodium Citrate ESR Test Tube Sales, Revenue, Price and Gross



Margin (2018-2023)

- 13.18.4 DD Biolab Main Business Overview
- 13.18.5 DD Biolab Latest Developments
- 13.19 Vacutest Kima
 - 13.19.1 Vacutest Kima Company Information
- 13.19.2 Vacutest Kima Sodium Citrate ESR Test Tube Product Portfolios and Specifications
- 13.19.3 Vacutest Kima Sodium Citrate ESR Test Tube Sales, Revenue, Price and Gross Margin (2018-2023)
 - 13.19.4 Vacutest Kima Main Business Overview
 - 13.19.5 Vacutest Kima Latest Developments
- 13.20 Labcorp
 - 13.20.1 Labcorp Company Information
- 13.20.2 Labcorp Sodium Citrate ESR Test Tube Product Portfolios and Specifications
- 13.20.3 Labcorp Sodium Citrate ESR Test Tube Sales, Revenue, Price and Gross Margin (2018-2023)
- 13.20.4 Labcorp Main Business Overview
- 13.20.5 Labcorp Latest Developments

14 RESEARCH FINDINGS AND CONCLUSION



List Of Tables

LIST OF TABLES

- Table 1. Sodium Citrate ESR Test Tube Annual Sales CAGR by Geographic Region (2018, 2022 & 2029) & (\$ millions)
- Table 2. Sodium Citrate ESR Test Tube Annual Sales CAGR by Country/Region (2018, 2022 & 2029) & (\$ millions)
- Table 3. Major Players of 1.6ml
- Table 4. Major Players of 2.4ml
- Table 5. Major Players of 3.2ml
- Table 6. Major Players of Other
- Table 7. Global Sodium Citrate ESR Test Tube Sales by Type (2018-2023) & (K Units)
- Table 8. Global Sodium Citrate ESR Test Tube Sales Market Share by Type (2018-2023)
- Table 9. Global Sodium Citrate ESR Test Tube Revenue by Type (2018-2023) & (\$ million)
- Table 10. Global Sodium Citrate ESR Test Tube Revenue Market Share by Type (2018-2023)
- Table 11. Global Sodium Citrate ESR Test Tube Sale Price by Type (2018-2023) & (US\$/Unit)
- Table 12. Global Sodium Citrate ESR Test Tube Sales by Application (2018-2023) & (K Units)
- Table 13. Global Sodium Citrate ESR Test Tube Sales Market Share by Application (2018-2023)
- Table 14. Global Sodium Citrate ESR Test Tube Revenue by Application (2018-2023)
- Table 15. Global Sodium Citrate ESR Test Tube Revenue Market Share by Application (2018-2023)
- Table 16. Global Sodium Citrate ESR Test Tube Sale Price by Application (2018-2023) & (US\$/Unit)
- Table 17. Global Sodium Citrate ESR Test Tube Sales by Company (2018-2023) & (K Units)
- Table 18. Global Sodium Citrate ESR Test Tube Sales Market Share by Company (2018-2023)
- Table 19. Global Sodium Citrate ESR Test Tube Revenue by Company (2018-2023) (\$ Millions)
- Table 20. Global Sodium Citrate ESR Test Tube Revenue Market Share by Company (2018-2023)
- Table 21. Global Sodium Citrate ESR Test Tube Sale Price by Company (2018-2023) &



(US\$/Unit)

Table 22. Key Manufacturers Sodium Citrate ESR Test Tube Producing Area Distribution and Sales Area

Table 23. Players Sodium Citrate ESR Test Tube Products Offered

Table 24. Sodium Citrate ESR Test Tube Concentration Ratio (CR3, CR5 and CR10) & (2018-2023)

Table 25. New Products and Potential Entrants

Table 26. Mergers & Acquisitions, Expansion

Table 27. Global Sodium Citrate ESR Test Tube Sales by Geographic Region (2018-2023) & (K Units)

Table 28. Global Sodium Citrate ESR Test Tube Sales Market Share Geographic Region (2018-2023)

Table 29. Global Sodium Citrate ESR Test Tube Revenue by Geographic Region (2018-2023) & (\$ millions)

Table 30. Global Sodium Citrate ESR Test Tube Revenue Market Share by Geographic Region (2018-2023)

Table 31. Global Sodium Citrate ESR Test Tube Sales by Country/Region (2018-2023) & (K Units)

Table 32. Global Sodium Citrate ESR Test Tube Sales Market Share by Country/Region (2018-2023)

Table 33. Global Sodium Citrate ESR Test Tube Revenue by Country/Region (2018-2023) & (\$ millions)

Table 34. Global Sodium Citrate ESR Test Tube Revenue Market Share by Country/Region (2018-2023)

Table 35. Americas Sodium Citrate ESR Test Tube Sales by Country (2018-2023) & (K Units)

Table 36. Americas Sodium Citrate ESR Test Tube Sales Market Share by Country (2018-2023)

Table 37. Americas Sodium Citrate ESR Test Tube Revenue by Country (2018-2023) & (\$ Millions)

Table 38. Americas Sodium Citrate ESR Test Tube Revenue Market Share by Country (2018-2023)

Table 39. Americas Sodium Citrate ESR Test Tube Sales by Type (2018-2023) & (K Units)

Table 40. Americas Sodium Citrate ESR Test Tube Sales by Application (2018-2023) & (K Units)

Table 41. APAC Sodium Citrate ESR Test Tube Sales by Region (2018-2023) & (K Units)

Table 42. APAC Sodium Citrate ESR Test Tube Sales Market Share by Region



(2018-2023)

Table 43. APAC Sodium Citrate ESR Test Tube Revenue by Region (2018-2023) & (\$ Millions)

Table 44. APAC Sodium Citrate ESR Test Tube Revenue Market Share by Region (2018-2023)

Table 45. APAC Sodium Citrate ESR Test Tube Sales by Type (2018-2023) & (K Units)

Table 46. APAC Sodium Citrate ESR Test Tube Sales by Application (2018-2023) & (K Units)

Table 47. Europe Sodium Citrate ESR Test Tube Sales by Country (2018-2023) & (K Units)

Table 48. Europe Sodium Citrate ESR Test Tube Sales Market Share by Country (2018-2023)

Table 49. Europe Sodium Citrate ESR Test Tube Revenue by Country (2018-2023) & (\$ Millions)

Table 50. Europe Sodium Citrate ESR Test Tube Revenue Market Share by Country (2018-2023)

Table 51. Europe Sodium Citrate ESR Test Tube Sales by Type (2018-2023) & (K Units)

Table 52. Europe Sodium Citrate ESR Test Tube Sales by Application (2018-2023) & (K Units)

Table 53. Middle East & Africa Sodium Citrate ESR Test Tube Sales by Country (2018-2023) & (K Units)

Table 54. Middle East & Africa Sodium Citrate ESR Test Tube Sales Market Share by Country (2018-2023)

Table 55. Middle East & Africa Sodium Citrate ESR Test Tube Revenue by Country (2018-2023) & (\$ Millions)

Table 56. Middle East & Africa Sodium Citrate ESR Test Tube Revenue Market Share by Country (2018-2023)

Table 57. Middle East & Africa Sodium Citrate ESR Test Tube Sales by Type (2018-2023) & (K Units)

Table 58. Middle East & Africa Sodium Citrate ESR Test Tube Sales by Application (2018-2023) & (K Units)

Table 59. Key Market Drivers & Growth Opportunities of Sodium Citrate ESR Test Tube

Table 60. Key Market Challenges & Risks of Sodium Citrate ESR Test Tube

Table 61. Key Industry Trends of Sodium Citrate ESR Test Tube

Table 62. Sodium Citrate ESR Test Tube Raw Material

Table 63. Key Suppliers of Raw Materials

Table 64. Sodium Citrate ESR Test Tube Distributors List

Table 65. Sodium Citrate ESR Test Tube Customer List



Table 66. Global Sodium Citrate ESR Test Tube Sales Forecast by Region (2024-2029) & (K Units)

Table 67. Global Sodium Citrate ESR Test Tube Revenue Forecast by Region (2024-2029) & (\$ millions)

Table 68. Americas Sodium Citrate ESR Test Tube Sales Forecast by Country (2024-2029) & (K Units)

Table 69. Americas Sodium Citrate ESR Test Tube Revenue Forecast by Country (2024-2029) & (\$ millions)

Table 70. APAC Sodium Citrate ESR Test Tube Sales Forecast by Region (2024-2029) & (K Units)

Table 71. APAC Sodium Citrate ESR Test Tube Revenue Forecast by Region (2024-2029) & (\$ millions)

Table 72. Europe Sodium Citrate ESR Test Tube Sales Forecast by Country (2024-2029) & (K Units)

Table 73. Europe Sodium Citrate ESR Test Tube Revenue Forecast by Country (2024-2029) & (\$ millions)

Table 74. Middle East & Africa Sodium Citrate ESR Test Tube Sales Forecast by Country (2024-2029) & (K Units)

Table 75. Middle East & Africa Sodium Citrate ESR Test Tube Revenue Forecast by Country (2024-2029) & (\$ millions)

Table 76. Global Sodium Citrate ESR Test Tube Sales Forecast by Type (2024-2029) & (K Units)

Table 77. Global Sodium Citrate ESR Test Tube Revenue Forecast by Type (2024-2029) & (\$ Millions)

Table 78. Global Sodium Citrate ESR Test Tube Sales Forecast by Application (2024-2029) & (K Units)

Table 79. Global Sodium Citrate ESR Test Tube Revenue Forecast by Application (2024-2029) & (\$ Millions)

Table 80. Biota Basic Information, Sodium Citrate ESR Test Tube Manufacturing Base, Sales Area and Its Competitors

Table 81. Biota Sodium Citrate ESR Test Tube Product Portfolios and Specifications

Table 82. Biota Sodium Citrate ESR Test Tube Sales (K Units), Revenue (\$ Million),

Price (US\$/Unit) and Gross Margin (2018-2023)

Table 83. Biota Main Business

Table 84. Biota Latest Developments

Table 85. KSMEDICAL Basic Information, Sodium Citrate ESR Test Tube

Manufacturing Base, Sales Area and Its Competitors

Table 86. KSMEDICAL Sodium Citrate ESR Test Tube Product Portfolios and Specifications



Table 87. KSMEDICAL Sodium Citrate ESR Test Tube Sales (K Units), Revenue (\$ Million), Price (US\$/Unit) and Gross Margin (2018-2023)

Table 88. KSMEDICAL Main Business

Table 89. KSMEDICAL Latest Developments

Table 90. Zhejiang SKG Medical Technology Basic Information, Sodium Citrate ESR

Test Tube Manufacturing Base, Sales Area and Its Competitors

Table 91. Zhejiang SKG Medical Technology Sodium Citrate ESR Test Tube Product Portfolios and Specifications

Table 92. Zhejiang SKG Medical Technology Sodium Citrate ESR Test Tube Sales (K Units), Revenue (\$ Million), Price (US\$/Unit) and Gross Margin (2018-2023)

Table 93. Zhejiang SKG Medical Technology Main Business

Table 94. Zhejiang SKG Medical Technology Latest Developments

Table 95. Deltalab Basic Information, Sodium Citrate ESR Test Tube Manufacturing

Base, Sales Area and Its Competitors

Table 96. Deltalab Sodium Citrate ESR Test Tube Product Portfolios and Specifications

Table 97. Deltalab Sodium Citrate ESR Test Tube Sales (K Units), Revenue (\$ Million),

Price (US\$/Unit) and Gross Margin (2018-2023)

Table 98. Deltalab Main Business

Table 99. Deltalab Latest Developments

Table 100. Kartell Labware Basic Information, Sodium Citrate ESR Test Tube

Manufacturing Base, Sales Area and Its Competitors

Table 101. Kartell Labware Sodium Citrate ESR Test Tube Product Portfolios and Specifications

Table 102. Kartell Labware Sodium Citrate ESR Test Tube Sales (K Units), Revenue (\$ Million), Price (US\$/Unit) and Gross Margin (2018-2023)

Table 103. Kartell Labware Main Business

Table 104. Kartell Labware Latest Developments

Table 105. FL Medical Basic Information, Sodium Citrate ESR Test Tube Manufacturing

Base, Sales Area and Its Competitors

Table 106. FL Medical Sodium Citrate ESR Test Tube Product Portfolios and Specifications

Table 107. FL Medical Sodium Citrate ESR Test Tube Sales (K Units), Revenue (\$ Million), Price (US\$/Unit) and Gross Margin (2018-2023)

Table 108. FL Medical Main Business

Table 109. FL Medical Latest Developments

Table 110. BD Basic Information, Sodium Citrate ESR Test Tube Manufacturing Base,

Sales Area and Its Competitors

Table 111. BD Sodium Citrate ESR Test Tube Product Portfolios and Specifications

Table 112. BD Sodium Citrate ESR Test Tube Sales (K Units), Revenue (\$ Million),



Price (US\$/Unit) and Gross Margin (2018-2023)

Table 113. BD Main Business

Table 114. BD Latest Developments

Table 115. Greiner Bio-One Basic Information, Sodium Citrate ESR Test Tube

Manufacturing Base, Sales Area and Its Competitors

Table 116. Greiner Bio-One Sodium Citrate ESR Test Tube Product Portfolios and Specifications

Table 117. Greiner Bio-One Sodium Citrate ESR Test Tube Sales (K Units), Revenue (\$ Million), Price (US\$/Unit) and Gross Margin (2018-2023)

Table 118. Greiner Bio-One Main Business

Table 119. Greiner Bio-One Latest Developments

Table 120. DWK Life Sciences Basic Information, Sodium Citrate ESR Test Tube

Manufacturing Base, Sales Area and Its Competitors

Table 121. DWK Life Sciences Sodium Citrate ESR Test Tube Product Portfolios and Specifications

Table 122. DWK Life Sciences Sodium Citrate ESR Test Tube Sales (K Units),

Revenue (\$ Million), Price (US\$/Unit) and Gross Margin (2018-2023)

Table 123. DWK Life Sciences Main Business

Table 124. DWK Life Sciences Latest Developments

Table 125. ELITechGroup Basic Information, Sodium Citrate ESR Test Tube

Manufacturing Base, Sales Area and Its Competitors

Table 126. ELITechGroup Sodium Citrate ESR Test Tube Product Portfolios and Specifications

Table 127. ELITechGroup Sodium Citrate ESR Test Tube Sales (K Units), Revenue (\$ Million), Price (US\$/Unit) and Gross Margin (2018-2023)

Table 128. ELITechGroup Main Business

Table 129. ELITechGroup Latest Developments

Table 130. Thomas Scientific Basic Information, Sodium Citrate ESR Test Tube

Manufacturing Base, Sales Area and Its Competitors

Table 131. Thomas Scientific Sodium Citrate ESR Test Tube Product Portfolios and Specifications

Table 132. Thomas Scientific Sodium Citrate ESR Test Tube Sales (K Units), Revenue (\$ Million), Price (US\$/Unit) and Gross Margin (2018-2023)

Table 133. Thomas Scientific Main Business

Table 134. Thomas Scientific Latest Developments

Table 135. Streck Basic Information, Sodium Citrate ESR Test Tube Manufacturing

Base, Sales Area and Its Competitors

Table 136. Streck Sodium Citrate ESR Test Tube Product Portfolios and Specifications

Table 137. Streck Sodium Citrate ESR Test Tube Sales (K Units), Revenue (\$ Million),



Price (US\$/Unit) and Gross Margin (2018-2023)

Table 138. Streck Main Business

Table 139. Streck Latest Developments

Table 140. Geisinger Health System Basic Information, Sodium Citrate ESR Test Tube Manufacturing Base, Sales Area and Its Competitors

Table 141. Geisinger Health System Sodium Citrate ESR Test Tube Product Portfolios and Specifications

Table 142. Geisinger Health System Sodium Citrate ESR Test Tube Sales (K Units),

Revenue (\$ Million), Price (US\$/Unit) and Gross Margin (2018-2023)

Table 143. Geisinger Health System Main Business

Table 144. Geisinger Health System Latest Developments

Table 145. SOL-Millennium Basic Information, Sodium Citrate ESR Test Tube

Manufacturing Base, Sales Area and Its Competitors

Table 146. SOL-Millennium Sodium Citrate ESR Test Tube Product Portfolios and Specifications

Table 147. SOL-Millennium Sodium Citrate ESR Test Tube Sales (K Units), Revenue (\$ Million), Price (US\$/Unit) and Gross Margin (2018-2023)

Table 148. SOL-Millennium Main Business

Table 149. SOL-Millennium Latest Developments

Table 150. ESBE Scientific Industries Inc. Basic Information, Sodium Citrate ESR Test Tube Manufacturing Base, Sales Area and Its Competitors

Table 151. ESBE Scientific Industries Inc. Sodium Citrate ESR Test Tube Product Portfolios and Specifications

Table 152. ESBE Scientific Industries Inc. Sodium Citrate ESR Test Tube Sales (K

Units), Revenue (\$ Million), Price (US\$/Unit) and Gross Margin (2018-2023)

Table 153. ESBE Scientific Industries Inc. Main Business

Table 154. ESBE Scientific Industries Inc. Latest Developments

Table 155. Medline Industries, Inc. Basic Information, Sodium Citrate ESR Test Tube Manufacturing Base, Sales Area and Its Competitors

Table 156. Medline Industries, Inc. Sodium Citrate ESR Test Tube Product Portfolios and Specifications

Table 157. Medline Industries, Inc. Sodium Citrate ESR Test Tube Sales (K Units),

Revenue (\$ Million), Price (US\$/Unit) and Gross Margin (2018-2023)

Table 158. Medline Industries, Inc. Main Business

Table 159. Medline Industries, Inc. Latest Developments

Table 160. SANLI Medical Basic Information, Sodium Citrate ESR Test Tube

Manufacturing Base, Sales Area and Its Competitors

Table 161. SANLI Medical Sodium Citrate ESR Test Tube Product Portfolios and Specifications



Table 162. SANLI Medical Sodium Citrate ESR Test Tube Sales (K Units), Revenue (\$ Million), Price (US\$/Unit) and Gross Margin (2018-2023)

Table 163. SANLI Medical Main Business

Table 164. SANLI Medical Latest Developments

Table 165. DD Biolab Basic Information, Sodium Citrate ESR Test Tube Manufacturing

Base, Sales Area and Its Competitors

Table 166. DD Biolab Sodium Citrate ESR Test Tube Product Portfolios and Specifications

Table 167. DD Biolab Sodium Citrate ESR Test Tube Sales (K Units), Revenue (\$ Million), Price (US\$/Unit) and Gross Margin (2018-2023)

Table 168. DD Biolab Main Business

Table 169. DD Biolab Latest Developments

Table 170. Vacutest Kima Basic Information, Sodium Citrate ESR Test Tube

Manufacturing Base, Sales Area and Its Competitors

Table 171. Vacutest Kima Sodium Citrate ESR Test Tube Product Portfolios and Specifications

Table 172. Vacutest Kima Sodium Citrate ESR Test Tube Sales (K Units), Revenue (\$ Million), Price (US\$/Unit) and Gross Margin (2018-2023)

Table 173. Vacutest Kima Main Business

Table 174. Vacutest Kima Latest Developments

Table 175. Labcorp Basic Information, Sodium Citrate ESR Test Tube Manufacturing

Base, Sales Area and Its Competitors

Table 176. Labcorp Sodium Citrate ESR Test Tube Product Portfolios and Specifications

Table 177. Labcorp Sodium Citrate ESR Test Tube Sales (K Units), Revenue (\$

Million), Price (US\$/Unit) and Gross Margin (2018-2023)

Table 178. Labcorp Main Business

Table 179. Labcorp Latest Developments



List Of Figures

LIST OF FIGURES

- Figure 1. Picture of Sodium Citrate ESR Test Tube
- Figure 2. Sodium Citrate ESR Test Tube Report Years Considered
- Figure 3. Research Objectives
- Figure 4. Research Methodology
- Figure 5. Research Process and Data Source
- Figure 6. Global Sodium Citrate ESR Test Tube Sales Growth Rate 2018-2029 (K Units)
- Figure 7. Global Sodium Citrate ESR Test Tube Revenue Growth Rate 2018-2029 (\$ Millions)
- Figure 8. Sodium Citrate ESR Test Tube Sales by Region (2018, 2022 & 2029) & (\$ Millions)
- Figure 9. Product Picture of 1.6ml
- Figure 10. Product Picture of 2.4ml
- Figure 11. Product Picture of 3.2ml
- Figure 12. Product Picture of Other
- Figure 13. Global Sodium Citrate ESR Test Tube Sales Market Share by Type in 2022
- Figure 14. Global Sodium Citrate ESR Test Tube Revenue Market Share by Type (2018-2023)
- Figure 15. Sodium Citrate ESR Test Tube Consumed in Hospital
- Figure 16. Global Sodium Citrate ESR Test Tube Market: Hospital (2018-2023) & (K Units)
- Figure 17. Sodium Citrate ESR Test Tube Consumed in Laboratory
- Figure 18. Global Sodium Citrate ESR Test Tube Market: Laboratory (2018-2023) & (K Units)
- Figure 19. Sodium Citrate ESR Test Tube Consumed in Other
- Figure 20. Global Sodium Citrate ESR Test Tube Market: Other (2018-2023) & (K Units)
- Figure 21. Global Sodium Citrate ESR Test Tube Sales Market Share by Application (2022)
- Figure 22. Global Sodium Citrate ESR Test Tube Revenue Market Share by Application in 2022
- Figure 23. Sodium Citrate ESR Test Tube Sales Market by Company in 2022 (K Units)
- Figure 24. Global Sodium Citrate ESR Test Tube Sales Market Share by Company in 2022
- Figure 25. Sodium Citrate ESR Test Tube Revenue Market by Company in 2022 (\$ Million)



- Figure 26. Global Sodium Citrate ESR Test Tube Revenue Market Share by Company in 2022
- Figure 27. Global Sodium Citrate ESR Test Tube Sales Market Share by Geographic Region (2018-2023)
- Figure 28. Global Sodium Citrate ESR Test Tube Revenue Market Share by Geographic Region in 2022
- Figure 29. Americas Sodium Citrate ESR Test Tube Sales 2018-2023 (K Units)
- Figure 30. Americas Sodium Citrate ESR Test Tube Revenue 2018-2023 (\$ Millions)
- Figure 31. APAC Sodium Citrate ESR Test Tube Sales 2018-2023 (K Units)
- Figure 32. APAC Sodium Citrate ESR Test Tube Revenue 2018-2023 (\$ Millions)
- Figure 33. Europe Sodium Citrate ESR Test Tube Sales 2018-2023 (K Units)
- Figure 34. Europe Sodium Citrate ESR Test Tube Revenue 2018-2023 (\$ Millions)
- Figure 35. Middle East & Africa Sodium Citrate ESR Test Tube Sales 2018-2023 (K Units)
- Figure 36. Middle East & Africa Sodium Citrate ESR Test Tube Revenue 2018-2023 (\$ Millions)
- Figure 37. Americas Sodium Citrate ESR Test Tube Sales Market Share by Country in 2022
- Figure 38. Americas Sodium Citrate ESR Test Tube Revenue Market Share by Country in 2022
- Figure 39. Americas Sodium Citrate ESR Test Tube Sales Market Share by Type (2018-2023)
- Figure 40. Americas Sodium Citrate ESR Test Tube Sales Market Share by Application (2018-2023)
- Figure 41. United States Sodium Citrate ESR Test Tube Revenue Growth 2018-2023 (\$ Millions)
- Figure 42. Canada Sodium Citrate ESR Test Tube Revenue Growth 2018-2023 (\$ Millions)
- Figure 43. Mexico Sodium Citrate ESR Test Tube Revenue Growth 2018-2023 (\$ Millions)
- Figure 44. Brazil Sodium Citrate ESR Test Tube Revenue Growth 2018-2023 (\$ Millions)
- Figure 45. APAC Sodium Citrate ESR Test Tube Sales Market Share by Region in 2022
- Figure 46. APAC Sodium Citrate ESR Test Tube Revenue Market Share by Regions in 2022
- Figure 47. APAC Sodium Citrate ESR Test Tube Sales Market Share by Type (2018-2023)
- Figure 48. APAC Sodium Citrate ESR Test Tube Sales Market Share by Application (2018-2023)



- Figure 49. China Sodium Citrate ESR Test Tube Revenue Growth 2018-2023 (\$ Millions)
- Figure 50. Japan Sodium Citrate ESR Test Tube Revenue Growth 2018-2023 (\$ Millions)
- Figure 51. South Korea Sodium Citrate ESR Test Tube Revenue Growth 2018-2023 (\$ Millions)
- Figure 52. Southeast Asia Sodium Citrate ESR Test Tube Revenue Growth 2018-2023 (\$ Millions)
- Figure 53. India Sodium Citrate ESR Test Tube Revenue Growth 2018-2023 (\$ Millions)
- Figure 54. Australia Sodium Citrate ESR Test Tube Revenue Growth 2018-2023 (\$ Millions)
- Figure 55. China Taiwan Sodium Citrate ESR Test Tube Revenue Growth 2018-2023 (\$ Millions)
- Figure 56. Europe Sodium Citrate ESR Test Tube Sales Market Share by Country in 2022
- Figure 57. Europe Sodium Citrate ESR Test Tube Revenue Market Share by Country in 2022
- Figure 58. Europe Sodium Citrate ESR Test Tube Sales Market Share by Type (2018-2023)
- Figure 59. Europe Sodium Citrate ESR Test Tube Sales Market Share by Application (2018-2023)
- Figure 60. Germany Sodium Citrate ESR Test Tube Revenue Growth 2018-2023 (\$ Millions)
- Figure 61. France Sodium Citrate ESR Test Tube Revenue Growth 2018-2023 (\$ Millions)
- Figure 62. UK Sodium Citrate ESR Test Tube Revenue Growth 2018-2023 (\$ Millions)
- Figure 63. Italy Sodium Citrate ESR Test Tube Revenue Growth 2018-2023 (\$ Millions)
- Figure 64. Russia Sodium Citrate ESR Test Tube Revenue Growth 2018-2023 (\$ Millions)
- Figure 65. Middle East & Africa Sodium Citrate ESR Test Tube Sales Market Share by Country in 2022
- Figure 66. Middle East & Africa Sodium Citrate ESR Test Tube Revenue Market Share by Country in 2022
- Figure 67. Middle East & Africa Sodium Citrate ESR Test Tube Sales Market Share by Type (2018-2023)
- Figure 68. Middle East & Africa Sodium Citrate ESR Test Tube Sales Market Share by Application (2018-2023)
- Figure 69. Egypt Sodium Citrate ESR Test Tube Revenue Growth 2018-2023 (\$ Millions)



- Figure 70. South Africa Sodium Citrate ESR Test Tube Revenue Growth 2018-2023 (\$ Millions)
- Figure 71. Israel Sodium Citrate ESR Test Tube Revenue Growth 2018-2023 (\$ Millions)
- Figure 72. Turkey Sodium Citrate ESR Test Tube Revenue Growth 2018-2023 (\$ Millions)
- Figure 73. GCC Country Sodium Citrate ESR Test Tube Revenue Growth 2018-2023 (\$ Millions)
- Figure 74. Manufacturing Cost Structure Analysis of Sodium Citrate ESR Test Tube in 2022
- Figure 75. Manufacturing Process Analysis of Sodium Citrate ESR Test Tube
- Figure 76. Industry Chain Structure of Sodium Citrate ESR Test Tube
- Figure 77. Channels of Distribution
- Figure 78. Global Sodium Citrate ESR Test Tube Sales Market Forecast by Region (2024-2029)
- Figure 79. Global Sodium Citrate ESR Test Tube Revenue Market Share Forecast by Region (2024-2029)
- Figure 80. Global Sodium Citrate ESR Test Tube Sales Market Share Forecast by Type (2024-2029)
- Figure 81. Global Sodium Citrate ESR Test Tube Revenue Market Share Forecast by Type (2024-2029)
- Figure 82. Global Sodium Citrate ESR Test Tube Sales Market Share Forecast by Application (2024-2029)
- Figure 83. Global Sodium Citrate ESR Test Tube Revenue Market Share Forecast by Application (2024-2029)



I would like to order

Product name: Global Sodium Citrate ESR Test Tube Market Growth 2023-2029

Product link: https://marketpublishers.com/r/G01229D81069EN.html

Price: US\$ 3,660.00 (Single User License / Electronic Delivery)

If you want to order Corporate License or Hard Copy, please, contact our Customer

Service:

info@marketpublishers.com

Payment

To pay by Credit Card (Visa, MasterCard, American Express, PayPal), please, click button on product page https://marketpublishers.com/r/G01229D81069EN.html

To pay by Wire Transfer, please, fill in your contact details in the form below:

First name:	
Last name:	
Email:	
Company:	
Address:	
City:	
Zip code:	
Country:	
Tel:	
Fax:	
Your message:	
	**All fields are required
	Custumer signature

Please, note that by ordering from marketpublishers.com you are agreeing to our Terms & Conditions at https://marketpublishers.com/docs/terms.html

To place an order via fax simply print this form, fill in the information below and fax the completed form to +44 20 7900 3970