

Global Snow Blower Engine Market Growth 2023-2029

https://marketpublishers.com/r/G8E9D7C6BFBCEN.html

Date: October 2023

Pages: 104

Price: US\$ 3,660.00 (Single User License)

ID: G8E9D7C6BFBCEN

Abstracts

The report requires updating with new data and is sent in 48 hours after order is placed.

According to our LPI (LP Information) latest study, the global Snow Blower Engine market size was valued at US\$ million in 2022. With growing demand in downstream market, the Snow Blower Engine is forecast to a readjusted size of US\$ million by 2029 with a CAGR of % during review period.

The research report highlights the growth potential of the global Snow Blower Engine market. Snow Blower Engine are expected to show stable growth in the future market. However, product differentiation, reducing costs, and supply chain optimization remain crucial for the widespread adoption of Snow Blower Engine. Market players need to invest in research and development, forge strategic partnerships, and align their offerings with evolving consumer preferences to capitalize on the immense opportunities presented by the Snow Blower Engine market.

Snow Blower Engine is the internal combustion engine that powers a snow blower, which is a machine used for removing snow from surfaces such as driveways, sidewalks, and roads. The engine provides the necessary power to drive the spinning blades or augers that scoop up and throw the snow.

Key Features:

The report on Snow Blower Engine market reflects various aspects and provide valuable insights into the industry.

Market Size and Growth: The research report provide an overview of the current size and growth of the Snow Blower Engine market. It may include historical data, market segmentation by Type (e.g., Single Axis, Multi Axis), and regional breakdowns.



Market Drivers and Challenges: The report can identify and analyse the factors driving the growth of the Snow Blower Engine market, such as government regulations, environmental concerns, technological advancements, and changing consumer preferences. It can also highlight the challenges faced by the industry, including infrastructure limitations, range anxiety, and high upfront costs.

Competitive Landscape: The research report provides analysis of the competitive landscape within the Snow Blower Engine market. It includes profiles of key players, their market share, strategies, and product offerings. The report can also highlight emerging players and their potential impact on the market.

Technological Developments: The research report can delve into the latest technological developments in the Snow Blower Engine industry. This include advancements in Snow Blower Engine technology, Snow Blower Engine new entrants, Snow Blower Engine new investment, and other innovations that are shaping the future of Snow Blower Engine.

Downstream Procumbent Preference: The report can shed light on customer procumbent behaviour and adoption trends in the Snow Blower Engine market. It includes factors influencing customer ' purchasing decisions, preferences for Snow Blower Engine product.

Government Policies and Incentives: The research report analyse the impact of government policies and incentives on the Snow Blower Engine market. This may include an assessment of regulatory frameworks, subsidies, tax incentives, and other measures aimed at promoting Snow Blower Engine market. The report also evaluates the effectiveness of these policies in driving market growth.

Environmental Impact and Sustainability: The research report assess the environmental impact and sustainability aspects of the Snow Blower Engine market.

Market Forecasts and Future Outlook: Based on the analysis conducted, the research report provide market forecasts and outlook for the Snow Blower Engine industry. This includes projections of market size, growth rates, regional trends, and predictions on technological advancements and policy developments.

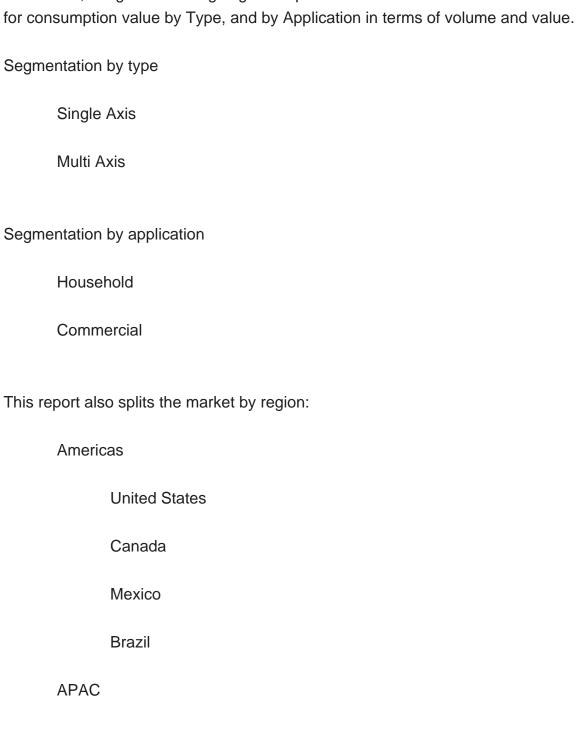
Recommendations and Opportunities: The report conclude with recommendations for industry stakeholders, policymakers, and investors. It highlights potential opportunities



for market players to capitalize on emerging trends, overcome challenges, and contribute to the growth and development of the Snow Blower Engine market.

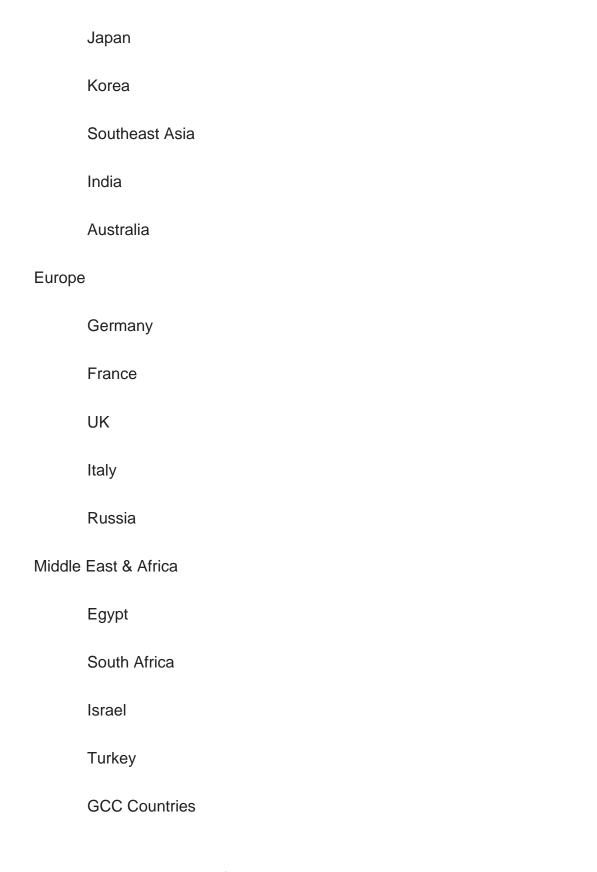
Market Segmentation:

Snow Blower Engine market is split by Type and by Application. For the period 2018-2029, the growth among segments provides accurate calculations and forecasts for consumption value by Type, and by Application in terms of volume and value.



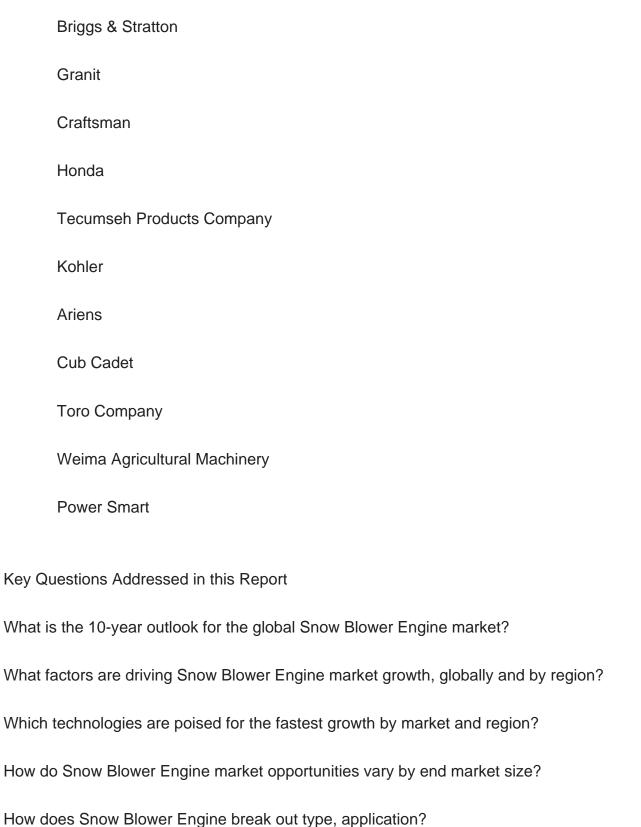
China





The below companies that are profiled have been selected based on inputs gathered from primary experts and analyzing the company's coverage, product portfolio, its market penetration.







Contents

1 SCOPE OF THE REPORT

- 1.1 Market Introduction
- 1.2 Years Considered
- 1.3 Research Objectives
- 1.4 Market Research Methodology
- 1.5 Research Process and Data Source
- 1.6 Economic Indicators
- 1.7 Currency Considered
- 1.8 Market Estimation Caveats

2 EXECUTIVE SUMMARY

- 2.1 World Market Overview
 - 2.1.1 Global Snow Blower Engine Annual Sales 2018-2029
- 2.1.2 World Current & Future Analysis for Snow Blower Engine by Geographic Region, 2018, 2022 & 2029
- 2.1.3 World Current & Future Analysis for Snow Blower Engine by Country/Region, 2018, 2022 & 2029
- 2.2 Snow Blower Engine Segment by Type
 - 2.2.1 Single Axis
 - 2.2.2 Multi Axis
- 2.3 Snow Blower Engine Sales by Type
 - 2.3.1 Global Snow Blower Engine Sales Market Share by Type (2018-2023)
 - 2.3.2 Global Snow Blower Engine Revenue and Market Share by Type (2018-2023)
 - 2.3.3 Global Snow Blower Engine Sale Price by Type (2018-2023)
- 2.4 Snow Blower Engine Segment by Application
 - 2.4.1 Household
 - 2.4.2 Commercial
- 2.5 Snow Blower Engine Sales by Application
 - 2.5.1 Global Snow Blower Engine Sale Market Share by Application (2018-2023)
- 2.5.2 Global Snow Blower Engine Revenue and Market Share by Application (2018-2023)
- 2.5.3 Global Snow Blower Engine Sale Price by Application (2018-2023)

3 GLOBAL SNOW BLOWER ENGINE BY COMPANY



- 3.1 Global Snow Blower Engine Breakdown Data by Company
 - 3.1.1 Global Snow Blower Engine Annual Sales by Company (2018-2023)
 - 3.1.2 Global Snow Blower Engine Sales Market Share by Company (2018-2023)
- 3.2 Global Snow Blower Engine Annual Revenue by Company (2018-2023)
- 3.2.1 Global Snow Blower Engine Revenue by Company (2018-2023)
- 3.2.2 Global Snow Blower Engine Revenue Market Share by Company (2018-2023)
- 3.3 Global Snow Blower Engine Sale Price by Company
- 3.4 Key Manufacturers Snow Blower Engine Producing Area Distribution, Sales Area, Product Type
 - 3.4.1 Key Manufacturers Snow Blower Engine Product Location Distribution
 - 3.4.2 Players Snow Blower Engine Products Offered
- 3.5 Market Concentration Rate Analysis
- 3.5.1 Competition Landscape Analysis
- 3.5.2 Concentration Ratio (CR3, CR5 and CR10) & (2018-2023)
- 3.6 New Products and Potential Entrants
- 3.7 Mergers & Acquisitions, Expansion

4 WORLD HISTORIC REVIEW FOR SNOW BLOWER ENGINE BY GEOGRAPHIC REGION

- 4.1 World Historic Snow Blower Engine Market Size by Geographic Region (2018-2023)
- 4.1.1 Global Snow Blower Engine Annual Sales by Geographic Region (2018-2023)
- 4.1.2 Global Snow Blower Engine Annual Revenue by Geographic Region (2018-2023)
- 4.2 World Historic Snow Blower Engine Market Size by Country/Region (2018-2023)
- 4.2.1 Global Snow Blower Engine Annual Sales by Country/Region (2018-2023)
- 4.2.2 Global Snow Blower Engine Annual Revenue by Country/Region (2018-2023)
- 4.3 Americas Snow Blower Engine Sales Growth
- 4.4 APAC Snow Blower Engine Sales Growth
- 4.5 Europe Snow Blower Engine Sales Growth
- 4.6 Middle East & Africa Snow Blower Engine Sales Growth

5 AMERICAS

- 5.1 Americas Snow Blower Engine Sales by Country
 - 5.1.1 Americas Snow Blower Engine Sales by Country (2018-2023)
 - 5.1.2 Americas Snow Blower Engine Revenue by Country (2018-2023)
- 5.2 Americas Snow Blower Engine Sales by Type
- 5.3 Americas Snow Blower Engine Sales by Application



- 5.4 United States
- 5.5 Canada
- 5.6 Mexico
- 5.7 Brazil

6 APAC

- 6.1 APAC Snow Blower Engine Sales by Region
 - 6.1.1 APAC Snow Blower Engine Sales by Region (2018-2023)
 - 6.1.2 APAC Snow Blower Engine Revenue by Region (2018-2023)
- 6.2 APAC Snow Blower Engine Sales by Type
- 6.3 APAC Snow Blower Engine Sales by Application
- 6.4 China
- 6.5 Japan
- 6.6 South Korea
- 6.7 Southeast Asia
- 6.8 India
- 6.9 Australia
- 6.10 China Taiwan

7 EUROPE

- 7.1 Europe Snow Blower Engine by Country
 - 7.1.1 Europe Snow Blower Engine Sales by Country (2018-2023)
 - 7.1.2 Europe Snow Blower Engine Revenue by Country (2018-2023)
- 7.2 Europe Snow Blower Engine Sales by Type
- 7.3 Europe Snow Blower Engine Sales by Application
- 7.4 Germany
- 7.5 France
- 7.6 UK
- 7.7 Italy
- 7.8 Russia

8 MIDDLE EAST & AFRICA

- 8.1 Middle East & Africa Snow Blower Engine by Country
 - 8.1.1 Middle East & Africa Snow Blower Engine Sales by Country (2018-2023)
- 8.1.2 Middle East & Africa Snow Blower Engine Revenue by Country (2018-2023)
- 8.2 Middle East & Africa Snow Blower Engine Sales by Type



- 8.3 Middle East & Africa Snow Blower Engine Sales by Application
- 8.4 Egypt
- 8.5 South Africa
- 8.6 Israel
- 8.7 Turkey
- 8.8 GCC Countries

9 MARKET DRIVERS, CHALLENGES AND TRENDS

- 9.1 Market Drivers & Growth Opportunities
- 9.2 Market Challenges & Risks
- 9.3 Industry Trends

10 MANUFACTURING COST STRUCTURE ANALYSIS

- 10.1 Raw Material and Suppliers
- 10.2 Manufacturing Cost Structure Analysis of Snow Blower Engine
- 10.3 Manufacturing Process Analysis of Snow Blower Engine
- 10.4 Industry Chain Structure of Snow Blower Engine

11 MARKETING, DISTRIBUTORS AND CUSTOMER

- 11.1 Sales Channel
 - 11.1.1 Direct Channels
 - 11.1.2 Indirect Channels
- 11.2 Snow Blower Engine Distributors
- 11.3 Snow Blower Engine Customer

12 WORLD FORECAST REVIEW FOR SNOW BLOWER ENGINE BY GEOGRAPHIC REGION

- 12.1 Global Snow Blower Engine Market Size Forecast by Region
 - 12.1.1 Global Snow Blower Engine Forecast by Region (2024-2029)
- 12.1.2 Global Snow Blower Engine Annual Revenue Forecast by Region (2024-2029)
- 12.2 Americas Forecast by Country
- 12.3 APAC Forecast by Region
- 12.4 Europe Forecast by Country
- 12.5 Middle East & Africa Forecast by Country
- 12.6 Global Snow Blower Engine Forecast by Type



12.7 Global Snow Blower Engine Forecast by Application

13 KEY PLAYERS ANALYSIS

- 13.1 Briggs & Stratton
 - 13.1.1 Briggs & Stratton Company Information
 - 13.1.2 Briggs & Stratton Snow Blower Engine Product Portfolios and Specifications
- 13.1.3 Briggs & Stratton Snow Blower Engine Sales, Revenue, Price and Gross Margin (2018-2023)
 - 13.1.4 Briggs & Stratton Main Business Overview
 - 13.1.5 Briggs & Stratton Latest Developments
- 13.2 Granit
- 13.2.1 Granit Company Information
- 13.2.2 Granit Snow Blower Engine Product Portfolios and Specifications
- 13.2.3 Granit Snow Blower Engine Sales, Revenue, Price and Gross Margin (2018-2023)
 - 13.2.4 Granit Main Business Overview
 - 13.2.5 Granit Latest Developments
- 13.3 Craftsman
 - 13.3.1 Craftsman Company Information
 - 13.3.2 Craftsman Snow Blower Engine Product Portfolios and Specifications
- 13.3.3 Craftsman Snow Blower Engine Sales, Revenue, Price and Gross Margin (2018-2023)
 - 13.3.4 Craftsman Main Business Overview
 - 13.3.5 Craftsman Latest Developments
- 13.4 Honda
 - 13.4.1 Honda Company Information
 - 13.4.2 Honda Snow Blower Engine Product Portfolios and Specifications
- 13.4.3 Honda Snow Blower Engine Sales, Revenue, Price and Gross Margin (2018-2023)
 - 13.4.4 Honda Main Business Overview
 - 13.4.5 Honda Latest Developments
- 13.5 Tecumseh Products Company
 - 13.5.1 Tecumseh Products Company Company Information
- 13.5.2 Tecumseh Products Company Snow Blower Engine Product Portfolios and Specifications
- 13.5.3 Tecumseh Products Company Snow Blower Engine Sales, Revenue, Price and Gross Margin (2018-2023)
 - 13.5.4 Tecumseh Products Company Main Business Overview



- 13.5.5 Tecumseh Products Company Latest Developments
- 13.6 Kohler
 - 13.6.1 Kohler Company Information
 - 13.6.2 Kohler Snow Blower Engine Product Portfolios and Specifications
- 13.6.3 Kohler Snow Blower Engine Sales, Revenue, Price and Gross Margin (2018-2023)
 - 13.6.4 Kohler Main Business Overview
 - 13.6.5 Kohler Latest Developments
- 13.7 Ariens
 - 13.7.1 Ariens Company Information
 - 13.7.2 Ariens Snow Blower Engine Product Portfolios and Specifications
- 13.7.3 Ariens Snow Blower Engine Sales, Revenue, Price and Gross Margin (2018-2023)
 - 13.7.4 Ariens Main Business Overview
 - 13.7.5 Ariens Latest Developments
- 13.8 Cub Cadet
 - 13.8.1 Cub Cadet Company Information
 - 13.8.2 Cub Cadet Snow Blower Engine Product Portfolios and Specifications
- 13.8.3 Cub Cadet Snow Blower Engine Sales, Revenue, Price and Gross Margin (2018-2023)
 - 13.8.4 Cub Cadet Main Business Overview
 - 13.8.5 Cub Cadet Latest Developments
- 13.9 Toro Company
 - 13.9.1 Toro Company Company Information
 - 13.9.2 Toro Company Snow Blower Engine Product Portfolios and Specifications
- 13.9.3 Toro Company Snow Blower Engine Sales, Revenue, Price and Gross Margin (2018-2023)
 - 13.9.4 Toro Company Main Business Overview
 - 13.9.5 Toro Company Latest Developments
- 13.10 Weima Agricultural Machinery
 - 13.10.1 Weima Agricultural Machinery Company Information
- 13.10.2 Weima Agricultural Machinery Snow Blower Engine Product Portfolios and Specifications
- 13.10.3 Weima Agricultural Machinery Snow Blower Engine Sales, Revenue, Price and Gross Margin (2018-2023)
 - 13.10.4 Weima Agricultural Machinery Main Business Overview
 - 13.10.5 Weima Agricultural Machinery Latest Developments
- 13.11 Power Smart
- 13.11.1 Power Smart Company Information



- 13.11.2 Power Smart Snow Blower Engine Product Portfolios and Specifications
- 13.11.3 Power Smart Snow Blower Engine Sales, Revenue, Price and Gross Margin (2018-2023)
 - 13.11.4 Power Smart Main Business Overview
 - 13.11.5 Power Smart Latest Developments

14 RESEARCH FINDINGS AND CONCLUSION



List Of Tables

LIST OF TABLES

- Table 1. Snow Blower Engine Annual Sales CAGR by Geographic Region (2018, 2022 & 2029) & (\$ millions)
- Table 2. Snow Blower Engine Annual Sales CAGR by Country/Region (2018, 2022 & 2029) & (\$ millions)
- Table 3. Major Players of Single Axis
- Table 4. Major Players of Multi Axis
- Table 5. Global Snow Blower Engine Sales by Type (2018-2023) & (K Units)
- Table 6. Global Snow Blower Engine Sales Market Share by Type (2018-2023)
- Table 7. Global Snow Blower Engine Revenue by Type (2018-2023) & (\$ million)
- Table 8. Global Snow Blower Engine Revenue Market Share by Type (2018-2023)
- Table 9. Global Snow Blower Engine Sale Price by Type (2018-2023) & (USD/Unit)
- Table 10. Global Snow Blower Engine Sales by Application (2018-2023) & (K Units)
- Table 11. Global Snow Blower Engine Sales Market Share by Application (2018-2023)
- Table 12. Global Snow Blower Engine Revenue by Application (2018-2023)
- Table 13. Global Snow Blower Engine Revenue Market Share by Application (2018-2023)
- Table 14. Global Snow Blower Engine Sale Price by Application (2018-2023) & (USD/Unit)
- Table 15. Global Snow Blower Engine Sales by Company (2018-2023) & (K Units)
- Table 16. Global Snow Blower Engine Sales Market Share by Company (2018-2023)
- Table 17. Global Snow Blower Engine Revenue by Company (2018-2023) (\$ Millions)
- Table 18. Global Snow Blower Engine Revenue Market Share by Company (2018-2023)
- Table 19. Global Snow Blower Engine Sale Price by Company (2018-2023) & (USD/Unit)
- Table 20. Key Manufacturers Snow Blower Engine Producing Area Distribution and Sales Area
- Table 21. Players Snow Blower Engine Products Offered
- Table 22. Snow Blower Engine Concentration Ratio (CR3, CR5 and CR10) & (2018-2023)
- Table 23. New Products and Potential Entrants
- Table 24. Mergers & Acquisitions, Expansion
- Table 25. Global Snow Blower Engine Sales by Geographic Region (2018-2023) & (K Units)
- Table 26. Global Snow Blower Engine Sales Market Share Geographic Region



(2018-2023)

- Table 27. Global Snow Blower Engine Revenue by Geographic Region (2018-2023) & (\$ millions)
- Table 28. Global Snow Blower Engine Revenue Market Share by Geographic Region (2018-2023)
- Table 29. Global Snow Blower Engine Sales by Country/Region (2018-2023) & (K Units)
- Table 30. Global Snow Blower Engine Sales Market Share by Country/Region (2018-2023)
- Table 31. Global Snow Blower Engine Revenue by Country/Region (2018-2023) & (\$ millions)
- Table 32. Global Snow Blower Engine Revenue Market Share by Country/Region (2018-2023)
- Table 33. Americas Snow Blower Engine Sales by Country (2018-2023) & (K Units)
- Table 34. Americas Snow Blower Engine Sales Market Share by Country (2018-2023)
- Table 35. Americas Snow Blower Engine Revenue by Country (2018-2023) & (\$ Millions)
- Table 36. Americas Snow Blower Engine Revenue Market Share by Country (2018-2023)
- Table 37. Americas Snow Blower Engine Sales by Type (2018-2023) & (K Units)
- Table 38. Americas Snow Blower Engine Sales by Application (2018-2023) & (K Units)
- Table 39. APAC Snow Blower Engine Sales by Region (2018-2023) & (K Units)
- Table 40. APAC Snow Blower Engine Sales Market Share by Region (2018-2023)
- Table 41. APAC Snow Blower Engine Revenue by Region (2018-2023) & (\$ Millions)
- Table 42. APAC Snow Blower Engine Revenue Market Share by Region (2018-2023)
- Table 43. APAC Snow Blower Engine Sales by Type (2018-2023) & (K Units)
- Table 44. APAC Snow Blower Engine Sales by Application (2018-2023) & (K Units)
- Table 45. Europe Snow Blower Engine Sales by Country (2018-2023) & (K Units)
- Table 46. Europe Snow Blower Engine Sales Market Share by Country (2018-2023)
- Table 47. Europe Snow Blower Engine Revenue by Country (2018-2023) & (\$ Millions)
- Table 48. Europe Snow Blower Engine Revenue Market Share by Country (2018-2023)
- Table 49. Europe Snow Blower Engine Sales by Type (2018-2023) & (K Units)
- Table 50. Europe Snow Blower Engine Sales by Application (2018-2023) & (K Units)
- Table 51. Middle East & Africa Snow Blower Engine Sales by Country (2018-2023) & (K Units)
- Table 52. Middle East & Africa Snow Blower Engine Sales Market Share by Country (2018-2023)
- Table 53. Middle East & Africa Snow Blower Engine Revenue by Country (2018-2023) & (\$ Millions)



- Table 54. Middle East & Africa Snow Blower Engine Revenue Market Share by Country (2018-2023)
- Table 55. Middle East & Africa Snow Blower Engine Sales by Type (2018-2023) & (K Units)
- Table 56. Middle East & Africa Snow Blower Engine Sales by Application (2018-2023) & (K Units)
- Table 57. Key Market Drivers & Growth Opportunities of Snow Blower Engine
- Table 58. Key Market Challenges & Risks of Snow Blower Engine
- Table 59. Key Industry Trends of Snow Blower Engine
- Table 60. Snow Blower Engine Raw Material
- Table 61. Key Suppliers of Raw Materials
- Table 62. Snow Blower Engine Distributors List
- Table 63. Snow Blower Engine Customer List
- Table 64. Global Snow Blower Engine Sales Forecast by Region (2024-2029) & (K Units)
- Table 65. Global Snow Blower Engine Revenue Forecast by Region (2024-2029) & (\$ millions)
- Table 66. Americas Snow Blower Engine Sales Forecast by Country (2024-2029) & (K Units)
- Table 67. Americas Snow Blower Engine Revenue Forecast by Country (2024-2029) & (\$ millions)
- Table 68. APAC Snow Blower Engine Sales Forecast by Region (2024-2029) & (K Units)
- Table 69. APAC Snow Blower Engine Revenue Forecast by Region (2024-2029) & (\$ millions)
- Table 70. Europe Snow Blower Engine Sales Forecast by Country (2024-2029) & (K Units)
- Table 71. Europe Snow Blower Engine Revenue Forecast by Country (2024-2029) & (\$ millions)
- Table 72. Middle East & Africa Snow Blower Engine Sales Forecast by Country (2024-2029) & (K Units)
- Table 73. Middle East & Africa Snow Blower Engine Revenue Forecast by Country (2024-2029) & (\$ millions)
- Table 74. Global Snow Blower Engine Sales Forecast by Type (2024-2029) & (K Units)
- Table 75. Global Snow Blower Engine Revenue Forecast by Type (2024-2029) & (\$ Millions)
- Table 76. Global Snow Blower Engine Sales Forecast by Application (2024-2029) & (K Units)
- Table 77. Global Snow Blower Engine Revenue Forecast by Application (2024-2029) &



(\$ Millions)

Table 78. Briggs & Stratton Basic Information, Snow Blower Engine Manufacturing Base, Sales Area and Its Competitors

Table 79. Briggs & Stratton Snow Blower Engine Product Portfolios and Specifications

Table 80. Briggs & Stratton Snow Blower Engine Sales (K Units), Revenue (\$ Million),

Price (USD/Unit) and Gross Margin (2018-2023)

Table 81. Briggs & Stratton Main Business

Table 82. Briggs & Stratton Latest Developments

Table 83. Granit Basic Information, Snow Blower Engine Manufacturing Base, Sales Area and Its Competitors

Table 84. Granit Snow Blower Engine Product Portfolios and Specifications

Table 85. Granit Snow Blower Engine Sales (K Units), Revenue (\$ Million), Price (USD/Unit) and Gross Margin (2018-2023)

Table 86. Granit Main Business

Table 87. Granit Latest Developments

Table 88. Craftsman Basic Information, Snow Blower Engine Manufacturing Base,

Sales Area and Its Competitors

Table 89. Craftsman Snow Blower Engine Product Portfolios and Specifications

Table 90. Craftsman Snow Blower Engine Sales (K Units), Revenue (\$ Million), Price (USD/Unit) and Gross Margin (2018-2023)

Table 91. Craftsman Main Business

Table 92. Craftsman Latest Developments

Table 93. Honda Basic Information, Snow Blower Engine Manufacturing Base, Sales Area and Its Competitors

Table 94. Honda Snow Blower Engine Product Portfolios and Specifications

Table 95. Honda Snow Blower Engine Sales (K Units), Revenue (\$ Million), Price (USD/Unit) and Gross Margin (2018-2023)

Table 96. Honda Main Business

Table 97. Honda Latest Developments

Table 98. Tecumseh Products Company Basic Information, Snow Blower Engine Manufacturing Base, Sales Area and Its Competitors

Table 99. Tecumseh Products Company Snow Blower Engine Product Portfolios and Specifications

Table 100. Tecumseh Products Company Snow Blower Engine Sales (K Units),

Revenue (\$ Million), Price (USD/Unit) and Gross Margin (2018-2023)

Table 101. Tecumseh Products Company Main Business

Table 102. Tecumseh Products Company Latest Developments

Table 103. Kohler Basic Information, Snow Blower Engine Manufacturing Base, Sales Area and Its Competitors



Table 104. Kohler Snow Blower Engine Product Portfolios and Specifications

Table 105. Kohler Snow Blower Engine Sales (K Units), Revenue (\$ Million), Price

(USD/Unit) and Gross Margin (2018-2023)

Table 106. Kohler Main Business

Table 107. Kohler Latest Developments

Table 108. Ariens Basic Information, Snow Blower Engine Manufacturing Base, Sales

Area and Its Competitors

Table 109. Ariens Snow Blower Engine Product Portfolios and Specifications

Table 110. Ariens Snow Blower Engine Sales (K Units), Revenue (\$ Million), Price

(USD/Unit) and Gross Margin (2018-2023)

Table 111. Ariens Main Business

Table 112. Ariens Latest Developments

Table 113. Cub Cadet Basic Information, Snow Blower Engine Manufacturing Base,

Sales Area and Its Competitors

Table 114. Cub Cadet Snow Blower Engine Product Portfolios and Specifications

Table 115. Cub Cadet Snow Blower Engine Sales (K Units), Revenue (\$ Million), Price

(USD/Unit) and Gross Margin (2018-2023)

Table 116. Cub Cadet Main Business

Table 117. Cub Cadet Latest Developments

Table 118. Toro Company Basic Information, Snow Blower Engine Manufacturing Base,

Sales Area and Its Competitors

Table 119. Toro Company Snow Blower Engine Product Portfolios and Specifications

Table 120. Toro Company Snow Blower Engine Sales (K Units), Revenue (\$ Million),

Price (USD/Unit) and Gross Margin (2018-2023)

Table 121. Toro Company Main Business

Table 122. Toro Company Latest Developments

Table 123. Weima Agricultural Machinery Basic Information, Snow Blower Engine

Manufacturing Base, Sales Area and Its Competitors

Table 124. Weima Agricultural Machinery Snow Blower Engine Product Portfolios and

Specifications

Table 125. Weima Agricultural Machinery Snow Blower Engine Sales (K Units),

Revenue (\$ Million), Price (USD/Unit) and Gross Margin (2018-2023)

Table 126. Weima Agricultural Machinery Main Business

Table 127. Weima Agricultural Machinery Latest Developments

Table 128. Power Smart Basic Information, Snow Blower Engine Manufacturing Base,

Sales Area and Its Competitors

Table 129. Power Smart Snow Blower Engine Product Portfolios and Specifications

Table 130. Power Smart Snow Blower Engine Sales (K Units), Revenue (\$ Million),

Price (USD/Unit) and Gross Margin (2018-2023)



Table 131. Power Smart Main Business

Table 132. Power Smart Latest Developments



List Of Figures

LIST OF FIGURES

- Figure 1. Picture of Snow Blower Engine
- Figure 2. Snow Blower Engine Report Years Considered
- Figure 3. Research Objectives
- Figure 4. Research Methodology
- Figure 5. Research Process and Data Source
- Figure 6. Global Snow Blower Engine Sales Growth Rate 2018-2029 (K Units)
- Figure 7. Global Snow Blower Engine Revenue Growth Rate 2018-2029 (\$ Millions)
- Figure 8. Snow Blower Engine Sales by Region (2018, 2022 & 2029) & (\$ Millions)
- Figure 9. Product Picture of Single Axis
- Figure 10. Product Picture of Multi Axis
- Figure 11. Global Snow Blower Engine Sales Market Share by Type in 2022
- Figure 12. Global Snow Blower Engine Revenue Market Share by Type (2018-2023)
- Figure 13. Snow Blower Engine Consumed in Household
- Figure 14. Global Snow Blower Engine Market: Household (2018-2023) & (K Units)
- Figure 15. Snow Blower Engine Consumed in Commercial
- Figure 16. Global Snow Blower Engine Market: Commercial (2018-2023) & (K Units)
- Figure 17. Global Snow Blower Engine Sales Market Share by Application (2022)
- Figure 18. Global Snow Blower Engine Revenue Market Share by Application in 2022
- Figure 19. Snow Blower Engine Sales Market by Company in 2022 (K Units)
- Figure 20. Global Snow Blower Engine Sales Market Share by Company in 2022
- Figure 21. Snow Blower Engine Revenue Market by Company in 2022 (\$ Million)
- Figure 22. Global Snow Blower Engine Revenue Market Share by Company in 2022
- Figure 23. Global Snow Blower Engine Sales Market Share by Geographic Region (2018-2023)
- Figure 24. Global Snow Blower Engine Revenue Market Share by Geographic Region in 2022
- Figure 25. Americas Snow Blower Engine Sales 2018-2023 (K Units)
- Figure 26. Americas Snow Blower Engine Revenue 2018-2023 (\$ Millions)
- Figure 27. APAC Snow Blower Engine Sales 2018-2023 (K Units)
- Figure 28. APAC Snow Blower Engine Revenue 2018-2023 (\$ Millions)
- Figure 29. Europe Snow Blower Engine Sales 2018-2023 (K Units)
- Figure 30. Europe Snow Blower Engine Revenue 2018-2023 (\$ Millions)
- Figure 31. Middle East & Africa Snow Blower Engine Sales 2018-2023 (K Units)
- Figure 32. Middle East & Africa Snow Blower Engine Revenue 2018-2023 (\$ Millions)
- Figure 33. Americas Snow Blower Engine Sales Market Share by Country in 2022



- Figure 34. Americas Snow Blower Engine Revenue Market Share by Country in 2022
- Figure 35. Americas Snow Blower Engine Sales Market Share by Type (2018-2023)
- Figure 36. Americas Snow Blower Engine Sales Market Share by Application (2018-2023)
- Figure 37. United States Snow Blower Engine Revenue Growth 2018-2023 (\$ Millions)
- Figure 38. Canada Snow Blower Engine Revenue Growth 2018-2023 (\$ Millions)
- Figure 39. Mexico Snow Blower Engine Revenue Growth 2018-2023 (\$ Millions)
- Figure 40. Brazil Snow Blower Engine Revenue Growth 2018-2023 (\$ Millions)
- Figure 41. APAC Snow Blower Engine Sales Market Share by Region in 2022
- Figure 42. APAC Snow Blower Engine Revenue Market Share by Regions in 2022
- Figure 43. APAC Snow Blower Engine Sales Market Share by Type (2018-2023)
- Figure 44. APAC Snow Blower Engine Sales Market Share by Application (2018-2023)
- Figure 45. China Snow Blower Engine Revenue Growth 2018-2023 (\$ Millions)
- Figure 46. Japan Snow Blower Engine Revenue Growth 2018-2023 (\$ Millions)
- Figure 47. South Korea Snow Blower Engine Revenue Growth 2018-2023 (\$ Millions)
- Figure 48. Southeast Asia Snow Blower Engine Revenue Growth 2018-2023 (\$ Millions)
- Figure 49. India Snow Blower Engine Revenue Growth 2018-2023 (\$ Millions)
- Figure 50. Australia Snow Blower Engine Revenue Growth 2018-2023 (\$ Millions)
- Figure 51. China Taiwan Snow Blower Engine Revenue Growth 2018-2023 (\$ Millions)
- Figure 52. Europe Snow Blower Engine Sales Market Share by Country in 2022
- Figure 53. Europe Snow Blower Engine Revenue Market Share by Country in 2022
- Figure 54. Europe Snow Blower Engine Sales Market Share by Type (2018-2023)
- Figure 55. Europe Snow Blower Engine Sales Market Share by Application (2018-2023)
- Figure 56. Germany Snow Blower Engine Revenue Growth 2018-2023 (\$ Millions)
- Figure 57. France Snow Blower Engine Revenue Growth 2018-2023 (\$ Millions)
- Figure 58. UK Snow Blower Engine Revenue Growth 2018-2023 (\$ Millions)
- Figure 59. Italy Snow Blower Engine Revenue Growth 2018-2023 (\$ Millions)
- Figure 60. Russia Snow Blower Engine Revenue Growth 2018-2023 (\$ Millions)
- Figure 61. Middle East & Africa Snow Blower Engine Sales Market Share by Country in 2022
- Figure 62. Middle East & Africa Snow Blower Engine Revenue Market Share by Country in 2022
- Figure 63. Middle East & Africa Snow Blower Engine Sales Market Share by Type (2018-2023)
- Figure 64. Middle East & Africa Snow Blower Engine Sales Market Share by Application (2018-2023)
- Figure 65. Egypt Snow Blower Engine Revenue Growth 2018-2023 (\$ Millions)
- Figure 66. South Africa Snow Blower Engine Revenue Growth 2018-2023 (\$ Millions)
- Figure 67. Israel Snow Blower Engine Revenue Growth 2018-2023 (\$ Millions)



- Figure 68. Turkey Snow Blower Engine Revenue Growth 2018-2023 (\$ Millions)
- Figure 69. GCC Country Snow Blower Engine Revenue Growth 2018-2023 (\$ Millions)
- Figure 70. Manufacturing Cost Structure Analysis of Snow Blower Engine in 2022
- Figure 71. Manufacturing Process Analysis of Snow Blower Engine
- Figure 72. Industry Chain Structure of Snow Blower Engine
- Figure 73. Channels of Distribution
- Figure 74. Global Snow Blower Engine Sales Market Forecast by Region (2024-2029)
- Figure 75. Global Snow Blower Engine Revenue Market Share Forecast by Region (2024-2029)
- Figure 76. Global Snow Blower Engine Sales Market Share Forecast by Type (2024-2029)
- Figure 77. Global Snow Blower Engine Revenue Market Share Forecast by Type (2024-2029)
- Figure 78. Global Snow Blower Engine Sales Market Share Forecast by Application (2024-2029)
- Figure 79. Global Snow Blower Engine Revenue Market Share Forecast by Application (2024-2029)



I would like to order

Product name: Global Snow Blower Engine Market Growth 2023-2029

Product link: https://marketpublishers.com/r/G8E9D7C6BFBCEN.html

Price: US\$ 3,660.00 (Single User License / Electronic Delivery)

If you want to order Corporate License or Hard Copy, please, contact our Customer

Service:

info@marketpublishers.com

Payment

To pay by Credit Card (Visa, MasterCard, American Express, PayPal), please, click button on product page https://marketpublishers.com/r/G8E9D7C6BFBCEN.html

To pay by Wire Transfer, please, fill in your contact details in the form below:

First name:		
Last name:		
Email:		
Company:		
Address:		
City:		
Zip code:		
Country:		
Tel:		
Fax:		
Your message:		
	**All fields are required	
	Custumer signature	

Please, note that by ordering from marketpublishers.com you are agreeing to our Terms & Conditions at https://marketpublishers.com/docs/terms.html

To place an order via fax simply print this form, fill in the information below and fax the completed form to +44 20 7900 3970