

Global Smart Window Lift Motor Market Growth 2023-2029

https://marketpublishers.com/r/G826DCBAECCBEN.html

Date: November 2023

Pages: 136

Price: US\$ 3,660.00 (Single User License)

ID: G826DCBAECCBEN

Abstracts

The report requires updating with new data and is sent in 48 hours after order is placed.

According to our LPI (LP Information) latest study, the global Smart Window Lift Motor market size was valued at US\$ million in 2022. With growing demand in downstream market, the Smart Window Lift Motor is forecast to a readjusted size of US\$ million by 2029 with a CAGR of % during review period.

The research report highlights the growth potential of the global Smart Window Lift Motor market. Smart Window Lift Motor are expected to show stable growth in the future market. However, product differentiation, reducing costs, and supply chain optimization remain crucial for the widespread adoption of Smart Window Lift Motor. Market players need to invest in research and development, forge strategic partnerships, and align their offerings with evolving consumer preferences to capitalize on the immense opportunities presented by the Smart Window Lift Motor market.

A 'Smart Window Lift Motor' is an electric motor used in automotive power window systems that incorporates advanced features and technology to enhance the convenience, safety, and automation of window operation in a vehicle.

Key Features:

The report on Smart Window Lift Motor market reflects various aspects and provide valuable insights into the industry.

Market Size and Growth: The research report provide an overview of the current size and growth of the Smart Window Lift Motor market. It may include historical data,



market segmentation by Type (e.g., Motor with Anti-pinch, Motor without Anti-pinch), and regional breakdowns.

Market Drivers and Challenges: The report can identify and analyse the factors driving the growth of the Smart Window Lift Motor market, such as government regulations, environmental concerns, technological advancements, and changing consumer preferences. It can also highlight the challenges faced by the industry, including infrastructure limitations, range anxiety, and high upfront costs.

Competitive Landscape: The research report provides analysis of the competitive landscape within the Smart Window Lift Motor market. It includes profiles of key players, their market share, strategies, and product offerings. The report can also highlight emerging players and their potential impact on the market.

Technological Developments: The research report can delve into the latest technological developments in the Smart Window Lift Motor industry. This include advancements in Smart Window Lift Motor technology, Smart Window Lift Motor new entrants, Smart Window Lift Motor new investment, and other innovations that are shaping the future of Smart Window Lift Motor.

Downstream Procumbent Preference: The report can shed light on customer procumbent behaviour and adoption trends in the Smart Window Lift Motor market. It includes factors influencing customer 'purchasing decisions, preferences for Smart Window Lift Motor product.

Government Policies and Incentives: The research report analyse the impact of government policies and incentives on the Smart Window Lift Motor market. This may include an assessment of regulatory frameworks, subsidies, tax incentives, and other measures aimed at promoting Smart Window Lift Motor market. The report also evaluates the effectiveness of these policies in driving market growth.

Environmental Impact and Sustainability: The research report assess the environmental impact and sustainability aspects of the Smart Window Lift Motor market.

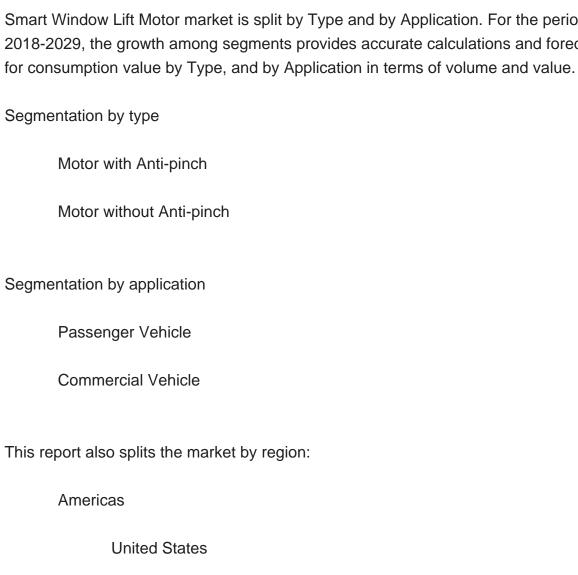
Market Forecasts and Future Outlook: Based on the analysis conducted, the research report provide market forecasts and outlook for the Smart Window Lift Motor industry. This includes projections of market size, growth rates, regional trends, and predictions on technological advancements and policy developments.



Recommendations and Opportunities: The report conclude with recommendations for industry stakeholders, policymakers, and investors. It highlights potential opportunities for market players to capitalize on emerging trends, overcome challenges, and contribute to the growth and development of the Smart Window Lift Motor market.

Market Segmentation:

Smart Window Lift Motor market is split by Type and by Application. For the period 2018-2029, the growth among segments provides accurate calculations and forecasts



Canada

Mexico

Brazil

APAC





The below companies that are profiled have been selected based on inputs gathered from primary experts and analyzing the company's coverage, product portfolio, its



market penetration.
Brose
Bosch
Continental AG
Mitsuba Corporation
Nidec
Antolin
Hi-Lex Corporation
Imasen Electric Industrial
Valeo
Magna International
Shiroki Corporation
Johnson Electric
Kongsberg Automotive
KUSTER Holding
DOGA
Key Questions Addressed in this Report
What is the 10-year outlook for the global Smart Window Lift Motor market?

What factors are driving Smart Window Lift Motor market growth, globally and by

region?



Which technologies are poised for the fastest growth by market and region?

How do Smart Window Lift Motor market opportunities vary by end market size?

How does Smart Window Lift Motor break out type, application?



Contents

The report requires updating with new data and is sent in 48 hours after order is placed.

According to our LPI (LP Information) latest study, the global Smart Window Lift Motor market size was valued at US\$ million in 2022. With growing demand in downstream market, the Smart Window Lift Motor is forecast to a readjusted size of US\$ million by 2029 with a CAGR of % during review period.

The research report highlights the growth potential of the global Smart Window Lift Motor market. Smart Window Lift Motor are expected to show stable growth in the future market. However, product differentiation, reducing costs, and supply chain optimization remain crucial for the widespread adoption of Smart Window Lift Motor. Market players need to invest in research and development, forge strategic partnerships, and align their offerings with evolving consumer preferences to capitalize on the immense opportunities presented by the Smart Window Lift Motor market.

A 'Smart Window Lift Motor' is an electric motor used in automotive power window systems that incorporates advanced features and technology to enhance the convenience, safety, and automation of window operation in a vehicle.

Key Features:

The report on Smart Window Lift Motor market reflects various aspects and provide valuable insights into the industry.

Market Size and Growth: The research report provide an overview of the current size and growth of the Smart Window Lift Motor market. It may include historical data, market segmentation by Type (e.g., Motor with Anti-pinch, Motor without Anti-pinch), and regional breakdowns.

Market Drivers and Challenges: The report can identify and analyse the factors driving the growth of the Smart Window Lift Motor market, such as government regulations, environmental concerns, technological advancements, and changing consumer preferences. It can also highlight the challenges faced by the industry, including infrastructure limitations, range anxiety, and high upfront costs.

Competitive Landscape: The research report provides analysis of the competitive



landscape within the Smart Window Lift Motor market. It includes profiles of key players, their market share, strategies, and product offerings. The report can also highlight emerging players and their potential impact on the market.

Technological Developments: The research report can delve into the latest technological developments in the Smart Window Lift Motor industry. This include advancements in Smart Window Lift Motor technology, Smart Window Lift Motor new entrants, Smart Window Lift Motor new investment, and other innovations that are shaping the future of Smart Window Lift Motor.

Downstream Procumbent Preference: The report can shed light on customer procumbent behaviour and adoption trends in the Smart Window Lift Motor market. It includes factors influencing customer 'purchasing decisions, preferences for Smart Window Lift Motor product.

Government Policies and Incentives: The research report analyse the impact of government policies and incentives on the Smart Window Lift Motor market. This may include an assessment of regulatory frameworks, subsidies, tax incentives, and other measures aimed at promoting Smart Window Lift Motor market. The report also evaluates the effectiveness of these policies in driving market growth.

Environmental Impact and Sustainability: The research report assess the environmental impact and sustainability aspects of the Smart Window Lift Motor market.

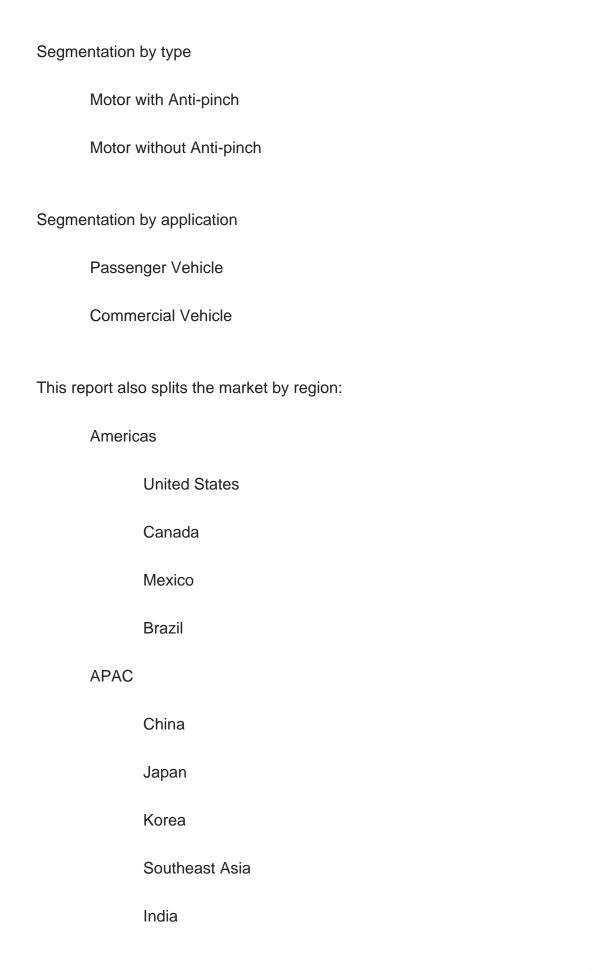
Market Forecasts and Future Outlook: Based on the analysis conducted, the research report provide market forecasts and outlook for the Smart Window Lift Motor industry. This includes projections of market size, growth rates, regional trends, and predictions on technological advancements and policy developments.

Recommendations and Opportunities: The report conclude with recommendations for industry stakeholders, policymakers, and investors. It highlights potential opportunities for market players to capitalize on emerging trends, overcome challenges, and contribute to the growth and development of the Smart Window Lift Motor market.

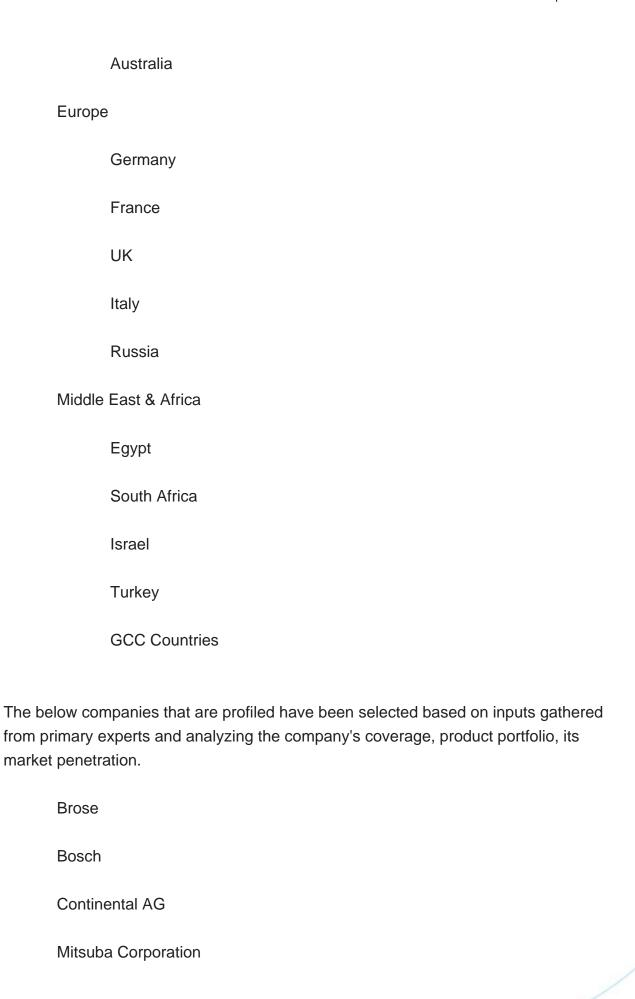
Market Segmentation:

Smart Window Lift Motor market is split by Type and by Application. For the period 2018-2029, the growth among segments provides accurate calculations and forecasts for consumption value by Type, and by Application in terms of volume and value.

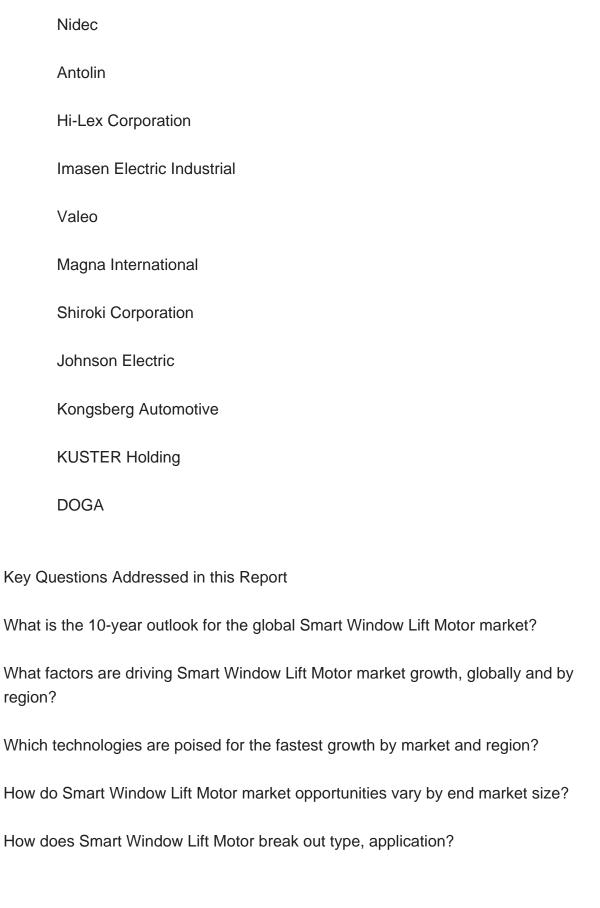














List Of Tables

LIST OF TABLES

- Table 1. Smart Window Lift Motor Annual Sales CAGR by Geographic Region (2018, 2022 & 2029) & (\$ millions)
- Table 2. Smart Window Lift Motor Annual Sales CAGR by Country/Region (2018, 2022 & 2029) & (\$ millions)
- Table 3. Major Players of Motor with Anti-pinch
- Table 4. Major Players of Motor without Anti-pinch
- Table 5. Global Smart Window Lift Motor Sales by Type (2018-2023) & (K Units)
- Table 6. Global Smart Window Lift Motor Sales Market Share by Type (2018-2023)
- Table 7. Global Smart Window Lift Motor Revenue by Type (2018-2023) & (\$ million)
- Table 8. Global Smart Window Lift Motor Revenue Market Share by Type (2018-2023)
- Table 9. Global Smart Window Lift Motor Sale Price by Type (2018-2023) & (US\$/Unit)
- Table 10. Global Smart Window Lift Motor Sales by Application (2018-2023) & (K Units)
- Table 11. Global Smart Window Lift Motor Sales Market Share by Application (2018-2023)
- Table 12. Global Smart Window Lift Motor Revenue by Application (2018-2023)
- Table 13. Global Smart Window Lift Motor Revenue Market Share by Application (2018-2023)
- Table 14. Global Smart Window Lift Motor Sale Price by Application (2018-2023) & (US\$/Unit)
- Table 15. Global Smart Window Lift Motor Sales by Company (2018-2023) & (K Units)
- Table 16. Global Smart Window Lift Motor Sales Market Share by Company (2018-2023)
- Table 17. Global Smart Window Lift Motor Revenue by Company (2018-2023) (\$ Millions)
- Table 18. Global Smart Window Lift Motor Revenue Market Share by Company (2018-2023)
- Table 19. Global Smart Window Lift Motor Sale Price by Company (2018-2023) & (US\$/Unit)
- Table 20. Key Manufacturers Smart Window Lift Motor Producing Area Distribution and Sales Area
- Table 21. Players Smart Window Lift Motor Products Offered
- Table 22. Smart Window Lift Motor Concentration Ratio (CR3, CR5 and CR10) & (2018-2023)
- Table 23. New Products and Potential Entrants
- Table 24. Mergers & Acquisitions, Expansion



- Table 25. Global Smart Window Lift Motor Sales by Geographic Region (2018-2023) & (K Units)
- Table 26. Global Smart Window Lift Motor Sales Market Share Geographic Region (2018-2023)
- Table 27. Global Smart Window Lift Motor Revenue by Geographic Region (2018-2023) & (\$ millions)
- Table 28. Global Smart Window Lift Motor Revenue Market Share by Geographic Region (2018-2023)
- Table 29. Global Smart Window Lift Motor Sales by Country/Region (2018-2023) & (K Units)
- Table 30. Global Smart Window Lift Motor Sales Market Share by Country/Region (2018-2023)
- Table 31. Global Smart Window Lift Motor Revenue by Country/Region (2018-2023) & (\$ millions)
- Table 32. Global Smart Window Lift Motor Revenue Market Share by Country/Region (2018-2023)
- Table 33. Americas Smart Window Lift Motor Sales by Country (2018-2023) & (K Units)
- Table 34. Americas Smart Window Lift Motor Sales Market Share by Country (2018-2023)
- Table 35. Americas Smart Window Lift Motor Revenue by Country (2018-2023) & (\$ Millions)
- Table 36. Americas Smart Window Lift Motor Revenue Market Share by Country (2018-2023)
- Table 37. Americas Smart Window Lift Motor Sales by Type (2018-2023) & (K Units)
- Table 38. Americas Smart Window Lift Motor Sales by Application (2018-2023) & (K Units)
- Table 39. APAC Smart Window Lift Motor Sales by Region (2018-2023) & (K Units)
- Table 40. APAC Smart Window Lift Motor Sales Market Share by Region (2018-2023)
- Table 41. APAC Smart Window Lift Motor Revenue by Region (2018-2023) & (\$ Millions)
- Table 42. APAC Smart Window Lift Motor Revenue Market Share by Region (2018-2023)
- Table 43. APAC Smart Window Lift Motor Sales by Type (2018-2023) & (K Units)
- Table 44. APAC Smart Window Lift Motor Sales by Application (2018-2023) & (K Units)
- Table 45. Europe Smart Window Lift Motor Sales by Country (2018-2023) & (K Units)
- Table 46. Europe Smart Window Lift Motor Sales Market Share by Country (2018-2023)
- Table 47. Europe Smart Window Lift Motor Revenue by Country (2018-2023) & (\$ Millions)
- Table 48. Europe Smart Window Lift Motor Revenue Market Share by Country



(2018-2023)

Table 49. Europe Smart Window Lift Motor Sales by Type (2018-2023) & (K Units)

Table 50. Europe Smart Window Lift Motor Sales by Application (2018-2023) & (K Units)

Table 51. Middle East & Africa Smart Window Lift Motor Sales by Country (2018-2023) & (K Units)

Table 52. Middle East & Africa Smart Window Lift Motor Sales Market Share by Country (2018-2023)

Table 53. Middle East & Africa Smart Window Lift Motor Revenue by Country (2018-2023) & (\$ Millions)

Table 54. Middle East & Africa Smart Window Lift Motor Revenue Market Share by Country (2018-2023)

Table 55. Middle East & Africa Smart Window Lift Motor Sales by Type (2018-2023) & (K Units)

Table 56. Middle East & Africa Smart Window Lift Motor Sales by Application (2018-2023) & (K Units)

Table 57. Key Market Drivers & Growth Opportunities of Smart Window Lift Motor

Table 58. Key Market Challenges & Risks of Smart Window Lift Motor

Table 59. Key Industry Trends of Smart Window Lift Motor

Table 60. Smart Window Lift Motor Raw Material

Table 61. Key Suppliers of Raw Materials

Table 62. Smart Window Lift Motor Distributors List

Table 63. Smart Window Lift Motor Customer List

Table 64. Global Smart Window Lift Motor Sales Forecast by Region (2024-2029) & (K Units)

Table 65. Global Smart Window Lift Motor Revenue Forecast by Region (2024-2029) & (\$ millions)

Table 66. Americas Smart Window Lift Motor Sales Forecast by Country (2024-2029) & (K Units)

Table 67. Americas Smart Window Lift Motor Revenue Forecast by Country (2024-2029) & (\$ millions)

Table 68. APAC Smart Window Lift Motor Sales Forecast by Region (2024-2029) & (K Units)

Table 69. APAC Smart Window Lift Motor Revenue Forecast by Region (2024-2029) & (\$ millions)

Table 70. Europe Smart Window Lift Motor Sales Forecast by Country (2024-2029) & (K Units)

Table 71. Europe Smart Window Lift Motor Revenue Forecast by Country (2024-2029) & (\$ millions)



Table 72. Middle East & Africa Smart Window Lift Motor Sales Forecast by Country (2024-2029) & (K Units)

Table 73. Middle East & Africa Smart Window Lift Motor Revenue Forecast by Country (2024-2029) & (\$ millions)

Table 74. Global Smart Window Lift Motor Sales Forecast by Type (2024-2029) & (K Units)

Table 75. Global Smart Window Lift Motor Revenue Forecast by Type (2024-2029) & (\$ Millions)

Table 76. Global Smart Window Lift Motor Sales Forecast by Application (2024-2029) & (K Units)

Table 77. Global Smart Window Lift Motor Revenue Forecast by Application (2024-2029) & (\$ Millions)

Table 78. Brose Basic Information, Smart Window Lift Motor Manufacturing Base, Sales Area and Its Competitors

Table 79. Brose Smart Window Lift Motor Product Portfolios and Specifications

Table 80. Brose Smart Window Lift Motor Sales (K Units), Revenue (\$ Million), Price (US\$/Unit) and Gross Margin (2018-2023)

Table 81. Brose Main Business

Table 82. Brose Latest Developments

Table 83. Bosch Basic Information, Smart Window Lift Motor Manufacturing Base, Sales Area and Its Competitors

Table 84. Bosch Smart Window Lift Motor Product Portfolios and Specifications

Table 85. Bosch Smart Window Lift Motor Sales (K Units), Revenue (\$ Million), Price (US\$/Unit) and Gross Margin (2018-2023)

Table 86. Bosch Main Business

Table 87. Bosch Latest Developments

Table 88. Continental AG Basic Information, Smart Window Lift Motor Manufacturing Base, Sales Area and Its Competitors

Table 89. Continental AG Smart Window Lift Motor Product Portfolios and Specifications

Table 90. Continental AG Smart Window Lift Motor Sales (K Units), Revenue (\$ Million), Price (US\$/Unit) and Gross Margin (2018-2023)

Table 91. Continental AG Main Business

Table 92. Continental AG Latest Developments

Table 93. Mitsuba Corporation Basic Information, Smart Window Lift Motor

Manufacturing Base, Sales Area and Its Competitors

Table 94. Mitsuba Corporation Smart Window Lift Motor Product Portfolios and Specifications

Table 95. Mitsuba Corporation Smart Window Lift Motor Sales (K Units), Revenue (\$



Million), Price (US\$/Unit) and Gross Margin (2018-2023)

Table 96. Mitsuba Corporation Main Business

Table 97. Mitsuba Corporation Latest Developments

Table 98. Nidec Basic Information, Smart Window Lift Motor Manufacturing Base, Sales Area and Its Competitors

Table 99. Nidec Smart Window Lift Motor Product Portfolios and Specifications

Table 100. Nidec Smart Window Lift Motor Sales (K Units), Revenue (\$ Million), Price (US\$/Unit) and Gross Margin (2018-2023)

Table 101. Nidec Main Business

Table 102. Nidec Latest Developments

Table 103. Antolin Basic Information, Smart Window Lift Motor Manufacturing Base,

Sales Area and Its Competitors

Table 104. Antolin Smart Window Lift Motor Product Portfolios and Specifications

Table 105. Antolin Smart Window Lift Motor Sales (K Units), Revenue (\$ Million), Price (US\$/Unit) and Gross Margin (2018-2023)

Table 106. Antolin Main Business

Table 107. Antolin Latest Developments

Table 108. Hi-Lex Corporation Basic Information, Smart Window Lift Motor

Manufacturing Base, Sales Area and Its Competitors

Table 109. Hi-Lex Corporation Smart Window Lift Motor Product Portfolios and Specifications

Table 110. Hi-Lex Corporation Smart Window Lift Motor Sales (K Units), Revenue (\$ Million), Price (US\$/Unit) and Gross Margin (2018-2023)

Table 111. Hi-Lex Corporation Main Business

Table 112. Hi-Lex Corporation Latest Developments

Table 113. Imasen Electric Industrial Basic Information, Smart Window Lift Motor Manufacturing Base, Sales Area and Its Competitors

Table 114. Imasen Electric Industrial Smart Window Lift Motor Product Portfolios and Specifications

Table 115. Imasen Electric Industrial Smart Window Lift Motor Sales (K Units), Revenue (\$ Million), Price (US\$/Unit) and Gross Margin (2018-2023)

Table 116. Imasen Electric Industrial Main Business

Table 117. Imasen Electric Industrial Latest Developments

Table 118. Valeo Basic Information, Smart Window Lift Motor Manufacturing Base,

Sales Area and Its Competitors

Table 119. Valeo Smart Window Lift Motor Product Portfolios and Specifications

Table 120. Valeo Smart Window Lift Motor Sales (K Units), Revenue (\$ Million), Price

(US\$/Unit) and Gross Margin (2018-2023)

Table 121. Valeo Main Business



Table 122. Valeo Latest Developments

Table 123. Magna International Basic Information, Smart Window Lift Motor

Manufacturing Base, Sales Area and Its Competitors

Table 124. Magna International Smart Window Lift Motor Product Portfolios and Specifications

Table 125. Magna International Smart Window Lift Motor Sales (K Units), Revenue (\$ Million), Price (US\$/Unit) and Gross Margin (2018-2023)

Table 126. Magna International Main Business

Table 127. Magna International Latest Developments

Table 128. Shiroki Corporation Basic Information, Smart Window Lift Motor

Manufacturing Base, Sales Area and Its Competitors

Table 129. Shiroki Corporation Smart Window Lift Motor Product Portfolios and Specifications

Table 130. Shiroki Corporation Smart Window Lift Motor Sales (K Units), Revenue (\$ Million), Price (US\$/Unit) and Gross Margin (2018-2023)

Table 131. Shiroki Corporation Main Business

Table 132. Shiroki Corporation Latest Developments

Table 133. Johnson Electric Basic Information, Smart Window Lift Motor Manufacturing Base, Sales Area and Its Competitors

Table 134. Johnson Electric Smart Window Lift Motor Product Portfolios and Specifications

Table 135. Johnson Electric Smart Window Lift Motor Sales (K Units), Revenue (\$

Million), Price (US\$/Unit) and Gross Margin (2018-2023)

Table 136. Johnson Electric Main Business

Table 137. Johnson Electric Latest Developments

Table 138. Kongsberg Automotive Basic Information, Smart Window Lift Motor

Manufacturing Base, Sales Area and Its Competitors

Table 139. Kongsberg Automotive Smart Window Lift Motor Product Portfolios and Specifications

Table 140. Kongsberg Automotive Smart Window Lift Motor Sales (K Units), Revenue

(\$ Million), Price (US\$/Unit) and Gross Margin (2018-2023)

Table 141. Kongsberg Automotive Main Business

Table 142. Kongsberg Automotive Latest Developments

Table 143. KUSTER Holding Basic Information, Smart Window Lift Motor Manufacturing

Base, Sales Area and Its Competitors

Table 144. KUSTER Holding Smart Window Lift Motor Product Portfolios and Specifications

Table 145. KUSTER Holding Smart Window Lift Motor Sales (K Units), Revenue (\$ Million), Price (US\$/Unit) and Gross Margin (2018-2023)



Table 146. KUSTER Holding Main Business

Table 147. KUSTER Holding Latest Developments

Table 148. DOGA Basic Information, Smart Window Lift Motor Manufacturing Base,

Sales Area and Its Competitors

Table 149. DOGA Smart Window Lift Motor Product Portfolios and Specifications

Table 150. DOGA Smart Window Lift Motor Sales (K Units), Revenue (\$ Million), Price

(US\$/Unit) and Gross Margin (2018-2023)

Table 151. DOGA Main Business

Table 152. DOGA Latest Developments



List Of Figures

LIST OF FIGURES

- Figure 1. Picture of Smart Window Lift Motor
- Figure 2. Smart Window Lift Motor Report Years Considered
- Figure 3. Research Objectives
- Figure 4. Research Methodology
- Figure 5. Research Process and Data Source
- Figure 6. Global Smart Window Lift Motor Sales Growth Rate 2018-2029 (K Units)
- Figure 7. Global Smart Window Lift Motor Revenue Growth Rate 2018-2029 (\$ Millions)
- Figure 8. Smart Window Lift Motor Sales by Region (2018, 2022 & 2029) & (\$ Millions)
- Figure 9. Product Picture of Motor with Anti-pinch
- Figure 10. Product Picture of Motor without Anti-pinch
- Figure 11. Global Smart Window Lift Motor Sales Market Share by Type in 2022
- Figure 12. Global Smart Window Lift Motor Revenue Market Share by Type (2018-2023)
- Figure 13. Smart Window Lift Motor Consumed in Passenger Vehicle
- Figure 14. Global Smart Window Lift Motor Market: Passenger Vehicle (2018-2023) & (K Units)
- Figure 15. Smart Window Lift Motor Consumed in Commercial Vehicle
- Figure 16. Global Smart Window Lift Motor Market: Commercial Vehicle (2018-2023) & (K Units)
- Figure 17. Global Smart Window Lift Motor Sales Market Share by Application (2022)
- Figure 18. Global Smart Window Lift Motor Revenue Market Share by Application in 2022
- Figure 19. Smart Window Lift Motor Sales Market by Company in 2022 (K Units)
- Figure 20. Global Smart Window Lift Motor Sales Market Share by Company in 2022
- Figure 21. Smart Window Lift Motor Revenue Market by Company in 2022 (\$ Million)
- Figure 22. Global Smart Window Lift Motor Revenue Market Share by Company in 2022
- Figure 23. Global Smart Window Lift Motor Sales Market Share by Geographic Region (2018-2023)
- Figure 24. Global Smart Window Lift Motor Revenue Market Share by Geographic Region in 2022
- Figure 25. Americas Smart Window Lift Motor Sales 2018-2023 (K Units)
- Figure 26. Americas Smart Window Lift Motor Revenue 2018-2023 (\$ Millions)
- Figure 27. APAC Smart Window Lift Motor Sales 2018-2023 (K Units)
- Figure 28. APAC Smart Window Lift Motor Revenue 2018-2023 (\$ Millions)
- Figure 29. Europe Smart Window Lift Motor Sales 2018-2023 (K Units)



- Figure 30. Europe Smart Window Lift Motor Revenue 2018-2023 (\$ Millions)
- Figure 31. Middle East & Africa Smart Window Lift Motor Sales 2018-2023 (K Units)
- Figure 32. Middle East & Africa Smart Window Lift Motor Revenue 2018-2023 (\$ Millions)
- Figure 33. Americas Smart Window Lift Motor Sales Market Share by Country in 2022
- Figure 34. Americas Smart Window Lift Motor Revenue Market Share by Country in 2022
- Figure 35. Americas Smart Window Lift Motor Sales Market Share by Type (2018-2023)
- Figure 36. Americas Smart Window Lift Motor Sales Market Share by Application (2018-2023)
- Figure 37. United States Smart Window Lift Motor Revenue Growth 2018-2023 (\$ Millions)
- Figure 38. Canada Smart Window Lift Motor Revenue Growth 2018-2023 (\$ Millions)
- Figure 39. Mexico Smart Window Lift Motor Revenue Growth 2018-2023 (\$ Millions)
- Figure 40. Brazil Smart Window Lift Motor Revenue Growth 2018-2023 (\$ Millions)
- Figure 41. APAC Smart Window Lift Motor Sales Market Share by Region in 2022
- Figure 42. APAC Smart Window Lift Motor Revenue Market Share by Regions in 2022
- Figure 43. APAC Smart Window Lift Motor Sales Market Share by Type (2018-2023)
- Figure 44. APAC Smart Window Lift Motor Sales Market Share by Application (2018-2023)
- Figure 45. China Smart Window Lift Motor Revenue Growth 2018-2023 (\$ Millions)
- Figure 46. Japan Smart Window Lift Motor Revenue Growth 2018-2023 (\$ Millions)
- Figure 47. South Korea Smart Window Lift Motor Revenue Growth 2018-2023 (\$ Millions)
- Figure 48. Southeast Asia Smart Window Lift Motor Revenue Growth 2018-2023 (\$ Millions)
- Figure 49. India Smart Window Lift Motor Revenue Growth 2018-2023 (\$ Millions)
- Figure 50. Australia Smart Window Lift Motor Revenue Growth 2018-2023 (\$ Millions)
- Figure 51. China Taiwan Smart Window Lift Motor Revenue Growth 2018-2023 (\$ Millions)
- Figure 52. Europe Smart Window Lift Motor Sales Market Share by Country in 2022
- Figure 53. Europe Smart Window Lift Motor Revenue Market Share by Country in 2022
- Figure 54. Europe Smart Window Lift Motor Sales Market Share by Type (2018-2023)
- Figure 55. Europe Smart Window Lift Motor Sales Market Share by Application (2018-2023)
- Figure 56. Germany Smart Window Lift Motor Revenue Growth 2018-2023 (\$ Millions)
- Figure 57. France Smart Window Lift Motor Revenue Growth 2018-2023 (\$ Millions)
- Figure 58. UK Smart Window Lift Motor Revenue Growth 2018-2023 (\$ Millions)
- Figure 59. Italy Smart Window Lift Motor Revenue Growth 2018-2023 (\$ Millions)



- Figure 60. Russia Smart Window Lift Motor Revenue Growth 2018-2023 (\$ Millions)
- Figure 61. Middle East & Africa Smart Window Lift Motor Sales Market Share by Country in 2022
- Figure 62. Middle East & Africa Smart Window Lift Motor Revenue Market Share by Country in 2022
- Figure 63. Middle East & Africa Smart Window Lift Motor Sales Market Share by Type (2018-2023)
- Figure 64. Middle East & Africa Smart Window Lift Motor Sales Market Share by Application (2018-2023)
- Figure 65. Egypt Smart Window Lift Motor Revenue Growth 2018-2023 (\$ Millions)
- Figure 66. South Africa Smart Window Lift Motor Revenue Growth 2018-2023 (\$ Millions)
- Figure 67. Israel Smart Window Lift Motor Revenue Growth 2018-2023 (\$ Millions)
- Figure 68. Turkey Smart Window Lift Motor Revenue Growth 2018-2023 (\$ Millions)
- Figure 69. GCC Country Smart Window Lift Motor Revenue Growth 2018-2023 (\$ Millions)
- Figure 70. Manufacturing Cost Structure Analysis of Smart Window Lift Motor in 2022
- Figure 71. Manufacturing Process Analysis of Smart Window Lift Motor
- Figure 72. Industry Chain Structure of Smart Window Lift Motor
- Figure 73. Channels of Distribution
- Figure 74. Global Smart Window Lift Motor Sales Market Forecast by Region (2024-2029)
- Figure 75. Global Smart Window Lift Motor Revenue Market Share Forecast by Region (2024-2029)
- Figure 76. Global Smart Window Lift Motor Sales Market Share Forecast by Type (2024-2029)
- Figure 77. Global Smart Window Lift Motor Revenue Market Share Forecast by Type (2024-2029)
- Figure 78. Global Smart Window Lift Motor Sales Market Share Forecast by Application (2024-2029)
- Figure 79. Global Smart Window Lift Motor Revenue Market Share Forecast by Application (2024-2029)



I would like to order

Product name: Global Smart Window Lift Motor Market Growth 2023-2029
Product link: https://marketpublishers.com/r/G826DCBAECCBEN.html

Price: US\$ 3,660.00 (Single User License / Electronic Delivery)

If you want to order Corporate License or Hard Copy, please, contact our Customer

Service:

info@marketpublishers.com

Payment

First name:

To pay by Credit Card (Visa, MasterCard, American Express, PayPal), please, click button on product page https://marketpublishers.com/r/G826DCBAECCBEN.html

To pay by Wire Transfer, please, fill in your contact details in the form below:

Last name:	
Email:	
Company:	
Address:	
City:	
Zip code:	
Country:	
Tel:	
Fax:	
Your message:	
	**All fields are required
	Custumer signature

Please, note that by ordering from marketpublishers.com you are agreeing to our Terms & Conditions at https://marketpublishers.com/docs/terms.html

To place an order via fax simply print this form, fill in the information below and fax the completed form to +44 20 7900 3970