

# Global Smart Watering Controllers Market Growth 2024-2030

https://marketpublishers.com/r/GF755D59B09DEN.html

Date: March 2024

Pages: 111

Price: US\$ 3,660.00 (Single User License)

ID: GF755D59B09DEN

#### **Abstracts**

The report requires updating with new data and is sent in 48 hours after order is placed.

According to our LPI (LP Information) latest study, the global Smart Watering Controllers market size was valued at US\$ 818.8 million in 2023. With growing demand in downstream market, the Smart Watering Controllers is forecast to a readjusted size of US\$ 1088.4 million by 2030 with a CAGR of 4.1% during review period.

The research report highlights the growth potential of the global Smart Watering Controllers market. Smart Watering Controllers are expected to show stable growth in the future market. However, product differentiation, reducing costs, and supply chain optimization remain crucial for the widespread adoption of Smart Watering Controllers. Market players need to invest in research and development, forge strategic partnerships, and align their offerings with evolving consumer preferences to capitalize on the immense opportunities presented by the Smart Watering Controllers market.

A smart sprinkler controller makes configuring your irrigation system less tedious while saving water and making it easier to maintain a healthy irrigation processing.

#### Key Features:

The report on Smart Watering Controllers market reflects various aspects and provide valuable insights into the industry.

Market Size and Growth: The research report provide an overview of the current size and growth of the Smart Watering Controllers market. It may include historical data, market segmentation by Type (e.g., Weather-Based, Soil Moisture Sensor-Based), and



regional breakdowns.

Market Drivers and Challenges: The report can identify and analyse the factors driving the growth of the Smart Watering Controllers market, such as government regulations, environmental concerns, technological advancements, and changing consumer preferences. It can also highlight the challenges faced by the industry, including infrastructure limitations, range anxiety, and high upfront costs.

Competitive Landscape: The research report provides analysis of the competitive landscape within the Smart Watering Controllers market. It includes profiles of key players, their market share, strategies, and product offerings. The report can also highlight emerging players and their potential impact on the market.

Technological Developments: The research report can delve into the latest technological developments in the Smart Watering Controllers industry. This include advancements in Smart Watering Controllers technology, Smart Watering Controllers new entrants, Smart Watering Controllers new investment, and other innovations that are shaping the future of Smart Watering Controllers.

Downstream Procumbent Preference: The report can shed light on customer procumbent behaviour and adoption trends in the Smart Watering Controllers market. It includes factors influencing customer 'purchasing decisions, preferences for Smart Watering Controllers product.

Government Policies and Incentives: The research report analyse the impact of government policies and incentives on the Smart Watering Controllers market. This may include an assessment of regulatory frameworks, subsidies, tax incentives, and other measures aimed at promoting Smart Watering Controllers market. The report also evaluates the effectiveness of these policies in driving market growth.

Environmental Impact and Sustainability: The research report assess the environmental impact and sustainability aspects of the Smart Watering Controllers market.

Market Forecasts and Future Outlook: Based on the analysis conducted, the research report provide market forecasts and outlook for the Smart Watering Controllers industry. This includes projections of market size, growth rates, regional trends, and predictions on technological advancements and policy developments.

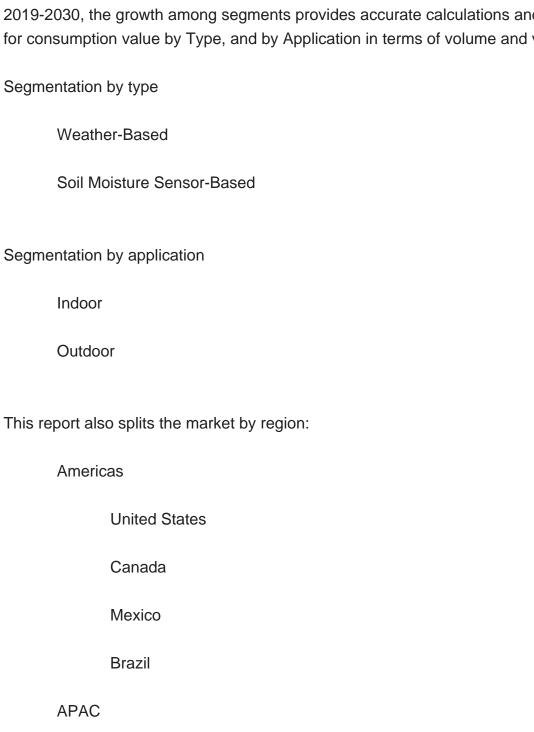
Recommendations and Opportunities: The report conclude with recommendations for



industry stakeholders, policymakers, and investors. It highlights potential opportunities for market players to capitalize on emerging trends, overcome challenges, and contribute to the growth and development of the Smart Watering Controllers market.

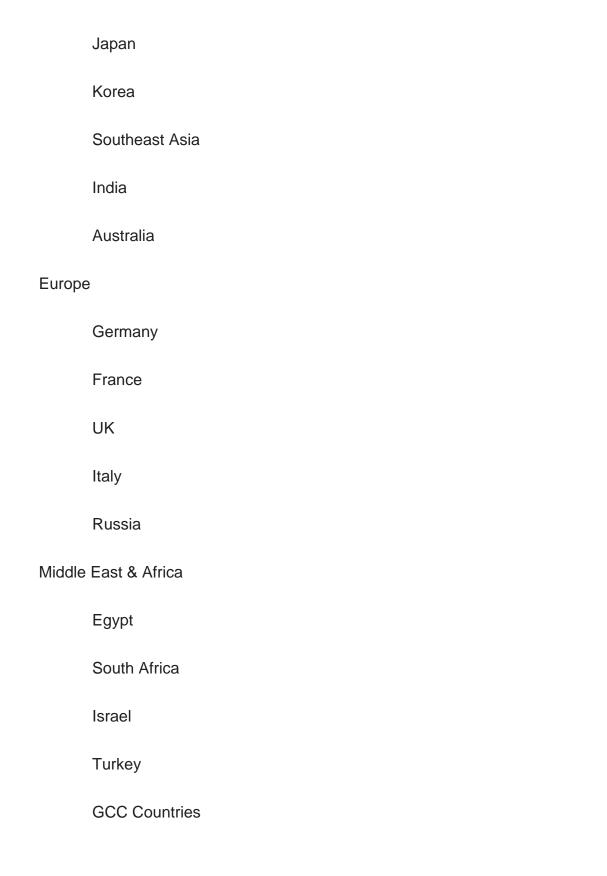
Market Segmentation:

Smart Watering Controllers market is split by Type and by Application. For the period 2019-2030, the growth among segments provides accurate calculations and forecasts for consumption value by Type, and by Application in terms of volume and value.



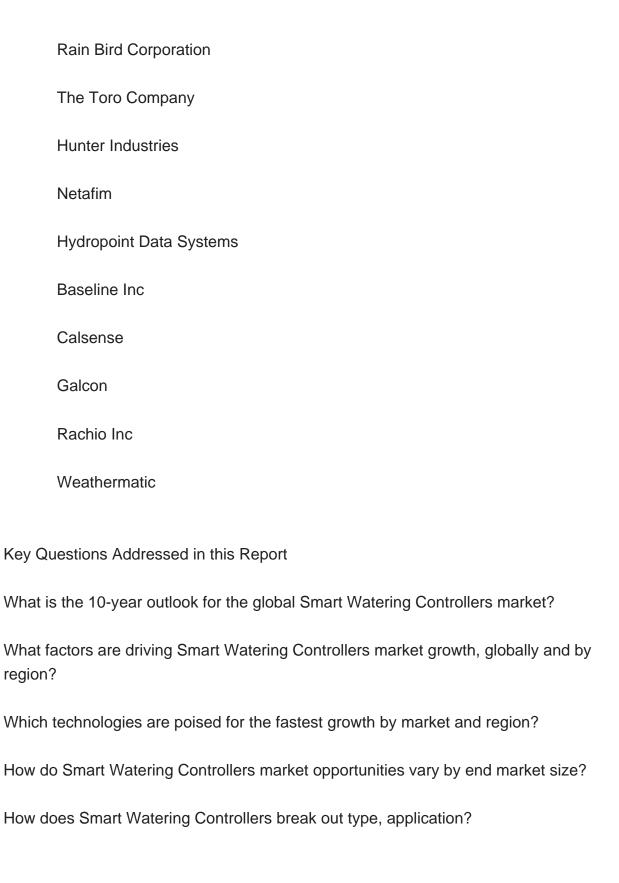
China





The below companies that are profiled have been selected based on inputs gathered from primary experts and analyzing the company's coverage, product portfolio, its market penetration.







#### **Contents**

#### 1 SCOPE OF THE REPORT

- 1.1 Market Introduction
- 1.2 Years Considered
- 1.3 Research Objectives
- 1.4 Market Research Methodology
- 1.5 Research Process and Data Source
- 1.6 Economic Indicators
- 1.7 Currency Considered
- 1.8 Market Estimation Caveats

#### **2 EXECUTIVE SUMMARY**

- 2.1 World Market Overview
  - 2.1.1 Global Smart Watering Controllers Annual Sales 2019-2030
- 2.1.2 World Current & Future Analysis for Smart Watering Controllers by Geographic Region, 2019, 2023 & 2030
- 2.1.3 World Current & Future Analysis for Smart Watering Controllers by Country/Region, 2019, 2023 & 2030
- 2.2 Smart Watering Controllers Segment by Type
  - 2.2.1 Weather-Based
  - 2.2.2 Soil Moisture Sensor-Based
- 2.3 Smart Watering Controllers Sales by Type
  - 2.3.1 Global Smart Watering Controllers Sales Market Share by Type (2019-2024)
- 2.3.2 Global Smart Watering Controllers Revenue and Market Share by Type (2019-2024)
- 2.3.3 Global Smart Watering Controllers Sale Price by Type (2019-2024)
- 2.4 Smart Watering Controllers Segment by Application
  - 2.4.1 Indoor
  - 2.4.2 Outdoor
- 2.5 Smart Watering Controllers Sales by Application
- 2.5.1 Global Smart Watering Controllers Sale Market Share by Application (2019-2024)
- 2.5.2 Global Smart Watering Controllers Revenue and Market Share by Application (2019-2024)
  - 2.5.3 Global Smart Watering Controllers Sale Price by Application (2019-2024)



#### **3 GLOBAL SMART WATERING CONTROLLERS BY COMPANY**

- 3.1 Global Smart Watering Controllers Breakdown Data by Company
- 3.1.1 Global Smart Watering Controllers Annual Sales by Company (2019-2024)
- 3.1.2 Global Smart Watering Controllers Sales Market Share by Company (2019-2024)
- 3.2 Global Smart Watering Controllers Annual Revenue by Company (2019-2024)
  - 3.2.1 Global Smart Watering Controllers Revenue by Company (2019-2024)
- 3.2.2 Global Smart Watering Controllers Revenue Market Share by Company (2019-2024)
- 3.3 Global Smart Watering Controllers Sale Price by Company
- 3.4 Key Manufacturers Smart Watering Controllers Producing Area Distribution, Sales Area, Product Type
  - 3.4.1 Key Manufacturers Smart Watering Controllers Product Location Distribution
  - 3.4.2 Players Smart Watering Controllers Products Offered
- 3.5 Market Concentration Rate Analysis
  - 3.5.1 Competition Landscape Analysis
  - 3.5.2 Concentration Ratio (CR3, CR5 and CR10) & (2019-2024)
- 3.6 New Products and Potential Entrants
- 3.7 Mergers & Acquisitions, Expansion

# 4 WORLD HISTORIC REVIEW FOR SMART WATERING CONTROLLERS BY GEOGRAPHIC REGION

- 4.1 World Historic Smart Watering Controllers Market Size by Geographic Region (2019-2024)
- 4.1.1 Global Smart Watering Controllers Annual Sales by Geographic Region (2019-2024)
- 4.1.2 Global Smart Watering Controllers Annual Revenue by Geographic Region (2019-2024)
- 4.2 World Historic Smart Watering Controllers Market Size by Country/Region (2019-2024)
  - 4.2.1 Global Smart Watering Controllers Annual Sales by Country/Region (2019-2024)
- 4.2.2 Global Smart Watering Controllers Annual Revenue by Country/Region (2019-2024)
- 4.3 Americas Smart Watering Controllers Sales Growth
- 4.4 APAC Smart Watering Controllers Sales Growth
- 4.5 Europe Smart Watering Controllers Sales Growth
- 4.6 Middle East & Africa Smart Watering Controllers Sales Growth



#### **5 AMERICAS**

- 5.1 Americas Smart Watering Controllers Sales by Country
  - 5.1.1 Americas Smart Watering Controllers Sales by Country (2019-2024)
  - 5.1.2 Americas Smart Watering Controllers Revenue by Country (2019-2024)
- 5.2 Americas Smart Watering Controllers Sales by Type
- 5.3 Americas Smart Watering Controllers Sales by Application
- 5.4 United States
- 5.5 Canada
- 5.6 Mexico
- 5.7 Brazil

#### 6 APAC

- 6.1 APAC Smart Watering Controllers Sales by Region
  - 6.1.1 APAC Smart Watering Controllers Sales by Region (2019-2024)
  - 6.1.2 APAC Smart Watering Controllers Revenue by Region (2019-2024)
- 6.2 APAC Smart Watering Controllers Sales by Type
- 6.3 APAC Smart Watering Controllers Sales by Application
- 6.4 China
- 6.5 Japan
- 6.6 South Korea
- 6.7 Southeast Asia
- 6.8 India
- 6.9 Australia
- 6.10 China Taiwan

#### **7 EUROPE**

- 7.1 Europe Smart Watering Controllers by Country
  - 7.1.1 Europe Smart Watering Controllers Sales by Country (2019-2024)
  - 7.1.2 Europe Smart Watering Controllers Revenue by Country (2019-2024)
- 7.2 Europe Smart Watering Controllers Sales by Type
- 7.3 Europe Smart Watering Controllers Sales by Application
- 7.4 Germany
- 7.5 France
- 7.6 UK
- 7.7 Italy
- 7.8 Russia



#### 8 MIDDLE EAST & AFRICA

- 8.1 Middle East & Africa Smart Watering Controllers by Country
  - 8.1.1 Middle East & Africa Smart Watering Controllers Sales by Country (2019-2024)
- 8.1.2 Middle East & Africa Smart Watering Controllers Revenue by Country (2019-2024)
- 8.2 Middle East & Africa Smart Watering Controllers Sales by Type
- 8.3 Middle East & Africa Smart Watering Controllers Sales by Application
- 8.4 Egypt
- 8.5 South Africa
- 8.6 Israel
- 8.7 Turkey
- 8.8 GCC Countries

#### 9 MARKET DRIVERS, CHALLENGES AND TRENDS

- 9.1 Market Drivers & Growth Opportunities
- 9.2 Market Challenges & Risks
- 9.3 Industry Trends

#### 10 MANUFACTURING COST STRUCTURE ANALYSIS

- 10.1 Raw Material and Suppliers
- 10.2 Manufacturing Cost Structure Analysis of Smart Watering Controllers
- 10.3 Manufacturing Process Analysis of Smart Watering Controllers
- 10.4 Industry Chain Structure of Smart Watering Controllers

#### 11 MARKETING, DISTRIBUTORS AND CUSTOMER

- 11.1 Sales Channel
  - 11.1.1 Direct Channels
  - 11.1.2 Indirect Channels
- 11.2 Smart Watering Controllers Distributors
- 11.3 Smart Watering Controllers Customer

## 12 WORLD FORECAST REVIEW FOR SMART WATERING CONTROLLERS BY GEOGRAPHIC REGION



- 12.1 Global Smart Watering Controllers Market Size Forecast by Region
  - 12.1.1 Global Smart Watering Controllers Forecast by Region (2025-2030)
- 12.1.2 Global Smart Watering Controllers Annual Revenue Forecast by Region (2025-2030)
- 12.2 Americas Forecast by Country
- 12.3 APAC Forecast by Region
- 12.4 Europe Forecast by Country
- 12.5 Middle East & Africa Forecast by Country
- 12.6 Global Smart Watering Controllers Forecast by Type
- 12.7 Global Smart Watering Controllers Forecast by Application

#### 13 KEY PLAYERS ANALYSIS

- 13.1 Rain Bird Corporation
  - 13.1.1 Rain Bird Corporation Company Information
- 13.1.2 Rain Bird Corporation Smart Watering Controllers Product Portfolios and Specifications
- 13.1.3 Rain Bird Corporation Smart Watering Controllers Sales, Revenue, Price and Gross Margin (2019-2024)
  - 13.1.4 Rain Bird Corporation Main Business Overview
  - 13.1.5 Rain Bird Corporation Latest Developments
- 13.2 The Toro Company
  - 13.2.1 The Toro Company Company Information
- 13.2.2 The Toro Company Smart Watering Controllers Product Portfolios and Specifications
- 13.2.3 The Toro Company Smart Watering Controllers Sales, Revenue, Price and Gross Margin (2019-2024)
  - 13.2.4 The Toro Company Main Business Overview
  - 13.2.5 The Toro Company Latest Developments
- 13.3 Hunter Industries
  - 13.3.1 Hunter Industries Company Information
- 13.3.2 Hunter Industries Smart Watering Controllers Product Portfolios and Specifications
- 13.3.3 Hunter Industries Smart Watering Controllers Sales, Revenue, Price and Gross Margin (2019-2024)
  - 13.3.4 Hunter Industries Main Business Overview
  - 13.3.5 Hunter Industries Latest Developments
- 13.4 Netafim
- 13.4.1 Netafim Company Information



- 13.4.2 Netafim Smart Watering Controllers Product Portfolios and Specifications
- 13.4.3 Netafim Smart Watering Controllers Sales, Revenue, Price and Gross Margin (2019-2024)
  - 13.4.4 Netafim Main Business Overview
  - 13.4.5 Netafim Latest Developments
- 13.5 Hydropoint Data Systems
  - 13.5.1 Hydropoint Data Systems Company Information
- 13.5.2 Hydropoint Data Systems Smart Watering Controllers Product Portfolios and Specifications
- 13.5.3 Hydropoint Data Systems Smart Watering Controllers Sales, Revenue, Price and Gross Margin (2019-2024)
  - 13.5.4 Hydropoint Data Systems Main Business Overview
  - 13.5.5 Hydropoint Data Systems Latest Developments
- 13.6 Baseline Inc
  - 13.6.1 Baseline Inc Company Information
- 13.6.2 Baseline Inc Smart Watering Controllers Product Portfolios and Specifications
- 13.6.3 Baseline Inc Smart Watering Controllers Sales, Revenue, Price and Gross Margin (2019-2024)
  - 13.6.4 Baseline Inc Main Business Overview
  - 13.6.5 Baseline Inc Latest Developments
- 13.7 Calsense
  - 13.7.1 Calsense Company Information
  - 13.7.2 Calsense Smart Watering Controllers Product Portfolios and Specifications
- 13.7.3 Calsense Smart Watering Controllers Sales, Revenue, Price and Gross Margin (2019-2024)
  - 13.7.4 Calsense Main Business Overview
  - 13.7.5 Calsense Latest Developments
- 13.8 Galcon
  - 13.8.1 Galcon Company Information
  - 13.8.2 Galcon Smart Watering Controllers Product Portfolios and Specifications
- 13.8.3 Galcon Smart Watering Controllers Sales, Revenue, Price and Gross Margin (2019-2024)
  - 13.8.4 Galcon Main Business Overview
  - 13.8.5 Galcon Latest Developments
- 13.9 Rachio Inc
  - 13.9.1 Rachio Inc Company Information
  - 13.9.2 Rachio Inc Smart Watering Controllers Product Portfolios and Specifications
- 13.9.3 Rachio Inc Smart Watering Controllers Sales, Revenue, Price and Gross Margin (2019-2024)



- 13.9.4 Rachio Inc Main Business Overview
- 13.9.5 Rachio Inc Latest Developments
- 13.10 Weathermatic
  - 13.10.1 Weathermatic Company Information
- 13.10.2 Weathermatic Smart Watering Controllers Product Portfolios and Specifications
- 13.10.3 Weathermatic Smart Watering Controllers Sales, Revenue, Price and Gross Margin (2019-2024)
  - 13.10.4 Weathermatic Main Business Overview
  - 13.10.5 Weathermatic Latest Developments

#### 14 RESEARCH FINDINGS AND CONCLUSION



#### **List Of Tables**

#### LIST OF TABLES

- Table 1. Smart Watering Controllers Annual Sales CAGR by Geographic Region (2019, 2023 & 2030) & (\$ millions)
- Table 2. Smart Watering Controllers Annual Sales CAGR by Country/Region (2019, 2023 & 2030) & (\$ millions)
- Table 3. Major Players of Weather-Based
- Table 4. Major Players of Soil Moisture Sensor-Based
- Table 5. Global Smart Watering Controllers Sales by Type (2019-2024) & (K Units)
- Table 6. Global Smart Watering Controllers Sales Market Share by Type (2019-2024)
- Table 7. Global Smart Watering Controllers Revenue by Type (2019-2024) & (\$ million)
- Table 8. Global Smart Watering Controllers Revenue Market Share by Type (2019-2024)
- Table 9. Global Smart Watering Controllers Sale Price by Type (2019-2024) & (USD/Unit)
- Table 10. Global Smart Watering Controllers Sales by Application (2019-2024) & (K Units)
- Table 11. Global Smart Watering Controllers Sales Market Share by Application (2019-2024)
- Table 12. Global Smart Watering Controllers Revenue by Application (2019-2024)
- Table 13. Global Smart Watering Controllers Revenue Market Share by Application (2019-2024)
- Table 14. Global Smart Watering Controllers Sale Price by Application (2019-2024) & (USD/Unit)
- Table 15. Global Smart Watering Controllers Sales by Company (2019-2024) & (K Units)
- Table 16. Global Smart Watering Controllers Sales Market Share by Company (2019-2024)
- Table 17. Global Smart Watering Controllers Revenue by Company (2019-2024) (\$ Millions)
- Table 18. Global Smart Watering Controllers Revenue Market Share by Company (2019-2024)
- Table 19. Global Smart Watering Controllers Sale Price by Company (2019-2024) & (USD/Unit)
- Table 20. Key Manufacturers Smart Watering Controllers Producing Area Distribution and Sales Area
- Table 21. Players Smart Watering Controllers Products Offered



- Table 22. Smart Watering Controllers Concentration Ratio (CR3, CR5 and CR10) & (2019-2024)
- Table 23. New Products and Potential Entrants
- Table 24. Mergers & Acquisitions, Expansion
- Table 25. Global Smart Watering Controllers Sales by Geographic Region (2019-2024) & (K Units)
- Table 26. Global Smart Watering Controllers Sales Market Share Geographic Region (2019-2024)
- Table 27. Global Smart Watering Controllers Revenue by Geographic Region (2019-2024) & (\$ millions)
- Table 28. Global Smart Watering Controllers Revenue Market Share by Geographic Region (2019-2024)
- Table 29. Global Smart Watering Controllers Sales by Country/Region (2019-2024) & (K Units)
- Table 30. Global Smart Watering Controllers Sales Market Share by Country/Region (2019-2024)
- Table 31. Global Smart Watering Controllers Revenue by Country/Region (2019-2024) & (\$ millions)
- Table 32. Global Smart Watering Controllers Revenue Market Share by Country/Region (2019-2024)
- Table 33. Americas Smart Watering Controllers Sales by Country (2019-2024) & (K Units)
- Table 34. Americas Smart Watering Controllers Sales Market Share by Country (2019-2024)
- Table 35. Americas Smart Watering Controllers Revenue by Country (2019-2024) & (\$ Millions)
- Table 36. Americas Smart Watering Controllers Revenue Market Share by Country (2019-2024)
- Table 37. Americas Smart Watering Controllers Sales by Type (2019-2024) & (K Units)
- Table 38. Americas Smart Watering Controllers Sales by Application (2019-2024) & (K Units)
- Table 39. APAC Smart Watering Controllers Sales by Region (2019-2024) & (K Units)
- Table 40. APAC Smart Watering Controllers Sales Market Share by Region (2019-2024)
- Table 41. APAC Smart Watering Controllers Revenue by Region (2019-2024) & (\$ Millions)
- Table 42. APAC Smart Watering Controllers Revenue Market Share by Region (2019-2024)
- Table 43. APAC Smart Watering Controllers Sales by Type (2019-2024) & (K Units)



- Table 44. APAC Smart Watering Controllers Sales by Application (2019-2024) & (K Units)
- Table 45. Europe Smart Watering Controllers Sales by Country (2019-2024) & (K Units)
- Table 46. Europe Smart Watering Controllers Sales Market Share by Country (2019-2024)
- Table 47. Europe Smart Watering Controllers Revenue by Country (2019-2024) & (\$ Millions)
- Table 48. Europe Smart Watering Controllers Revenue Market Share by Country (2019-2024)
- Table 49. Europe Smart Watering Controllers Sales by Type (2019-2024) & (K Units)
- Table 50. Europe Smart Watering Controllers Sales by Application (2019-2024) & (K Units)
- Table 51. Middle East & Africa Smart Watering Controllers Sales by Country (2019-2024) & (K Units)
- Table 52. Middle East & Africa Smart Watering Controllers Sales Market Share by Country (2019-2024)
- Table 53. Middle East & Africa Smart Watering Controllers Revenue by Country (2019-2024) & (\$ Millions)
- Table 54. Middle East & Africa Smart Watering Controllers Revenue Market Share by Country (2019-2024)
- Table 55. Middle East & Africa Smart Watering Controllers Sales by Type (2019-2024) & (K Units)
- Table 56. Middle East & Africa Smart Watering Controllers Sales by Application (2019-2024) & (K Units)
- Table 57. Key Market Drivers & Growth Opportunities of Smart Watering Controllers
- Table 58. Key Market Challenges & Risks of Smart Watering Controllers
- Table 59. Key Industry Trends of Smart Watering Controllers
- Table 60. Smart Watering Controllers Raw Material
- Table 61. Key Suppliers of Raw Materials
- Table 62. Smart Watering Controllers Distributors List
- Table 63. Smart Watering Controllers Customer List
- Table 64. Global Smart Watering Controllers Sales Forecast by Region (2025-2030) & (K Units)
- Table 65. Global Smart Watering Controllers Revenue Forecast by Region (2025-2030) & (\$ millions)
- Table 66. Americas Smart Watering Controllers Sales Forecast by Country (2025-2030) & (K Units)
- Table 67. Americas Smart Watering Controllers Revenue Forecast by Country (2025-2030) & (\$ millions)



Table 68. APAC Smart Watering Controllers Sales Forecast by Region (2025-2030) & (K Units)

Table 69. APAC Smart Watering Controllers Revenue Forecast by Region (2025-2030) & (\$ millions)

Table 70. Europe Smart Watering Controllers Sales Forecast by Country (2025-2030) & (K Units)

Table 71. Europe Smart Watering Controllers Revenue Forecast by Country (2025-2030) & (\$ millions)

Table 72. Middle East & Africa Smart Watering Controllers Sales Forecast by Country (2025-2030) & (K Units)

Table 73. Middle East & Africa Smart Watering Controllers Revenue Forecast by Country (2025-2030) & (\$ millions)

Table 74. Global Smart Watering Controllers Sales Forecast by Type (2025-2030) & (K Units)

Table 75. Global Smart Watering Controllers Revenue Forecast by Type (2025-2030) & (\$ Millions)

Table 76. Global Smart Watering Controllers Sales Forecast by Application (2025-2030) & (K Units)

Table 77. Global Smart Watering Controllers Revenue Forecast by Application (2025-2030) & (\$ Millions)

Table 78. Rain Bird Corporation Basic Information, Smart Watering Controllers Manufacturing Base, Sales Area and Its Competitors

Table 79. Rain Bird Corporation Smart Watering Controllers Product Portfolios and Specifications

Table 80. Rain Bird Corporation Smart Watering Controllers Sales (K Units), Revenue (\$ Million), Price (USD/Unit) and Gross Margin (2019-2024)

Table 81. Rain Bird Corporation Main Business

Table 82. Rain Bird Corporation Latest Developments

Table 83. The Toro Company Basic Information, Smart Watering Controllers Manufacturing Base, Sales Area and Its Competitors

Table 84. The Toro Company Smart Watering Controllers Product Portfolios and Specifications

Table 85. The Toro Company Smart Watering Controllers Sales (K Units), Revenue (\$ Million), Price (USD/Unit) and Gross Margin (2019-2024)

Table 86. The Toro Company Main Business

Table 87. The Toro Company Latest Developments

Table 88. Hunter Industries Basic Information, Smart Watering Controllers

Manufacturing Base, Sales Area and Its Competitors

Table 89. Hunter Industries Smart Watering Controllers Product Portfolios and



#### Specifications

Table 90. Hunter Industries Smart Watering Controllers Sales (K Units), Revenue (\$ Million), Price (USD/Unit) and Gross Margin (2019-2024)

Table 91. Hunter Industries Main Business

Table 92. Hunter Industries Latest Developments

Table 93. Netafim Basic Information, Smart Watering Controllers Manufacturing Base, Sales Area and Its Competitors

Table 94. Netafim Smart Watering Controllers Product Portfolios and Specifications

Table 95. Netafim Smart Watering Controllers Sales (K Units), Revenue (\$ Million),

Price (USD/Unit) and Gross Margin (2019-2024)

Table 96. Netafim Main Business

Table 97. Netafim Latest Developments

Table 98. Hydropoint Data Systems Basic Information, Smart Watering Controllers Manufacturing Base, Sales Area and Its Competitors

Table 99. Hydropoint Data Systems Smart Watering Controllers Product Portfolios and Specifications

Table 100. Hydropoint Data Systems Smart Watering Controllers Sales (K Units),

Revenue (\$ Million), Price (USD/Unit) and Gross Margin (2019-2024)

Table 101. Hydropoint Data Systems Main Business

Table 102. Hydropoint Data Systems Latest Developments

Table 103. Baseline Inc Basic Information, Smart Watering Controllers Manufacturing

Base, Sales Area and Its Competitors

Table 104. Baseline Inc Smart Watering Controllers Product Portfolios and Specifications

Table 105. Baseline Inc Smart Watering Controllers Sales (K Units), Revenue (\$

Million), Price (USD/Unit) and Gross Margin (2019-2024)

Table 106. Baseline Inc Main Business

Table 107. Baseline Inc Latest Developments

Table 108. Calsense Basic Information, Smart Watering Controllers Manufacturing

Base, Sales Area and Its Competitors

Table 109. Calsense Smart Watering Controllers Product Portfolios and Specifications

Table 110. Calsense Smart Watering Controllers Sales (K Units), Revenue (\$ Million),

Price (USD/Unit) and Gross Margin (2019-2024)

Table 111. Calsense Main Business

Table 112. Calsense Latest Developments

Table 113. Galcon Basic Information, Smart Watering Controllers Manufacturing Base,

Sales Area and Its Competitors

Table 114. Galcon Smart Watering Controllers Product Portfolios and Specifications

Table 115. Galcon Smart Watering Controllers Sales (K Units), Revenue (\$ Million),



Price (USD/Unit) and Gross Margin (2019-2024)

Table 116. Galcon Main Business

Table 117. Galcon Latest Developments

Table 118. Rachio Inc Basic Information, Smart Watering Controllers Manufacturing

Base, Sales Area and Its Competitors

Table 119. Rachio Inc Smart Watering Controllers Product Portfolios and Specifications

Table 120. Rachio Inc Smart Watering Controllers Sales (K Units), Revenue (\$ Million),

Price (USD/Unit) and Gross Margin (2019-2024)

Table 121. Rachio Inc Main Business

Table 122. Rachio Inc Latest Developments

Table 123. Weathermatic Basic Information, Smart Watering Controllers Manufacturing

Base, Sales Area and Its Competitors

Table 124. Weathermatic Smart Watering Controllers Product Portfolios and

Specifications

Table 125. Weathermatic Smart Watering Controllers Sales (K Units), Revenue (\$

Million), Price (USD/Unit) and Gross Margin (2019-2024)

Table 126. Weathermatic Main Business

Table 127. Weathermatic Latest Developments



### **List Of Figures**

#### LIST OF FIGURES

- Figure 1. Picture of Smart Watering Controllers
- Figure 2. Smart Watering Controllers Report Years Considered
- Figure 3. Research Objectives
- Figure 4. Research Methodology
- Figure 5. Research Process and Data Source
- Figure 6. Global Smart Watering Controllers Sales Growth Rate 2019-2030 (K Units)
- Figure 7. Global Smart Watering Controllers Revenue Growth Rate 2019-2030 (\$ Millions)
- Figure 8. Smart Watering Controllers Sales by Region (2019, 2023 & 2030) & (\$ Millions)
- Figure 9. Product Picture of Weather-Based
- Figure 10. Product Picture of Soil Moisture Sensor-Based
- Figure 11. Global Smart Watering Controllers Sales Market Share by Type in 2023
- Figure 12. Global Smart Watering Controllers Revenue Market Share by Type (2019-2024)
- Figure 13. Smart Watering Controllers Consumed in Indoor
- Figure 14. Global Smart Watering Controllers Market: Indoor (2019-2024) & (K Units)
- Figure 15. Smart Watering Controllers Consumed in Outdoor
- Figure 16. Global Smart Watering Controllers Market: Outdoor (2019-2024) & (K Units)
- Figure 17. Global Smart Watering Controllers Sales Market Share by Application (2023)
- Figure 18. Global Smart Watering Controllers Revenue Market Share by Application in 2023
- Figure 19. Smart Watering Controllers Sales Market by Company in 2023 (K Units)
- Figure 20. Global Smart Watering Controllers Sales Market Share by Company in 2023
- Figure 21. Smart Watering Controllers Revenue Market by Company in 2023 (\$ Million)
- Figure 22. Global Smart Watering Controllers Revenue Market Share by Company in 2023
- Figure 23. Global Smart Watering Controllers Sales Market Share by Geographic Region (2019-2024)
- Figure 24. Global Smart Watering Controllers Revenue Market Share by Geographic Region in 2023
- Figure 25. Americas Smart Watering Controllers Sales 2019-2024 (K Units)
- Figure 26. Americas Smart Watering Controllers Revenue 2019-2024 (\$ Millions)
- Figure 27. APAC Smart Watering Controllers Sales 2019-2024 (K Units)
- Figure 28. APAC Smart Watering Controllers Revenue 2019-2024 (\$ Millions)



- Figure 29. Europe Smart Watering Controllers Sales 2019-2024 (K Units)
- Figure 30. Europe Smart Watering Controllers Revenue 2019-2024 (\$ Millions)
- Figure 31. Middle East & Africa Smart Watering Controllers Sales 2019-2024 (K Units)
- Figure 32. Middle East & Africa Smart Watering Controllers Revenue 2019-2024 (\$ Millions)
- Figure 33. Americas Smart Watering Controllers Sales Market Share by Country in 2023
- Figure 34. Americas Smart Watering Controllers Revenue Market Share by Country in 2023
- Figure 35. Americas Smart Watering Controllers Sales Market Share by Type (2019-2024)
- Figure 36. Americas Smart Watering Controllers Sales Market Share by Application (2019-2024)
- Figure 37. United States Smart Watering Controllers Revenue Growth 2019-2024 (\$ Millions)
- Figure 38. Canada Smart Watering Controllers Revenue Growth 2019-2024 (\$ Millions)
- Figure 39. Mexico Smart Watering Controllers Revenue Growth 2019-2024 (\$ Millions)
- Figure 40. Brazil Smart Watering Controllers Revenue Growth 2019-2024 (\$ Millions)
- Figure 41. APAC Smart Watering Controllers Sales Market Share by Region in 2023
- Figure 42. APAC Smart Watering Controllers Revenue Market Share by Regions in 2023
- Figure 43. APAC Smart Watering Controllers Sales Market Share by Type (2019-2024)
- Figure 44. APAC Smart Watering Controllers Sales Market Share by Application (2019-2024)
- Figure 45. China Smart Watering Controllers Revenue Growth 2019-2024 (\$ Millions)
- Figure 46. Japan Smart Watering Controllers Revenue Growth 2019-2024 (\$ Millions)
- Figure 47. South Korea Smart Watering Controllers Revenue Growth 2019-2024 (\$ Millions)
- Figure 48. Southeast Asia Smart Watering Controllers Revenue Growth 2019-2024 (\$ Millions)
- Figure 49. India Smart Watering Controllers Revenue Growth 2019-2024 (\$ Millions)
- Figure 50. Australia Smart Watering Controllers Revenue Growth 2019-2024 (\$ Millions)
- Figure 51. China Taiwan Smart Watering Controllers Revenue Growth 2019-2024 (\$ Millions)
- Figure 52. Europe Smart Watering Controllers Sales Market Share by Country in 2023
- Figure 53. Europe Smart Watering Controllers Revenue Market Share by Country in 2023
- Figure 54. Europe Smart Watering Controllers Sales Market Share by Type (2019-2024)
- Figure 55. Europe Smart Watering Controllers Sales Market Share by Application



(2019-2024)

Figure 56. Germany Smart Watering Controllers Revenue Growth 2019-2024 (\$ Millions)

Figure 57. France Smart Watering Controllers Revenue Growth 2019-2024 (\$ Millions)

Figure 58. UK Smart Watering Controllers Revenue Growth 2019-2024 (\$ Millions)

Figure 59. Italy Smart Watering Controllers Revenue Growth 2019-2024 (\$ Millions)

Figure 60. Russia Smart Watering Controllers Revenue Growth 2019-2024 (\$ Millions)

Figure 61. Middle East & Africa Smart Watering Controllers Sales Market Share by Country in 2023

Figure 62. Middle East & Africa Smart Watering Controllers Revenue Market Share by Country in 2023

Figure 63. Middle East & Africa Smart Watering Controllers Sales Market Share by Type (2019-2024)

Figure 64. Middle East & Africa Smart Watering Controllers Sales Market Share by Application (2019-2024)

Figure 65. Egypt Smart Watering Controllers Revenue Growth 2019-2024 (\$ Millions)

Figure 66. South Africa Smart Watering Controllers Revenue Growth 2019-2024 (\$ Millions)

Figure 67. Israel Smart Watering Controllers Revenue Growth 2019-2024 (\$ Millions)

Figure 68. Turkey Smart Watering Controllers Revenue Growth 2019-2024 (\$ Millions)

Figure 69. GCC Country Smart Watering Controllers Revenue Growth 2019-2024 (\$ Millions)

Figure 70. Manufacturing Cost Structure Analysis of Smart Watering Controllers in 2023

Figure 71. Manufacturing Process Analysis of Smart Watering Controllers

Figure 72. Industry Chain Structure of Smart Watering Controllers

Figure 73. Channels of Distribution

Figure 74. Global Smart Watering Controllers Sales Market Forecast by Region (2025-2030)

Figure 75. Global Smart Watering Controllers Revenue Market Share Forecast by Region (2025-2030)

Figure 76. Global Smart Watering Controllers Sales Market Share Forecast by Type (2025-2030)

Figure 77. Global Smart Watering Controllers Revenue Market Share Forecast by Type (2025-2030)

Figure 78. Global Smart Watering Controllers Sales Market Share Forecast by Application (2025-2030)

Figure 79. Global Smart Watering Controllers Revenue Market Share Forecast by Application (2025-2030)



#### I would like to order

Product name: Global Smart Watering Controllers Market Growth 2024-2030

Product link: <a href="https://marketpublishers.com/r/GF755D59B09DEN.html">https://marketpublishers.com/r/GF755D59B09DEN.html</a>

Price: US\$ 3,660.00 (Single User License / Electronic Delivery)

If you want to order Corporate License or Hard Copy, please, contact our Customer

Service:

info@marketpublishers.com

### **Payment**

To pay by Credit Card (Visa, MasterCard, American Express, PayPal), please, click button on product page <a href="https://marketpublishers.com/r/GF755D59B09DEN.html">https://marketpublishers.com/r/GF755D59B09DEN.html</a>

To pay by Wire Transfer, please, fill in your contact details in the form below:

First name:	
Last name:	
Email:	
Company:	
Address:	
City:	
Zip code:	
Country:	
Tel:	
Fax:	
Your message:	
	**All fields are required
	Custumer signature

Please, note that by ordering from marketpublishers.com you are agreeing to our Terms & Conditions at <a href="https://marketpublishers.com/docs/terms.html">https://marketpublishers.com/docs/terms.html</a>

To place an order via fax simply print this form, fill in the information below and fax the completed form to +44 20 7900 3970