

# Global Small Pitch LED Display Market Growth 2024-2030

https://marketpublishers.com/r/GA3B44A2C69EN.html

Date: January 2024

Pages: 138

Price: US\$ 3,660.00 (Single User License)

ID: GA3B44A2C69EN

# **Abstracts**

The report requires updating with new data and is sent in 48 hours after order is placed.

According to our LPI (LP Information) latest study, the global Small Pitch LED Display market size was valued at US\$ 2303.8 million in 2023. With growing demand in downstream market, the Small Pitch LED Display is forecast to a readjusted size of US\$ 11310 million by 2030 with a CAGR of 25.5% during review period.

The research report highlights the growth potential of the global Small Pitch LED Display market. Small Pitch LED Display are expected to show stable growth in the future market. However, product differentiation, reducing costs, and supply chain optimization remain crucial for the widespread adoption of Small Pitch LED Display. Market players need to invest in research and development, forge strategic partnerships, and align their offerings with evolving consumer preferences to capitalize on the immense opportunities presented by the Small Pitch LED Display market.

he pitch of a LED screen defines the distance between the pixels. Small Pitch LED Display refers to the pixel pitch of LED Display which is below 2.5mm, including P2.5, P2.0, P1.8, P1.5 P 1.2, P 1, P 0.7, etc. With the development of LED display, it has been defined the pixel pitch below 2mm as the small pitch LED Display. In this report, we define the LED Display which the pixel pitch is below 2.5mm as the small pitch LED Display.

Leyard, Unilumin, Qiangli, Absen, Liantronics, SiliconCore, Samsung, Christie, Elec-Tech International (Retop) and SANSI are the top 10 of Small Pitch LED Display, with about 79% market shares.



#### **Key Features:**

The report on Small Pitch LED Display market reflects various aspects and provide valuable insights into the industry.

Market Size and Growth: The research report provide an overview of the current size and growth of the Small Pitch LED Display market. It may include historical data, market segmentation by Pixel Pitch (e.g., P2.1-P2.5 mm, P1.7-P2.0 mm), and regional breakdowns.

Market Drivers and Challenges: The report can identify and analyse the factors driving the growth of the Small Pitch LED Display market, such as government regulations, environmental concerns, technological advancements, and changing consumer preferences. It can also highlight the challenges faced by the industry, including infrastructure limitations, range anxiety, and high upfront costs.

Competitive Landscape: The research report provides analysis of the competitive landscape within the Small Pitch LED Display market. It includes profiles of key players, their market share, strategies, and product offerings. The report can also highlight emerging players and their potential impact on the market.

Technological Developments: The research report can delve into the latest technological developments in the Small Pitch LED Display industry. This include advancements in Small Pitch LED Display technology, Small Pitch LED Display new entrants, Small Pitch LED Display new investment, and other innovations that are shaping the future of Small Pitch LED Display.

Downstream Procumbent Preference: The report can shed light on customer procumbent behaviour and adoption trends in the Small Pitch LED Display market. It includes factors influencing customer 'purchasing decisions, preferences for Small Pitch LED Display product.

Government Policies and Incentives: The research report analyse the impact of government policies and incentives on the Small Pitch LED Display market. This may include an assessment of regulatory frameworks, subsidies, tax incentives, and other measures aimed at promoting Small Pitch LED Display market. The report also evaluates the effectiveness of these policies in driving market growth.

Environmental Impact and Sustainability: The research report assess the environmental



impact and sustainability aspects of the Small Pitch LED Display market.

Market Forecasts and Future Outlook: Based on the analysis conducted, the research report provide market forecasts and outlook for the Small Pitch LED Display industry. This includes projections of market size, growth rates, regional trends, and predictions on technological advancements and policy developments.

Recommendations and Opportunities: The report conclude with recommendations for industry stakeholders, policymakers, and investors. It highlights potential opportunities for market players to capitalize on emerging trends, overcome challenges, and contribute to the growth and development of the Small Pitch LED Display market.

### Market Segmentation:

Small Pitch LED Display market is split by Pixel Pitch and by Application. For the period 2019-2030, the growth among segments provides accurate calculations and forecasts for consumption value by Pixel Pitch, and by Application in terms of volume and value.

# Segmentation by pixel pitch

P2.1-P2.5 mm

P1.7-P2.0 mm

P1.3-P1.69 mm

P1.0-P1.29 mm

Below P1mm

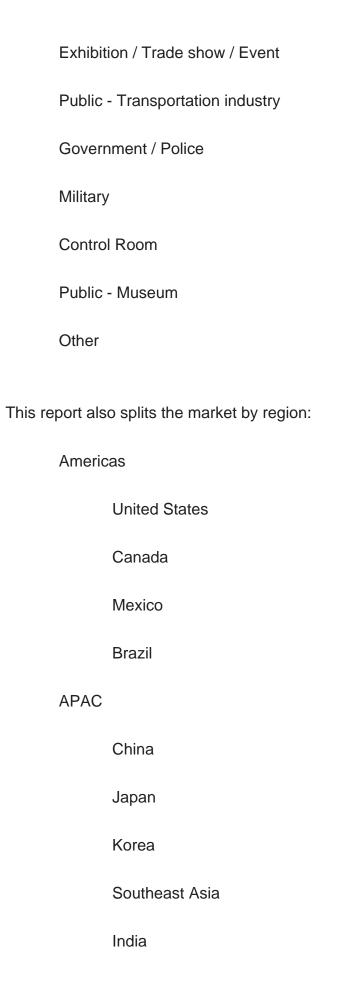
# Segmentation by application

Commercial - Retail Store

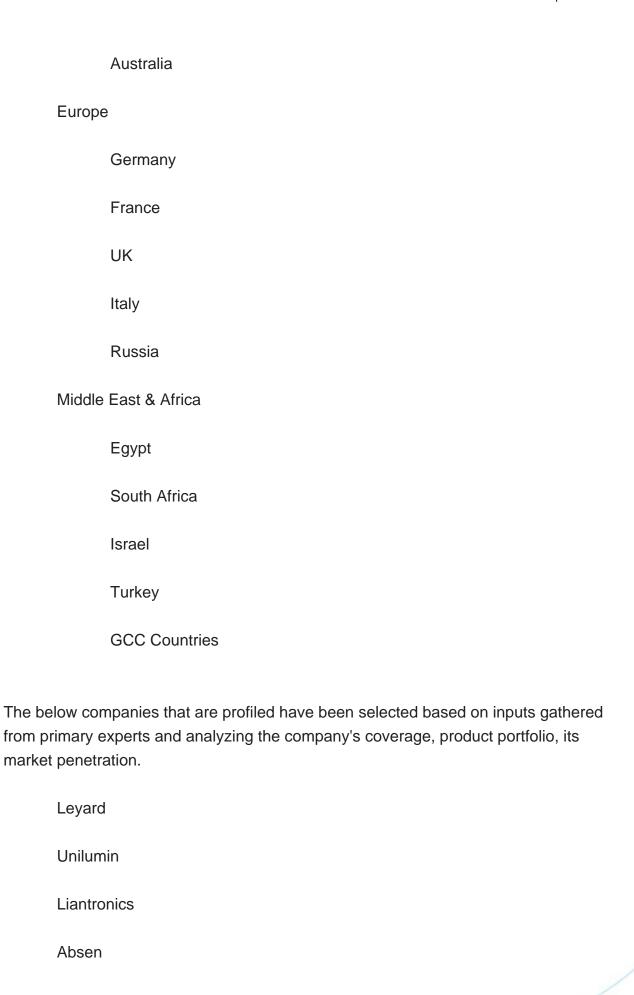
Corporate Office / Meeting room

TV/Media industry - Studio etc

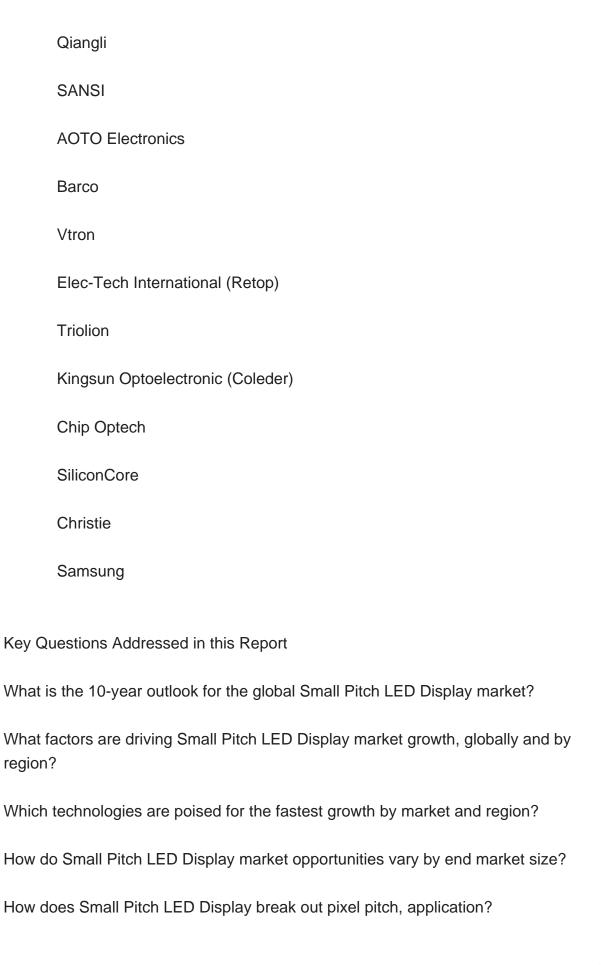














### **Contents**

#### 1 SCOPE OF THE REPORT

- 1.1 Market Introduction
- 1.2 Years Considered
- 1.3 Research Objectives
- 1.4 Market Research Methodology
- 1.5 Research Process and Data Source
- 1.6 Economic Indicators
- 1.7 Currency Considered
- 1.8 Market Estimation Caveats

#### **2 EXECUTIVE SUMMARY**

- 2.1 World Market Overview
- 2.1.1 Global Small Pitch LED Display Annual Sales 2019-2030
- 2.1.2 World Current & Future Analysis for Small Pitch LED Display by Geographic Region, 2019, 2023 & 2030
- 2.1.3 World Current & Future Analysis for Small Pitch LED Display by Country/Region, 2019, 2023 & 2030
- 2.2 Small Pitch LED Display Segment by Pixel Pitch
  - 2.2.1 P2.1-P2.5 mm
  - 2.2.2 P1.7-P2.0 mm
  - 2.2.3 P1.3-P1.69 mm
  - 2.2.4 P1.0-P1.29 mm
  - 2.2.5 Below P1mm
- 2.3 Small Pitch LED Display Sales by Pixel Pitch
  - 2.3.1 Global Small Pitch LED Display Sales Market Share by Pixel Pitch (2019-2024)
- 2.3.2 Global Small Pitch LED Display Revenue and Market Share by Pixel Pitch (2019-2024)
- 2.3.3 Global Small Pitch LED Display Sale Price by Pixel Pitch (2019-2024)
- 2.4 Small Pitch LED Display Segment by Application
  - 2.4.1 Commercial Retail Store
  - 2.4.2 Corporate Office / Meeting room
  - 2.4.3 TV/Media industry Studio etc
  - 2.4.4 Exhibition / Trade show / Event
  - 2.4.5 Public Transportation industry
  - 2.4.6 Government / Police



- 2.4.7 Military
- 2.4.8 Control Room
- 2.4.9 Public Museum
- 2.4.10 Other
- 2.5 Small Pitch LED Display Sales by Application
  - 2.5.1 Global Small Pitch LED Display Sale Market Share by Application (2019-2024)
- 2.5.2 Global Small Pitch LED Display Revenue and Market Share by Application (2019-2024)
  - 2.5.3 Global Small Pitch LED Display Sale Price by Application (2019-2024)

#### 3 GLOBAL SMALL PITCH LED DISPLAY BY COMPANY

- 3.1 Global Small Pitch LED Display Breakdown Data by Company
  - 3.1.1 Global Small Pitch LED Display Annual Sales by Company (2019-2024)
  - 3.1.2 Global Small Pitch LED Display Sales Market Share by Company (2019-2024)
- 3.2 Global Small Pitch LED Display Annual Revenue by Company (2019-2024)
  - 3.2.1 Global Small Pitch LED Display Revenue by Company (2019-2024)
- 3.2.2 Global Small Pitch LED Display Revenue Market Share by Company (2019-2024)
- 3.3 Global Small Pitch LED Display Sale Price by Company
- 3.4 Key Manufacturers Small Pitch LED Display Producing Area Distribution, Sales Area, Product Type
  - 3.4.1 Key Manufacturers Small Pitch LED Display Product Location Distribution
- 3.4.2 Players Small Pitch LED Display Products Offered
- 3.5 Market Concentration Rate Analysis
  - 3.5.1 Competition Landscape Analysis
  - 3.5.2 Concentration Ratio (CR3, CR5 and CR10) & (2019-2024)
- 3.6 New Products and Potential Entrants
- 3.7 Mergers & Acquisitions, Expansion

# 4 WORLD HISTORIC REVIEW FOR SMALL PITCH LED DISPLAY BY GEOGRAPHIC REGION

- 4.1 World Historic Small Pitch LED Display Market Size by Geographic Region (2019-2024)
- 4.1.1 Global Small Pitch LED Display Annual Sales by Geographic Region (2019-2024)
- 4.1.2 Global Small Pitch LED Display Annual Revenue by Geographic Region (2019-2024)



- 4.2 World Historic Small Pitch LED Display Market Size by Country/Region (2019-2024)
- 4.2.1 Global Small Pitch LED Display Annual Sales by Country/Region (2019-2024)
- 4.2.2 Global Small Pitch LED Display Annual Revenue by Country/Region (2019-2024)
- 4.3 Americas Small Pitch LED Display Sales Growth
- 4.4 APAC Small Pitch LED Display Sales Growth
- 4.5 Europe Small Pitch LED Display Sales Growth
- 4.6 Middle East & Africa Small Pitch LED Display Sales Growth

#### **5 AMERICAS**

- 5.1 Americas Small Pitch LED Display Sales by Country
- 5.1.1 Americas Small Pitch LED Display Sales by Country (2019-2024)
- 5.1.2 Americas Small Pitch LED Display Revenue by Country (2019-2024)
- 5.2 Americas Small Pitch LED Display Sales by Pixel Pitch
- 5.3 Americas Small Pitch LED Display Sales by Application
- 5.4 United States
- 5.5 Canada
- 5.6 Mexico
- 5.7 Brazil

#### 6 APAC

- 6.1 APAC Small Pitch LED Display Sales by Region
  - 6.1.1 APAC Small Pitch LED Display Sales by Region (2019-2024)
  - 6.1.2 APAC Small Pitch LED Display Revenue by Region (2019-2024)
- 6.2 APAC Small Pitch LED Display Sales by Pixel Pitch
- 6.3 APAC Small Pitch LED Display Sales by Application
- 6.4 China
- 6.5 Japan
- 6.6 South Korea
- 6.7 Southeast Asia
- 6.8 India
- 6.9 Australia
- 6.10 China Taiwan

#### **7 EUROPE**

- 7.1 Europe Small Pitch LED Display by Country
  - 7.1.1 Europe Small Pitch LED Display Sales by Country (2019-2024)



- 7.1.2 Europe Small Pitch LED Display Revenue by Country (2019-2024)
- 7.2 Europe Small Pitch LED Display Sales by Pixel Pitch
- 7.3 Europe Small Pitch LED Display Sales by Application
- 7.4 Germany
- 7.5 France
- 7.6 UK
- 7.7 Italy
- 7.8 Russia

#### **8 MIDDLE EAST & AFRICA**

- 8.1 Middle East & Africa Small Pitch LED Display by Country
  - 8.1.1 Middle East & Africa Small Pitch LED Display Sales by Country (2019-2024)
  - 8.1.2 Middle East & Africa Small Pitch LED Display Revenue by Country (2019-2024)
- 8.2 Middle East & Africa Small Pitch LED Display Sales by Pixel Pitch
- 8.3 Middle East & Africa Small Pitch LED Display Sales by Application
- 8.4 Egypt
- 8.5 South Africa
- 8.6 Israel
- 8.7 Turkey
- 8.8 GCC Countries

#### 9 MARKET DRIVERS, CHALLENGES AND TRENDS

- 9.1 Market Drivers & Growth Opportunities
- 9.2 Market Challenges & Risks
- 9.3 Industry Trends

#### 10 MANUFACTURING COST STRUCTURE ANALYSIS

- 10.1 Raw Material and Suppliers
- 10.2 Manufacturing Cost Structure Analysis of Small Pitch LED Display
- 10.3 Manufacturing Process Analysis of Small Pitch LED Display
- 10.4 Industry Chain Structure of Small Pitch LED Display

#### 11 MARKETING, DISTRIBUTORS AND CUSTOMER

- 11.1 Sales Channel
  - 11.1.1 Direct Channels



- 11.1.2 Indirect Channels
- 11.2 Small Pitch LED Display Distributors
- 11.3 Small Pitch LED Display Customer

# 12 WORLD FORECAST REVIEW FOR SMALL PITCH LED DISPLAY BY GEOGRAPHIC REGION

- 12.1 Global Small Pitch LED Display Market Size Forecast by Region
  - 12.1.1 Global Small Pitch LED Display Forecast by Region (2025-2030)
- 12.1.2 Global Small Pitch LED Display Annual Revenue Forecast by Region (2025-2030)
- 12.2 Americas Forecast by Country
- 12.3 APAC Forecast by Region
- 12.4 Europe Forecast by Country
- 12.5 Middle East & Africa Forecast by Country
- 12.6 Global Small Pitch LED Display Forecast by Pixel Pitch
- 12.7 Global Small Pitch LED Display Forecast by Application

#### 13 KEY PLAYERS ANALYSIS

- 13.1 Leyard
  - 13.1.1 Leyard Company Information
  - 13.1.2 Leyard Small Pitch LED Display Product Portfolios and Specifications
- 13.1.3 Leyard Small Pitch LED Display Sales, Revenue, Price and Gross Margin (2019-2024)
  - 13.1.4 Leyard Main Business Overview
  - 13.1.5 Leyard Latest Developments
- 13.2 Unilumin
  - 13.2.1 Unilumin Company Information
  - 13.2.2 Unilumin Small Pitch LED Display Product Portfolios and Specifications
- 13.2.3 Unilumin Small Pitch LED Display Sales, Revenue, Price and Gross Margin (2019-2024)
  - 13.2.4 Unilumin Main Business Overview
  - 13.2.5 Unilumin Latest Developments
- 13.3 Liantronics
  - 13.3.1 Liantronics Company Information
  - 13.3.2 Liantronics Small Pitch LED Display Product Portfolios and Specifications
- 13.3.3 Liantronics Small Pitch LED Display Sales, Revenue, Price and Gross Margin (2019-2024)



- 13.3.4 Liantronics Main Business Overview
- 13.3.5 Liantronics Latest Developments
- 13.4 Absen
  - 13.4.1 Absen Company Information
  - 13.4.2 Absen Small Pitch LED Display Product Portfolios and Specifications
- 13.4.3 Absen Small Pitch LED Display Sales, Revenue, Price and Gross Margin (2019-2024)
  - 13.4.4 Absen Main Business Overview
  - 13.4.5 Absen Latest Developments
- 13.5 Qiangli
  - 13.5.1 Qiangli Company Information
- 13.5.2 Qiangli Small Pitch LED Display Product Portfolios and Specifications
- 13.5.3 Qiangli Small Pitch LED Display Sales, Revenue, Price and Gross Margin (2019-2024)
  - 13.5.4 Qiangli Main Business Overview
  - 13.5.5 Qiangli Latest Developments
- 13.6 SANSI
  - 13.6.1 SANSI Company Information
  - 13.6.2 SANSI Small Pitch LED Display Product Portfolios and Specifications
- 13.6.3 SANSI Small Pitch LED Display Sales, Revenue, Price and Gross Margin (2019-2024)
  - 13.6.4 SANSI Main Business Overview
  - 13.6.5 SANSI Latest Developments
- 13.7 AOTO Electronics
  - 13.7.1 AOTO Electronics Company Information
- 13.7.2 AOTO Electronics Small Pitch LED Display Product Portfolios and Specifications
- 13.7.3 AOTO Electronics Small Pitch LED Display Sales, Revenue, Price and Gross Margin (2019-2024)
  - 13.7.4 AOTO Electronics Main Business Overview
  - 13.7.5 AOTO Electronics Latest Developments
- 13.8 Barco
  - 13.8.1 Barco Company Information
  - 13.8.2 Barco Small Pitch LED Display Product Portfolios and Specifications
- 13.8.3 Barco Small Pitch LED Display Sales, Revenue, Price and Gross Margin (2019-2024)
  - 13.8.4 Barco Main Business Overview
  - 13.8.5 Barco Latest Developments
- 13.9 Vtron



- 13.9.1 Vtron Company Information
- 13.9.2 Vtron Small Pitch LED Display Product Portfolios and Specifications
- 13.9.3 Vtron Small Pitch LED Display Sales, Revenue, Price and Gross Margin (2019-2024)
  - 13.9.4 Vtron Main Business Overview
  - 13.9.5 Vtron Latest Developments
- 13.10 Elec-Tech International (Retop)
  - 13.10.1 Elec-Tech International (Retop) Company Information
- 13.10.2 Elec-Tech International (Retop) Small Pitch LED Display Product Portfolios and Specifications
- 13.10.3 Elec-Tech International (Retop) Small Pitch LED Display Sales, Revenue, Price and Gross Margin (2019-2024)
- 13.10.4 Elec-Tech International (Retop) Main Business Overview
- 13.10.5 Elec-Tech International (Retop) Latest Developments
- 13.11 Triolion
  - 13.11.1 Triolion Company Information
  - 13.11.2 Triolion Small Pitch LED Display Product Portfolios and Specifications
- 13.11.3 Triolion Small Pitch LED Display Sales, Revenue, Price and Gross Margin (2019-2024)
  - 13.11.4 Triolion Main Business Overview
  - 13.11.5 Triolion Latest Developments
- 13.12 Kingsun Optoelectronic (Coleder)
- 13.12.1 Kingsun Optoelectronic (Coleder) Company Information
- 13.12.2 Kingsun Optoelectronic (Coleder) Small Pitch LED Display Product Portfolios and Specifications
- 13.12.3 Kingsun Optoelectronic (Coleder) Small Pitch LED Display Sales, Revenue, Price and Gross Margin (2019-2024)
  - 13.12.4 Kingsun Optoelectronic (Coleder) Main Business Overview
  - 13.12.5 Kingsun Optoelectronic (Coleder) Latest Developments
- 13.13 Chip Optech
  - 13.13.1 Chip Optech Company Information
- 13.13.2 Chip Optech Small Pitch LED Display Product Portfolios and Specifications
- 13.13.3 Chip Optech Small Pitch LED Display Sales, Revenue, Price and Gross Margin (2019-2024)
  - 13.13.4 Chip Optech Main Business Overview
  - 13.13.5 Chip Optech Latest Developments
- 13.14 SiliconCore
  - 13.14.1 SiliconCore Company Information
- 13.14.2 SiliconCore Small Pitch LED Display Product Portfolios and Specifications



- 13.14.3 SiliconCore Small Pitch LED Display Sales, Revenue, Price and Gross Margin (2019-2024)
  - 13.14.4 SiliconCore Main Business Overview
  - 13.14.5 SiliconCore Latest Developments
- 13.15 Christie
  - 13.15.1 Christie Company Information
  - 13.15.2 Christie Small Pitch LED Display Product Portfolios and Specifications
- 13.15.3 Christie Small Pitch LED Display Sales, Revenue, Price and Gross Margin (2019-2024)
  - 13.15.4 Christie Main Business Overview
  - 13.15.5 Christie Latest Developments
- 13.16 Samsung
  - 13.16.1 Samsung Company Information
  - 13.16.2 Samsung Small Pitch LED Display Product Portfolios and Specifications
- 13.16.3 Samsung Small Pitch LED Display Sales, Revenue, Price and Gross Margin (2019-2024)
  - 13.16.4 Samsung Main Business Overview
  - 13.16.5 Samsung Latest Developments

#### 14 RESEARCH FINDINGS AND CONCLUSION



# **List Of Tables**

#### LIST OF TABLES

- Table 1. Small Pitch LED Display Annual Sales CAGR by Geographic Region (2019, 2023 & 2030) & (\$ millions)
- Table 2. Small Pitch LED Display Annual Sales CAGR by Country/Region (2019, 2023 & 2030) & (\$ millions)
- Table 3. Major Players of P2.1-P2.5 mm
- Table 4. Major Players of P1.7-P2.0 mm
- Table 5. Major Players of P1.3-P1.69 mm
- Table 6. Major Players of P1.0-P1.29 mm
- Table 7. Major Players of Below P1mm
- Table 8. Global Small Pitch LED Display Sales by Pixel Pitch (2019-2024) & (Sq. m)
- Table 9. Global Small Pitch LED Display Sales Market Share by Pixel Pitch (2019-2024)
- Table 10. Global Small Pitch LED Display Revenue by Pixel Pitch (2019-2024) & (\$ million)
- Table 11. Global Small Pitch LED Display Revenue Market Share by Pixel Pitch (2019-2024)
- Table 12. Global Small Pitch LED Display Sale Price by Pixel Pitch (2019-2024) & (USD/Sq.m)
- Table 13. Global Small Pitch LED Display Sales by Application (2019-2024) & (Sq. m)
- Table 14. Global Small Pitch LED Display Sales Market Share by Application (2019-2024)
- Table 15. Global Small Pitch LED Display Revenue by Application (2019-2024)
- Table 16. Global Small Pitch LED Display Revenue Market Share by Application (2019-2024)
- Table 17. Global Small Pitch LED Display Sale Price by Application (2019-2024) & (USD/Sq.m)
- Table 18. Global Small Pitch LED Display Sales by Company (2019-2024) & (Sq. m)
- Table 19. Global Small Pitch LED Display Sales Market Share by Company (2019-2024)
- Table 20. Global Small Pitch LED Display Revenue by Company (2019-2024) (\$ Millions)
- Table 21. Global Small Pitch LED Display Revenue Market Share by Company (2019-2024)
- Table 22. Global Small Pitch LED Display Sale Price by Company (2019-2024) & (USD/Sq.m)
- Table 23. Key Manufacturers Small Pitch LED Display Producing Area Distribution and



#### Sales Area

- Table 24. Players Small Pitch LED Display Products Offered
- Table 25. Small Pitch LED Display Concentration Ratio (CR3, CR5 and CR10) & (2019-2024)
- Table 26. New Products and Potential Entrants
- Table 27. Mergers & Acquisitions, Expansion
- Table 28. Global Small Pitch LED Display Sales by Geographic Region (2019-2024) & (Sq. m)
- Table 29. Global Small Pitch LED Display Sales Market Share Geographic Region (2019-2024)
- Table 30. Global Small Pitch LED Display Revenue by Geographic Region (2019-2024) & (\$ millions)
- Table 31. Global Small Pitch LED Display Revenue Market Share by Geographic Region (2019-2024)
- Table 32. Global Small Pitch LED Display Sales by Country/Region (2019-2024) & (Sq. m)
- Table 33. Global Small Pitch LED Display Sales Market Share by Country/Region (2019-2024)
- Table 34. Global Small Pitch LED Display Revenue by Country/Region (2019-2024) & (\$ millions)
- Table 35. Global Small Pitch LED Display Revenue Market Share by Country/Region (2019-2024)
- Table 36. Americas Small Pitch LED Display Sales by Country (2019-2024) & (Sq. m)
- Table 37. Americas Small Pitch LED Display Sales Market Share by Country (2019-2024)
- Table 38. Americas Small Pitch LED Display Revenue by Country (2019-2024) & (\$ Millions)
- Table 39. Americas Small Pitch LED Display Revenue Market Share by Country (2019-2024)
- Table 40. Americas Small Pitch LED Display Sales by Type (2019-2024) & (Sq. m)
- Table 41. Americas Small Pitch LED Display Sales by Application (2019-2024) & (Sq. m)
- Table 42. APAC Small Pitch LED Display Sales by Region (2019-2024) & (Sq. m)
- Table 43. APAC Small Pitch LED Display Sales Market Share by Region (2019-2024)
- Table 44. APAC Small Pitch LED Display Revenue by Region (2019-2024) & (\$ Millions)
- Table 45. APAC Small Pitch LED Display Revenue Market Share by Region (2019-2024)
- Table 46. APAC Small Pitch LED Display Sales by Pixel Pitch (2019-2024) & (Sq. m)



- Table 47. APAC Small Pitch LED Display Sales by Application (2019-2024) & (Sq. m)
- Table 48. Europe Small Pitch LED Display Sales by Country (2019-2024) & (Sq. m)
- Table 49. Europe Small Pitch LED Display Sales Market Share by Country (2019-2024)
- Table 50. Europe Small Pitch LED Display Revenue by Country (2019-2024) & (\$ Millions)
- Table 51. Europe Small Pitch LED Display Revenue Market Share by Country (2019-2024)
- Table 52. Europe Small Pitch LED Display Sales by Type (2019-2024) & (Sq. m)
- Table 53. Europe Small Pitch LED Display Sales by Application (2019-2024) & (Sq. m)
- Table 54. Middle East & Africa Small Pitch LED Display Sales by Country (2019-2024) & (Sq. m)
- Table 55. Middle East & Africa Small Pitch LED Display Sales Market Share by Country (2019-2024)
- Table 56. Middle East & Africa Small Pitch LED Display Revenue by Country (2019-2024) & (\$ Millions)
- Table 57. Middle East & Africa Small Pitch LED Display Revenue Market Share by Country (2019-2024)
- Table 58. Middle East & Africa Small Pitch LED Display Sales by Pixel Pitch (2019-2024) & (Sq. m)
- Table 59. Middle East & Africa Small Pitch LED Display Sales by Application (2019-2024) & (Sq. m)
- Table 60. Key Market Drivers & Growth Opportunities of Small Pitch LED Display
- Table 61. Key Market Challenges & Risks of Small Pitch LED Display
- Table 62. Key Industry Trends of Small Pitch LED Display
- Table 63. Small Pitch LED Display Raw Material
- Table 64. Key Suppliers of Raw Materials
- Table 65. Small Pitch LED Display Distributors List
- Table 66. Small Pitch LED Display Customer List
- Table 67. Global Small Pitch LED Display Sales Forecast by Region (2025-2030) & (Sq. m)
- Table 68. Global Small Pitch LED Display Revenue Forecast by Region (2025-2030) & (\$ millions)
- Table 69. Americas Small Pitch LED Display Sales Forecast by Country (2025-2030) & (Sq. m)
- Table 70. Americas Small Pitch LED Display Revenue Forecast by Country (2025-2030) & (\$ millions)
- Table 71. APAC Small Pitch LED Display Sales Forecast by Region (2025-2030) & (Sq. m)
- Table 72. APAC Small Pitch LED Display Revenue Forecast by Region (2025-2030) &



(\$ millions)

Table 73. Europe Small Pitch LED Display Sales Forecast by Country (2025-2030) & (Sq. m)

Table 74. Europe Small Pitch LED Display Revenue Forecast by Country (2025-2030) & (\$ millions)

Table 75. Middle East & Africa Small Pitch LED Display Sales Forecast by Country (2025-2030) & (Sq. m)

Table 76. Middle East & Africa Small Pitch LED Display Revenue Forecast by Country (2025-2030) & (\$ millions)

Table 77. Global Small Pitch LED Display Sales Forecast by Pixel Pitch (2025-2030) & (Sq. m)

Table 78. Global Small Pitch LED Display Revenue Forecast by Pixel Pitch (2025-2030) & (\$ Millions)

Table 79. Global Small Pitch LED Display Sales Forecast by Application (2025-2030) & (Sq. m)

Table 80. Global Small Pitch LED Display Revenue Forecast by Application (2025-2030) & (\$ Millions)

Table 81. Leyard Basic Information, Small Pitch LED Display Manufacturing Base, Sales Area and Its Competitors

Table 82. Leyard Small Pitch LED Display Product Portfolios and Specifications

Table 83. Leyard Small Pitch LED Display Sales (Sq. m), Revenue (\$ Million), Price (USD/Sq.m) and Gross Margin (2019-2024)

Table 84. Leyard Main Business

Table 85. Leyard Latest Developments

Table 86. Unilumin Basic Information, Small Pitch LED Display Manufacturing Base, Sales Area and Its Competitors

Table 87. Unilumin Small Pitch LED Display Product Portfolios and Specifications

Table 88. Unilumin Small Pitch LED Display Sales (Sq. m), Revenue (\$ Million), Price (USD/Sq.m) and Gross Margin (2019-2024)

Table 89. Unilumin Main Business

Table 90. Unilumin Latest Developments

Table 91. Liantronics Basic Information, Small Pitch LED Display Manufacturing Base,

Sales Area and Its Competitors

Table 92. Liantronics Small Pitch LED Display Product Portfolios and Specifications

Table 93. Liantronics Small Pitch LED Display Sales (Sq. m), Revenue (\$ Million), Price (USD/Sq.m) and Gross Margin (2019-2024)

Table 94. Liantronics Main Business

Table 95. Liantronics Latest Developments

Table 96. Absen Basic Information, Small Pitch LED Display Manufacturing Base, Sales



Area and Its Competitors

Table 97. Absen Small Pitch LED Display Product Portfolios and Specifications

Table 98. Absen Small Pitch LED Display Sales (Sq. m), Revenue (\$ Million), Price

(USD/Sq.m) and Gross Margin (2019-2024)

Table 99. Absen Main Business

Table 100. Absen Latest Developments

Table 101. Qiangli Basic Information, Small Pitch LED Display Manufacturing Base,

Sales Area and Its Competitors

Table 102. Qiangli Small Pitch LED Display Product Portfolios and Specifications

Table 103. Qiangli Small Pitch LED Display Sales (Sq. m), Revenue (\$ Million), Price

(USD/Sq.m) and Gross Margin (2019-2024)

Table 104. Qiangli Main Business

Table 105. Qiangli Latest Developments

Table 106. SANSI Basic Information, Small Pitch LED Display Manufacturing Base,

Sales Area and Its Competitors

Table 107. SANSI Small Pitch LED Display Product Portfolios and Specifications

Table 108. SANSI Small Pitch LED Display Sales (Sq. m), Revenue (\$ Million), Price

(USD/Sq.m) and Gross Margin (2019-2024)

Table 109. SANSI Main Business

Table 110. SANSI Latest Developments

Table 111. AOTO Electronics Basic Information, Small Pitch LED Display Manufacturing

Base, Sales Area and Its Competitors

Table 112. AOTO Electronics Small Pitch LED Display Product Portfolios and

**Specifications** 

Table 113. AOTO Electronics Small Pitch LED Display Sales (Sq. m), Revenue (\$

Million), Price (USD/Sq.m) and Gross Margin (2019-2024)

Table 114. AOTO Electronics Main Business

Table 115. AOTO Electronics Latest Developments

Table 116. Barco Basic Information, Small Pitch LED Display Manufacturing Base,

Sales Area and Its Competitors

Table 117. Barco Small Pitch LED Display Product Portfolios and Specifications

Table 118. Barco Small Pitch LED Display Sales (Sq. m), Revenue (\$ Million), Price

(USD/Sq.m) and Gross Margin (2019-2024)

Table 119. Barco Main Business

Table 120. Barco Latest Developments

Table 121. Vtron Basic Information, Small Pitch LED Display Manufacturing Base, Sales

Area and Its Competitors

Table 122. Vtron Small Pitch LED Display Product Portfolios and Specifications

Table 123. Vtron Small Pitch LED Display Sales (Sq. m), Revenue (\$ Million), Price



(USD/Sq.m) and Gross Margin (2019-2024)

Table 124. Vtron Main Business

Table 125. Vtron Latest Developments

Table 126. Elec-Tech International (Retop) Basic Information, Small Pitch LED Display Manufacturing Base, Sales Area and Its Competitors

Table 127. Elec-Tech International (Retop) Small Pitch LED Display Product Portfolios and Specifications

Table 128. Elec-Tech International (Retop) Small Pitch LED Display Sales (Sq. m),

Revenue (\$ Million), Price (USD/Sq.m) and Gross Margin (2019-2024)

Table 129. Elec-Tech International (Retop) Main Business

Table 130. Elec-Tech International (Retop) Latest Developments

Table 131. Triolion Basic Information, Small Pitch LED Display Manufacturing Base,

Sales Area and Its Competitors

Table 132. Triolion Small Pitch LED Display Product Portfolios and Specifications

Table 133. Triolion Small Pitch LED Display Sales (Sq. m), Revenue (\$ Million), Price (USD/Sq.m) and Gross Margin (2019-2024)

Table 134. Triolion Main Business

Table 135. Triolion Latest Developments

Table 136. Kingsun Optoelectronic (Coleder) Basic Information, Small Pitch LED

Display Manufacturing Base, Sales Area and Its Competitors

Table 137. Kingsun Optoelectronic (Coleder) Small Pitch LED Display Product

Portfolios and Specifications

Table 138. Kingsun Optoelectronic (Coleder) Small Pitch LED Display Sales (Sq. m),

Revenue (\$ Million), Price (USD/Sq.m) and Gross Margin (2019-2024)

Table 139. Kingsun Optoelectronic (Coleder) Main Business

Table 140. Kingsun Optoelectronic (Coleder) Latest Developments

Table 141. Chip Optech Basic Information, Small Pitch LED Display Manufacturing

Base, Sales Area and Its Competitors

Table 142. Chip Optech Small Pitch LED Display Product Portfolios and Specifications

Table 143. Chip Optech Small Pitch LED Display Sales (Sq. m), Revenue (\$ Million),

Price (USD/Sq.m) and Gross Margin (2019-2024)

Table 144. Chip Optech Main Business

Table 145. Chip Optech Latest Developments

Table 146. SiliconCore Basic Information, Small Pitch LED Display Manufacturing Base,

Sales Area and Its Competitors

Table 147. SiliconCore Small Pitch LED Display Product Portfolios and Specifications

Table 148. SiliconCore Small Pitch LED Display Sales (Sq. m), Revenue (\$ Million),

Price (USD/Sq.m) and Gross Margin (2019-2024)

Table 149. SiliconCore Main Business



Table 150. SiliconCore Latest Developments

Table 151. Christie Basic Information, Small Pitch LED Display Manufacturing Base,

Sales Area and Its Competitors

Table 152. Christie Small Pitch LED Display Product Portfolios and Specifications

Table 153. Christie Small Pitch LED Display Sales (Sq. m), Revenue (\$ Million), Price

(USD/Sq.m) and Gross Margin (2019-2024)

Table 154. Christie Main Business

Table 155. Christie Latest Developments

Table 156. Samsung Basic Information, Small Pitch LED Display Manufacturing Base,

Sales Area and Its Competitors

Table 157. Samsung Small Pitch LED Display Product Portfolios and Specifications

Table 158. Samsung Small Pitch LED Display Sales (Sq. m), Revenue (\$ Million), Price

(USD/Sq.m) and Gross Margin (2019-2024)

Table 159. Samsung Main Business

Table 160. Samsung Latest Developments



# **List Of Figures**

#### **LIST OF FIGURES**

- Figure 1. Picture of Small Pitch LED Display
- Figure 2. Small Pitch LED Display Report Years Considered
- Figure 3. Research Objectives
- Figure 4. Research Methodology
- Figure 5. Research Process and Data Source
- Figure 6. Global Small Pitch LED Display Sales Growth Rate 2019-2030 (Sq. m)
- Figure 7. Global Small Pitch LED Display Revenue Growth Rate 2019-2030 (\$ Millions)
- Figure 8. Small Pitch LED Display Sales by Region (2019, 2023 & 2030) & (\$ Millions)
- Figure 9. Product Picture of P2.1-P2.5 mm
- Figure 10. Product Picture of P1.7-P2.0 mm
- Figure 11. Product Picture of P1.3-P1.69 mm
- Figure 12. Product Picture of P1.0-P1.29 mm
- Figure 13. Product Picture of Below P1mm
- Figure 14. Global Small Pitch LED Display Sales Market Share by Pixel Pitch in 2023
- Figure 15. Global Small Pitch LED Display Revenue Market Share by Pixel Pitch (2019-2024)
- Figure 16. Small Pitch LED Display Consumed in Commercial Retail Store
- Figure 17. Global Small Pitch LED Display Market: Commercial Retail Store (2019-2024) & (Sq. m)
- Figure 18. Small Pitch LED Display Consumed in Corporate Office / Meeting room
- Figure 19. Global Small Pitch LED Display Market: Corporate Office / Meeting room (2019-2024) & (Sq. m)
- Figure 20. Small Pitch LED Display Consumed in TV/Media industry Studio etc
- Figure 21. Global Small Pitch LED Display Market: TV/Media industry Studio etc (2019-2024) & (Sq. m)
- Figure 22. Small Pitch LED Display Consumed in Exhibition / Trade show / Event
- Figure 23. Global Small Pitch LED Display Market: Exhibition / Trade show / Event (2019-2024) & (Sq. m)
- Figure 24. Small Pitch LED Display Consumed in Public Transportation industry
- Figure 25. Global Small Pitch LED Display Market: Public Transportation industry (2019-2024) & (Sq. m)
- Figure 26. Small Pitch LED Display Consumed in Government / Police
- Figure 27. Global Small Pitch LED Display Market: Government / Police (2019-2024) & (Sq. m)
- Figure 28. Small Pitch LED Display Consumed in Military



- Figure 29. Global Small Pitch LED Display Market: Military (2019-2024) & (Sq. m)
- Figure 30. Small Pitch LED Display Consumed in Control Room
- Figure 31. Global Small Pitch LED Display Market: Control Room (2019-2024) & (Sq. m)
- Figure 32. Small Pitch LED Display Consumed in Public Museum
- Figure 33. Global Small Pitch LED Display Market: Public Museum (2019-2024) & (Sq. m)
- Figure 34. Small Pitch LED Display Consumed in Other
- Figure 35. Global Small Pitch LED Display Market: Other (2019-2024) & (Sq. m)
- Figure 36. Global Small Pitch LED Display Sales Market Share by Application (2023)
- Figure 37. Global Small Pitch LED Display Revenue Market Share by Application in 2023
- Figure 38. Small Pitch LED Display Sales Market by Company in 2023 (Sq. m)
- Figure 39. Global Small Pitch LED Display Sales Market Share by Company in 2023
- Figure 40. Small Pitch LED Display Revenue Market by Company in 2023 (\$ Million)
- Figure 41. Global Small Pitch LED Display Revenue Market Share by Company in 2023
- Figure 42. Global Small Pitch LED Display Sales Market Share by Geographic Region (2019-2024)
- Figure 43. Global Small Pitch LED Display Revenue Market Share by Geographic Region in 2023
- Figure 44. Americas Small Pitch LED Display Sales 2019-2024 (Sq. m)
- Figure 45. Americas Small Pitch LED Display Revenue 2019-2024 (\$ Millions)
- Figure 46. APAC Small Pitch LED Display Sales 2019-2024 (Sq. m)
- Figure 47. APAC Small Pitch LED Display Revenue 2019-2024 (\$ Millions)
- Figure 48. Europe Small Pitch LED Display Sales 2019-2024 (Sq. m)
- Figure 49. Europe Small Pitch LED Display Revenue 2019-2024 (\$ Millions)
- Figure 50. Middle East & Africa Small Pitch LED Display Sales 2019-2024 (Sq. m)
- Figure 51. Middle East & Africa Small Pitch LED Display Revenue 2019-2024 (\$ Millions)
- Figure 52. Americas Small Pitch LED Display Sales Market Share by Country in 2023
- Figure 53. Americas Small Pitch LED Display Revenue Market Share by Country in 2023
- Figure 54. Americas Small Pitch LED Display Sales Market Share by Pixel Pitch (2019-2024)
- Figure 55. Americas Small Pitch LED Display Sales Market Share by Application (2019-2024)
- Figure 56. United States Small Pitch LED Display Revenue Growth 2019-2024 (\$ Millions)
- Figure 57. Canada Small Pitch LED Display Revenue Growth 2019-2024 (\$ Millions)



- Figure 58. Mexico Small Pitch LED Display Revenue Growth 2019-2024 (\$ Millions)
- Figure 59. Brazil Small Pitch LED Display Revenue Growth 2019-2024 (\$ Millions)
- Figure 60. APAC Small Pitch LED Display Sales Market Share by Region in 2023
- Figure 61. APAC Small Pitch LED Display Revenue Market Share by Regions in 2023
- Figure 62. APAC Small Pitch LED Display Sales Market Share by Pixel Pitch (2019-2024)
- Figure 63. APAC Small Pitch LED Display Sales Market Share by Application (2019-2024)
- Figure 64. China Small Pitch LED Display Revenue Growth 2019-2024 (\$ Millions)
- Figure 65. Japan Small Pitch LED Display Revenue Growth 2019-2024 (\$ Millions)
- Figure 66. South Korea Small Pitch LED Display Revenue Growth 2019-2024 (\$ Millions)
- Figure 67. Southeast Asia Small Pitch LED Display Revenue Growth 2019-2024 (\$ Millions)
- Figure 68. India Small Pitch LED Display Revenue Growth 2019-2024 (\$ Millions)
- Figure 69. Australia Small Pitch LED Display Revenue Growth 2019-2024 (\$ Millions)
- Figure 70. China Taiwan Small Pitch LED Display Revenue Growth 2019-2024 (\$ Millions)
- Figure 71. Europe Small Pitch LED Display Sales Market Share by Country in 2023
- Figure 72. Europe Small Pitch LED Display Revenue Market Share by Country in 2023
- Figure 73. Europe Small Pitch LED Display Sales Market Share by Pixel Pitch (2019-2024)
- Figure 74. Europe Small Pitch LED Display Sales Market Share by Application (2019-2024)
- Figure 75. Germany Small Pitch LED Display Revenue Growth 2019-2024 (\$ Millions)
- Figure 76. France Small Pitch LED Display Revenue Growth 2019-2024 (\$ Millions)
- Figure 77. UK Small Pitch LED Display Revenue Growth 2019-2024 (\$ Millions)
- Figure 78. Italy Small Pitch LED Display Revenue Growth 2019-2024 (\$ Millions)
- Figure 79. Russia Small Pitch LED Display Revenue Growth 2019-2024 (\$ Millions)
- Figure 80. Middle East & Africa Small Pitch LED Display Sales Market Share by Country in 2023
- Figure 81. Middle East & Africa Small Pitch LED Display Revenue Market Share by Country in 2023
- Figure 82. Middle East & Africa Small Pitch LED Display Sales Market Share by Pixel Pitch (2019-2024)
- Figure 83. Middle East & Africa Small Pitch LED Display Sales Market Share by Application (2019-2024)
- Figure 84. Egypt Small Pitch LED Display Revenue Growth 2019-2024 (\$ Millions)
- Figure 85. South Africa Small Pitch LED Display Revenue Growth 2019-2024 (\$



# Millions)

- Figure 86. Israel Small Pitch LED Display Revenue Growth 2019-2024 (\$ Millions)
- Figure 87. Turkey Small Pitch LED Display Revenue Growth 2019-2024 (\$ Millions)
- Figure 88. GCC Country Small Pitch LED Display Revenue Growth 2019-2024 (\$ Millions)
- Figure 89. Manufacturing Cost Structure Analysis of Small Pitch LED Display in 2023
- Figure 90. Manufacturing Process Analysis of Small Pitch LED Display
- Figure 91. Industry Chain Structure of Small Pitch LED Display
- Figure 92. Channels of Distribution
- Figure 93. Global Small Pitch LED Display Sales Market Forecast by Region (2025-2030)
- Figure 94. Global Small Pitch LED Display Revenue Market Share Forecast by Region (2025-2030)
- Figure 95. Global Small Pitch LED Display Sales Market Share Forecast by Pixel Pitch (2025-2030)
- Figure 96. Global Small Pitch LED Display Revenue Market Share Forecast by Pixel Pitch (2025-2030)
- Figure 97. Global Small Pitch LED Display Sales Market Share Forecast by Application (2025-2030)
- Figure 98. Global Small Pitch LED Display Revenue Market Share Forecast by Application (2025-2030)



#### I would like to order

Product name: Global Small Pitch LED Display Market Growth 2024-2030

Product link: https://marketpublishers.com/r/GA3B44A2C69EN.html

Price: US\$ 3,660.00 (Single User License / Electronic Delivery)

If you want to order Corporate License or Hard Copy, please, contact our Customer

Service:

info@marketpublishers.com

# **Payment**

To pay by Credit Card (Visa, MasterCard, American Express, PayPal), please, click button on product page <a href="https://marketpublishers.com/r/GA3B44A2C69EN.html">https://marketpublishers.com/r/GA3B44A2C69EN.html</a>

To pay by Wire Transfer, please, fill in your contact details in the form below:

First name:	
Last name:	
Email:	
Company:	
Address:	
City:	
Zip code:	
Country:	
Tel:	
Fax:	
Your message:	
	**All fields are required
	Custumer signature

Please, note that by ordering from marketpublishers.com you are agreeing to our Terms & Conditions at <a href="https://marketpublishers.com/docs/terms.html">https://marketpublishers.com/docs/terms.html</a>

To place an order via fax simply print this form, fill in the information below and fax the completed form to +44 20 7900 3970