

Global Small Articulated Front Loader Market Growth 2023-2029

https://marketpublishers.com/r/G0D1ACC4CDE3EN.html

Date: November 2023

Pages: 135

Price: US\$ 3,660.00 (Single User License)

ID: G0D1ACC4CDE3EN

Abstracts

The report requires updating with new data and is sent in 48 hours after order is placed.

According to our LPI (LP Information) latest study, the global Small Articulated Front Loader market size was valued at US\$ million in 2022. With growing demand in downstream market, the Small Articulated Front Loader is forecast to a readjusted size of US\$ million by 2029 with a CAGR of % during review period.

The research report highlights the growth potential of the global Small Articulated Front Loader market. Small Articulated Front Loader are expected to show stable growth in the future market. However, product differentiation, reducing costs, and supply chain optimization remain crucial for the widespread adoption of Small Articulated Front Loader. Market players need to invest in research and development, forge strategic partnerships, and align their offerings with evolving consumer preferences to capitalize on the immense opportunities presented by the Small Articulated Front Loader market.

A small articulated loader, also known as a mini articulated loader or compact articulated loader, is a versatile piece of construction and material handling equipment.

Key Features:

The report on Small Articulated Front Loader market reflects various aspects and provide valuable insights into the industry.

Market Size and Growth: The research report provide an overview of the current size and growth of the Small Articulated Front Loader market. It may include historical data, market segmentation by Type (e.g., Below 10 hp, 10 hp-25 hp), and regional



breakdowns.

Market Drivers and Challenges: The report can identify and analyse the factors driving the growth of the Small Articulated Front Loader market, such as government regulations, environmental concerns, technological advancements, and changing consumer preferences. It can also highlight the challenges faced by the industry, including infrastructure limitations, range anxiety, and high upfront costs.

Competitive Landscape: The research report provides analysis of the competitive landscape within the Small Articulated Front Loader market. It includes profiles of key players, their market share, strategies, and product offerings. The report can also highlight emerging players and their potential impact on the market.

Technological Developments: The research report can delve into the latest technological developments in the Small Articulated Front Loader industry. This include advancements in Small Articulated Front Loader technology, Small Articulated Front Loader new investment, and other innovations that are shaping the future of Small Articulated Front Loader.

Downstream Procumbent Preference: The report can shed light on customer procumbent behaviour and adoption trends in the Small Articulated Front Loader market. It includes factors influencing customer 'purchasing decisions, preferences for Small Articulated Front Loader product.

Government Policies and Incentives: The research report analyse the impact of government policies and incentives on the Small Articulated Front Loader market. This may include an assessment of regulatory frameworks, subsidies, tax incentives, and other measures aimed at promoting Small Articulated Front Loader market. The report also evaluates the effectiveness of these policies in driving market growth.

Environmental Impact and Sustainability: The research report assess the environmental impact and sustainability aspects of the Small Articulated Front Loader market.

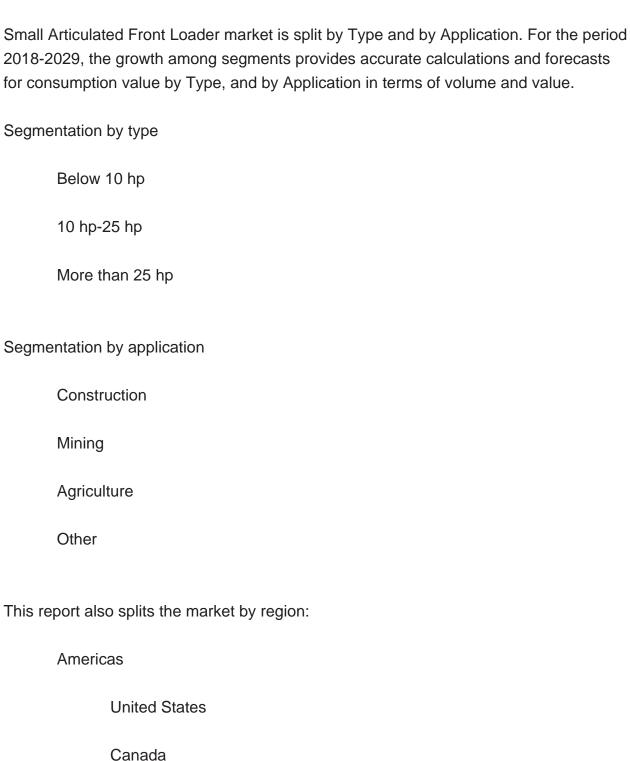
Market Forecasts and Future Outlook: Based on the analysis conducted, the research report provide market forecasts and outlook for the Small Articulated Front Loader industry. This includes projections of market size, growth rates, regional trends, and predictions on technological advancements and policy developments.

Recommendations and Opportunities: The report conclude with recommendations for



industry stakeholders, policymakers, and investors. It highlights potential opportunities for market players to capitalize on emerging trends, overcome challenges, and contribute to the growth and development of the Small Articulated Front Loader market.

Market Segmentation:



Mexico



	Brazil	
APAC		
	China	
	Japan	
	Korea	
	Southeast Asia	
	India	
	Australia	
Europe		
	Germany	
	France	
	UK	
	Italy	
	Russia	
Middle East & Africa		
	Egypt	
	South Africa	
	Israel	
	T 1.	

Turkey



GCC Countries

The below companies that are profiled have been selected based on inputs gathered from primary experts and analyzing the company's coverage, product portfolio, its market penetration.

Bobcat
SHERPA
Volvo
Manitou Group
Vermeer
Takeuchi
Case Construction Equipment
Gehl
Richway Industries
Multione
Avant Tecno
Schaffer Loaders
Hitachi
Cat
XCMG
Mantrac



John Deere

Key Questions Addressed in this Report

What is the 10-year outlook for the global Small Articulated Front Loader market?

What factors are driving Small Articulated Front Loader market growth, globally and by region?

Which technologies are poised for the fastest growth by market and region?

How do Small Articulated Front Loader market opportunities vary by end market size?

How does Small Articulated Front Loader break out type, application?



Contents

The report requires updating with new data and is sent in 48 hours after order is placed.

According to our LPI (LP Information) latest study, the global Small Articulated Front Loader market size was valued at US\$ million in 2022. With growing demand in downstream market, the Small Articulated Front Loader is forecast to a readjusted size of US\$ million by 2029 with a CAGR of % during review period.

The research report highlights the growth potential of the global Small Articulated Front Loader market. Small Articulated Front Loader are expected to show stable growth in the future market. However, product differentiation, reducing costs, and supply chain optimization remain crucial for the widespread adoption of Small Articulated Front Loader. Market players need to invest in research and development, forge strategic partnerships, and align their offerings with evolving consumer preferences to capitalize on the immense opportunities presented by the Small Articulated Front Loader market.

A small articulated loader, also known as a mini articulated loader or compact articulated loader, is a versatile piece of construction and material handling equipment.

Key Features:

The report on Small Articulated Front Loader market reflects various aspects and provide valuable insights into the industry.

Market Size and Growth: The research report provide an overview of the current size and growth of the Small Articulated Front Loader market. It may include historical data, market segmentation by Type (e.g., Below 10 hp, 10 hp-25 hp), and regional breakdowns.

Market Drivers and Challenges: The report can identify and analyse the factors driving the growth of the Small Articulated Front Loader market, such as government regulations, environmental concerns, technological advancements, and changing consumer preferences. It can also highlight the challenges faced by the industry, including infrastructure limitations, range anxiety, and high upfront costs.

Competitive Landscape: The research report provides analysis of the competitive landscape within the Small Articulated Front Loader market. It includes profiles of key



players, their market share, strategies, and product offerings. The report can also highlight emerging players and their potential impact on the market.

Technological Developments: The research report can delve into the latest technological developments in the Small Articulated Front Loader industry. This include advancements in Small Articulated Front Loader technology, Small Articulated Front Loader new investment, and other innovations that are shaping the future of Small Articulated Front Loader.

Downstream Procumbent Preference: The report can shed light on customer procumbent behaviour and adoption trends in the Small Articulated Front Loader market. It includes factors influencing customer 'purchasing decisions, preferences for Small Articulated Front Loader product.

Government Policies and Incentives: The research report analyse the impact of government policies and incentives on the Small Articulated Front Loader market. This may include an assessment of regulatory frameworks, subsidies, tax incentives, and other measures aimed at promoting Small Articulated Front Loader market. The report also evaluates the effectiveness of these policies in driving market growth.

Environmental Impact and Sustainability: The research report assess the environmental impact and sustainability aspects of the Small Articulated Front Loader market.

Market Forecasts and Future Outlook: Based on the analysis conducted, the research report provide market forecasts and outlook for the Small Articulated Front Loader industry. This includes projections of market size, growth rates, regional trends, and predictions on technological advancements and policy developments.

Recommendations and Opportunities: The report conclude with recommendations for industry stakeholders, policymakers, and investors. It highlights potential opportunities for market players to capitalize on emerging trends, overcome challenges, and contribute to the growth and development of the Small Articulated Front Loader market.


Market Segmentation:

Small Articulated Front Loader market is split by Type and by Application. For the period 2018-2029, the growth among segments provides accurate calculations and forecasts for consumption value by Type, and by Application in terms of volume and value.







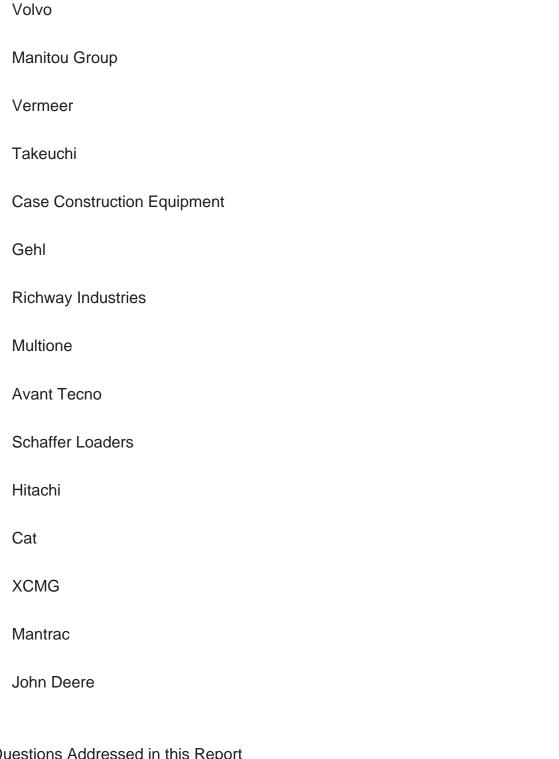


The below companies that are profiled have been selected based on inputs gathered from primary experts and analyzing the company's coverage, product portfolio, its market penetration.

Bobcat

SHERPA





Key Questions Addressed in this Report

What is the 10-year outlook for the global Small Articulated Front Loader market?

What factors are driving Small Articulated Front Loader market growth, globally and by region?



Which technologies are poised for the fastest growth by market and region?

How do Small Articulated Front Loader market opportunities vary by end market size?

How does Small Articulated Front Loader break out type, application?



List Of Tables

LIST OF TABLES

- Table 1. Small Articulated Front Loader Annual Sales CAGR by Geographic Region (2018, 2022 & 2029) & (\$ millions)
- Table 2. Small Articulated Front Loader Annual Sales CAGR by Country/Region (2018, 2022 & 2029) & (\$ millions)
- Table 3. Major Players of Below 10 hp
- Table 4. Major Players of 10 hp-25 hp
- Table 5. Major Players of More than 25 hp
- Table 6. Global Small Articulated Front Loader Sales by Type (2018-2023) & (Units)
- Table 7. Global Small Articulated Front Loader Sales Market Share by Type (2018-2023)
- Table 8. Global Small Articulated Front Loader Revenue by Type (2018-2023) & (\$ million)
- Table 9. Global Small Articulated Front Loader Revenue Market Share by Type (2018-2023)
- Table 10. Global Small Articulated Front Loader Sale Price by Type (2018-2023) & (US\$/Unit)
- Table 11. Global Small Articulated Front Loader Sales by Application (2018-2023) & (Units)
- Table 12. Global Small Articulated Front Loader Sales Market Share by Application (2018-2023)
- Table 13. Global Small Articulated Front Loader Revenue by Application (2018-2023)
- Table 14. Global Small Articulated Front Loader Revenue Market Share by Application (2018-2023)
- Table 15. Global Small Articulated Front Loader Sale Price by Application (2018-2023) & (US\$/Unit)
- Table 16. Global Small Articulated Front Loader Sales by Company (2018-2023) & (Units)
- Table 17. Global Small Articulated Front Loader Sales Market Share by Company (2018-2023)
- Table 18. Global Small Articulated Front Loader Revenue by Company (2018-2023) (\$ Millions)
- Table 19. Global Small Articulated Front Loader Revenue Market Share by Company (2018-2023)
- Table 20. Global Small Articulated Front Loader Sale Price by Company (2018-2023) & (US\$/Unit)



- Table 21. Key Manufacturers Small Articulated Front Loader Producing Area Distribution and Sales Area
- Table 22. Players Small Articulated Front Loader Products Offered
- Table 23. Small Articulated Front Loader Concentration Ratio (CR3, CR5 and CR10) & (2018-2023)
- Table 24. New Products and Potential Entrants
- Table 25. Mergers & Acquisitions, Expansion
- Table 26. Global Small Articulated Front Loader Sales by Geographic Region (2018-2023) & (Units)
- Table 27. Global Small Articulated Front Loader Sales Market Share Geographic Region (2018-2023)
- Table 28. Global Small Articulated Front Loader Revenue by Geographic Region (2018-2023) & (\$ millions)
- Table 29. Global Small Articulated Front Loader Revenue Market Share by Geographic Region (2018-2023)
- Table 30. Global Small Articulated Front Loader Sales by Country/Region (2018-2023) & (Units)
- Table 31. Global Small Articulated Front Loader Sales Market Share by Country/Region (2018-2023)
- Table 32. Global Small Articulated Front Loader Revenue by Country/Region (2018-2023) & (\$ millions)
- Table 33. Global Small Articulated Front Loader Revenue Market Share by Country/Region (2018-2023)
- Table 34. Americas Small Articulated Front Loader Sales by Country (2018-2023) & (Units)
- Table 35. Americas Small Articulated Front Loader Sales Market Share by Country (2018-2023)
- Table 36. Americas Small Articulated Front Loader Revenue by Country (2018-2023) & (\$ Millions)
- Table 37. Americas Small Articulated Front Loader Revenue Market Share by Country (2018-2023)
- Table 38. Americas Small Articulated Front Loader Sales by Type (2018-2023) & (Units)
- Table 39. Americas Small Articulated Front Loader Sales by Application (2018-2023) & (Units)
- Table 40. APAC Small Articulated Front Loader Sales by Region (2018-2023) & (Units)
- Table 41. APAC Small Articulated Front Loader Sales Market Share by Region (2018-2023)
- Table 42. APAC Small Articulated Front Loader Revenue by Region (2018-2023) & (\$ Millions)



- Table 43. APAC Small Articulated Front Loader Revenue Market Share by Region (2018-2023)
- Table 44. APAC Small Articulated Front Loader Sales by Type (2018-2023) & (Units)
- Table 45. APAC Small Articulated Front Loader Sales by Application (2018-2023) & (Units)
- Table 46. Europe Small Articulated Front Loader Sales by Country (2018-2023) & (Units)
- Table 47. Europe Small Articulated Front Loader Sales Market Share by Country (2018-2023)
- Table 48. Europe Small Articulated Front Loader Revenue by Country (2018-2023) & (\$ Millions)
- Table 49. Europe Small Articulated Front Loader Revenue Market Share by Country (2018-2023)
- Table 50. Europe Small Articulated Front Loader Sales by Type (2018-2023) & (Units)
- Table 51. Europe Small Articulated Front Loader Sales by Application (2018-2023) & (Units)
- Table 52. Middle East & Africa Small Articulated Front Loader Sales by Country (2018-2023) & (Units)
- Table 53. Middle East & Africa Small Articulated Front Loader Sales Market Share by Country (2018-2023)
- Table 54. Middle East & Africa Small Articulated Front Loader Revenue by Country (2018-2023) & (\$ Millions)
- Table 55. Middle East & Africa Small Articulated Front Loader Revenue Market Share by Country (2018-2023)
- Table 56. Middle East & Africa Small Articulated Front Loader Sales by Type (2018-2023) & (Units)
- Table 57. Middle East & Africa Small Articulated Front Loader Sales by Application (2018-2023) & (Units)
- Table 58. Key Market Drivers & Growth Opportunities of Small Articulated Front Loader
- Table 59. Key Market Challenges & Risks of Small Articulated Front Loader
- Table 60. Key Industry Trends of Small Articulated Front Loader
- Table 61. Small Articulated Front Loader Raw Material
- Table 62. Key Suppliers of Raw Materials
- Table 63. Small Articulated Front Loader Distributors List
- Table 64. Small Articulated Front Loader Customer List
- Table 65. Global Small Articulated Front Loader Sales Forecast by Region (2024-2029) & (Units)
- Table 66. Global Small Articulated Front Loader Revenue Forecast by Region (2024-2029) & (\$ millions)



Table 67. Americas Small Articulated Front Loader Sales Forecast by Country (2024-2029) & (Units)

Table 68. Americas Small Articulated Front Loader Revenue Forecast by Country (2024-2029) & (\$ millions)

Table 69. APAC Small Articulated Front Loader Sales Forecast by Region (2024-2029) & (Units)

Table 70. APAC Small Articulated Front Loader Revenue Forecast by Region (2024-2029) & (\$ millions)

Table 71. Europe Small Articulated Front Loader Sales Forecast by Country (2024-2029) & (Units)

Table 72. Europe Small Articulated Front Loader Revenue Forecast by Country (2024-2029) & (\$ millions)

Table 73. Middle East & Africa Small Articulated Front Loader Sales Forecast by Country (2024-2029) & (Units)

Table 74. Middle East & Africa Small Articulated Front Loader Revenue Forecast by Country (2024-2029) & (\$ millions)

Table 75. Global Small Articulated Front Loader Sales Forecast by Type (2024-2029) & (Units)

Table 76. Global Small Articulated Front Loader Revenue Forecast by Type (2024-2029) & (\$ Millions)

Table 77. Global Small Articulated Front Loader Sales Forecast by Application (2024-2029) & (Units)

Table 78. Global Small Articulated Front Loader Revenue Forecast by Application (2024-2029) & (\$ Millions)

Table 79. Bobcat Basic Information, Small Articulated Front Loader Manufacturing Base, Sales Area and Its Competitors

Table 80. Bobcat Small Articulated Front Loader Product Portfolios and Specifications

Table 81. Bobcat Small Articulated Front Loader Sales (Units), Revenue (\$ Million),

Price (US\$/Unit) and Gross Margin (2018-2023)

Table 82. Bobcat Main Business

Table 83. Bobcat Latest Developments

Table 84. SHERPA Basic Information, Small Articulated Front Loader Manufacturing Base, Sales Area and Its Competitors

Table 85. SHERPA Small Articulated Front Loader Product Portfolios and Specifications

Table 86. SHERPA Small Articulated Front Loader Sales (Units), Revenue (\$ Million),

Price (US\$/Unit) and Gross Margin (2018-2023)

Table 87. SHERPA Main Business

Table 88. SHERPA Latest Developments

Table 89. Volvo Basic Information, Small Articulated Front Loader Manufacturing Base,



Sales Area and Its Competitors

Table 90. Volvo Small Articulated Front Loader Product Portfolios and Specifications

Table 91. Volvo Small Articulated Front Loader Sales (Units), Revenue (\$ Million), Price (US\$/Unit) and Gross Margin (2018-2023)

Table 92. Volvo Main Business

Table 93. Volvo Latest Developments

Table 94. Manitou Group Basic Information, Small Articulated Front Loader

Manufacturing Base, Sales Area and Its Competitors

Table 95. Manitou Group Small Articulated Front Loader Product Portfolios and Specifications

Table 96. Manitou Group Small Articulated Front Loader Sales (Units), Revenue (\$

Million), Price (US\$/Unit) and Gross Margin (2018-2023)

Table 97. Manitou Group Main Business

Table 98. Manitou Group Latest Developments

Table 99. Vermeer Basic Information, Small Articulated Front Loader Manufacturing

Base, Sales Area and Its Competitors

Table 100. Vermeer Small Articulated Front Loader Product Portfolios and Specifications

Table 101. Vermeer Small Articulated Front Loader Sales (Units), Revenue (\$ Million),

Price (US\$/Unit) and Gross Margin (2018-2023)

Table 102. Vermeer Main Business

Table 103. Vermeer Latest Developments

Table 104. Takeuchi Basic Information, Small Articulated Front Loader Manufacturing

Base, Sales Area and Its Competitors

Table 105. Takeuchi Small Articulated Front Loader Product Portfolios and

Specifications

Table 106. Takeuchi Small Articulated Front Loader Sales (Units), Revenue (\$ Million),

Price (US\$/Unit) and Gross Margin (2018-2023)

Table 107. Takeuchi Main Business

Table 108. Takeuchi Latest Developments

Table 109. Case Construction Equipment Basic Information, Small Articulated Front

Loader Manufacturing Base, Sales Area and Its Competitors

Table 110. Case Construction Equipment Small Articulated Front Loader Product

Portfolios and Specifications

Table 111. Case Construction Equipment Small Articulated Front Loader Sales (Units),

Revenue (\$ Million), Price (US\$/Unit) and Gross Margin (2018-2023)

Table 112. Case Construction Equipment Main Business

Table 113. Case Construction Equipment Latest Developments

Table 114. Gehl Basic Information, Small Articulated Front Loader Manufacturing Base,



Sales Area and Its Competitors

Table 115. Gehl Small Articulated Front Loader Product Portfolios and Specifications

Table 116. Gehl Small Articulated Front Loader Sales (Units), Revenue (\$ Million), Price

(US\$/Unit) and Gross Margin (2018-2023)

Table 117. Gehl Main Business

Table 118. Gehl Latest Developments

Table 119. Richway Industries Basic Information, Small Articulated Front Loader

Manufacturing Base, Sales Area and Its Competitors

Table 120. Richway Industries Small Articulated Front Loader Product Portfolios and

Specifications

Table 121. Richway Industries Small Articulated Front Loader Sales (Units), Revenue (\$

Million), Price (US\$/Unit) and Gross Margin (2018-2023)

Table 122. Richway Industries Main Business

Table 123. Richway Industries Latest Developments

Table 124. Multione Basic Information, Small Articulated Front Loader Manufacturing

Base, Sales Area and Its Competitors

Table 125. Multione Small Articulated Front Loader Product Portfolios and

Specifications

Table 126. Multione Small Articulated Front Loader Sales (Units), Revenue (\$ Million),

Price (US\$/Unit) and Gross Margin (2018-2023)

Table 127. Multione Main Business

Table 128. Multione Latest Developments

Table 129. Avant Tecno Basic Information, Small Articulated Front Loader

Manufacturing Base, Sales Area and Its Competitors

Table 130. Avant Tecno Small Articulated Front Loader Product Portfolios and

Specifications

Table 131. Avant Tecno Small Articulated Front Loader Sales (Units), Revenue (\$

Million), Price (US\$/Unit) and Gross Margin (2018-2023)

Table 132. Avant Tecno Main Business

Table 133. Avant Tecno Latest Developments

Table 134. Schaffer Loaders Basic Information, Small Articulated Front Loader

Manufacturing Base, Sales Area and Its Competitors

Table 135. Schaffer Loaders Small Articulated Front Loader Product Portfolios and

Specifications

Table 136. Schaffer Loaders Small Articulated Front Loader Sales (Units), Revenue (\$

Million), Price (US\$/Unit) and Gross Margin (2018-2023)

Table 137. Schaffer Loaders Main Business

Table 138. Schaffer Loaders Latest Developments

Table 139. Hitachi Basic Information, Small Articulated Front Loader Manufacturing



Base, Sales Area and Its Competitors

Table 140. Hitachi Small Articulated Front Loader Product Portfolios and Specifications

Table 141. Hitachi Small Articulated Front Loader Sales (Units), Revenue (\$ Million),

Price (US\$/Unit) and Gross Margin (2018-2023)

Table 142. Hitachi Main Business

Table 143. Hitachi Latest Developments

Table 144. Cat Basic Information, Small Articulated Front Loader Manufacturing Base,

Sales Area and Its Competitors

Table 145. Cat Small Articulated Front Loader Product Portfolios and Specifications

Table 146. Cat Small Articulated Front Loader Sales (Units), Revenue (\$ Million), Price

(US\$/Unit) and Gross Margin (2018-2023)

Table 147. Cat Main Business

Table 148. Cat Latest Developments

Table 149. XCMG Basic Information, Small Articulated Front Loader Manufacturing

Base, Sales Area and Its Competitors

Table 150. XCMG Small Articulated Front Loader Product Portfolios and Specifications

Table 151. XCMG Small Articulated Front Loader Sales (Units), Revenue (\$ Million),

Price (US\$/Unit) and Gross Margin (2018-2023)

Table 152. XCMG Main Business

Table 153. XCMG Latest Developments

Table 154. Mantrac Basic Information, Small Articulated Front Loader Manufacturing

Base, Sales Area and Its Competitors

Table 155. Mantrac Small Articulated Front Loader Product Portfolios and Specifications

Table 156. Mantrac Small Articulated Front Loader Sales (Units), Revenue (\$ Million),

Price (US\$/Unit) and Gross Margin (2018-2023)

Table 157. Mantrac Main Business

Table 158. Mantrac Latest Developments

Table 159. John Deere Basic Information, Small Articulated Front Loader Manufacturing

Base, Sales Area and Its Competitors

Table 160. John Deere Small Articulated Front Loader Product Portfolios and

Specifications

Table 161. John Deere Small Articulated Front Loader Sales (Units), Revenue (\$

Million), Price (US\$/Unit) and Gross Margin (2018-2023)

Table 162. John Deere Main Business

Table 163. John Deere Latest Developments



List Of Figures

LIST OF FIGURES

- Figure 1. Picture of Small Articulated Front Loader
- Figure 2. Small Articulated Front Loader Report Years Considered
- Figure 3. Research Objectives
- Figure 4. Research Methodology
- Figure 5. Research Process and Data Source
- Figure 6. Global Small Articulated Front Loader Sales Growth Rate 2018-2029 (Units)
- Figure 7. Global Small Articulated Front Loader Revenue Growth Rate 2018-2029 (\$ Millions)
- Figure 8. Small Articulated Front Loader Sales by Region (2018, 2022 & 2029) & (\$ Millions)
- Figure 9. Product Picture of Below 10 hp
- Figure 10. Product Picture of 10 hp-25 hp
- Figure 11. Product Picture of More than 25 hp
- Figure 12. Global Small Articulated Front Loader Sales Market Share by Type in 2022
- Figure 13. Global Small Articulated Front Loader Revenue Market Share by Type (2018-2023)
- Figure 14. Small Articulated Front Loader Consumed in Construction
- Figure 15. Global Small Articulated Front Loader Market: Construction (2018-2023) & (Units)
- Figure 16. Small Articulated Front Loader Consumed in Mining
- Figure 17. Global Small Articulated Front Loader Market: Mining (2018-2023) & (Units)
- Figure 18. Small Articulated Front Loader Consumed in Agriculture
- Figure 19. Global Small Articulated Front Loader Market: Agriculture (2018-2023) & (Units)
- Figure 20. Small Articulated Front Loader Consumed in Other
- Figure 21. Global Small Articulated Front Loader Market: Other (2018-2023) & (Units)
- Figure 22. Global Small Articulated Front Loader Sales Market Share by Application (2022)
- Figure 23. Global Small Articulated Front Loader Revenue Market Share by Application in 2022
- Figure 24. Small Articulated Front Loader Sales Market by Company in 2022 (Units)
- Figure 25. Global Small Articulated Front Loader Sales Market Share by Company in 2022
- Figure 26. Small Articulated Front Loader Revenue Market by Company in 2022 (\$ Million)



- Figure 27. Global Small Articulated Front Loader Revenue Market Share by Company in 2022
- Figure 28. Global Small Articulated Front Loader Sales Market Share by Geographic Region (2018-2023)
- Figure 29. Global Small Articulated Front Loader Revenue Market Share by Geographic Region in 2022
- Figure 30. Americas Small Articulated Front Loader Sales 2018-2023 (Units)
- Figure 31. Americas Small Articulated Front Loader Revenue 2018-2023 (\$ Millions)
- Figure 32. APAC Small Articulated Front Loader Sales 2018-2023 (Units)
- Figure 33. APAC Small Articulated Front Loader Revenue 2018-2023 (\$ Millions)
- Figure 34. Europe Small Articulated Front Loader Sales 2018-2023 (Units)
- Figure 35. Europe Small Articulated Front Loader Revenue 2018-2023 (\$ Millions)
- Figure 36. Middle East & Africa Small Articulated Front Loader Sales 2018-2023 (Units)
- Figure 37. Middle East & Africa Small Articulated Front Loader Revenue 2018-2023 (\$ Millions)
- Figure 38. Americas Small Articulated Front Loader Sales Market Share by Country in 2022
- Figure 39. Americas Small Articulated Front Loader Revenue Market Share by Country in 2022
- Figure 40. Americas Small Articulated Front Loader Sales Market Share by Type (2018-2023)
- Figure 41. Americas Small Articulated Front Loader Sales Market Share by Application (2018-2023)
- Figure 42. United States Small Articulated Front Loader Revenue Growth 2018-2023 (\$ Millions)
- Figure 43. Canada Small Articulated Front Loader Revenue Growth 2018-2023 (\$ Millions)
- Figure 44. Mexico Small Articulated Front Loader Revenue Growth 2018-2023 (\$ Millions)
- Figure 45. Brazil Small Articulated Front Loader Revenue Growth 2018-2023 (\$ Millions)
- Figure 46. APAC Small Articulated Front Loader Sales Market Share by Region in 2022 Figure 47. APAC Small Articulated Front Loader Revenue Market Share by Regions in
- Figure 48. APAC Small Articulated Front Loader Sales Market Share by Type (2018-2023)
- Figure 49. APAC Small Articulated Front Loader Sales Market Share by Application (2018-2023)
- Figure 50. China Small Articulated Front Loader Revenue Growth 2018-2023 (\$

2022



Millions)

Figure 51. Japan Small Articulated Front Loader Revenue Growth 2018-2023 (\$ Millions)

Figure 52. South Korea Small Articulated Front Loader Revenue Growth 2018-2023 (\$ Millions)

Figure 53. Southeast Asia Small Articulated Front Loader Revenue Growth 2018-2023 (\$ Millions)

Figure 54. India Small Articulated Front Loader Revenue Growth 2018-2023 (\$ Millions)

Figure 55. Australia Small Articulated Front Loader Revenue Growth 2018-2023 (\$ Millions)

Figure 56. China Taiwan Small Articulated Front Loader Revenue Growth 2018-2023 (\$ Millions)

Figure 57. Europe Small Articulated Front Loader Sales Market Share by Country in 2022

Figure 58. Europe Small Articulated Front Loader Revenue Market Share by Country in 2022

Figure 59. Europe Small Articulated Front Loader Sales Market Share by Type (2018-2023)

Figure 60. Europe Small Articulated Front Loader Sales Market Share by Application (2018-2023)

Figure 61. Germany Small Articulated Front Loader Revenue Growth 2018-2023 (\$ Millions)

Figure 62. France Small Articulated Front Loader Revenue Growth 2018-2023 (\$ Millions)

Figure 63. UK Small Articulated Front Loader Revenue Growth 2018-2023 (\$ Millions)

Figure 64. Italy Small Articulated Front Loader Revenue Growth 2018-2023 (\$ Millions)

Figure 65. Russia Small Articulated Front Loader Revenue Growth 2018-2023 (\$ Millions)

Figure 66. Middle East & Africa Small Articulated Front Loader Sales Market Share by Country in 2022

Figure 67. Middle East & Africa Small Articulated Front Loader Revenue Market Share by Country in 2022

Figure 68. Middle East & Africa Small Articulated Front Loader Sales Market Share by Type (2018-2023)

Figure 69. Middle East & Africa Small Articulated Front Loader Sales Market Share by Application (2018-2023)

Figure 70. Egypt Small Articulated Front Loader Revenue Growth 2018-2023 (\$ Millions)

Figure 71. South Africa Small Articulated Front Loader Revenue Growth 2018-2023 (\$



Millions)

- Figure 72. Israel Small Articulated Front Loader Revenue Growth 2018-2023 (\$ Millions)
- Figure 73. Turkey Small Articulated Front Loader Revenue Growth 2018-2023 (\$ Millions)
- Figure 74. GCC Country Small Articulated Front Loader Revenue Growth 2018-2023 (\$ Millions)
- Figure 75. Manufacturing Cost Structure Analysis of Small Articulated Front Loader in 2022
- Figure 76. Manufacturing Process Analysis of Small Articulated Front Loader
- Figure 77. Industry Chain Structure of Small Articulated Front Loader
- Figure 78. Channels of Distribution
- Figure 79. Global Small Articulated Front Loader Sales Market Forecast by Region (2024-2029)
- Figure 80. Global Small Articulated Front Loader Revenue Market Share Forecast by Region (2024-2029)
- Figure 81. Global Small Articulated Front Loader Sales Market Share Forecast by Type (2024-2029)
- Figure 82. Global Small Articulated Front Loader Revenue Market Share Forecast by Type (2024-2029)
- Figure 83. Global Small Articulated Front Loader Sales Market Share Forecast by Application (2024-2029)
- Figure 84. Global Small Articulated Front Loader Revenue Market Share Forecast by Application (2024-2029)



I would like to order

Product name: Global Small Articulated Front Loader Market Growth 2023-2029

Product link: https://marketpublishers.com/r/G0D1ACC4CDE3EN.html

Price: US\$ 3,660.00 (Single User License / Electronic Delivery)

If you want to order Corporate License or Hard Copy, please, contact our Customer

Service:

info@marketpublishers.com

Payment

To pay by Credit Card (Visa, MasterCard, American Express, PayPal), please, click button on product page https://marketpublishers.com/r/G0D1ACC4CDE3EN.html

To pay by Wire Transfer, please, fill in your contact details in the form below:

First name:	
Last name:	
Email:	
Company:	
Address:	
City:	
Zip code:	
Country:	
Tel:	
Fax:	
Your message:	
	**All fields are required
	Custumer signature

Please, note that by ordering from marketpublishers.com you are agreeing to our Terms & Conditions at https://marketpublishers.com/docs/terms.html

To place an order via fax simply print this form, fill in the information below and fax the completed form to +44 20 7900 3970