

Global Slurry Spreading Machine Market Growth 2023-2029

https://marketpublishers.com/r/G60C81F4074DEN.html

Date: April 2023

Pages: 118

Price: US\$ 3,660.00 (Single User License)

ID: G60C81F4074DEN

Abstracts

The report requires updating with new data and is sent in 48 hours after order is placed.

The global Slurry Spreading Machine market size is projected to grow from US\$ million in 2022 to US\$ million in 2029; it is expected to grow at a CAGR of % from 2023 to 2029.

United States market for Slurry Spreading Machine is estimated to increase from US\$ million in 2022 to US\$ million by 2029, at a CAGR of % from 2023 through 2029.

China market for Slurry Spreading Machine is estimated to increase from US\$ million in 2022 to US\$ million by 2029, at a CAGR of % from 2023 through 2029.

Europe market for Slurry Spreading Machine is estimated to increase from US\$ million in 2022 to US\$ million by 2029, at a CAGR of % from 2023 through 2029.

Global key Slurry Spreading Machine players cover CELIKEL Tarim Mak. San. ve Tic. Ltd. Sti., Pel Tuote Oy, BONSEGNA Srl, Jamesway Farm Equipment, Fimaks Makina, Rigual, DANGREVILLE, Nuhn Industries Ltd. and Rolland, etc. In terms of revenue, the global two largest companies occupied for a share nearly % in 2022.

The mud spreader is a kind of mechanical equipment used for fertilization and sowing, mainly used in agriculture, horticulture and forestry and other fields. The machine puts fertilizer and seeds into the hopper in the machine, and then uses rotating rollers or chains to scatter the fertilizer or seeds to achieve fast and uniform fertilization or sowing. The mud spreader usually has a certain degree of mobility and can be installed on a tractor or other agricultural vehicles to facilitate movement and fertilization in the



field. They can also be adjusted as needed to accommodate the application needs of different types of fertilizers and seeds, improving fertilization and planting efficiency. The advantages of the mud spreader include uniform fertilization or sowing, labor saving, high efficiency, and convenient operation, etc., making it one of the indispensable equipment in agricultural production.

LPI (LP Information)' newest research report, the "Slurry Spreading Machine Industry Forecast" looks at past sales and reviews total world Slurry Spreading Machine sales in 2022, providing a comprehensive analysis by region and market sector of projected Slurry Spreading Machine sales for 2023 through 2029. With Slurry Spreading Machine sales broken down by region, market sector and sub-sector, this report provides a detailed analysis in US\$ millions of the world Slurry Spreading Machine industry.

This Insight Report provides a comprehensive analysis of the global Slurry Spreading Machine landscape and highlights key trends related to product segmentation, company formation, revenue, and market share, latest development, and M&A activity. This report also analyzes the strategies of leading global companies with a focus on Slurry Spreading Machine portfolios and capabilities, market entry strategies, market positions, and geographic footprints, to better understand these firms' unique position in an accelerating global Slurry Spreading Machine market.

This Insight Report evaluates the key market trends, drivers, and affecting factors shaping the global outlook for Slurry Spreading Machine and breaks down the forecast by type, by application, geography, and market size to highlight emerging pockets of opportunity. With a transparent methodology based on hundreds of bottom-up qualitative and quantitative market inputs, this study forecast offers a highly nuanced view of the current state and future trajectory in the global Slurry Spreading Machine.

This report presents a comprehensive overview, market shares, and growth opportunities of Slurry Spreading Machine market by product type, application, key manufacturers and key regions and countries.

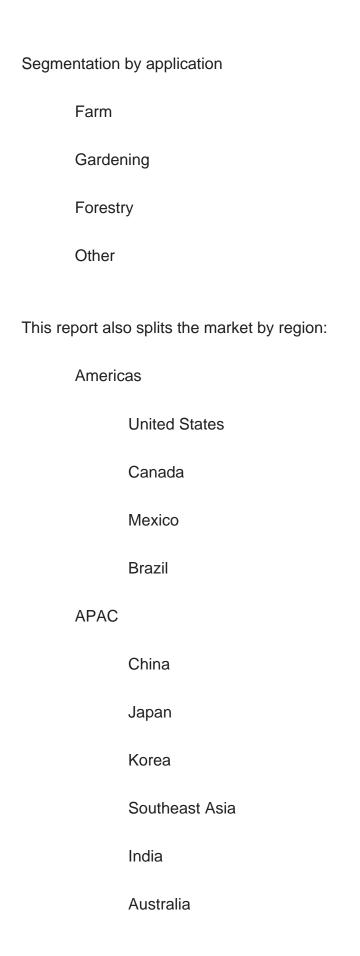
Market Segmentation:

Segmentation by type

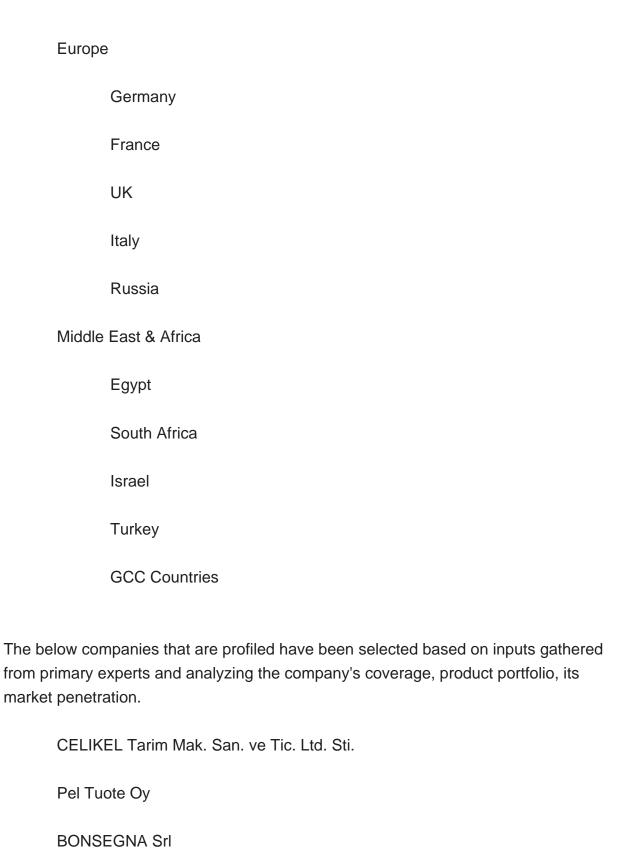
Towed

Self-Propelled





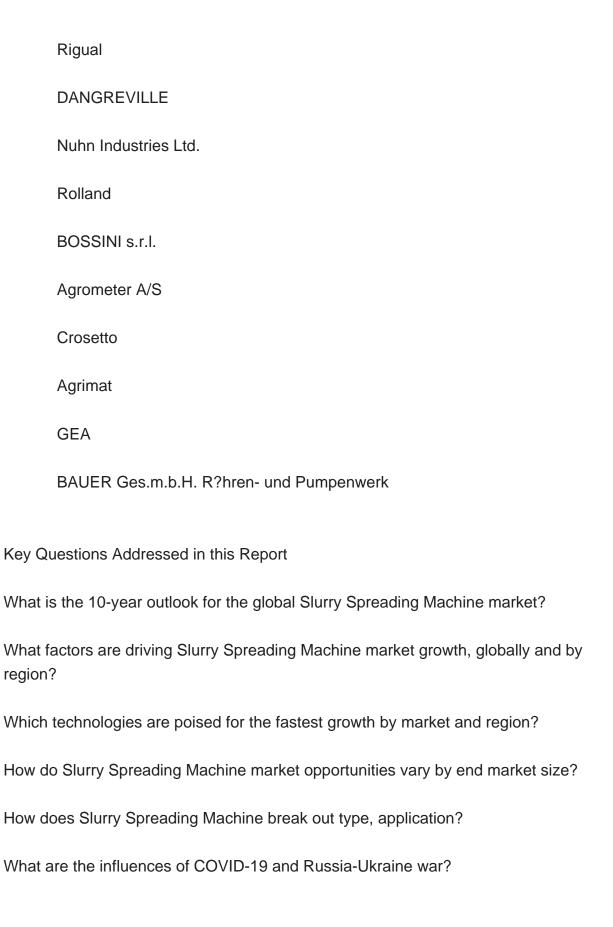




Fimaks Makina

Jamesway Farm Equipment







Contents

1 SCOPE OF THE REPORT

- 1.1 Market Introduction
- 1.2 Years Considered
- 1.3 Research Objectives
- 1.4 Market Research Methodology
- 1.5 Research Process and Data Source
- 1.6 Economic Indicators
- 1.7 Currency Considered
- 1.8 Market Estimation Caveats

2 EXECUTIVE SUMMARY

- 2.1 World Market Overview
 - 2.1.1 Global Slurry Spreading Machine Annual Sales 2018-2029
- 2.1.2 World Current & Future Analysis for Slurry Spreading Machine by Geographic Region, 2018, 2022 & 2029
- 2.1.3 World Current & Future Analysis for Slurry Spreading Machine by Country/Region, 2018, 2022 & 2029
- 2.2 Slurry Spreading Machine Segment by Type
 - 2.2.1 Towed
 - 2.2.2 Self-Propelled
- 2.3 Slurry Spreading Machine Sales by Type
 - 2.3.1 Global Slurry Spreading Machine Sales Market Share by Type (2018-2023)
- 2.3.2 Global Slurry Spreading Machine Revenue and Market Share by Type (2018-2023)
- 2.3.3 Global Slurry Spreading Machine Sale Price by Type (2018-2023)
- 2.4 Slurry Spreading Machine Segment by Application
 - 2.4.1 Farm
 - 2.4.2 Gardening
 - 2.4.3 Forestry
 - 2.4.4 Other
- 2.5 Slurry Spreading Machine Sales by Application
 - 2.5.1 Global Slurry Spreading Machine Sale Market Share by Application (2018-2023)
- 2.5.2 Global Slurry Spreading Machine Revenue and Market Share by Application (2018-2023)
 - 2.5.3 Global Slurry Spreading Machine Sale Price by Application (2018-2023)



3 GLOBAL SLURRY SPREADING MACHINE BY COMPANY

- 3.1 Global Slurry Spreading Machine Breakdown Data by Company
 - 3.1.1 Global Slurry Spreading Machine Annual Sales by Company (2018-2023)
- 3.1.2 Global Slurry Spreading Machine Sales Market Share by Company (2018-2023)
- 3.2 Global Slurry Spreading Machine Annual Revenue by Company (2018-2023)
 - 3.2.1 Global Slurry Spreading Machine Revenue by Company (2018-2023)
- 3.2.2 Global Slurry Spreading Machine Revenue Market Share by Company (2018-2023)
- 3.3 Global Slurry Spreading Machine Sale Price by Company
- 3.4 Key Manufacturers Slurry Spreading Machine Producing Area Distribution, Sales Area, Product Type
 - 3.4.1 Key Manufacturers Slurry Spreading Machine Product Location Distribution
 - 3.4.2 Players Slurry Spreading Machine Products Offered
- 3.5 Market Concentration Rate Analysis
 - 3.5.1 Competition Landscape Analysis
 - 3.5.2 Concentration Ratio (CR3, CR5 and CR10) & (2018-2023)
- 3.6 New Products and Potential Entrants
- 3.7 Mergers & Acquisitions, Expansion

4 WORLD HISTORIC REVIEW FOR SLURRY SPREADING MACHINE BY GEOGRAPHIC REGION

- 4.1 World Historic Slurry Spreading Machine Market Size by Geographic Region (2018-2023)
- 4.1.1 Global Slurry Spreading Machine Annual Sales by Geographic Region (2018-2023)
- 4.1.2 Global Slurry Spreading Machine Annual Revenue by Geographic Region (2018-2023)
- 4.2 World Historic Slurry Spreading Machine Market Size by Country/Region (2018-2023)
 - 4.2.1 Global Slurry Spreading Machine Annual Sales by Country/Region (2018-2023)
- 4.2.2 Global Slurry Spreading Machine Annual Revenue by Country/Region (2018-2023)
- 4.3 Americas Slurry Spreading Machine Sales Growth
- 4.4 APAC Slurry Spreading Machine Sales Growth
- 4.5 Europe Slurry Spreading Machine Sales Growth
- 4.6 Middle East & Africa Slurry Spreading Machine Sales Growth



5 AMERICAS

- 5.1 Americas Slurry Spreading Machine Sales by Country
 - 5.1.1 Americas Slurry Spreading Machine Sales by Country (2018-2023)
 - 5.1.2 Americas Slurry Spreading Machine Revenue by Country (2018-2023)
- 5.2 Americas Slurry Spreading Machine Sales by Type
- 5.3 Americas Slurry Spreading Machine Sales by Application
- 5.4 United States
- 5.5 Canada
- 5.6 Mexico
- 5.7 Brazil

6 APAC

- 6.1 APAC Slurry Spreading Machine Sales by Region
 - 6.1.1 APAC Slurry Spreading Machine Sales by Region (2018-2023)
 - 6.1.2 APAC Slurry Spreading Machine Revenue by Region (2018-2023)
- 6.2 APAC Slurry Spreading Machine Sales by Type
- 6.3 APAC Slurry Spreading Machine Sales by Application
- 6.4 China
- 6.5 Japan
- 6.6 South Korea
- 6.7 Southeast Asia
- 6.8 India
- 6.9 Australia
- 6.10 China Taiwan

7 EUROPE

- 7.1 Europe Slurry Spreading Machine by Country
 - 7.1.1 Europe Slurry Spreading Machine Sales by Country (2018-2023)
 - 7.1.2 Europe Slurry Spreading Machine Revenue by Country (2018-2023)
- 7.2 Europe Slurry Spreading Machine Sales by Type
- 7.3 Europe Slurry Spreading Machine Sales by Application
- 7.4 Germany
- 7.5 France
- 7.6 UK
- 7.7 Italy



7.8 Russia

8 MIDDLE EAST & AFRICA

- 8.1 Middle East & Africa Slurry Spreading Machine by Country
 - 8.1.1 Middle East & Africa Slurry Spreading Machine Sales by Country (2018-2023)
 - 8.1.2 Middle East & Africa Slurry Spreading Machine Revenue by Country (2018-2023)
- 8.2 Middle East & Africa Slurry Spreading Machine Sales by Type
- 8.3 Middle East & Africa Slurry Spreading Machine Sales by Application
- 8.4 Egypt
- 8.5 South Africa
- 8.6 Israel
- 8.7 Turkey
- 8.8 GCC Countries

9 MARKET DRIVERS, CHALLENGES AND TRENDS

- 9.1 Market Drivers & Growth Opportunities
- 9.2 Market Challenges & Risks
- 9.3 Industry Trends

10 MANUFACTURING COST STRUCTURE ANALYSIS

- 10.1 Raw Material and Suppliers
- 10.2 Manufacturing Cost Structure Analysis of Slurry Spreading Machine
- 10.3 Manufacturing Process Analysis of Slurry Spreading Machine
- 10.4 Industry Chain Structure of Slurry Spreading Machine

11 MARKETING, DISTRIBUTORS AND CUSTOMER

- 11.1 Sales Channel
 - 11.1.1 Direct Channels
 - 11.1.2 Indirect Channels
- 11.2 Slurry Spreading Machine Distributors
- 11.3 Slurry Spreading Machine Customer

12 WORLD FORECAST REVIEW FOR SLURRY SPREADING MACHINE BY GEOGRAPHIC REGION



- 12.1 Global Slurry Spreading Machine Market Size Forecast by Region
 - 12.1.1 Global Slurry Spreading Machine Forecast by Region (2024-2029)
- 12.1.2 Global Slurry Spreading Machine Annual Revenue Forecast by Region (2024-2029)
- 12.2 Americas Forecast by Country
- 12.3 APAC Forecast by Region
- 12.4 Europe Forecast by Country
- 12.5 Middle East & Africa Forecast by Country
- 12.6 Global Slurry Spreading Machine Forecast by Type
- 12.7 Global Slurry Spreading Machine Forecast by Application

13 KEY PLAYERS ANALYSIS

- 13.1 CELIKEL Tarim Mak. San. ve Tic. Ltd. Sti.
 - 13.1.1 CELIKEL Tarim Mak. San. ve Tic. Ltd. Sti. Company Information
- 13.1.2 CELIKEL Tarim Mak. San. ve Tic. Ltd. Sti. Slurry Spreading Machine Product Portfolios and Specifications
- 13.1.3 CELIKEL Tarim Mak. San. ve Tic. Ltd. Sti. Slurry Spreading Machine Sales, Revenue, Price and Gross Margin (2018-2023)
 - 13.1.4 CELIKEL Tarim Mak. San. ve Tic. Ltd. Sti. Main Business Overview
 - 13.1.5 CELIKEL Tarim Mak. San. ve Tic. Ltd. Sti. Latest Developments
- 13.2 Pel Tuote Oy
 - 13.2.1 Pel Tuote Oy Company Information
- 13.2.2 Pel Tuote Oy Slurry Spreading Machine Product Portfolios and Specifications
- 13.2.3 Pel Tuote Oy Slurry Spreading Machine Sales, Revenue, Price and Gross Margin (2018-2023)
 - 13.2.4 Pel Tuote Oy Main Business Overview
 - 13.2.5 Pel Tuote Oy Latest Developments
- 13.3 BONSEGNA Srl
 - 13.3.1 BONSEGNA Srl Company Information
- 13.3.2 BONSEGNA Srl Slurry Spreading Machine Product Portfolios and Specifications
- 13.3.3 BONSEGNA Srl Slurry Spreading Machine Sales, Revenue, Price and Gross Margin (2018-2023)
 - 13.3.4 BONSEGNA Srl Main Business Overview
 - 13.3.5 BONSEGNA Srl Latest Developments
- 13.4 Jamesway Farm Equipment
 - 13.4.1 Jamesway Farm Equipment Company Information
- 13.4.2 Jamesway Farm Equipment Slurry Spreading Machine Product Portfolios and



Specifications

- 13.4.3 Jamesway Farm Equipment Slurry Spreading Machine Sales, Revenue, Price and Gross Margin (2018-2023)
 - 13.4.4 Jamesway Farm Equipment Main Business Overview
 - 13.4.5 Jamesway Farm Equipment Latest Developments
- 13.5 Fimaks Makina
 - 13.5.1 Fimaks Makina Company Information
 - 13.5.2 Fimaks Makina Slurry Spreading Machine Product Portfolios and Specifications
- 13.5.3 Fimaks Makina Slurry Spreading Machine Sales, Revenue, Price and Gross Margin (2018-2023)
 - 13.5.4 Fimaks Makina Main Business Overview
 - 13.5.5 Fimaks Makina Latest Developments
- 13.6 Rigual
 - 13.6.1 Rigual Company Information
 - 13.6.2 Rigual Slurry Spreading Machine Product Portfolios and Specifications
- 13.6.3 Rigual Slurry Spreading Machine Sales, Revenue, Price and Gross Margin (2018-2023)
 - 13.6.4 Rigual Main Business Overview
 - 13.6.5 Rigual Latest Developments
- 13.7 DANGREVILLE
 - 13.7.1 DANGREVILLE Company Information
 - 13.7.2 DANGREVILLE Slurry Spreading Machine Product Portfolios and Specifications
- 13.7.3 DANGREVILLE Slurry Spreading Machine Sales, Revenue, Price and Gross Margin (2018-2023)
 - 13.7.4 DANGREVILLE Main Business Overview
 - 13.7.5 DANGREVILLE Latest Developments
- 13.8 Nuhn Industries Ltd.
 - 13.8.1 Nuhn Industries Ltd. Company Information
- 13.8.2 Nuhn Industries Ltd. Slurry Spreading Machine Product Portfolios and Specifications
- 13.8.3 Nuhn Industries Ltd. Slurry Spreading Machine Sales, Revenue, Price and Gross Margin (2018-2023)
 - 13.8.4 Nuhn Industries Ltd. Main Business Overview
 - 13.8.5 Nuhn Industries Ltd. Latest Developments
- 13.9 Rolland
 - 13.9.1 Rolland Company Information
 - 13.9.2 Rolland Slurry Spreading Machine Product Portfolios and Specifications
- 13.9.3 Rolland Slurry Spreading Machine Sales, Revenue, Price and Gross Margin (2018-2023)



- 13.9.4 Rolland Main Business Overview
- 13.9.5 Rolland Latest Developments
- 13.10 BOSSINI s.r.l.
 - 13.10.1 BOSSINI s.r.l. Company Information
 - 13.10.2 BOSSINI s.r.l. Slurry Spreading Machine Product Portfolios and Specifications
- 13.10.3 BOSSINI s.r.l. Slurry Spreading Machine Sales, Revenue, Price and Gross Margin (2018-2023)
 - 13.10.4 BOSSINI s.r.l. Main Business Overview
 - 13.10.5 BOSSINI s.r.l. Latest Developments
- 13.11 Agrometer A/S
- 13.11.1 Agrometer A/S Company Information
- 13.11.2 Agrometer A/S Slurry Spreading Machine Product Portfolios and Specifications
- 13.11.3 Agrometer A/S Slurry Spreading Machine Sales, Revenue, Price and Gross Margin (2018-2023)
 - 13.11.4 Agrometer A/S Main Business Overview
 - 13.11.5 Agrometer A/S Latest Developments
- 13.12 Crosetto
 - 13.12.1 Crosetto Company Information
 - 13.12.2 Crosetto Slurry Spreading Machine Product Portfolios and Specifications
- 13.12.3 Crosetto Slurry Spreading Machine Sales, Revenue, Price and Gross Margin (2018-2023)
 - 13.12.4 Crosetto Main Business Overview
 - 13.12.5 Crosetto Latest Developments
- 13.13 Agrimat
 - 13.13.1 Agrimat Company Information
 - 13.13.2 Agrimat Slurry Spreading Machine Product Portfolios and Specifications
- 13.13.3 Agrimat Slurry Spreading Machine Sales, Revenue, Price and Gross Margin (2018-2023)
 - 13.13.4 Agrimat Main Business Overview
 - 13.13.5 Agrimat Latest Developments
- 13.14 GEA
 - 13.14.1 GEA Company Information
 - 13.14.2 GEA Slurry Spreading Machine Product Portfolios and Specifications
- 13.14.3 GEA Slurry Spreading Machine Sales, Revenue, Price and Gross Margin (2018-2023)
 - 13.14.4 GEA Main Business Overview
 - 13.14.5 GEA Latest Developments
- 13.15 BAUER Ges.m.b.H. R?hren- und Pumpenwerk



- 13.15.1 BAUER Ges.m.b.H. R?hren- und Pumpenwerk Company Information
- 13.15.2 BAUER Ges.m.b.H. R?hren- und Pumpenwerk Slurry Spreading Machine Product Portfolios and Specifications
- 13.15.3 BAUER Ges.m.b.H. R?hren- und Pumpenwerk Slurry Spreading Machine Sales, Revenue, Price and Gross Margin (2018-2023)
 - 13.15.4 BAUER Ges.m.b.H. R?hren- und Pumpenwerk Main Business Overview 13.15.5 BAUER Ges.m.b.H. R?hren- und Pumpenwerk Latest Developments

14 RESEARCH FINDINGS AND CONCLUSION



List Of Tables

LIST OF TABLES

- Table 1. Slurry Spreading Machine Annual Sales CAGR by Geographic Region (2018, 2022 & 2029) & (\$ millions)
- Table 2. Slurry Spreading Machine Annual Sales CAGR by Country/Region (2018, 2022 & 2029) & (\$ millions)
- Table 3. Major Players of Towed
- Table 4. Major Players of Self-Propelled
- Table 5. Global Slurry Spreading Machine Sales by Type (2018-2023) & (K Units)
- Table 6. Global Slurry Spreading Machine Sales Market Share by Type (2018-2023)
- Table 7. Global Slurry Spreading Machine Revenue by Type (2018-2023) & (\$ million)
- Table 8. Global Slurry Spreading Machine Revenue Market Share by Type (2018-2023)
- Table 9. Global Slurry Spreading Machine Sale Price by Type (2018-2023) & (US\$/Unit)
- Table 10. Global Slurry Spreading Machine Sales by Application (2018-2023) & (K Units)
- Table 11. Global Slurry Spreading Machine Sales Market Share by Application (2018-2023)
- Table 12. Global Slurry Spreading Machine Revenue by Application (2018-2023)
- Table 13. Global Slurry Spreading Machine Revenue Market Share by Application (2018-2023)
- Table 14. Global Slurry Spreading Machine Sale Price by Application (2018-2023) & (US\$/Unit)
- Table 15. Global Slurry Spreading Machine Sales by Company (2018-2023) & (K Units)
- Table 16. Global Slurry Spreading Machine Sales Market Share by Company (2018-2023)
- Table 17. Global Slurry Spreading Machine Revenue by Company (2018-2023) (\$ Millions)
- Table 18. Global Slurry Spreading Machine Revenue Market Share by Company (2018-2023)
- Table 19. Global Slurry Spreading Machine Sale Price by Company (2018-2023) & (US\$/Unit)
- Table 20. Key Manufacturers Slurry Spreading Machine Producing Area Distribution and Sales Area
- Table 21. Players Slurry Spreading Machine Products Offered
- Table 22. Slurry Spreading Machine Concentration Ratio (CR3, CR5 and CR10) & (2018-2023)
- Table 23. New Products and Potential Entrants



- Table 24. Mergers & Acquisitions, Expansion
- Table 25. Global Slurry Spreading Machine Sales by Geographic Region (2018-2023) & (K Units)
- Table 26. Global Slurry Spreading Machine Sales Market Share Geographic Region (2018-2023)
- Table 27. Global Slurry Spreading Machine Revenue by Geographic Region (2018-2023) & (\$ millions)
- Table 28. Global Slurry Spreading Machine Revenue Market Share by Geographic Region (2018-2023)
- Table 29. Global Slurry Spreading Machine Sales by Country/Region (2018-2023) & (K Units)
- Table 30. Global Slurry Spreading Machine Sales Market Share by Country/Region (2018-2023)
- Table 31. Global Slurry Spreading Machine Revenue by Country/Region (2018-2023) & (\$ millions)
- Table 32. Global Slurry Spreading Machine Revenue Market Share by Country/Region (2018-2023)
- Table 33. Americas Slurry Spreading Machine Sales by Country (2018-2023) & (K Units)
- Table 34. Americas Slurry Spreading Machine Sales Market Share by Country (2018-2023)
- Table 35. Americas Slurry Spreading Machine Revenue by Country (2018-2023) & (\$ Millions)
- Table 36. Americas Slurry Spreading Machine Revenue Market Share by Country (2018-2023)
- Table 37. Americas Slurry Spreading Machine Sales by Type (2018-2023) & (K Units)
- Table 38. Americas Slurry Spreading Machine Sales by Application (2018-2023) & (K Units)
- Table 39. APAC Slurry Spreading Machine Sales by Region (2018-2023) & (K Units)
- Table 40. APAC Slurry Spreading Machine Sales Market Share by Region (2018-2023)
- Table 41. APAC Slurry Spreading Machine Revenue by Region (2018-2023) & (\$ Millions)
- Table 42. APAC Slurry Spreading Machine Revenue Market Share by Region (2018-2023)
- Table 43. APAC Slurry Spreading Machine Sales by Type (2018-2023) & (K Units)
- Table 44. APAC Slurry Spreading Machine Sales by Application (2018-2023) & (K Units)
- Table 45. Europe Slurry Spreading Machine Sales by Country (2018-2023) & (K Units)
- Table 46. Europe Slurry Spreading Machine Sales Market Share by Country



(2018-2023)

Table 47. Europe Slurry Spreading Machine Revenue by Country (2018-2023) & (\$ Millions)

Table 48. Europe Slurry Spreading Machine Revenue Market Share by Country (2018-2023)

Table 49. Europe Slurry Spreading Machine Sales by Type (2018-2023) & (K Units)

Table 50. Europe Slurry Spreading Machine Sales by Application (2018-2023) & (K Units)

Table 51. Middle East & Africa Slurry Spreading Machine Sales by Country (2018-2023) & (K Units)

Table 52. Middle East & Africa Slurry Spreading Machine Sales Market Share by Country (2018-2023)

Table 53. Middle East & Africa Slurry Spreading Machine Revenue by Country (2018-2023) & (\$ Millions)

Table 54. Middle East & Africa Slurry Spreading Machine Revenue Market Share by Country (2018-2023)

Table 55. Middle East & Africa Slurry Spreading Machine Sales by Type (2018-2023) & (K Units)

Table 56. Middle East & Africa Slurry Spreading Machine Sales by Application (2018-2023) & (K Units)

Table 57. Key Market Drivers & Growth Opportunities of Slurry Spreading Machine

Table 58. Key Market Challenges & Risks of Slurry Spreading Machine

Table 59. Key Industry Trends of Slurry Spreading Machine

Table 60. Slurry Spreading Machine Raw Material

Table 61. Key Suppliers of Raw Materials

Table 62. Slurry Spreading Machine Distributors List

Table 63. Slurry Spreading Machine Customer List

Table 64. Global Slurry Spreading Machine Sales Forecast by Region (2024-2029) & (K Units)

Table 65. Global Slurry Spreading Machine Revenue Forecast by Region (2024-2029) & (\$ millions)

Table 66. Americas Slurry Spreading Machine Sales Forecast by Country (2024-2029) & (K Units)

Table 67. Americas Slurry Spreading Machine Revenue Forecast by Country (2024-2029) & (\$ millions)

Table 68. APAC Slurry Spreading Machine Sales Forecast by Region (2024-2029) & (K Units)

Table 69. APAC Slurry Spreading Machine Revenue Forecast by Region (2024-2029) & (\$ millions)



Table 70. Europe Slurry Spreading Machine Sales Forecast by Country (2024-2029) & (K Units)

Table 71. Europe Slurry Spreading Machine Revenue Forecast by Country (2024-2029) & (\$ millions)

Table 72. Middle East & Africa Slurry Spreading Machine Sales Forecast by Country (2024-2029) & (K Units)

Table 73. Middle East & Africa Slurry Spreading Machine Revenue Forecast by Country (2024-2029) & (\$ millions)

Table 74. Global Slurry Spreading Machine Sales Forecast by Type (2024-2029) & (K Units)

Table 75. Global Slurry Spreading Machine Revenue Forecast by Type (2024-2029) & (\$ Millions)

Table 76. Global Slurry Spreading Machine Sales Forecast by Application (2024-2029) & (K Units)

Table 77. Global Slurry Spreading Machine Revenue Forecast by Application (2024-2029) & (\$ Millions)

Table 78. CELIKEL Tarim Mak. San. ve Tic. Ltd. Sti. Basic Information, Slurry

Spreading Machine Manufacturing Base, Sales Area and Its Competitors

Table 79. CELIKEL Tarim Mak. San. ve Tic. Ltd. Sti. Slurry Spreading Machine Product Portfolios and Specifications

Table 80. CELIKEL Tarim Mak. San. ve Tic. Ltd. Sti. Slurry Spreading Machine Sales (K Units), Revenue (\$ Million), Price (US\$/Unit) and Gross Margin (2018-2023)

Table 81. CELIKEL Tarim Mak. San. ve Tic. Ltd. Sti. Main Business

Table 82. CELIKEL Tarim Mak. San. ve Tic. Ltd. Sti. Latest Developments

Table 83. Pel Tuote Oy Basic Information, Slurry Spreading Machine Manufacturing Base, Sales Area and Its Competitors

Table 84. Pel Tuote Oy Slurry Spreading Machine Product Portfolios and Specifications

Table 85. Pel Tuote Oy Slurry Spreading Machine Sales (K Units), Revenue (\$ Million),

Price (US\$/Unit) and Gross Margin (2018-2023)

Table 86. Pel Tuote Oy Main Business

Table 87. Pel Tuote Oy Latest Developments

Table 88. BONSEGNA Srl Basic Information, Slurry Spreading Machine Manufacturing Base, Sales Area and Its Competitors

Table 89. BONSEGNA Srl Slurry Spreading Machine Product Portfolios and Specifications

Table 90. BONSEGNA Srl Slurry Spreading Machine Sales (K Units), Revenue (\$ Million), Price (US\$/Unit) and Gross Margin (2018-2023)

Table 91. BONSEGNA Srl Main Business

Table 92. BONSEGNA Srl Latest Developments



Table 93. Jamesway Farm Equipment Basic Information, Slurry Spreading Machine Manufacturing Base, Sales Area and Its Competitors

Table 94. Jamesway Farm Equipment Slurry Spreading Machine Product Portfolios and Specifications

Table 95. Jamesway Farm Equipment Slurry Spreading Machine Sales (K Units),

Revenue (\$ Million), Price (US\$/Unit) and Gross Margin (2018-2023)

Table 96. Jamesway Farm Equipment Main Business

Table 97. Jamesway Farm Equipment Latest Developments

Table 98. Fimaks Makina Basic Information, Slurry Spreading Machine Manufacturing

Base, Sales Area and Its Competitors

Table 99. Fimaks Makina Slurry Spreading Machine Product Portfolios and Specifications

Table 100. Fimaks Makina Slurry Spreading Machine Sales (K Units), Revenue (\$

Million), Price (US\$/Unit) and Gross Margin (2018-2023)

Table 101. Fimaks Makina Main Business

Table 102. Fimaks Makina Latest Developments

Table 103. Rigual Basic Information, Slurry Spreading Machine Manufacturing Base,

Sales Area and Its Competitors

Table 104. Rigual Slurry Spreading Machine Product Portfolios and Specifications

Table 105. Rigual Slurry Spreading Machine Sales (K Units), Revenue (\$ Million), Price

(US\$/Unit) and Gross Margin (2018-2023)

Table 106. Rigual Main Business

Table 107. Rigual Latest Developments

Table 108. DANGREVILLE Basic Information, Slurry Spreading Machine Manufacturing

Base, Sales Area and Its Competitors

Table 109. DANGREVILLE Slurry Spreading Machine Product Portfolios and

Specifications

Table 110. DANGREVILLE Slurry Spreading Machine Sales (K Units), Revenue (\$

Million), Price (US\$/Unit) and Gross Margin (2018-2023)

Table 111. DANGREVILLE Main Business

Table 112. DANGREVILLE Latest Developments

Table 113. Nuhn Industries Ltd. Basic Information, Slurry Spreading Machine

Manufacturing Base, Sales Area and Its Competitors

Table 114. Nuhn Industries Ltd. Slurry Spreading Machine Product Portfolios and

Specifications

Table 115. Nuhn Industries Ltd. Slurry Spreading Machine Sales (K Units), Revenue (\$

Million), Price (US\$/Unit) and Gross Margin (2018-2023)

Table 116. Nuhn Industries Ltd. Main Business

Table 117. Nuhn Industries Ltd. Latest Developments



Table 118. Rolland Basic Information, Slurry Spreading Machine Manufacturing Base, Sales Area and Its Competitors

Table 119. Rolland Slurry Spreading Machine Product Portfolios and Specifications

Table 120. Rolland Slurry Spreading Machine Sales (K Units), Revenue (\$ Million),

Price (US\$/Unit) and Gross Margin (2018-2023)

Table 121. Rolland Main Business

Table 122. Rolland Latest Developments

Table 123. BOSSINI s.r.l. Basic Information, Slurry Spreading Machine Manufacturing

Base, Sales Area and Its Competitors

Table 124. BOSSINI s.r.l. Slurry Spreading Machine Product Portfolios and Specifications

Table 125. BOSSINI s.r.l. Slurry Spreading Machine Sales (K Units), Revenue (\$

Million), Price (US\$/Unit) and Gross Margin (2018-2023)

Table 126. BOSSINI s.r.l. Main Business

Table 127. BOSSINI s.r.l. Latest Developments

Table 128. Agrometer A/S Basic Information, Slurry Spreading Machine Manufacturing

Base, Sales Area and Its Competitors

Table 129. Agrometer A/S Slurry Spreading Machine Product Portfolios and Specifications

Table 130. Agrometer A/S Slurry Spreading Machine Sales (K Units), Revenue (\$

Million), Price (US\$/Unit) and Gross Margin (2018-2023)

Table 131. Agrometer A/S Main Business

Table 132. Agrometer A/S Latest Developments

Table 133. Crosetto Basic Information, Slurry Spreading Machine Manufacturing Base,

Sales Area and Its Competitors

Table 134. Crosetto Slurry Spreading Machine Product Portfolios and Specifications

Table 135. Crosetto Slurry Spreading Machine Sales (K Units), Revenue (\$ Million),

Price (US\$/Unit) and Gross Margin (2018-2023)

Table 136. Crosetto Main Business

Table 137. Crosetto Latest Developments

Table 138. Agrimat Basic Information, Slurry Spreading Machine Manufacturing Base,

Sales Area and Its Competitors

Table 139. Agrimat Slurry Spreading Machine Product Portfolios and Specifications

Table 140. Agrimat Slurry Spreading Machine Sales (K Units), Revenue (\$ Million),

Price (US\$/Unit) and Gross Margin (2018-2023)

Table 141. Agrimat Main Business

Table 142. Agrimat Latest Developments

Table 143. GEA Basic Information, Slurry Spreading Machine Manufacturing Base,

Sales Area and Its Competitors



Table 144. GEA Slurry Spreading Machine Product Portfolios and Specifications

Table 145. GEA Slurry Spreading Machine Sales (K Units), Revenue (\$ Million), Price (US\$/Unit) and Gross Margin (2018-2023)

Table 146. GEA Main Business

Table 147. GEA Latest Developments

Table 148. BAUER Ges.m.b.H. R?hren- und Pumpenwerk Basic Information, Slurry

Spreading Machine Manufacturing Base, Sales Area and Its Competitors

Table 149. BAUER Ges.m.b.H. R?hren- und Pumpenwerk Slurry Spreading Machine Product Portfolios and Specifications

Table 150. BAUER Ges.m.b.H. R?hren- und Pumpenwerk Slurry Spreading Machine

Sales (K Units), Revenue (\$ Million), Price (US\$/Unit) and Gross Margin (2018-2023)

Table 151. BAUER Ges.m.b.H. R?hren- und Pumpenwerk Main Business

Table 152. BAUER Ges.m.b.H. R?hren- und Pumpenwerk Latest Developments



List Of Figures

LIST OF FIGURES

- Figure 1. Picture of Slurry Spreading Machine
- Figure 2. Slurry Spreading Machine Report Years Considered
- Figure 3. Research Objectives
- Figure 4. Research Methodology
- Figure 5. Research Process and Data Source
- Figure 6. Global Slurry Spreading Machine Sales Growth Rate 2018-2029 (K Units)
- Figure 7. Global Slurry Spreading Machine Revenue Growth Rate 2018-2029 (\$ Millions)
- Figure 8. Slurry Spreading Machine Sales by Region (2018, 2022 & 2029) & (\$ Millions)
- Figure 9. Product Picture of Towed
- Figure 10. Product Picture of Self-Propelled
- Figure 11. Global Slurry Spreading Machine Sales Market Share by Type in 2022
- Figure 12. Global Slurry Spreading Machine Revenue Market Share by Type (2018-2023)
- Figure 13. Slurry Spreading Machine Consumed in Farm
- Figure 14. Global Slurry Spreading Machine Market: Farm (2018-2023) & (K Units)
- Figure 15. Slurry Spreading Machine Consumed in Gardening
- Figure 16. Global Slurry Spreading Machine Market: Gardening (2018-2023) & (K Units)
- Figure 17. Slurry Spreading Machine Consumed in Forestry
- Figure 18. Global Slurry Spreading Machine Market: Forestry (2018-2023) & (K Units)
- Figure 19. Slurry Spreading Machine Consumed in Other
- Figure 20. Global Slurry Spreading Machine Market: Other (2018-2023) & (K Units)
- Figure 21. Global Slurry Spreading Machine Sales Market Share by Application (2022)
- Figure 22. Global Slurry Spreading Machine Revenue Market Share by Application in 2022
- Figure 23. Slurry Spreading Machine Sales Market by Company in 2022 (K Units)
- Figure 24. Global Slurry Spreading Machine Sales Market Share by Company in 2022
- Figure 25. Slurry Spreading Machine Revenue Market by Company in 2022 (\$ Million)
- Figure 26. Global Slurry Spreading Machine Revenue Market Share by Company in 2022
- Figure 27. Global Slurry Spreading Machine Sales Market Share by Geographic Region (2018-2023)
- Figure 28. Global Slurry Spreading Machine Revenue Market Share by Geographic Region in 2022
- Figure 29. Americas Slurry Spreading Machine Sales 2018-2023 (K Units)



- Figure 30. Americas Slurry Spreading Machine Revenue 2018-2023 (\$ Millions)
- Figure 31. APAC Slurry Spreading Machine Sales 2018-2023 (K Units)
- Figure 32. APAC Slurry Spreading Machine Revenue 2018-2023 (\$ Millions)
- Figure 33. Europe Slurry Spreading Machine Sales 2018-2023 (K Units)
- Figure 34. Europe Slurry Spreading Machine Revenue 2018-2023 (\$ Millions)
- Figure 35. Middle East & Africa Slurry Spreading Machine Sales 2018-2023 (K Units)
- Figure 36. Middle East & Africa Slurry Spreading Machine Revenue 2018-2023 (\$ Millions)
- Figure 37. Americas Slurry Spreading Machine Sales Market Share by Country in 2022
- Figure 38. Americas Slurry Spreading Machine Revenue Market Share by Country in 2022
- Figure 39. Americas Slurry Spreading Machine Sales Market Share by Type (2018-2023)
- Figure 40. Americas Slurry Spreading Machine Sales Market Share by Application (2018-2023)
- Figure 41. United States Slurry Spreading Machine Revenue Growth 2018-2023 (\$ Millions)
- Figure 42. Canada Slurry Spreading Machine Revenue Growth 2018-2023 (\$ Millions)
- Figure 43. Mexico Slurry Spreading Machine Revenue Growth 2018-2023 (\$ Millions)
- Figure 44. Brazil Slurry Spreading Machine Revenue Growth 2018-2023 (\$ Millions)
- Figure 45. APAC Slurry Spreading Machine Sales Market Share by Region in 2022
- Figure 46. APAC Slurry Spreading Machine Revenue Market Share by Regions in 2022
- Figure 47. APAC Slurry Spreading Machine Sales Market Share by Type (2018-2023)
- Figure 48. APAC Slurry Spreading Machine Sales Market Share by Application (2018-2023)
- Figure 49. China Slurry Spreading Machine Revenue Growth 2018-2023 (\$ Millions)
- Figure 50. Japan Slurry Spreading Machine Revenue Growth 2018-2023 (\$ Millions)
- Figure 51. South Korea Slurry Spreading Machine Revenue Growth 2018-2023 (\$ Millions)
- Figure 52. Southeast Asia Slurry Spreading Machine Revenue Growth 2018-2023 (\$ Millions)
- Figure 53. India Slurry Spreading Machine Revenue Growth 2018-2023 (\$ Millions)
- Figure 54. Australia Slurry Spreading Machine Revenue Growth 2018-2023 (\$ Millions)
- Figure 55. China Taiwan Slurry Spreading Machine Revenue Growth 2018-2023 (\$ Millions)
- Figure 56. Europe Slurry Spreading Machine Sales Market Share by Country in 2022
- Figure 57. Europe Slurry Spreading Machine Revenue Market Share by Country in 2022
- Figure 58. Europe Slurry Spreading Machine Sales Market Share by Type (2018-2023)



- Figure 59. Europe Slurry Spreading Machine Sales Market Share by Application (2018-2023)
- Figure 60. Germany Slurry Spreading Machine Revenue Growth 2018-2023 (\$ Millions)
- Figure 61. France Slurry Spreading Machine Revenue Growth 2018-2023 (\$ Millions)
- Figure 62. UK Slurry Spreading Machine Revenue Growth 2018-2023 (\$ Millions)
- Figure 63. Italy Slurry Spreading Machine Revenue Growth 2018-2023 (\$ Millions)
- Figure 64. Russia Slurry Spreading Machine Revenue Growth 2018-2023 (\$ Millions)
- Figure 65. Middle East & Africa Slurry Spreading Machine Sales Market Share by Country in 2022
- Figure 66. Middle East & Africa Slurry Spreading Machine Revenue Market Share by Country in 2022
- Figure 67. Middle East & Africa Slurry Spreading Machine Sales Market Share by Type (2018-2023)
- Figure 68. Middle East & Africa Slurry Spreading Machine Sales Market Share by Application (2018-2023)
- Figure 69. Egypt Slurry Spreading Machine Revenue Growth 2018-2023 (\$ Millions)
- Figure 70. South Africa Slurry Spreading Machine Revenue Growth 2018-2023 (\$ Millions)
- Figure 71. Israel Slurry Spreading Machine Revenue Growth 2018-2023 (\$ Millions)
- Figure 72. Turkey Slurry Spreading Machine Revenue Growth 2018-2023 (\$ Millions)
- Figure 73. GCC Country Slurry Spreading Machine Revenue Growth 2018-2023 (\$ Millions)
- Figure 74. Manufacturing Cost Structure Analysis of Slurry Spreading Machine in 2022
- Figure 75. Manufacturing Process Analysis of Slurry Spreading Machine
- Figure 76. Industry Chain Structure of Slurry Spreading Machine
- Figure 77. Channels of Distribution
- Figure 78. Global Slurry Spreading Machine Sales Market Forecast by Region (2024-2029)
- Figure 79. Global Slurry Spreading Machine Revenue Market Share Forecast by Region (2024-2029)
- Figure 80. Global Slurry Spreading Machine Sales Market Share Forecast by Type (2024-2029)
- Figure 81. Global Slurry Spreading Machine Revenue Market Share Forecast by Type (2024-2029)
- Figure 82. Global Slurry Spreading Machine Sales Market Share Forecast by Application (2024-2029)
- Figure 83. Global Slurry Spreading Machine Revenue Market Share Forecast by Application (2024-2029)



I would like to order

Product name: Global Slurry Spreading Machine Market Growth 2023-2029

Product link: https://marketpublishers.com/r/G60C81F4074DEN.html

Price: US\$ 3,660.00 (Single User License / Electronic Delivery)

If you want to order Corporate License or Hard Copy, please, contact our Customer

Service:

info@marketpublishers.com

Payment

To pay by Credit Card (Visa, MasterCard, American Express, PayPal), please, click button on product page https://marketpublishers.com/r/G60C81F4074DEN.html

To pay by Wire Transfer, please, fill in your contact details in the form below:

First name:	
Last name:	
Email:	
Company:	
Address:	
City:	
Zip code:	
Country:	
Tel:	
Fax:	
Your message:	
	**All fields are required
	Custumer signature

Please, note that by ordering from marketpublishers.com you are agreeing to our Terms & Conditions at https://marketpublishers.com/docs/terms.html

To place an order via fax simply print this form, fill in the information below and fax the completed form to +44 20 7900 3970