

# Global Sleep Aid Music Pillow Market Growth 2024-2030

https://marketpublishers.com/r/G0B34032E3D8EN.html

Date: August 2024

Pages: 110

Price: US\$ 3,660.00 (Single User License)

ID: G0B34032E3D8EN

# **Abstracts**

The report requires updating with new data and is sent in 48 hours after order is placed.

According to our LPI (LP Information) latest study, the global Sleep Aid Music Pillow market size was valued at US\$ million in 2023. With growing demand in downstream market, the Sleep Aid Music Pillow is forecast to a readjusted size of US\$ million by 2030 with a CAGR of % during review period.

The research report highlights the growth potential of the global Sleep Aid Music Pillow market. Sleep Aid Music Pillow are expected to show stable growth in the future market. However, product differentiation, reducing costs, and supply chain optimization remain crucial for the widespread adoption of Sleep Aid Music Pillow. Market players need to invest in research and development, forge strategic partnerships, and align their offerings with evolving consumer preferences to capitalize on the immense opportunities presented by the Sleep Aid Music Pillow market.

# Key Features:

The report on Sleep Aid Music Pillow market reflects various aspects and provide valuable insights into the industry.

Market Size and Growth: The research report provide an overview of the current size and growth of the Sleep Aid Music Pillow market. It may include historical data, market segmentation by Type (e.g., Natural Music Pillow, Light Music Pillow), and regional breakdowns.

Market Drivers and Challenges: The report can identify and analyse the factors driving



the growth of the Sleep Aid Music Pillow market, such as government regulations, environmental concerns, technological advancements, and changing consumer preferences. It can also highlight the challenges faced by the industry, including infrastructure limitations, range anxiety, and high upfront costs.

Competitive Landscape: The research report provides analysis of the competitive landscape within the Sleep Aid Music Pillow market. It includes profiles of key players, their market share, strategies, and product offerings. The report can also highlight emerging players and their potential impact on the market.

Technological Developments: The research report can delve into the latest technological developments in the Sleep Aid Music Pillow industry. This include advancements in Sleep Aid Music Pillow technology, Sleep Aid Music Pillow new entrants, Sleep Aid Music Pillow new investment, and other innovations that are shaping the future of Sleep Aid Music Pillow.

Downstream Procumbent Preference: The report can shed light on customer procumbent behaviour and adoption trends in the Sleep Aid Music Pillow market. It includes factors influencing customer 'purchasing decisions, preferences for Sleep Aid Music Pillow product.

Government Policies and Incentives: The research report analyse the impact of government policies and incentives on the Sleep Aid Music Pillow market. This may include an assessment of regulatory frameworks, subsidies, tax incentives, and other measures aimed at promoting Sleep Aid Music Pillow market. The report also evaluates the effectiveness of these policies in driving market growth.

Environmental Impact and Sustainability: The research report assess the environmental impact and sustainability aspects of the Sleep Aid Music Pillow market.

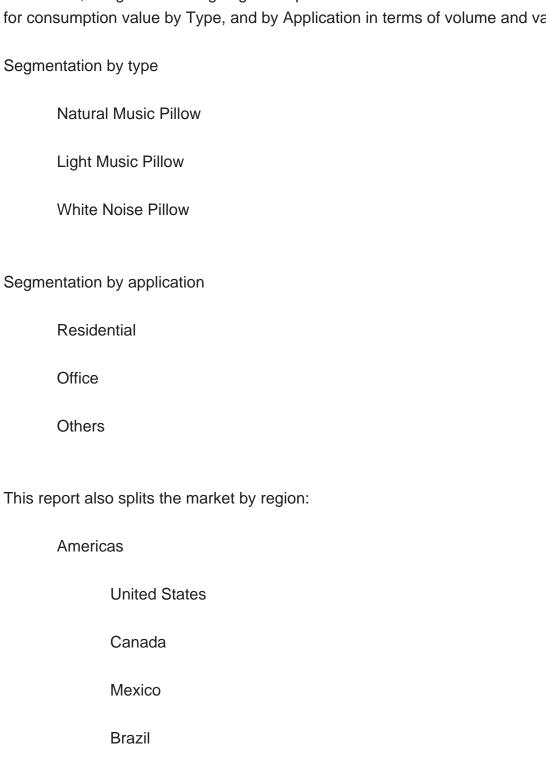
Market Forecasts and Future Outlook: Based on the analysis conducted, the research report provide market forecasts and outlook for the Sleep Aid Music Pillow industry. This includes projections of market size, growth rates, regional trends, and predictions on technological advancements and policy developments.

Recommendations and Opportunities: The report conclude with recommendations for industry stakeholders, policymakers, and investors. It highlights potential opportunities for market players to capitalize on emerging trends, overcome challenges, and contribute to the growth and development of the Sleep Aid Music Pillow market.



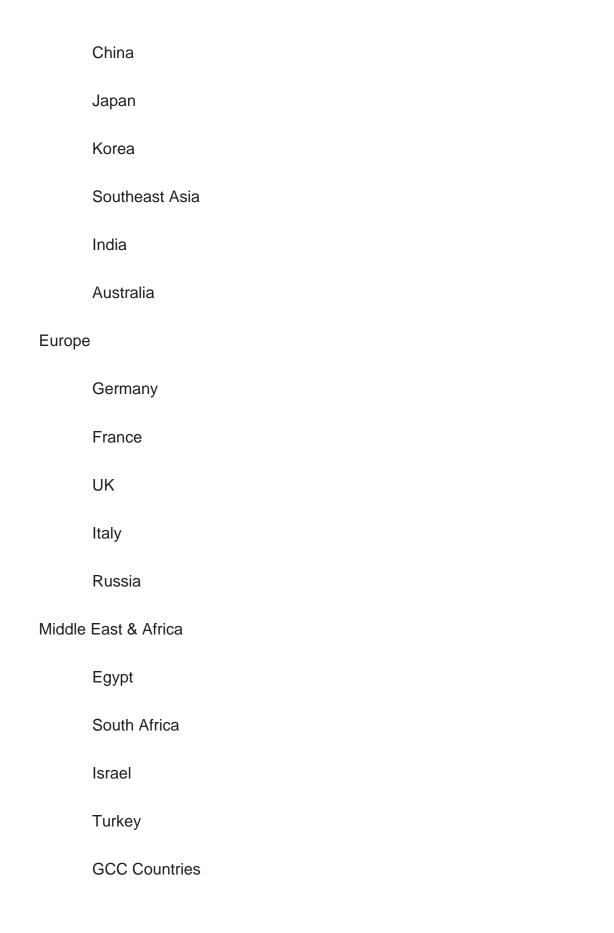
# Market Segmentation:

Sleep Aid Music Pillow market is split by Type and by Application. For the period 2019-2030, the growth among segments provides accurate calculations and forecasts for consumption value by Type, and by Application in terms of volume and value.



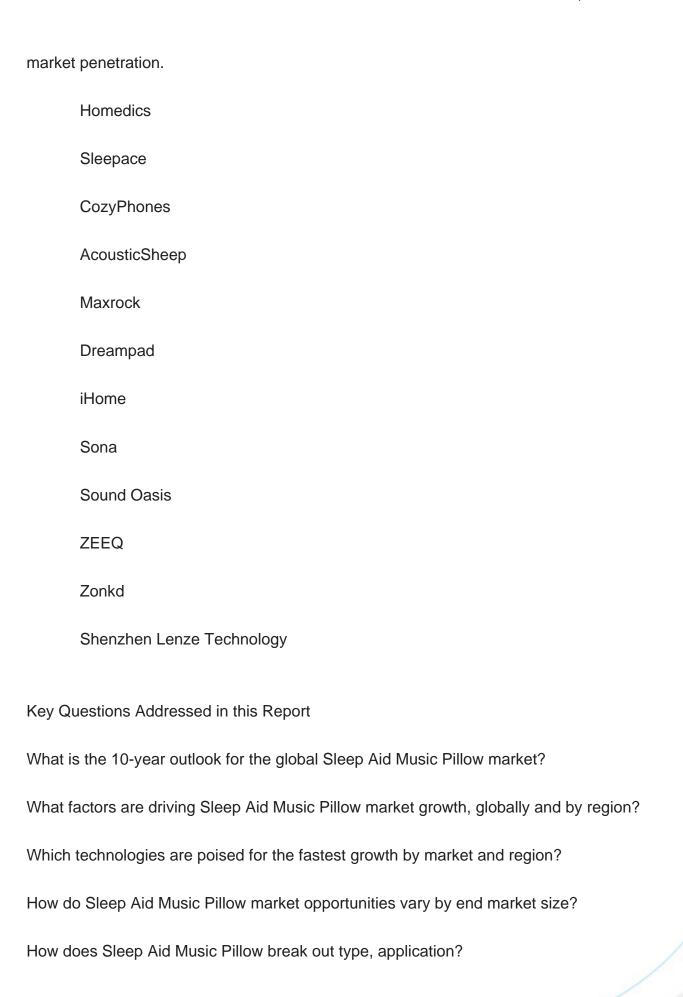
**APAC** 





The below companies that are profiled have been selected based on inputs gathered from primary experts and analyzing the company's coverage, product portfolio, its







# **Contents**

#### 1 SCOPE OF THE REPORT

- 1.1 Market Introduction
- 1.2 Years Considered
- 1.3 Research Objectives
- 1.4 Market Research Methodology
- 1.5 Research Process and Data Source
- 1.6 Economic Indicators
- 1.7 Currency Considered
- 1.8 Market Estimation Caveats

## **2 EXECUTIVE SUMMARY**

- 2.1 World Market Overview
  - 2.1.1 Global Sleep Aid Music Pillow Annual Sales 2019-2030
- 2.1.2 World Current & Future Analysis for Sleep Aid Music Pillow by Geographic Region, 2019, 2023 & 2030
- 2.1.3 World Current & Future Analysis for Sleep Aid Music Pillow by Country/Region, 2019, 2023 & 2030
- 2.2 Sleep Aid Music Pillow Segment by Type
  - 2.2.1 Natural Music Pillow
  - 2.2.2 Light Music Pillow
  - 2.2.3 White Noise Pillow
- 2.3 Sleep Aid Music Pillow Sales by Type
  - 2.3.1 Global Sleep Aid Music Pillow Sales Market Share by Type (2019-2024)
  - 2.3.2 Global Sleep Aid Music Pillow Revenue and Market Share by Type (2019-2024)
  - 2.3.3 Global Sleep Aid Music Pillow Sale Price by Type (2019-2024)
- 2.4 Sleep Aid Music Pillow Segment by Application
  - 2.4.1 Residential
  - 2.4.2 Office
  - 2.4.3 Others
- 2.5 Sleep Aid Music Pillow Sales by Application
  - 2.5.1 Global Sleep Aid Music Pillow Sale Market Share by Application (2019-2024)
- 2.5.2 Global Sleep Aid Music Pillow Revenue and Market Share by Application (2019-2024)
  - 2.5.3 Global Sleep Aid Music Pillow Sale Price by Application (2019-2024)



### 3 GLOBAL SLEEP AID MUSIC PILLOW BY COMPANY

- 3.1 Global Sleep Aid Music Pillow Breakdown Data by Company
  - 3.1.1 Global Sleep Aid Music Pillow Annual Sales by Company (2019-2024)
  - 3.1.2 Global Sleep Aid Music Pillow Sales Market Share by Company (2019-2024)
- 3.2 Global Sleep Aid Music Pillow Annual Revenue by Company (2019-2024)
- 3.2.1 Global Sleep Aid Music Pillow Revenue by Company (2019-2024)
- 3.2.2 Global Sleep Aid Music Pillow Revenue Market Share by Company (2019-2024)
- 3.3 Global Sleep Aid Music Pillow Sale Price by Company
- 3.4 Key Manufacturers Sleep Aid Music Pillow Producing Area Distribution, Sales Area, Product Type
  - 3.4.1 Key Manufacturers Sleep Aid Music Pillow Product Location Distribution
  - 3.4.2 Players Sleep Aid Music Pillow Products Offered
- 3.5 Market Concentration Rate Analysis
  - 3.5.1 Competition Landscape Analysis
  - 3.5.2 Concentration Ratio (CR3, CR5 and CR10) & (2019-2024)
- 3.6 New Products and Potential Entrants
- 3.7 Mergers & Acquisitions, Expansion

# 4 WORLD HISTORIC REVIEW FOR SLEEP AID MUSIC PILLOW BY GEOGRAPHIC REGION

- 4.1 World Historic Sleep Aid Music Pillow Market Size by Geographic Region (2019-2024)
  - 4.1.1 Global Sleep Aid Music Pillow Annual Sales by Geographic Region (2019-2024)
- 4.1.2 Global Sleep Aid Music Pillow Annual Revenue by Geographic Region (2019-2024)
- 4.2 World Historic Sleep Aid Music Pillow Market Size by Country/Region (2019-2024)
  - 4.2.1 Global Sleep Aid Music Pillow Annual Sales by Country/Region (2019-2024)
  - 4.2.2 Global Sleep Aid Music Pillow Annual Revenue by Country/Region (2019-2024)
- 4.3 Americas Sleep Aid Music Pillow Sales Growth
- 4.4 APAC Sleep Aid Music Pillow Sales Growth
- 4.5 Europe Sleep Aid Music Pillow Sales Growth
- 4.6 Middle East & Africa Sleep Aid Music Pillow Sales Growth

#### **5 AMERICAS**

- 5.1 Americas Sleep Aid Music Pillow Sales by Country
- 5.1.1 Americas Sleep Aid Music Pillow Sales by Country (2019-2024)



- 5.1.2 Americas Sleep Aid Music Pillow Revenue by Country (2019-2024)
- 5.2 Americas Sleep Aid Music Pillow Sales by Type
- 5.3 Americas Sleep Aid Music Pillow Sales by Application
- 5.4 United States
- 5.5 Canada
- 5.6 Mexico
- 5.7 Brazil

#### 6 APAC

- 6.1 APAC Sleep Aid Music Pillow Sales by Region
  - 6.1.1 APAC Sleep Aid Music Pillow Sales by Region (2019-2024)
  - 6.1.2 APAC Sleep Aid Music Pillow Revenue by Region (2019-2024)
- 6.2 APAC Sleep Aid Music Pillow Sales by Type
- 6.3 APAC Sleep Aid Music Pillow Sales by Application
- 6.4 China
- 6.5 Japan
- 6.6 South Korea
- 6.7 Southeast Asia
- 6.8 India
- 6.9 Australia
- 6.10 China Taiwan

## **7 EUROPE**

- 7.1 Europe Sleep Aid Music Pillow by Country
- 7.1.1 Europe Sleep Aid Music Pillow Sales by Country (2019-2024)
- 7.1.2 Europe Sleep Aid Music Pillow Revenue by Country (2019-2024)
- 7.2 Europe Sleep Aid Music Pillow Sales by Type
- 7.3 Europe Sleep Aid Music Pillow Sales by Application
- 7.4 Germany
- 7.5 France
- 7.6 UK
- 7.7 Italy
- 7.8 Russia

# **8 MIDDLE EAST & AFRICA**

8.1 Middle East & Africa Sleep Aid Music Pillow by Country



- 8.1.1 Middle East & Africa Sleep Aid Music Pillow Sales by Country (2019-2024)
- 8.1.2 Middle East & Africa Sleep Aid Music Pillow Revenue by Country (2019-2024)
- 8.2 Middle East & Africa Sleep Aid Music Pillow Sales by Type
- 8.3 Middle East & Africa Sleep Aid Music Pillow Sales by Application
- 8.4 Egypt
- 8.5 South Africa
- 8.6 Israel
- 8.7 Turkey
- 8.8 GCC Countries

# 9 MARKET DRIVERS, CHALLENGES AND TRENDS

- 9.1 Market Drivers & Growth Opportunities
- 9.2 Market Challenges & Risks
- 9.3 Industry Trends

#### 10 MANUFACTURING COST STRUCTURE ANALYSIS

- 10.1 Raw Material and Suppliers
- 10.2 Manufacturing Cost Structure Analysis of Sleep Aid Music Pillow
- 10.3 Manufacturing Process Analysis of Sleep Aid Music Pillow
- 10.4 Industry Chain Structure of Sleep Aid Music Pillow

# 11 MARKETING, DISTRIBUTORS AND CUSTOMER

- 11.1 Sales Channel
  - 11.1.1 Direct Channels
  - 11.1.2 Indirect Channels
- 11.2 Sleep Aid Music Pillow Distributors
- 11.3 Sleep Aid Music Pillow Customer

# 12 WORLD FORECAST REVIEW FOR SLEEP AID MUSIC PILLOW BY GEOGRAPHIC REGION

- 12.1 Global Sleep Aid Music Pillow Market Size Forecast by Region
- 12.1.1 Global Sleep Aid Music Pillow Forecast by Region (2025-2030)
- 12.1.2 Global Sleep Aid Music Pillow Annual Revenue Forecast by Region (2025-2030)
- 12.2 Americas Forecast by Country



- 12.3 APAC Forecast by Region
- 12.4 Europe Forecast by Country
- 12.5 Middle East & Africa Forecast by Country
- 12.6 Global Sleep Aid Music Pillow Forecast by Type
- 12.7 Global Sleep Aid Music Pillow Forecast by Application

### 13 KEY PLAYERS ANALYSIS

- 13.1 Homedics
  - 13.1.1 Homedics Company Information
  - 13.1.2 Homedics Sleep Aid Music Pillow Product Portfolios and Specifications
- 13.1.3 Homedics Sleep Aid Music Pillow Sales, Revenue, Price and Gross Margin (2019-2024)
  - 13.1.4 Homedics Main Business Overview
  - 13.1.5 Homedics Latest Developments
- 13.2 Sleepace
  - 13.2.1 Sleepace Company Information
  - 13.2.2 Sleepace Sleep Aid Music Pillow Product Portfolios and Specifications
- 13.2.3 Sleepace Sleep Aid Music Pillow Sales, Revenue, Price and Gross Margin (2019-2024)
  - 13.2.4 Sleepace Main Business Overview
  - 13.2.5 Sleepace Latest Developments
- 13.3 CozyPhones
  - 13.3.1 CozyPhones Company Information
  - 13.3.2 CozyPhones Sleep Aid Music Pillow Product Portfolios and Specifications
- 13.3.3 CozyPhones Sleep Aid Music Pillow Sales, Revenue, Price and Gross Margin (2019-2024)
  - 13.3.4 CozyPhones Main Business Overview
  - 13.3.5 CozyPhones Latest Developments
- 13.4 AcousticSheep
  - 13.4.1 AcousticSheep Company Information
  - 13.4.2 AcousticSheep Sleep Aid Music Pillow Product Portfolios and Specifications
- 13.4.3 AcousticSheep Sleep Aid Music Pillow Sales, Revenue, Price and Gross Margin (2019-2024)
  - 13.4.4 AcousticSheep Main Business Overview
  - 13.4.5 AcousticSheep Latest Developments
- 13.5 Maxrock
- 13.5.1 Maxrock Company Information
- 13.5.2 Maxrock Sleep Aid Music Pillow Product Portfolios and Specifications



- 13.5.3 Maxrock Sleep Aid Music Pillow Sales, Revenue, Price and Gross Margin (2019-2024)
  - 13.5.4 Maxrock Main Business Overview
  - 13.5.5 Maxrock Latest Developments
- 13.6 Dreampad
  - 13.6.1 Dreampad Company Information
  - 13.6.2 Dreampad Sleep Aid Music Pillow Product Portfolios and Specifications
- 13.6.3 Dreampad Sleep Aid Music Pillow Sales, Revenue, Price and Gross Margin (2019-2024)
  - 13.6.4 Dreampad Main Business Overview
  - 13.6.5 Dreampad Latest Developments
- 13.7 iHome
- 13.7.1 iHome Company Information
- 13.7.2 iHome Sleep Aid Music Pillow Product Portfolios and Specifications
- 13.7.3 iHome Sleep Aid Music Pillow Sales, Revenue, Price and Gross Margin (2019-2024)
- 13.7.4 iHome Main Business Overview
- 13.7.5 iHome Latest Developments
- 13.8 Sona
  - 13.8.1 Sona Company Information
  - 13.8.2 Sona Sleep Aid Music Pillow Product Portfolios and Specifications
- 13.8.3 Sona Sleep Aid Music Pillow Sales, Revenue, Price and Gross Margin (2019-2024)
  - 13.8.4 Sona Main Business Overview
  - 13.8.5 Sona Latest Developments
- 13.9 Sound Oasis
  - 13.9.1 Sound Oasis Company Information
  - 13.9.2 Sound Oasis Sleep Aid Music Pillow Product Portfolios and Specifications
- 13.9.3 Sound Oasis Sleep Aid Music Pillow Sales, Revenue, Price and Gross Margin (2019-2024)
  - 13.9.4 Sound Oasis Main Business Overview
  - 13.9.5 Sound Oasis Latest Developments
- 13.10 ZEEQ
  - 13.10.1 ZEEQ Company Information
  - 13.10.2 ZEEQ Sleep Aid Music Pillow Product Portfolios and Specifications
- 13.10.3 ZEEQ Sleep Aid Music Pillow Sales, Revenue, Price and Gross Margin (2019-2024)
  - 13.10.4 ZEEQ Main Business Overview
  - 13.10.5 ZEEQ Latest Developments



- 13.11 Zonkd
  - 13.11.1 Zonkd Company Information
  - 13.11.2 Zonkd Sleep Aid Music Pillow Product Portfolios and Specifications
- 13.11.3 Zonkd Sleep Aid Music Pillow Sales, Revenue, Price and Gross Margin (2019-2024)
  - 13.11.4 Zonkd Main Business Overview
  - 13.11.5 Zonkd Latest Developments
- 13.12 Shenzhen Lenze Technology
  - 13.12.1 Shenzhen Lenze Technology Company Information
- 13.12.2 Shenzhen Lenze Technology Sleep Aid Music Pillow Product Portfolios and Specifications
- 13.12.3 Shenzhen Lenze Technology Sleep Aid Music Pillow Sales, Revenue, Price and Gross Margin (2019-2024)
  - 13.12.4 Shenzhen Lenze Technology Main Business Overview
  - 13.12.5 Shenzhen Lenze Technology Latest Developments

### 14 RESEARCH FINDINGS AND CONCLUSION

# LIST OFTABLES

- Table 1. Sleep Aid Music Pillow Annual Sales CAGR by Geographic Region (2019,
- 2023 & 2030) & (\$ millions)
- Table 2. Sleep Aid Music Pillow Annual Sales CAGR by Country/Region (2019, 2023 &
- 2030) & (\$ millions)
- Table 3. Major Players of Natural Music Pillow
- Table 4. Major Players of Light Music Pillow
- Table 5. Major Players of White Noise Pillow
- Table 6. Global Sleep Aid Music Pillow Sales by Type (2019-2024) & (K Units)
- Table 7. Global Sleep Aid Music Pillow Sales Market Share by Type (2019-2024)
- Table 8. Global Sleep Aid Music Pillow Revenue byType (2019-2024) & (\$ million)
- Table 9. Global Sleep Aid Music Pillow Revenue Market Share byType (2019-2024)
- Table 10. Global Sleep Aid Music Pillow Sale Price byType (2019-2024) & (US\$/Unit)
- Table 11. Global Sleep Aid Music Pillow Sales by Application (2019-2024) & (K Units)
- Table 12. Global Sleep Aid Music Pillow Sales Market Share by Application (2019-2024)
- Table 13. Global Sleep Aid Music Pillow Revenue by Application (2019-2024)
- Table 14. Global Sleep Aid Music Pillow Revenue Market Share by Application (2019-2024)
- Table 15. Global Sleep Aid Music Pillow Sale Price by Application (2019-2024) &



# (US\$/Unit)

- Table 16. Global Sleep Aid Music Pillow Sales by Company (2019-2024) & (K Units)
- Table 17. Global Sleep Aid Music Pillow Sales Market Share by Company (2019-2024)
- Table 18. Global Sleep Aid Music Pillow Revenue by Company (2019-2024) (\$ Millions)
- Table 19. Global Sleep Aid Music Pillow Revenue Market Share by Company (2019-2024)
- Table 20. Global Sleep Aid Music Pillow Sale Price by Company (2019-2024) & (US\$/Unit)
- Table 21. Key Manufacturers Sleep Aid Music Pillow Producing Area Distribution and Sales Area
- Table 22. Players Sleep Aid Music Pillow Products Offered
- Table 23. Sleep Aid Music Pillow Concentration Ratio (CR3, CR5 and CR10) & (2019-2024)
- Table 24. New Products and Potential Entrants
- Table 25. Mergers & Acquisitions, Expansion
- Table 26. Global Sleep Aid Music Pillow Sales by Geographic Region (2019-2024) & (K Units)
- Table 27. Global Sleep Aid Music Pillow Sales Market Share Geographic Region (2019-2024)
- Table 28. Global Sleep Aid Music Pillow Revenue by Geographic Region (2019-2024) & (\$ millions)
- Table 29. Global Sleep Aid Music Pillow Revenue Market Share by Geographic Region (2019-2024)
- Table 30. Global Sleep Aid Music Pillow Sales by Country/Region (2019-2024) & (K Units)
- Table 31. Global Sleep Aid Music Pillow Sales Market Share by Country/Region (2019-2024)
- Table 32. Global Sleep Aid Music Pillow Revenue by Country/Region (2019-2024) & (\$ millions)
- Table 33. Global Sleep Aid Music Pillow Revenue Market Share by Country/Region (2019-2024)
- Table 34. Americas Sleep Aid Music Pillow Sales by Country (2019-2024) & (K Units)
- Table 35. Americas Sleep Aid Music Pillow Sales Market Share by Country (2019-2024)
- Table 36. Americas Sleep Aid Music Pillow Revenue by Country (2019-2024) & (\$ Millions)
- Table 37. Americas Sleep Aid Music Pillow Revenue Market Share by Country (2019-2024)
- Table 38. Americas Sleep Aid Music Pillow Sales by Type (2019-2024) & (K Units)
- Table 39. Americas Sleep Aid Music Pillow Sales by Application (2019-2024) & (K



# Units)

- Table 40. APAC Sleep Aid Music Pillow Sales by Region (2019-2024) & (K Units)
- Table 41. APAC Sleep Aid Music Pillow Sales Market Share by Region (2019-2024)
- Table 42. APAC Sleep Aid Music Pillow Revenue by Region (2019-2024) & (\$ Millions)
- Table 43. APAC Sleep Aid Music Pillow Revenue Market Share by Region (2019-2024)
- Table 44. APAC Sleep Aid Music Pillow Sales by Type (2019-2024) & (K Units)
- Table 45. APAC Sleep Aid Music Pillow Sales by Application (2019-2024) & (K Units)
- Table 46. Europe Sleep Aid Music Pillow Sales by Country (2019-2024) & (K Units)
- Table 47. Europe Sleep Aid Music Pillow Sales Market Share by Country (2019-2024)
- Table 48. Europe Sleep Aid Music Pillow Revenue by Country (2019-2024) & (\$ Millions)
- Table 49. Europe Sleep Aid Music Pillow Revenue Market Share by Country (2019-2024)
- Table 50. Europe Sleep Aid Music Pillow Sales byType (2019-2024) & (K Units)
- Table 51. Europe Sleep Aid Music Pillow Sales by Application (2019-2024) & (K Units)
- Table 52. Middle East & Africa Sleep Aid Music Pillow Sales by Country (2019-2024) & (K Units)
- Table 53. Middle East & Africa Sleep Aid Music Pillow Sales Market Share by Country (2019-2024)
- Table 54. Middle East & Africa Sleep Aid Music Pillow Revenue by Country (2019-2024) & (\$ Millions)
- Table 55. Middle East & Africa Sleep Aid Music Pillow Revenue Market Share by Country (2019-2024)
- Table 56. Middle East & Africa Sleep Aid Music Pillow Sales byType (2019-2024) & (K Units)
- Table 57. Middle East & Africa Sleep Aid Music Pillow Sales by Application (2019-2024) & (K Units)
- Table 58. Key Market Drivers & Growth Opportunities of Sleep Aid Music Pillow
- Table 59. Key Market Challenges & Risks of Sleep Aid Music Pillow
- Table 60. Key IndustryTrends of Sleep Aid Music Pillow
- Table 61. Sleep Aid Music Pillow Raw Material
- Table 62. Key Suppliers of Raw Materials
- Table 63. Sleep Aid Music Pillow Distributors List
- Table 64. Sleep Aid Music Pillow Customer List
- Table 65. Global Sleep Aid Music Pillow SalesForecast by Region (2025-2030) & (K Units)
- Table 66. Global Sleep Aid Music Pillow RevenueForecast by Region (2025-2030) & (\$ millions)
- Table 67. Americas Sleep Aid Music Pillow SalesForecast by Country (2025-2030) & (K



Units)

Table 68. Americas Sleep Aid Music Pillow RevenueForecast by Country (2025-2030) & (\$ millions)

Table 69. APAC Sleep Aid Music Pillow SalesForecast by Region (2025-2030) & (K Units)

Table 70. APAC Sleep Aid Music Pillow RevenueForecast by Region (2025-2030) & (\$ millions)

Table 71. Europe Sleep Aid Music Pillow SalesForecast by Country (2025-2030) & (K Units)

Table 72. Europe Sleep Aid Music Pillow RevenueForecast by Country (2025-2030) & (\$ millions)

Table 73. Middle East & Africa Sleep Aid Music Pillow SalesForecast by Country (2025-2030) & (K Units)

Table 74. Middle East & Africa Sleep Aid Music Pillow RevenueForecast by Country (2025-2030) & (\$ millions)

Table 75. Global Sleep Aid Music Pillow SalesForecast byType (2025-2030) & (K Units)

Table 76. Global Sleep Aid Music Pillow RevenueForecast byType (2025-2030) & (\$ Millions)

Table 77. Global Sleep Aid Music Pillow SalesForecast by Application (2025-2030) & (K Units)

Table 78. Global Sleep Aid Music Pillow RevenueForecast by Application (2025-2030) & (\$ Millions)

Table 79. Homedics Basic Information, Sleep Aid Music Pillow Manufacturing Base, Sales Area and Its Competitors

Table 80. Homedics Sleep Aid Music Pillow Product Portfolios and Specifications

Table 81. Homedics Sleep Aid Music Pillow Sales (K Units), Revenue (\$ Million), Price (US\$/Unit) and Gross Margin (2019-2024)

Table 82. Homedics Main Business

Table 83. Homedics Latest Developments

Table 84. Sleepace Basic Information, Sleep Aid Music Pillow Manufacturing Base, Sales Area and Its Competitors

Table 85. Sleepace Sleep Aid Music Pillow Product Portfolios and Specifications

Table 86. Sleepace Sleep Aid Music Pillow Sales (K Units), Revenue (\$ Million), Price (US\$/Unit) and Gross Margin (2019-2024)

Table 87. Sleepace Main Business

Table 88. Sleepace Latest Developments

Table 89. CozyPhones Basic Information, Sleep Aid Music Pillow Manufacturing Base, Sales Area and Its Competitors

Table 90. CozyPhones Sleep Aid Music Pillow Product Portfolios and Specifications



Table 91. CozyPhones Sleep Aid Music Pillow Sales (K Units), Revenue (\$ Million),

Price (US\$/Unit) and Gross Margin (2019-2024)

Table 92. CozyPhones Main Business

Table 93. CozyPhones Latest Developments

Table 94. AcousticSheep Basic Information, Sleep Aid Music Pillow Manufacturing

Base, Sales Area and Its Competitors

Table 95. AcousticSheep Sleep Aid Music Pillow Product Portfolios and Specifications

Table 96. AcousticSheep Sleep Aid Music Pillow Sales (K Units), Revenue (\$ Million),

Price (US\$/Unit) and Gross Margin (2019-2024)

Table 97. AcousticSheep Main Business

Table 98. AcousticSheep Latest Developments

Table 99. Maxrock Basic Information, Sleep Aid Music Pillow Manufacturing Base,

Sales Area and Its Competitors

Table 100. Maxrock Sleep Aid Music Pillow Product Portfolios and Specifications

Table 101. Maxrock Sleep Aid Music Pillow Sales (K Units), Revenue (\$ Million), Price

(US\$/Unit) and Gross Margin (2019-2024)

Table 102. Maxrock Main Business

Table 103. Maxrock Latest Developments

Table 104. Dreampad Basic Information, Sleep Aid Music Pillow Manufacturing Base,

Sales Area and Its Competitors

Table 105. Dreampad Sleep Aid Music Pillow Product Portfolios and Specifications

Table 106. Dreampad Sleep Aid Music Pillow Sales (K Units), Revenue (\$ Million), Price

(US\$/Unit) and Gross Margin (2019-2024)

Table 107. Dreampad Main Business

Table 108. Dreampad Latest Developments

Table 109. iHome Basic Information, Sleep Aid Music Pillow Manufacturing Base, Sales

Area and Its Competitors

Table 110. iHome Sleep Aid Music Pillow Product Portfolios and Specifications

Table 111. iHome Sleep Aid Music Pillow Sales (K Units), Revenue (\$ Million), Price

(US\$/Unit) and Gross Margin (2019-2024)

Table 112. iHome Main Business

Table 113. iHome Latest Developments

Table 114. Sona Basic Information, Sleep Aid Music Pillow Manufacturing Base, Sales

Area and Its Competitors

Table 115. Sona Sleep Aid Music Pillow Product Portfolios and Specifications

Table 116. Sona Sleep Aid Music Pillow Sales (K Units), Revenue (\$ Million), Price

(US\$/Unit) and Gross Margin (2019-2024)

Table 117. Sona Main Business

Table 118. Sona Latest Developments



Table 119. Sound Oasis Basic Information, Sleep Aid Music Pillow Manufacturing Base, Sales Area and Its Competitors

Table 120. Sound Oasis Sleep Aid Music Pillow Product Portfolios and Specifications

Table 121. Sound Oasis Sleep Aid Music Pillow Sales (K Units), Revenue (\$ Million),

Price (US\$/Unit) and Gross Margin (2019-2024)

Table 122. Sound Oasis Main Business

Table 123. Sound Oasis Latest Developments

Table 124. ZEEQ Basic Information, Sleep Aid Music Pillow Manufacturing Base, Sales Area and Its Competitors

Table 125. ZEEQ Sleep Aid Music Pillow Product Portfolios and Specifications

Table 126. ZEEQ Sleep Aid Music Pillow Sales (K Units), Revenue (\$ Million), Price

(US\$/Unit) and Gross Margin (2019-2024)

Table 127. ZEEQ Main Business

Table 128. ZEEQ Latest Developments

Table 129. Zonkd Basic Information, Sleep Aid Music Pillow Manufacturing Base, Sales Area and Its Competitors

Table 130. Zonkd Sleep Aid Music Pillow Product Portfolios and Specifications

Table 131. Zonkd Sleep Aid Music Pillow Sales (K Units), Revenue (\$ Million), Price

(US\$/Unit) and Gross Margin (2019-2024)

Table 132. Zonkd Main Business

Table 133. Zonkd Latest Developments

Table 134. Shenzhen LenzeTechnology Basic Information, Sleep Aid Music Pillow

Manufacturing Base, Sales Area and Its Competitors

Table 135. Shenzhen LenzeTechnology Sleep Aid Music Pillow Product Portfolios and Specifications

Table 136. Shenzhen LenzeTechnology Sleep Aid Music Pillow Sales (K Units),

Revenue (\$ Million), Price (US\$/Unit) and Gross Margin (2019-2024)

Table 137. Shenzhen LenzeTechnology Main Business

Table 138. Shenzhen LenzeTechnology Latest Developments

#### LIST OFFIGURES

Figure 1. Picture of Sleep Aid Music Pillow

Figure 2. Sleep Aid Music Pillow Report Years Considered

Figure 3. Research Objectives

Figure 4. Research Methodology

Figure 5. Research Process and Data Source

Figure 6. Global Sleep Aid Music Pillow Sales Growth Rate 2019-2030 (K Units)

Figure 7. Global Sleep Aid Music Pillow Revenue Growth Rate 2019-2030 (\$ Millions)



- Figure 8. Sleep Aid Music Pillow Sales by Region (2019, 2023 & 2030) & (\$ Millions)
- Figure 9. Product Picture of Natural Music Pillow
- Figure 10. Product Picture of Light Music Pillow
- Figure 11. Product Picture of White Noise Pillow
- Figure 12. Global Sleep Aid Music Pillow Sales Market Share by Type in 2023
- Figure 13. Global Sleep Aid Music Pillow Revenue Market Share by Type (2019-2024)
- Figure 14. Sleep Aid Music Pillow Consumed in Residential
- Figure 15. Global Sleep Aid Music Pillow Market: Residential (2019-2024) & (K Units)
- Figure 16. Sleep Aid Music Pillow Consumed in Office
- Figure 17. Global Sleep Aid Music Pillow Market: Office (2019-2024) & (K Units)
- Figure 18. Sleep Aid Music Pillow Consumed in Others
- Figure 19. Global Sleep Aid Music Pillow Market: Others (2019-2024) & (K Units)
- Figure 20. Global Sleep Aid Music Pillow Sales Market Share by Application (2023)
- Figure 21. Global Sleep Aid Music Pillow Revenue Market Share by Application in 2023
- Figure 22. Sleep Aid Music Pillow Sales Market by Company in 2023 (K Units)
- Figure 23. Global Sleep Aid Music Pillow Sales Market Share by Company in 2023
- Figure 24. Sleep Aid Music Pillow Revenue Market by Company in 2023 (\$ Million)
- Figure 25. Global Sleep Aid Music Pillow Revenue Market Share by Company in 2023
- Figure 26. Global Sleep Aid Music Pillow Sales Market Share by Geographic Region (2019-2024)
- Figure 27. Global Sleep Aid Music Pillow Revenue Market Share by Geographic Region in 2023
- Figure 28. Americas Sleep Aid Music Pillow Sales 2019-2024 (K Units)
- Figure 29. Americas Sleep Aid Music Pillow Revenue 2019-2024 (\$ Millions)
- Figure 30. APAC Sleep Aid Music Pillow Sales 2019-2024 (K Units)
- Figure 31. APAC Sleep Aid Music Pillow Revenue 2019-2024 (\$ Millions)
- Figure 32. Europe Sleep Aid Music Pillow Sales 2019-2024 (K Units)
- Figure 33. Europe Sleep Aid Music Pillow Revenue 2019-2024 (\$ Millions)
- Figure 34. Middle East & Africa Sleep Aid Music Pillow Sales 2019-2024 (K Units)
- Figure 35. Middle East & Africa Sleep Aid Music Pillow Revenue 2019-2024 (\$ Millions)
- Figure 36. Americas Sleep Aid Music Pillow Sales Market Share by Country in 2023
- Figure 37. Americas Sleep Aid Music Pillow Revenue Market Share by Country in 2023
- Figure 38. Americas Sleep Aid Music Pillow Sales Market Share by Type (2019-2024)
- Figure 39. Americas Sleep Aid Music Pillow Sales Market Share by Application (2019-2024)
- Figure 40. United States Sleep Aid Music Pillow Revenue Growth 2019-2024 (\$ Millions)
- Figure 41. Canada Sleep Aid Music Pillow Revenue Growth 2019-2024 (\$ Millions)
- Figure 42. Mexico Sleep Aid Music Pillow Revenue Growth 2019-2024 (\$ Millions)



- Figure 43. Brazil Sleep Aid Music Pillow Revenue Growth 2019-2024 (\$ Millions)
- Figure 44. APAC Sleep Aid Music Pillow Sales Market Share by Region in 2023
- Figure 45. APAC Sleep Aid Music Pillow Revenue Market Share by Regions in 2023
- Figure 46. APAC Sleep Aid Music Pillow Sales Market Share byType (2019-2024)
- Figure 47. APAC Sleep Aid Music Pillow Sales Market Share by Application (2019-2024)
- Figure 48. China Sleep Aid Music Pillow Revenue Growth 2019-2024 (\$ Millions)
- Figure 49. Japan Sleep Aid Music Pillow Revenue Growth 2019-2024 (\$ Millions)
- Figure 50. South Korea Sleep Aid Music Pillow Revenue Growth 2019-2024 (\$ Millions)
- Figure 51. Southeast Asia Sleep Aid Music Pillow Revenue Growth 2019-2024 (\$ Millions)
- Figure 52. India Sleep Aid Music Pillow Revenue Growth 2019-2024 (\$ Millions)
- Figure 53. Australia Sleep Aid Music Pillow Revenue Growth 2019-2024 (\$ Millions)
- Figure 54. ChinaTaiwan Sleep Aid Music Pillow Revenue Growth 2019-2024 (\$ Millions)
- Figure 55. Europe Sleep Aid Music Pillow Sales Market Share by Country in 2023
- Figure 56. Europe Sleep Aid Music Pillow Revenue Market Share by Country in 2023
- Figure 57. Europe Sleep Aid Music Pillow Sales Market Share byType (2019-2024)
- Figure 58. Europe Sleep Aid Music Pillow Sales Market Share by Application (2019-2024)
- Figure 59. Germany Sleep Aid Music Pillow Revenue Growth 2019-2024 (\$ Millions)
- Figure 60.France Sleep Aid Music Pillow Revenue Growth 2019-2024 (\$ Millions)
- Figure 61. UK Sleep Aid Music Pillow Revenue Growth 2019-2024 (\$ Millions)
- Figure 62. Italy Sleep Aid Music Pillow Revenue Growth 2019-2024 (\$ Millions)
- Figure 63. Russia Sleep Aid Music Pillow Revenue Growth 2019-2024 (\$ Millions)
- Figure 64. Middle East & Africa Sleep Aid Music Pillow Sales Market Share by Country in 2023
- Figure 65. Middle East & Africa Sleep Aid Music Pillow Revenue Market Share by Country in 2023
- Figure 66. Middle East & Africa Sleep Aid Music Pillow Sales Market Share byType (2019-2024)
- Figure 67. Middle East & Africa Sleep Aid Music Pillow Sales Market Share by Application (2019-2024)
- Figure 68. Egypt Sleep Aid Music Pillow Revenue Growth 2019-2024 (\$ Millions)
- Figure 69. South Africa Sleep Aid Music Pillow Revenue Growth 2019-2024 (\$ Millions)
- Figure 70. Israel Sleep Aid Music Pillow Revenue Growth 2019-2024 (\$ Millions)
- Figure 71. Turkey Sleep Aid Music Pillow Revenue Growth 2019-2024 (\$ Millions)
- Figure 72. GCC Country Sleep Aid Music Pillow Revenue Growth 2019-2024 (\$ Millions)
- Figure 73. Manufacturing Cost Structure Analysis of Sleep Aid Music Pillow in 2023



- Figure 74. Manufacturing Process Analysis of Sleep Aid Music Pillow
- Figure 75. Industry Chain Structure of Sleep Aid Music Pillow
- Figure 76. Channels of Distribution
- Figure 77. Global Sleep Aid Music Pillow Sales MarketForecast by Region (2025-2030)
- Figure 78. Global Sleep Aid Music Pillow Revenue Market ShareForecast by Region (2025-2030)
- Figure 79. Global Sleep Aid Music Pillow Sales Market ShareForecast byType (2025-2030)
- Figure 80. Global Sleep Aid Music Pillow Revenue Market ShareForecast byType (2025-2030)
- Figure 81. Global Sleep Aid Music Pillow Sales Market ShareForecast by Application (2025-2030)
- Figure 82. Global Sleep Aid Music Pillow Revenue Market ShareForecast by Application (2025-2030)



# I would like to order

Product name: Global Sleep Aid Music Pillow Market Growth 2024-2030 Product link: <a href="https://marketpublishers.com/r/G0B34032E3D8EN.html">https://marketpublishers.com/r/G0B34032E3D8EN.html</a>

Price: US\$ 3,660.00 (Single User License / Electronic Delivery)

If you want to order Corporate License or Hard Copy, please, contact our Customer

Service:

info@marketpublishers.com

# **Payment**

To pay by Credit Card (Visa, MasterCard, American Express, PayPal), please, click button on product page <a href="https://marketpublishers.com/r/G0B34032E3D8EN.html">https://marketpublishers.com/r/G0B34032E3D8EN.html</a>

To pay by Wire Transfer, please, fill in your contact details in the form below:

First name:	
Last name:	
Email:	
Company:	
Address:	
City:	
Zip code:	
Country:	
Tel:	
Fax:	
Your message:	
	**All fields are required
	Custumer signature

Please, note that by ordering from marketpublishers.com you are agreeing to our Terms & Conditions at <a href="https://marketpublishers.com/docs/terms.html">https://marketpublishers.com/docs/terms.html</a>

To place an order via fax simply print this form, fill in the information below and fax the completed form to +44 20 7900 3970