

Global Skin Massage Device Market Growth 2023-2029

https://marketpublishers.com/r/G10CF45551E5EN.html

Date: November 2023

Pages: 136

Price: US\$ 3,660.00 (Single User License)

ID: G10CF45551E5EN

Abstracts

The report requires updating with new data and is sent in 48 hours after order is placed.

According to our LPI (LP Information) latest study, the global Skin Massage Device market size was valued at US\$ million in 2022. With growing demand in downstream market, the Skin Massage Device is forecast to a readjusted size of US\$ million by 2029 with a CAGR of % during review period.

The research report highlights the growth potential of the global Skin Massage Device market. Skin Massage Device are expected to show stable growth in the future market. However, product differentiation, reducing costs, and supply chain optimization remain crucial for the widespread adoption of Skin Massage Device. Market players need to invest in research and development, forge strategic partnerships, and align their offerings with evolving consumer preferences to capitalize on the immense opportunities presented by the Skin Massage Device market.

Key Features:

The report on Skin Massage Device market reflects various aspects and provide valuable insights into the industry.

Market Size and Growth: The research report provide an overview of the current size and growth of the Skin Massage Device market. It may include historical data, market segmentation by Type (e.g., Trolley Type, Desktop Type), and regional breakdowns.

Market Drivers and Challenges: The report can identify and analyse the factors driving the growth of the Skin Massage Device market, such as government regulations, environmental concerns, technological advancements, and changing consumer preferences. It can also highlight the challenges faced by the industry, including



infrastructure limitations, range anxiety, and high upfront costs.

Competitive Landscape: The research report provides analysis of the competitive landscape within the Skin Massage Device market. It includes profiles of key players, their market share, strategies, and product offerings. The report can also highlight emerging players and their potential impact on the market.

Technological Developments: The research report can delve into the latest technological developments in the Skin Massage Device industry. This include advancements in Skin Massage Device technology, Skin Massage Device new entrants, Skin Massage Device new investment, and other innovations that are shaping the future of Skin Massage Device.

Downstream Procumbent Preference: The report can shed light on customer procumbent behaviour and adoption trends in the Skin Massage Device market. It includes factors influencing customer 'purchasing decisions, preferences for Skin Massage Device product.

Government Policies and Incentives: The research report analyse the impact of government policies and incentives on the Skin Massage Device market. This may include an assessment of regulatory frameworks, subsidies, tax incentives, and other measures aimed at promoting Skin Massage Device market. The report also evaluates the effectiveness of these policies in driving market growth.

Environmental Impact and Sustainability: The research report assess the environmental impact and sustainability aspects of the Skin Massage Device market.

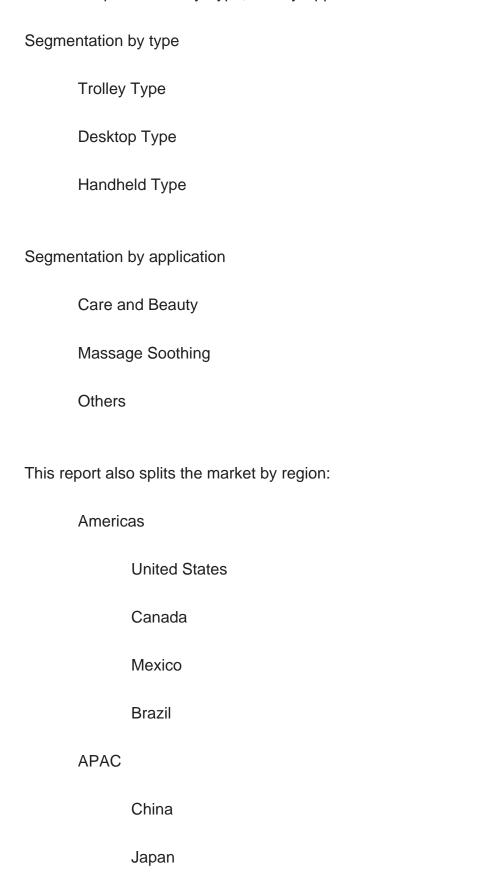
Market Forecasts and Future Outlook: Based on the analysis conducted, the research report provide market forecasts and outlook for the Skin Massage Device industry. This includes projections of market size, growth rates, regional trends, and predictions on technological advancements and policy developments.

Recommendations and Opportunities: The report conclude with recommendations for industry stakeholders, policymakers, and investors. It highlights potential opportunities for market players to capitalize on emerging trends, overcome challenges, and contribute to the growth and development of the Skin Massage Device market.

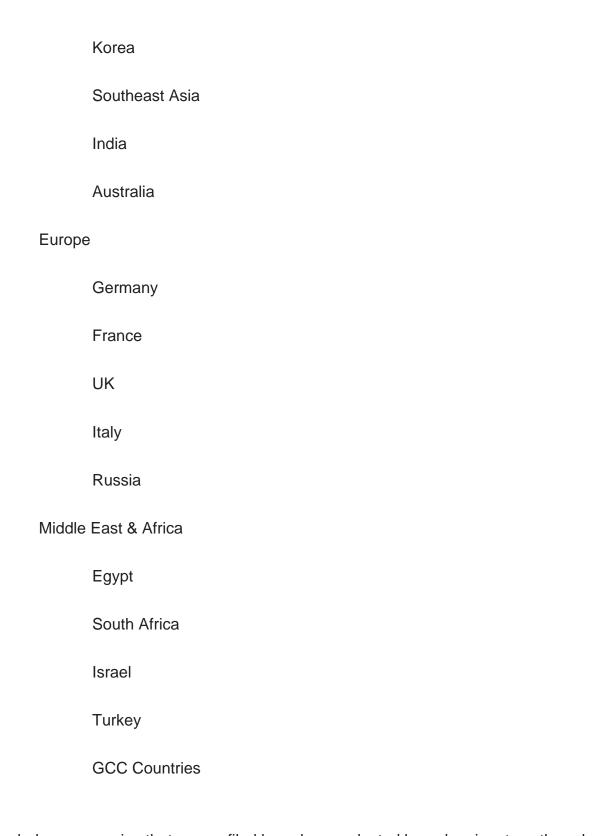
Market Segmentation:



Skin Massage Device market is split by Type and by Application. For the period 2018-2029, the growth among segments provides accurate calculations and forecasts for consumption value by Type, and by Application in terms of volume and value.







The below companies that are profiled have been selected based on inputs gathered from primary experts and analyzing the company's coverage, product portfolio, its market penetration.

Panasonic Corporation



LPG Systems
BRERA MEDICAL TECHNOLOGIES
BOMTECH ELECTRONICS
Mantis
Beautylizer
CM International
I-Tech Industries
SKINEXIANS
IONTO Health & Beauty
ISKRA MEDICAL
Shanghai Meice Electron Technology
EXFU
Beijing ADSS Development
Weifang KM Electronics
Guangzhou Fuqiang Beauty
Guangzhou Merope Beauty Equipment
Key Questions Addressed in this Report

What is the 10-year outlook for the global Skin Massage Device market?

What factors are driving Skin Massage Device market growth, globally and by region?

Global Skin Massage Device Market Growth 2023-2029



Which technologies are poised for the fastest growth by market and region?

How do Skin Massage Device market opportunities vary by end market size?

How does Skin Massage Device break out type, application?



Contents

The report requires updating with new data and is sent in 48 hours after order is placed.

According to our LPI (LP Information) latest study, the global Skin Massage Device market size was valued at US\$ million in 2022. With growing demand in downstream market, the Skin Massage Device is forecast to a readjusted size of US\$ million by 2029 with a CAGR of % during review period.

The research report highlights the growth potential of the global Skin Massage Device market. Skin Massage Device are expected to show stable growth in the future market. However, product differentiation, reducing costs, and supply chain optimization remain crucial for the widespread adoption of Skin Massage Device. Market players need to invest in research and development, forge strategic partnerships, and align their offerings with evolving consumer preferences to capitalize on the immense opportunities presented by the Skin Massage Device market.

Key Features:

The report on Skin Massage Device market reflects various aspects and provide valuable insights into the industry.

Market Size and Growth: The research report provide an overview of the current size and growth of the Skin Massage Device market. It may include historical data, market segmentation by Type (e.g., Trolley Type, Desktop Type), and regional breakdowns.

Market Drivers and Challenges: The report can identify and analyse the factors driving the growth of the Skin Massage Device market, such as government regulations, environmental concerns, technological advancements, and changing consumer preferences. It can also highlight the challenges faced by the industry, including infrastructure limitations, range anxiety, and high upfront costs.

Competitive Landscape: The research report provides analysis of the competitive landscape within the Skin Massage Device market. It includes profiles of key players, their market share, strategies, and product offerings. The report can also highlight emerging players and their potential impact on the market.

Technological Developments: The research report can delve into the latest



technological developments in the Skin Massage Device industry. This include advancements in Skin Massage Device technology, Skin Massage Device new entrants, Skin Massage Device new investment, and other innovations that are shaping the future of Skin Massage Device.

Downstream Procumbent Preference: The report can shed light on customer procumbent behaviour and adoption trends in the Skin Massage Device market. It includes factors influencing customer ' purchasing decisions, preferences for Skin Massage Device product.

Government Policies and Incentives: The research report analyse the impact of government policies and incentives on the Skin Massage Device market. This may include an assessment of regulatory frameworks, subsidies, tax incentives, and other measures aimed at promoting Skin Massage Device market. The report also evaluates the effectiveness of these policies in driving market growth.

Environmental Impact and Sustainability: The research report assess the environmental impact and sustainability aspects of the Skin Massage Device market.

Market Forecasts and Future Outlook: Based on the analysis conducted, the research report provide market forecasts and outlook for the Skin Massage Device industry. This includes projections of market size, growth rates, regional trends, and predictions on technological advancements and policy developments.

Recommendations and Opportunities: The report conclude with recommendations for industry stakeholders, policymakers, and investors. It highlights potential opportunities for market players to capitalize on emerging trends, overcome challenges, and contribute to the growth and development of the Skin Massage Device market.

Market Segmentation:

Skin Massage Device market is split by Type and by Application. For the period 2018-2029, the growth among segments provides accurate calculations and forecasts for consumption value by Type, and by Application in terms of volume and value.

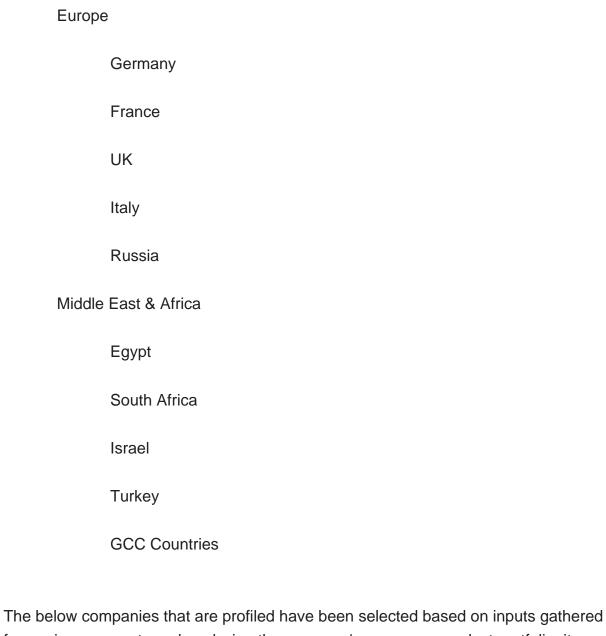
Segmentation by type

Trolley Type



Desktop	Туре	
Handheld	d Type	
Segmentation by	y application	
Care and	d Beauty	
Massage	e Soothing	
Others		
This report also	splits the market by region:	
Americas	S	
U	Jnited States	
С	Canada	
N	Mexico	
В	Brazil	
APAC		
С	China	
Ja	Japan	
К	Korea	
S	Southeast Asia	
Ir	ndia	
А	Australia	





The below companies that are profiled have been selected based on inputs gathered from primary experts and analyzing the company's coverage, product portfolio, its market penetration.

Panasonic Corporation

LPG Systems

BRERA MEDICAL TECHNOLOGIES

BOMTECH ELECTRONICS

Mantis



Beautylizer **CM** International **I-Tech Industries SKINEXIANS IONTO Health & Beauty** ISKRA MEDICAL Shanghai Meice Electron Technology **EXFU** Beijing ADSS Development Weifang KM Electronics Guangzhou Fuqiang Beauty Guangzhou Merope Beauty Equipment Key Questions Addressed in this Report What is the 10-year outlook for the global Skin Massage Device market? What factors are driving Skin Massage Device market growth, globally and by region? Which technologies are poised for the fastest growth by market and region? How do Skin Massage Device market opportunities vary by end market size? How does Skin Massage Device break out type, application?



List Of Tables

LIST OF TABLES

- Table 1. Skin Massage Device Annual Sales CAGR by Geographic Region (2018, 2022
- & 2029) & (\$ millions)
- Table 2. Skin Massage Device Annual Sales CAGR by Country/Region (2018, 2022 &
- 2029) & (\$ millions)
- Table 3. Major Players of Trolley Type
- Table 4. Major Players of Desktop Type
- Table 5. Major Players of Handheld Type
- Table 6. Global Skin Massage Device Sales by Type (2018-2023) & (K Units)
- Table 7. Global Skin Massage Device Sales Market Share by Type (2018-2023)
- Table 8. Global Skin Massage Device Revenue by Type (2018-2023) & (\$ million)
- Table 9. Global Skin Massage Device Revenue Market Share by Type (2018-2023)
- Table 10. Global Skin Massage Device Sale Price by Type (2018-2023) & (US\$/Unit)
- Table 11. Global Skin Massage Device Sales by Application (2018-2023) & (K Units)
- Table 12. Global Skin Massage Device Sales Market Share by Application (2018-2023)
- Table 13. Global Skin Massage Device Revenue by Application (2018-2023)
- Table 14. Global Skin Massage Device Revenue Market Share by Application (2018-2023)
- Table 15. Global Skin Massage Device Sale Price by Application (2018-2023) & (US\$/Unit)
- Table 16. Global Skin Massage Device Sales by Company (2018-2023) & (K Units)
- Table 17. Global Skin Massage Device Sales Market Share by Company (2018-2023)
- Table 18. Global Skin Massage Device Revenue by Company (2018-2023) (\$ Millions)
- Table 19. Global Skin Massage Device Revenue Market Share by Company (2018-2023)
- Table 20. Global Skin Massage Device Sale Price by Company (2018-2023) & (US\$/Unit)
- Table 21. Key Manufacturers Skin Massage Device Producing Area Distribution and Sales Area
- Table 22. Players Skin Massage Device Products Offered
- Table 23. Skin Massage Device Concentration Ratio (CR3, CR5 and CR10) & (2018-2023)
- Table 24. New Products and Potential Entrants
- Table 25. Mergers & Acquisitions, Expansion
- Table 26. Global Skin Massage Device Sales by Geographic Region (2018-2023) & (K Units)



- Table 27. Global Skin Massage Device Sales Market Share Geographic Region (2018-2023)
- Table 28. Global Skin Massage Device Revenue by Geographic Region (2018-2023) & (\$ millions)
- Table 29. Global Skin Massage Device Revenue Market Share by Geographic Region (2018-2023)
- Table 30. Global Skin Massage Device Sales by Country/Region (2018-2023) & (K Units)
- Table 31. Global Skin Massage Device Sales Market Share by Country/Region (2018-2023)
- Table 32. Global Skin Massage Device Revenue by Country/Region (2018-2023) & (\$ millions)
- Table 33. Global Skin Massage Device Revenue Market Share by Country/Region (2018-2023)
- Table 34. Americas Skin Massage Device Sales by Country (2018-2023) & (K Units)
- Table 35. Americas Skin Massage Device Sales Market Share by Country (2018-2023)
- Table 36. Americas Skin Massage Device Revenue by Country (2018-2023) & (\$ Millions)
- Table 37. Americas Skin Massage Device Revenue Market Share by Country (2018-2023)
- Table 38. Americas Skin Massage Device Sales by Type (2018-2023) & (K Units)
- Table 39. Americas Skin Massage Device Sales by Application (2018-2023) & (K Units)
- Table 40. APAC Skin Massage Device Sales by Region (2018-2023) & (K Units)
- Table 41. APAC Skin Massage Device Sales Market Share by Region (2018-2023)
- Table 42. APAC Skin Massage Device Revenue by Region (2018-2023) & (\$ Millions)
- Table 43. APAC Skin Massage Device Revenue Market Share by Region (2018-2023)
- Table 44. APAC Skin Massage Device Sales by Type (2018-2023) & (K Units)
- Table 45. APAC Skin Massage Device Sales by Application (2018-2023) & (K Units)
- Table 46. Europe Skin Massage Device Sales by Country (2018-2023) & (K Units)
- Table 47. Europe Skin Massage Device Sales Market Share by Country (2018-2023)
- Table 48. Europe Skin Massage Device Revenue by Country (2018-2023) & (\$ Millions)
- Table 49. Europe Skin Massage Device Revenue Market Share by Country (2018-2023)
- Table 50. Europe Skin Massage Device Sales by Type (2018-2023) & (K Units)
- Table 51. Europe Skin Massage Device Sales by Application (2018-2023) & (K Units)
- Table 52. Middle East & Africa Skin Massage Device Sales by Country (2018-2023) & (K Units)
- Table 53. Middle East & Africa Skin Massage Device Sales Market Share by Country (2018-2023)
- Table 54. Middle East & Africa Skin Massage Device Revenue by Country (2018-2023)



- & (\$ Millions)
- Table 55. Middle East & Africa Skin Massage Device Revenue Market Share by Country (2018-2023)
- Table 56. Middle East & Africa Skin Massage Device Sales by Type (2018-2023) & (K Units)
- Table 57. Middle East & Africa Skin Massage Device Sales by Application (2018-2023) & (K Units)
- Table 58. Key Market Drivers & Growth Opportunities of Skin Massage Device
- Table 59. Key Market Challenges & Risks of Skin Massage Device
- Table 60. Key Industry Trends of Skin Massage Device
- Table 61. Skin Massage Device Raw Material
- Table 62. Key Suppliers of Raw Materials
- Table 63. Skin Massage Device Distributors List
- Table 64. Skin Massage Device Customer List
- Table 65. Global Skin Massage Device Sales Forecast by Region (2024-2029) & (K Units)
- Table 66. Global Skin Massage Device Revenue Forecast by Region (2024-2029) & (\$ millions)
- Table 67. Americas Skin Massage Device Sales Forecast by Country (2024-2029) & (K Units)
- Table 68. Americas Skin Massage Device Revenue Forecast by Country (2024-2029) & (\$ millions)
- Table 69. APAC Skin Massage Device Sales Forecast by Region (2024-2029) & (K Units)
- Table 70. APAC Skin Massage Device Revenue Forecast by Region (2024-2029) & (\$ millions)
- Table 71. Europe Skin Massage Device Sales Forecast by Country (2024-2029) & (K Units)
- Table 72. Europe Skin Massage Device Revenue Forecast by Country (2024-2029) & (\$ millions)
- Table 73. Middle East & Africa Skin Massage Device Sales Forecast by Country (2024-2029) & (K Units)
- Table 74. Middle East & Africa Skin Massage Device Revenue Forecast by Country (2024-2029) & (\$ millions)
- Table 75. Global Skin Massage Device Sales Forecast by Type (2024-2029) & (K Units)
- Table 76. Global Skin Massage Device Revenue Forecast by Type (2024-2029) & (\$ Millions)
- Table 77. Global Skin Massage Device Sales Forecast by Application (2024-2029) & (K Units)



Table 78. Global Skin Massage Device Revenue Forecast by Application (2024-2029) & (\$ Millions)

Table 79. Panasonic Corporation Basic Information, Skin Massage Device

Manufacturing Base, Sales Area and Its Competitors

Table 80. Panasonic Corporation Skin Massage Device Product Portfolios and Specifications

Table 81. Panasonic Corporation Skin Massage Device Sales (K Units), Revenue (\$ Million), Price (US\$/Unit) and Gross Margin (2018-2023)

Table 82. Panasonic Corporation Main Business

Table 83. Panasonic Corporation Latest Developments

Table 84. LPG Systems Basic Information, Skin Massage Device Manufacturing Base,

Sales Area and Its Competitors

Table 85. LPG Systems Skin Massage Device Product Portfolios and Specifications

Table 86. LPG Systems Skin Massage Device Sales (K Units), Revenue (\$ Million),

Price (US\$/Unit) and Gross Margin (2018-2023)

Table 87. LPG Systems Main Business

Table 88. LPG Systems Latest Developments

Table 89. BRERA MEDICAL TECHNOLOGIES Basic Information, Skin Massage

Device Manufacturing Base, Sales Area and Its Competitors

Table 90. BRERA MEDICAL TECHNOLOGIES Skin Massage Device Product Portfolios and Specifications

Table 91. BRERA MEDICAL TECHNOLOGIES Skin Massage Device Sales (K Units),

Revenue (\$ Million), Price (US\$/Unit) and Gross Margin (2018-2023)

Table 92. BRERA MEDICAL TECHNOLOGIES Main Business

Table 93. BRERA MEDICAL TECHNOLOGIES Latest Developments

Table 94. BOMTECH ELECTRONICS Basic Information, Skin Massage Device

Manufacturing Base, Sales Area and Its Competitors

Table 95. BOMTECH ELECTRONICS Skin Massage Device Product Portfolios and Specifications

Table 96. BOMTECH ELECTRONICS Skin Massage Device Sales (K Units), Revenue (\$ Million), Price (US\$/Unit) and Gross Margin (2018-2023)

Table 97. BOMTECH ELECTRONICS Main Business

Table 98. BOMTECH ELECTRONICS Latest Developments

Table 99. Mantis Basic Information, Skin Massage Device Manufacturing Base, Sales Area and Its Competitors

Table 100. Mantis Skin Massage Device Product Portfolios and Specifications

Table 101. Mantis Skin Massage Device Sales (K Units), Revenue (\$ Million), Price (US\$/Unit) and Gross Margin (2018-2023)

Table 102. Mantis Main Business



Table 103. Mantis Latest Developments

Table 104. Beautylizer Basic Information, Skin Massage Device Manufacturing Base,

Sales Area and Its Competitors

Table 105. Beautylizer Skin Massage Device Product Portfolios and Specifications

Table 106. Beautylizer Skin Massage Device Sales (K Units), Revenue (\$ Million), Price

(US\$/Unit) and Gross Margin (2018-2023)

Table 107. Beautylizer Main Business

Table 108. Beautylizer Latest Developments

Table 109. CM International Basic Information, Skin Massage Device Manufacturing

Base, Sales Area and Its Competitors

Table 110. CM International Skin Massage Device Product Portfolios and Specifications

Table 111. CM International Skin Massage Device Sales (K Units), Revenue (\$ Million),

Price (US\$/Unit) and Gross Margin (2018-2023)

Table 112. CM International Main Business

Table 113. CM International Latest Developments

Table 114. I-Tech Industries Basic Information, Skin Massage Device Manufacturing

Base, Sales Area and Its Competitors

Table 115. I-Tech Industries Skin Massage Device Product Portfolios and Specifications

Table 116. I-Tech Industries Skin Massage Device Sales (K Units), Revenue (\$ Million),

Price (US\$/Unit) and Gross Margin (2018-2023)

Table 117. I-Tech Industries Main Business

Table 118. I-Tech Industries Latest Developments

Table 119. SKINEXIANS Basic Information, Skin Massage Device Manufacturing Base,

Sales Area and Its Competitors

Table 120. SKINEXIANS Skin Massage Device Product Portfolios and Specifications

Table 121. SKINEXIANS Skin Massage Device Sales (K Units), Revenue (\$ Million),

Price (US\$/Unit) and Gross Margin (2018-2023)

Table 122. SKINEXIANS Main Business

Table 123. SKINEXIANS Latest Developments

Table 124. IONTO Health & Beauty Basic Information, Skin Massage Device

Manufacturing Base, Sales Area and Its Competitors

Table 125. IONTO Health & Beauty Skin Massage Device Product Portfolios and Specifications

Table 126. IONTO Health & Beauty Skin Massage Device Sales (K Units), Revenue (\$

Million), Price (US\$/Unit) and Gross Margin (2018-2023)

Table 127. IONTO Health & Beauty Main Business

Table 128. IONTO Health & Beauty Latest Developments

Table 129. ISKRA MEDICAL Basic Information, Skin Massage Device Manufacturing

Base, Sales Area and Its Competitors



Table 130. ISKRA MEDICAL Skin Massage Device Product Portfolios and Specifications

Table 131. ISKRA MEDICAL Skin Massage Device Sales (K Units), Revenue (\$

Million), Price (US\$/Unit) and Gross Margin (2018-2023)

Table 132. ISKRA MEDICAL Main Business

Table 133. ISKRA MEDICAL Latest Developments

Table 134. Shanghai Meice Electron Technology Basic Information, Skin Massage

Device Manufacturing Base, Sales Area and Its Competitors

Table 135. Shanghai Meice Electron Technology Skin Massage Device Product Portfolios and Specifications

Table 136. Shanghai Meice Electron Technology Skin Massage Device Sales (K Units),

Revenue (\$ Million), Price (US\$/Unit) and Gross Margin (2018-2023)

Table 137. Shanghai Meice Electron Technology Main Business

Table 138. Shanghai Meice Electron Technology Latest Developments

Table 139. EXFU Basic Information, Skin Massage Device Manufacturing Base, Sales Area and Its Competitors

Table 140. EXFU Skin Massage Device Product Portfolios and Specifications

Table 141. EXFU Skin Massage Device Sales (K Units), Revenue (\$ Million), Price

(US\$/Unit) and Gross Margin (2018-2023)

Table 142. EXFU Main Business

Table 143. EXFU Latest Developments

Table 144. Beijing ADSS Development Basic Information, Skin Massage Device

Manufacturing Base, Sales Area and Its Competitors

Table 145. Beijing ADSS Development Skin Massage Device Product Portfolios and Specifications

Table 146. Beijing ADSS Development Skin Massage Device Sales (K Units), Revenue

(\$ Million), Price (US\$/Unit) and Gross Margin (2018-2023)

Table 147. Beijing ADSS Development Main Business

Table 148. Beijing ADSS Development Latest Developments

Table 149. Weifang KM Electronics Basic Information, Skin Massage Device

Manufacturing Base, Sales Area and Its Competitors

Table 150. Weifang KM Electronics Skin Massage Device Product Portfolios and Specifications

Table 151. Weifang KM Electronics Skin Massage Device Sales (K Units), Revenue (\$

Million), Price (US\$/Unit) and Gross Margin (2018-2023)

Table 152. Weifang KM Electronics Main Business

Table 153. Weifang KM Electronics Latest Developments

Table 154. Guangzhou Fuqiang Beauty Basic Information, Skin Massage Device

Manufacturing Base, Sales Area and Its Competitors



Table 155. Guangzhou Fuqiang Beauty Skin Massage Device Product Portfolios and Specifications

Table 156. Guangzhou Fuqiang Beauty Skin Massage Device Sales (K Units), Revenue (\$ Million), Price (US\$/Unit) and Gross Margin (2018-2023)

Table 157. Guangzhou Fuqiang Beauty Main Business

Table 158. Guangzhou Fuqiang Beauty Latest Developments

Table 159. Guangzhou Merope Beauty Equipment Basic Information, Skin Massage

Device Manufacturing Base, Sales Area and Its Competitors

Table 160. Guangzhou Merope Beauty Equipment Skin Massage Device Product Portfolios and Specifications

Table 161. Guangzhou Merope Beauty Equipment Skin Massage Device Sales (K Units), Revenue (\$ Million), Price (US\$/Unit) and Gross Margin (2018-2023)

Table 162. Guangzhou Merope Beauty Equipment Main Business

Table 163. Guangzhou Merope Beauty Equipment Latest Developments



List Of Figures

LIST OF FIGURES

- Figure 1. Picture of Skin Massage Device
- Figure 2. Skin Massage Device Report Years Considered
- Figure 3. Research Objectives
- Figure 4. Research Methodology
- Figure 5. Research Process and Data Source
- Figure 6. Global Skin Massage Device Sales Growth Rate 2018-2029 (K Units)
- Figure 7. Global Skin Massage Device Revenue Growth Rate 2018-2029 (\$ Millions)
- Figure 8. Skin Massage Device Sales by Region (2018, 2022 & 2029) & (\$ Millions)
- Figure 9. Product Picture of Trolley Type
- Figure 10. Product Picture of Desktop Type
- Figure 11. Product Picture of Handheld Type
- Figure 12. Global Skin Massage Device Sales Market Share by Type in 2022
- Figure 13. Global Skin Massage Device Revenue Market Share by Type (2018-2023)
- Figure 14. Skin Massage Device Consumed in Care and Beauty
- Figure 15. Global Skin Massage Device Market: Care and Beauty (2018-2023) & (K Units)
- Figure 16. Skin Massage Device Consumed in Massage Soothing
- Figure 17. Global Skin Massage Device Market: Massage Soothing (2018-2023) & (K Units)
- Figure 18. Skin Massage Device Consumed in Others
- Figure 19. Global Skin Massage Device Market: Others (2018-2023) & (K Units)
- Figure 20. Global Skin Massage Device Sales Market Share by Application (2022)
- Figure 21. Global Skin Massage Device Revenue Market Share by Application in 2022
- Figure 22. Skin Massage Device Sales Market by Company in 2022 (K Units)
- Figure 23. Global Skin Massage Device Sales Market Share by Company in 2022
- Figure 24. Skin Massage Device Revenue Market by Company in 2022 (\$ Million)
- Figure 25. Global Skin Massage Device Revenue Market Share by Company in 2022
- Figure 26. Global Skin Massage Device Sales Market Share by Geographic Region (2018-2023)
- Figure 27. Global Skin Massage Device Revenue Market Share by Geographic Region in 2022
- Figure 28. Americas Skin Massage Device Sales 2018-2023 (K Units)
- Figure 29. Americas Skin Massage Device Revenue 2018-2023 (\$ Millions)
- Figure 30. APAC Skin Massage Device Sales 2018-2023 (K Units)
- Figure 31. APAC Skin Massage Device Revenue 2018-2023 (\$ Millions)



- Figure 32. Europe Skin Massage Device Sales 2018-2023 (K Units)
- Figure 33. Europe Skin Massage Device Revenue 2018-2023 (\$ Millions)
- Figure 34. Middle East & Africa Skin Massage Device Sales 2018-2023 (K Units)
- Figure 35. Middle East & Africa Skin Massage Device Revenue 2018-2023 (\$ Millions)
- Figure 36. Americas Skin Massage Device Sales Market Share by Country in 2022
- Figure 37. Americas Skin Massage Device Revenue Market Share by Country in 2022
- Figure 38. Americas Skin Massage Device Sales Market Share by Type (2018-2023)
- Figure 39. Americas Skin Massage Device Sales Market Share by Application (2018-2023)
- Figure 40. United States Skin Massage Device Revenue Growth 2018-2023 (\$ Millions)
- Figure 41. Canada Skin Massage Device Revenue Growth 2018-2023 (\$ Millions)
- Figure 42. Mexico Skin Massage Device Revenue Growth 2018-2023 (\$ Millions)
- Figure 43. Brazil Skin Massage Device Revenue Growth 2018-2023 (\$ Millions)
- Figure 44. APAC Skin Massage Device Sales Market Share by Region in 2022
- Figure 45. APAC Skin Massage Device Revenue Market Share by Regions in 2022
- Figure 46. APAC Skin Massage Device Sales Market Share by Type (2018-2023)
- Figure 47. APAC Skin Massage Device Sales Market Share by Application (2018-2023)
- Figure 48. China Skin Massage Device Revenue Growth 2018-2023 (\$ Millions)
- Figure 49. Japan Skin Massage Device Revenue Growth 2018-2023 (\$ Millions)
- Figure 50. South Korea Skin Massage Device Revenue Growth 2018-2023 (\$ Millions)
- Figure 51. Southeast Asia Skin Massage Device Revenue Growth 2018-2023 (\$ Millions)
- Figure 52. India Skin Massage Device Revenue Growth 2018-2023 (\$ Millions)
- Figure 53. Australia Skin Massage Device Revenue Growth 2018-2023 (\$ Millions)
- Figure 54. China Taiwan Skin Massage Device Revenue Growth 2018-2023 (\$ Millions)
- Figure 55. Europe Skin Massage Device Sales Market Share by Country in 2022
- Figure 56. Europe Skin Massage Device Revenue Market Share by Country in 2022
- Figure 57. Europe Skin Massage Device Sales Market Share by Type (2018-2023)
- Figure 58. Europe Skin Massage Device Sales Market Share by Application (2018-2023)
- Figure 59. Germany Skin Massage Device Revenue Growth 2018-2023 (\$ Millions)
- Figure 60. France Skin Massage Device Revenue Growth 2018-2023 (\$ Millions)
- Figure 61. UK Skin Massage Device Revenue Growth 2018-2023 (\$ Millions)
- Figure 62. Italy Skin Massage Device Revenue Growth 2018-2023 (\$ Millions)
- Figure 63. Russia Skin Massage Device Revenue Growth 2018-2023 (\$ Millions)
- Figure 64. Middle East & Africa Skin Massage Device Sales Market Share by Country in 2022
- Figure 65. Middle East & Africa Skin Massage Device Revenue Market Share by Country in 2022



Figure 66. Middle East & Africa Skin Massage Device Sales Market Share by Type (2018-2023)

Figure 67. Middle East & Africa Skin Massage Device Sales Market Share by Application (2018-2023)

Figure 68. Egypt Skin Massage Device Revenue Growth 2018-2023 (\$ Millions)

Figure 69. South Africa Skin Massage Device Revenue Growth 2018-2023 (\$ Millions)

Figure 70. Israel Skin Massage Device Revenue Growth 2018-2023 (\$ Millions)

Figure 71. Turkey Skin Massage Device Revenue Growth 2018-2023 (\$ Millions)

Figure 72. GCC Country Skin Massage Device Revenue Growth 2018-2023 (\$ Millions)

Figure 73. Manufacturing Cost Structure Analysis of Skin Massage Device in 2022

Figure 74. Manufacturing Process Analysis of Skin Massage Device

Figure 75. Industry Chain Structure of Skin Massage Device

Figure 76. Channels of Distribution

Figure 77. Global Skin Massage Device Sales Market Forecast by Region (2024-2029)

Figure 78. Global Skin Massage Device Revenue Market Share Forecast by Region (2024-2029)

Figure 79. Global Skin Massage Device Sales Market Share Forecast by Type (2024-2029)

Figure 80. Global Skin Massage Device Revenue Market Share Forecast by Type (2024-2029)

Figure 81. Global Skin Massage Device Sales Market Share Forecast by Application (2024-2029)

Figure 82. Global Skin Massage Device Revenue Market Share Forecast by Application (2024-2029)



I would like to order

Product name: Global Skin Massage Device Market Growth 2023-2029
Product link: https://marketpublishers.com/r/G10CF45551E5EN.html

Price: US\$ 3,660.00 (Single User License / Electronic Delivery)

If you want to order Corporate License or Hard Copy, please, contact our Customer

Service:

info@marketpublishers.com

Payment

First name:

To pay by Credit Card (Visa, MasterCard, American Express, PayPal), please, click button on product page https://marketpublishers.com/r/G10CF45551E5EN.html

To pay by Wire Transfer, please, fill in your contact details in the form below:

Last name:	
Email:	
Company:	
Address:	
City:	
Zip code:	
Country:	
Tel:	
Fax:	
Your message:	
	**All fields are required
	Custumer signature

Please, note that by ordering from marketpublishers.com you are agreeing to our Terms & Conditions at https://marketpublishers.com/docs/terms.html

To place an order via fax simply print this form, fill in the information below and fax the completed form to +44 20 7900 3970