

# Global Skateboard Grip Tapes Market Growth 2024-2030

https://marketpublishers.com/r/G836B2AFD039EN.html

Date: June 2024

Pages: 95

Price: US\$ 3,660.00 (Single User License)

ID: G836B2AFD039EN

#### **Abstracts**

The report requires updating with new data and is sent in 48 hours after order is placed.

According to our LPI (LP Information) latest study, the global Skateboard Grip Tapes market size was valued at US\$ million in 2023. With growing demand in downstream market, the Skateboard Grip Tapes is forecast to a readjusted size of US\$ million by 2030 with a CAGR of % during review period.

The research report highlights the growth potential of the global Skateboard Grip Tapes market. Skateboard Grip Tapes are expected to show stable growth in the future market. However, product differentiation, reducing costs, and supply chain optimization remain crucial for the widespread adoption of Skateboard Grip Tapes. Market players need to invest in research and development, forge strategic partnerships, and align their offerings with evolving consumer preferences to capitalize on the immense opportunities presented by the Skateboard Grip Tapes market.

Grip tape is the gritty, sand papery layer that's applied to the top of a skateboard deck so that players' shoes can grip the board.

#### Key Features:

The report on Skateboard Grip Tapes market reflects various aspects and provide valuable insights into the industry.

Market Size and Growth: The research report provide an overview of the current size and growth of the Skateboard Grip Tapes market. It may include historical data, market segmentation by Type (e.g., Standard Grip Tape, Specialized Grip Tape), and regional



#### breakdowns.

Market Drivers and Challenges: The report can identify and analyse the factors driving the growth of the Skateboard Grip Tapes market, such as government regulations, environmental concerns, technological advancements, and changing consumer preferences. It can also highlight the challenges faced by the industry, including infrastructure limitations, range anxiety, and high upfront costs.

Competitive Landscape: The research report provides analysis of the competitive landscape within the Skateboard Grip Tapes market. It includes profiles of key players, their market share, strategies, and product offerings. The report can also highlight emerging players and their potential impact on the market.

Technological Developments: The research report can delve into the latest technological developments in the Skateboard Grip Tapes industry. This include advancements in Skateboard Grip Tapes technology, Skateboard Grip Tapes new entrants, Skateboard Grip Tapes new investment, and other innovations that are shaping the future of Skateboard Grip Tapes.

Downstream Procumbent Preference: The report can shed light on customer procumbent behaviour and adoption trends in the Skateboard Grip Tapes market. It includes factors influencing customer 'purchasing decisions, preferences for Skateboard Grip Tapes product.

Government Policies and Incentives: The research report analyse the impact of government policies and incentives on the Skateboard Grip Tapes market. This may include an assessment of regulatory frameworks, subsidies, tax incentives, and other measures aimed at promoting Skateboard Grip Tapes market. The report also evaluates the effectiveness of these policies in driving market growth.

Environmental Impact and Sustainability: The research report assess the environmental impact and sustainability aspects of the Skateboard Grip Tapes market.

Market Forecasts and Future Outlook: Based on the analysis conducted, the research report provide market forecasts and outlook for the Skateboard Grip Tapes industry. This includes projections of market size, growth rates, regional trends, and predictions on technological advancements and policy developments.

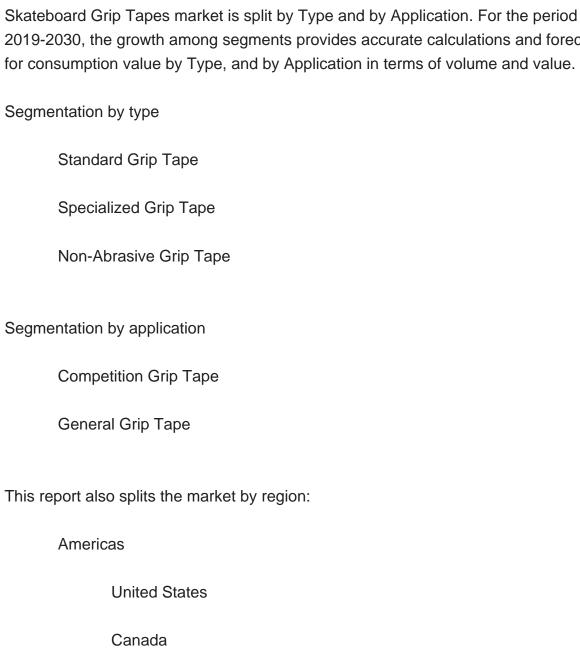
Recommendations and Opportunities: The report conclude with recommendations for



industry stakeholders, policymakers, and investors. It highlights potential opportunities for market players to capitalize on emerging trends, overcome challenges, and contribute to the growth and development of the Skateboard Grip Tapes market.

Market Segmentation:

2019-2030, the growth among segments provides accurate calculations and forecasts for consumption value by Type, and by Application in terms of volume and value.

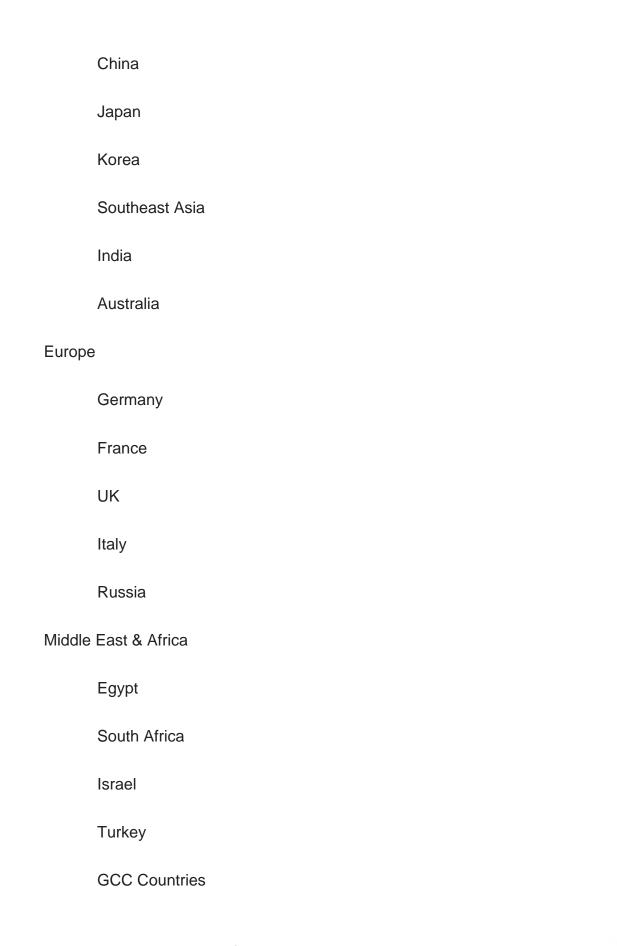


**APAC** 

Mexico

Brazil

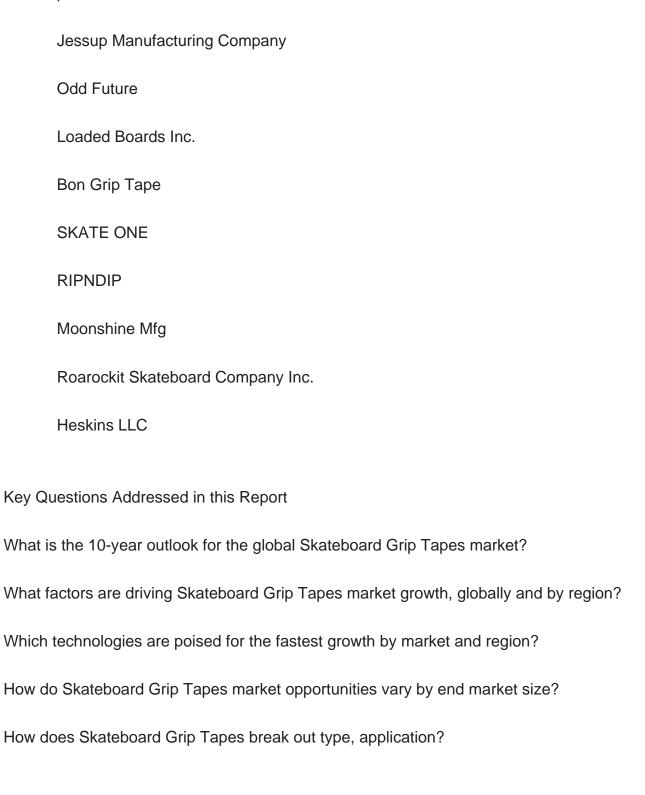




The below companies that are profiled have been selected based on inputs gathered



from primary experts and analyzing the company's coverage, product portfolio, its market penetration.





#### **Contents**

#### 1 SCOPE OF THE REPORT

- 1.1 Market Introduction
- 1.2 Years Considered
- 1.3 Research Objectives
- 1.4 Market Research Methodology
- 1.5 Research Process and Data Source
- 1.6 Economic Indicators
- 1.7 Currency Considered
- 1.8 Market Estimation Caveats

#### **2 EXECUTIVE SUMMARY**

- 2.1 World Market Overview
  - 2.1.1 Global Skateboard Grip Tapes Annual Sales 2019-2030
- 2.1.2 World Current & Future Analysis for Skateboard Grip Tapes by Geographic Region, 2019, 2023 & 2030
- 2.1.3 World Current & Future Analysis for Skateboard Grip Tapes by Country/Region, 2019, 2023 & 2030
- 2.2 Skateboard Grip Tapes Segment by Type
  - 2.2.1 Standard Grip Tape
  - 2.2.2 Specialized Grip Tape
  - 2.2.3 Non-Abrasive Grip Tape
- 2.3 Skateboard Grip Tapes Sales by Type
  - 2.3.1 Global Skateboard Grip Tapes Sales Market Share by Type (2019-2024)
  - 2.3.2 Global Skateboard Grip Tapes Revenue and Market Share by Type (2019-2024)
  - 2.3.3 Global Skateboard Grip Tapes Sale Price by Type (2019-2024)
- 2.4 Skateboard Grip Tapes Segment by Application
  - 2.4.1 Competition Grip Tape
  - 2.4.2 General Grip Tape
- 2.5 Skateboard Grip Tapes Sales by Application
  - 2.5.1 Global Skateboard Grip Tapes Sale Market Share by Application (2019-2024)
- 2.5.2 Global Skateboard Grip Tapes Revenue and Market Share by Application (2019-2024)
  - 2.5.3 Global Skateboard Grip Tapes Sale Price by Application (2019-2024)

#### **3 GLOBAL SKATEBOARD GRIP TAPES BY COMPANY**



- 3.1 Global Skateboard Grip Tapes Breakdown Data by Company
  - 3.1.1 Global Skateboard Grip Tapes Annual Sales by Company (2019-2024)
  - 3.1.2 Global Skateboard Grip Tapes Sales Market Share by Company (2019-2024)
- 3.2 Global Skateboard Grip Tapes Annual Revenue by Company (2019-2024)
  - 3.2.1 Global Skateboard Grip Tapes Revenue by Company (2019-2024)
  - 3.2.2 Global Skateboard Grip Tapes Revenue Market Share by Company (2019-2024)
- 3.3 Global Skateboard Grip Tapes Sale Price by Company
- 3.4 Key Manufacturers Skateboard Grip Tapes Producing Area Distribution, Sales Area, Product Type
  - 3.4.1 Key Manufacturers Skateboard Grip Tapes Product Location Distribution
  - 3.4.2 Players Skateboard Grip Tapes Products Offered
- 3.5 Market Concentration Rate Analysis
  - 3.5.1 Competition Landscape Analysis
  - 3.5.2 Concentration Ratio (CR3, CR5 and CR10) & (2019-2024)
- 3.6 New Products and Potential Entrants
- 3.7 Mergers & Acquisitions, Expansion

# 4 WORLD HISTORIC REVIEW FOR SKATEBOARD GRIP TAPES BY GEOGRAPHIC REGION

- 4.1 World Historic Skateboard Grip Tapes Market Size by Geographic Region (2019-2024)
  - 4.1.1 Global Skateboard Grip Tapes Annual Sales by Geographic Region (2019-2024)
- 4.1.2 Global Skateboard Grip Tapes Annual Revenue by Geographic Region (2019-2024)
- 4.2 World Historic Skateboard Grip Tapes Market Size by Country/Region (2019-2024)
- 4.2.1 Global Skateboard Grip Tapes Annual Sales by Country/Region (2019-2024)
- 4.2.2 Global Skateboard Grip Tapes Annual Revenue by Country/Region (2019-2024)
- 4.3 Americas Skateboard Grip Tapes Sales Growth
- 4.4 APAC Skateboard Grip Tapes Sales Growth
- 4.5 Europe Skateboard Grip Tapes Sales Growth
- 4.6 Middle East & Africa Skateboard Grip Tapes Sales Growth

#### **5 AMERICAS**

- 5.1 Americas Skateboard Grip Tapes Sales by Country
  - 5.1.1 Americas Skateboard Grip Tapes Sales by Country (2019-2024)
  - 5.1.2 Americas Skateboard Grip Tapes Revenue by Country (2019-2024)



- 5.2 Americas Skateboard Grip Tapes Sales by Type
- 5.3 Americas Skateboard Grip Tapes Sales by Application
- 5.4 United States
- 5.5 Canada
- 5.6 Mexico
- 5.7 Brazil

#### 6 APAC

- 6.1 APAC Skateboard Grip Tapes Sales by Region
- 6.1.1 APAC Skateboard Grip Tapes Sales by Region (2019-2024)
- 6.1.2 APAC Skateboard Grip Tapes Revenue by Region (2019-2024)
- 6.2 APAC Skateboard Grip Tapes Sales by Type
- 6.3 APAC Skateboard Grip Tapes Sales by Application
- 6.4 China
- 6.5 Japan
- 6.6 South Korea
- 6.7 Southeast Asia
- 6.8 India
- 6.9 Australia
- 6.10 China Taiwan

#### **7 EUROPE**

- 7.1 Europe Skateboard Grip Tapes by Country
- 7.1.1 Europe Skateboard Grip Tapes Sales by Country (2019-2024)
- 7.1.2 Europe Skateboard Grip Tapes Revenue by Country (2019-2024)
- 7.2 Europe Skateboard Grip Tapes Sales by Type
- 7.3 Europe Skateboard Grip Tapes Sales by Application
- 7.4 Germany
- 7.5 France
- 7.6 UK
- 7.7 Italy
- 7.8 Russia

#### **8 MIDDLE EAST & AFRICA**

- 8.1 Middle East & Africa Skateboard Grip Tapes by Country
  - 8.1.1 Middle East & Africa Skateboard Grip Tapes Sales by Country (2019-2024)



- 8.1.2 Middle East & Africa Skateboard Grip Tapes Revenue by Country (2019-2024)
- 8.2 Middle East & Africa Skateboard Grip Tapes Sales by Type
- 8.3 Middle East & Africa Skateboard Grip Tapes Sales by Application
- 8.4 Egypt
- 8.5 South Africa
- 8.6 Israel
- 8.7 Turkey
- 8.8 GCC Countries

#### 9 MARKET DRIVERS, CHALLENGES AND TRENDS

- 9.1 Market Drivers & Growth Opportunities
- 9.2 Market Challenges & Risks
- 9.3 Industry Trends

#### 10 MANUFACTURING COST STRUCTURE ANALYSIS

- 10.1 Raw Material and Suppliers
- 10.2 Manufacturing Cost Structure Analysis of Skateboard Grip Tapes
- 10.3 Manufacturing Process Analysis of Skateboard Grip Tapes
- 10.4 Industry Chain Structure of Skateboard Grip Tapes

#### 11 MARKETING, DISTRIBUTORS AND CUSTOMER

- 11.1 Sales Channel
  - 11.1.1 Direct Channels
  - 11.1.2 Indirect Channels
- 11.2 Skateboard Grip Tapes Distributors
- 11.3 Skateboard Grip Tapes Customer

## 12 WORLD FORECAST REVIEW FOR SKATEBOARD GRIP TAPES BY GEOGRAPHIC REGION

- 12.1 Global Skateboard Grip Tapes Market Size Forecast by Region
  - 12.1.1 Global Skateboard Grip Tapes Forecast by Region (2025-2030)
- 12.1.2 Global Skateboard Grip Tapes Annual Revenue Forecast by Region (2025-2030)
- 12.2 Americas Forecast by Country
- 12.3 APAC Forecast by Region



- 12.4 Europe Forecast by Country
- 12.5 Middle East & Africa Forecast by Country
- 12.6 Global Skateboard Grip Tapes Forecast by Type
- 12.7 Global Skateboard Grip Tapes Forecast by Application

#### 13 KEY PLAYERS ANALYSIS

- 13.1 Jessup Manufacturing Company
  - 13.1.1 Jessup Manufacturing Company Company Information
- 13.1.2 Jessup Manufacturing Company Skateboard Grip Tapes Product Portfolios and Specifications
- 13.1.3 Jessup Manufacturing Company Skateboard Grip Tapes Sales, Revenue, Price and Gross Margin (2019-2024)
  - 13.1.4 Jessup Manufacturing Company Main Business Overview
  - 13.1.5 Jessup Manufacturing Company Latest Developments
- 13.2 Odd Future
  - 13.2.1 Odd Future Company Information
  - 13.2.2 Odd Future Skateboard Grip Tapes Product Portfolios and Specifications
- 13.2.3 Odd Future Skateboard Grip Tapes Sales, Revenue, Price and Gross Margin (2019-2024)
  - 13.2.4 Odd Future Main Business Overview
  - 13.2.5 Odd Future Latest Developments
- 13.3 Loaded Boards Inc.
  - 13.3.1 Loaded Boards Inc. Company Information
- 13.3.2 Loaded Boards Inc. Skateboard Grip Tapes Product Portfolios and Specifications
- 13.3.3 Loaded Boards Inc. Skateboard Grip Tapes Sales, Revenue, Price and Gross Margin (2019-2024)
  - 13.3.4 Loaded Boards Inc. Main Business Overview
  - 13.3.5 Loaded Boards Inc. Latest Developments
- 13.4 Bon Grip Tape
- 13.4.1 Bon Grip Tape Company Information
- 13.4.2 Bon Grip Tape Skateboard Grip Tapes Product Portfolios and Specifications
- 13.4.3 Bon Grip Tape Skateboard Grip Tapes Sales, Revenue, Price and Gross Margin (2019-2024)
  - 13.4.4 Bon Grip Tape Main Business Overview
  - 13.4.5 Bon Grip Tape Latest Developments
- 13.5 SKATE ONE
- 13.5.1 SKATE ONE Company Information



- 13.5.2 SKATE ONE Skateboard Grip Tapes Product Portfolios and Specifications
- 13.5.3 SKATE ONE Skateboard Grip Tapes Sales, Revenue, Price and Gross Margin (2019-2024)
  - 13.5.4 SKATE ONE Main Business Overview
  - 13.5.5 SKATE ONE Latest Developments
- 13.6 RIPNDIP
  - 13.6.1 RIPNDIP Company Information
  - 13.6.2 RIPNDIP Skateboard Grip Tapes Product Portfolios and Specifications
- 13.6.3 RIPNDIP Skateboard Grip Tapes Sales, Revenue, Price and Gross Margin (2019-2024)
  - 13.6.4 RIPNDIP Main Business Overview
  - 13.6.5 RIPNDIP Latest Developments
- 13.7 Moonshine Mfg
- 13.7.1 Moonshine Mfg Company Information
- 13.7.2 Moonshine Mfg Skateboard Grip Tapes Product Portfolios and Specifications
- 13.7.3 Moonshine Mfg Skateboard Grip Tapes Sales, Revenue, Price and Gross Margin (2019-2024)
  - 13.7.4 Moonshine Mfg Main Business Overview
  - 13.7.5 Moonshine Mfg Latest Developments
- 13.8 Roarockit Skateboard Company Inc.
  - 13.8.1 Roarockit Skateboard Company Inc. Company Information
- 13.8.2 Roarockit Skateboard Company Inc. Skateboard Grip Tapes Product Portfolios and Specifications
- 13.8.3 Roarockit Skateboard Company Inc. Skateboard Grip Tapes Sales, Revenue, Price and Gross Margin (2019-2024)
  - 13.8.4 Roarockit Skateboard Company Inc. Main Business Overview
  - 13.8.5 Roarockit Skateboard Company Inc. Latest Developments
- 13.9 Heskins LLC
  - 13.9.1 Heskins LLC Company Information
  - 13.9.2 Heskins LLC Skateboard Grip Tapes Product Portfolios and Specifications
- 13.9.3 Heskins LLC Skateboard Grip Tapes Sales, Revenue, Price and Gross Margin (2019-2024)
  - 13.9.4 Heskins LLC Main Business Overview
  - 13.9.5 Heskins LLC Latest Developments

#### 14 RESEARCH FINDINGS AND CONCLUSION



#### **List Of Tables**

#### LIST OF TABLES

- Table 1. Skateboard Grip Tapes Annual Sales CAGR by Geographic Region (2019, 2023 & 2030) & (\$ millions)
- Table 2. Skateboard Grip Tapes Annual Sales CAGR by Country/Region (2019, 2023 & 2030) & (\$ millions)
- Table 3. Major Players of Standard Grip Tape
- Table 4. Major Players of Specialized Grip Tape
- Table 5. Major Players of Non-Abrasive Grip Tape
- Table 6. Global Skateboard Grip Tapes Sales by Type (2019-2024) & (K Units)
- Table 7. Global Skateboard Grip Tapes Sales Market Share by Type (2019-2024)
- Table 8. Global Skateboard Grip Tapes Revenue by Type (2019-2024) & (\$ million)
- Table 9. Global Skateboard Grip Tapes Revenue Market Share by Type (2019-2024)
- Table 10. Global Skateboard Grip Tapes Sale Price by Type (2019-2024) & (US\$/Unit)
- Table 11. Global Skateboard Grip Tapes Sales by Application (2019-2024) & (K Units)
- Table 12. Global Skateboard Grip Tapes Sales Market Share by Application (2019-2024)
- Table 13. Global Skateboard Grip Tapes Revenue by Application (2019-2024)
- Table 14. Global Skateboard Grip Tapes Revenue Market Share by Application (2019-2024)
- Table 15. Global Skateboard Grip Tapes Sale Price by Application (2019-2024) & (US\$/Unit)
- Table 16. Global Skateboard Grip Tapes Sales by Company (2019-2024) & (K Units)
- Table 17. Global Skateboard Grip Tapes Sales Market Share by Company (2019-2024)
- Table 18. Global Skateboard Grip Tapes Revenue by Company (2019-2024) (\$ Millions)
- Table 19. Global Skateboard Grip Tapes Revenue Market Share by Company (2019-2024)
- Table 20. Global Skateboard Grip Tapes Sale Price by Company (2019-2024) & (US\$/Unit)
- Table 21. Key Manufacturers Skateboard Grip Tapes Producing Area Distribution and Sales Area
- Table 22. Players Skateboard Grip Tapes Products Offered
- Table 23. Skateboard Grip Tapes Concentration Ratio (CR3, CR5 and CR10) & (2019-2024)
- Table 24. New Products and Potential Entrants
- Table 25. Mergers & Acquisitions, Expansion
- Table 26. Global Skateboard Grip Tapes Sales by Geographic Region (2019-2024) & (K



#### Units)

- Table 27. Global Skateboard Grip Tapes Sales Market Share Geographic Region (2019-2024)
- Table 28. Global Skateboard Grip Tapes Revenue by Geographic Region (2019-2024) & (\$ millions)
- Table 29. Global Skateboard Grip Tapes Revenue Market Share by Geographic Region (2019-2024)
- Table 30. Global Skateboard Grip Tapes Sales by Country/Region (2019-2024) & (K Units)
- Table 31. Global Skateboard Grip Tapes Sales Market Share by Country/Region (2019-2024)
- Table 32. Global Skateboard Grip Tapes Revenue by Country/Region (2019-2024) & (\$ millions)
- Table 33. Global Skateboard Grip Tapes Revenue Market Share by Country/Region (2019-2024)
- Table 34. Americas Skateboard Grip Tapes Sales by Country (2019-2024) & (K Units)
- Table 35. Americas Skateboard Grip Tapes Sales Market Share by Country (2019-2024)
- Table 36. Americas Skateboard Grip Tapes Revenue by Country (2019-2024) & (\$ Millions)
- Table 37. Americas Skateboard Grip Tapes Revenue Market Share by Country (2019-2024)
- Table 38. Americas Skateboard Grip Tapes Sales by Type (2019-2024) & (K Units)
- Table 39. Americas Skateboard Grip Tapes Sales by Application (2019-2024) & (K Units)
- Table 40. APAC Skateboard Grip Tapes Sales by Region (2019-2024) & (K Units)
- Table 41. APAC Skateboard Grip Tapes Sales Market Share by Region (2019-2024)
- Table 42. APAC Skateboard Grip Tapes Revenue by Region (2019-2024) & (\$ Millions)
- Table 43. APAC Skateboard Grip Tapes Revenue Market Share by Region (2019-2024)
- Table 44. APAC Skateboard Grip Tapes Sales by Type (2019-2024) & (K Units)
- Table 45. APAC Skateboard Grip Tapes Sales by Application (2019-2024) & (K Units)
- Table 46. Europe Skateboard Grip Tapes Sales by Country (2019-2024) & (K Units)
- Table 47. Europe Skateboard Grip Tapes Sales Market Share by Country (2019-2024)
- Table 48. Europe Skateboard Grip Tapes Revenue by Country (2019-2024) & (\$ Millions)
- Table 49. Europe Skateboard Grip Tapes Revenue Market Share by Country (2019-2024)
- Table 50. Europe Skateboard Grip Tapes Sales by Type (2019-2024) & (K Units)
- Table 51. Europe Skateboard Grip Tapes Sales by Application (2019-2024) & (K Units)



- Table 52. Middle East & Africa Skateboard Grip Tapes Sales by Country (2019-2024) & (K Units)
- Table 53. Middle East & Africa Skateboard Grip Tapes Sales Market Share by Country (2019-2024)
- Table 54. Middle East & Africa Skateboard Grip Tapes Revenue by Country (2019-2024) & (\$ Millions)
- Table 55. Middle East & Africa Skateboard Grip Tapes Revenue Market Share by Country (2019-2024)
- Table 56. Middle East & Africa Skateboard Grip Tapes Sales by Type (2019-2024) & (K Units)
- Table 57. Middle East & Africa Skateboard Grip Tapes Sales by Application (2019-2024) & (K Units)
- Table 58. Key Market Drivers & Growth Opportunities of Skateboard Grip Tapes
- Table 59. Key Market Challenges & Risks of Skateboard Grip Tapes
- Table 60. Key Industry Trends of Skateboard Grip Tapes
- Table 61. Skateboard Grip Tapes Raw Material
- Table 62. Key Suppliers of Raw Materials
- Table 63. Skateboard Grip Tapes Distributors List
- Table 64. Skateboard Grip Tapes Customer List
- Table 65. Global Skateboard Grip Tapes Sales Forecast by Region (2025-2030) & (K Units)
- Table 66. Global Skateboard Grip Tapes Revenue Forecast by Region (2025-2030) & (\$ millions)
- Table 67. Americas Skateboard Grip Tapes Sales Forecast by Country (2025-2030) & (K Units)
- Table 68. Americas Skateboard Grip Tapes Revenue Forecast by Country (2025-2030) & (\$ millions)
- Table 69. APAC Skateboard Grip Tapes Sales Forecast by Region (2025-2030) & (K Units)
- Table 70. APAC Skateboard Grip Tapes Revenue Forecast by Region (2025-2030) & (\$ millions)
- Table 71. Europe Skateboard Grip Tapes Sales Forecast by Country (2025-2030) & (K Units)
- Table 72. Europe Skateboard Grip Tapes Revenue Forecast by Country (2025-2030) & (\$ millions)
- Table 73. Middle East & Africa Skateboard Grip Tapes Sales Forecast by Country (2025-2030) & (K Units)
- Table 74. Middle East & Africa Skateboard Grip Tapes Revenue Forecast by Country (2025-2030) & (\$ millions)



Table 75. Global Skateboard Grip Tapes Sales Forecast by Type (2025-2030) & (K Units)

Table 76. Global Skateboard Grip Tapes Revenue Forecast by Type (2025-2030) & (\$ Millions)

Table 77. Global Skateboard Grip Tapes Sales Forecast by Application (2025-2030) & (K Units)

Table 78. Global Skateboard Grip Tapes Revenue Forecast by Application (2025-2030) & (\$ Millions)

Table 79. Jessup Manufacturing Company Basic Information, Skateboard Grip Tapes Manufacturing Base, Sales Area and Its Competitors

Table 80. Jessup Manufacturing Company Skateboard Grip Tapes Product Portfolios and Specifications

Table 81. Jessup Manufacturing Company Skateboard Grip Tapes Sales (K Units),

Revenue (\$ Million), Price (US\$/Unit) and Gross Margin (2019-2024)

Table 82. Jessup Manufacturing Company Main Business

Table 83. Jessup Manufacturing Company Latest Developments

Table 84. Odd Future Basic Information, Skateboard Grip Tapes Manufacturing Base, Sales Area and Its Competitors

Table 85. Odd Future Skateboard Grip Tapes Product Portfolios and Specifications

Table 86. Odd Future Skateboard Grip Tapes Sales (K Units), Revenue (\$ Million),

Price (US\$/Unit) and Gross Margin (2019-2024)

Table 87. Odd Future Main Business

Table 88. Odd Future Latest Developments

Table 89. Loaded Boards Inc. Basic Information, Skateboard Grip Tapes Manufacturing Base, Sales Area and Its Competitors

Table 90. Loaded Boards Inc. Skateboard Grip Tapes Product Portfolios and Specifications

Table 91. Loaded Boards Inc. Skateboard Grip Tapes Sales (K Units), Revenue (\$ Million), Price (US\$/Unit) and Gross Margin (2019-2024)

Table 92. Loaded Boards Inc. Main Business

Table 93. Loaded Boards Inc. Latest Developments

Table 94. Bon Grip Tape Basic Information, Skateboard Grip Tapes Manufacturing Base, Sales Area and Its Competitors

Table 95. Bon Grip Tape Skateboard Grip Tapes Product Portfolios and Specifications

Table 96. Bon Grip Tape Skateboard Grip Tapes Sales (K Units), Revenue (\$ Million),

Price (US\$/Unit) and Gross Margin (2019-2024)

Table 97. Bon Grip Tape Main Business

Table 98. Bon Grip Tape Latest Developments

Table 99. SKATE ONE Basic Information, Skateboard Grip Tapes Manufacturing Base,



Sales Area and Its Competitors

Table 100. SKATE ONE Skateboard Grip Tapes Product Portfolios and Specifications

Table 101. SKATE ONE Skateboard Grip Tapes Sales (K Units), Revenue (\$ Million),

Price (US\$/Unit) and Gross Margin (2019-2024)

Table 102. SKATE ONE Main Business

Table 103. SKATE ONE Latest Developments

Table 104. RIPNDIP Basic Information, Skateboard Grip Tapes Manufacturing Base,

Sales Area and Its Competitors

Table 105. RIPNDIP Skateboard Grip Tapes Product Portfolios and Specifications

Table 106. RIPNDIP Skateboard Grip Tapes Sales (K Units), Revenue (\$ Million), Price

(US\$/Unit) and Gross Margin (2019-2024)

Table 107. RIPNDIP Main Business

Table 108. RIPNDIP Latest Developments

Table 109. Moonshine Mfg Basic Information, Skateboard Grip Tapes Manufacturing

Base, Sales Area and Its Competitors

Table 110. Moonshine Mfg Skateboard Grip Tapes Product Portfolios and

Specifications

Table 111. Moonshine Mfg Skateboard Grip Tapes Sales (K Units), Revenue (\$ Million),

Price (US\$/Unit) and Gross Margin (2019-2024)

Table 112. Moonshine Mfg Main Business

Table 113. Moonshine Mfg Latest Developments

Table 114. Roarockit Skateboard Company Inc. Basic Information, Skateboard Grip

Tapes Manufacturing Base, Sales Area and Its Competitors

Table 115. Roarockit Skateboard Company Inc. Skateboard Grip Tapes Product

Portfolios and Specifications

Table 116. Roarockit Skateboard Company Inc. Skateboard Grip Tapes Sales (K Units),

Revenue (\$ Million), Price (US\$/Unit) and Gross Margin (2019-2024)

Table 117. Roarockit Skateboard Company Inc. Main Business

Table 118. Roarockit Skateboard Company Inc. Latest Developments

Table 119. Heskins LLC Basic Information, Skateboard Grip Tapes Manufacturing

Base, Sales Area and Its Competitors

Table 120. Heskins LLC Skateboard Grip Tapes Product Portfolios and Specifications

Table 121. Heskins LLC Skateboard Grip Tapes Sales (K Units), Revenue (\$ Million),

Price (US\$/Unit) and Gross Margin (2019-2024)

Table 122. Heskins LLC Main Business

Table 123. Heskins LLC Latest Developments



### **List Of Figures**

#### LIST OF FIGURES

- Figure 1. Picture of Skateboard Grip Tapes
- Figure 2. Skateboard Grip Tapes Report Years Considered
- Figure 3. Research Objectives
- Figure 4. Research Methodology
- Figure 5. Research Process and Data Source
- Figure 6. Global Skateboard Grip Tapes Sales Growth Rate 2019-2030 (K Units)
- Figure 7. Global Skateboard Grip Tapes Revenue Growth Rate 2019-2030 (\$ Millions)
- Figure 8. Skateboard Grip Tapes Sales by Region (2019, 2023 & 2030) & (\$ Millions)
- Figure 9. Product Picture of Standard Grip Tape
- Figure 10. Product Picture of Specialized Grip Tape
- Figure 11. Product Picture of Non-Abrasive Grip Tape
- Figure 12. Global Skateboard Grip Tapes Sales Market Share by Type in 2023
- Figure 13. Global Skateboard Grip Tapes Revenue Market Share by Type (2019-2024)
- Figure 14. Skateboard Grip Tapes Consumed in Competition Grip Tape
- Figure 15. Global Skateboard Grip Tapes Market: Competition Grip Tape (2019-2024) & (K Units)
- Figure 16. Skateboard Grip Tapes Consumed in General Grip Tape
- Figure 17. Global Skateboard Grip Tapes Market: General Grip Tape (2019-2024) & (K Units)
- Figure 18. Global Skateboard Grip Tapes Sales Market Share by Application (2023)
- Figure 19. Global Skateboard Grip Tapes Revenue Market Share by Application in 2023
- Figure 20. Skateboard Grip Tapes Sales Market by Company in 2023 (K Units)
- Figure 21. Global Skateboard Grip Tapes Sales Market Share by Company in 2023
- Figure 22. Skateboard Grip Tapes Revenue Market by Company in 2023 (\$ Million)
- Figure 23. Global Skateboard Grip Tapes Revenue Market Share by Company in 2023
- Figure 24. Global Skateboard Grip Tapes Sales Market Share by Geographic Region (2019-2024)
- Figure 25. Global Skateboard Grip Tapes Revenue Market Share by Geographic Region in 2023
- Figure 26. Americas Skateboard Grip Tapes Sales 2019-2024 (K Units)
- Figure 27. Americas Skateboard Grip Tapes Revenue 2019-2024 (\$ Millions)
- Figure 28. APAC Skateboard Grip Tapes Sales 2019-2024 (K Units)
- Figure 29. APAC Skateboard Grip Tapes Revenue 2019-2024 (\$ Millions)
- Figure 30. Europe Skateboard Grip Tapes Sales 2019-2024 (K Units)
- Figure 31. Europe Skateboard Grip Tapes Revenue 2019-2024 (\$ Millions)



- Figure 32. Middle East & Africa Skateboard Grip Tapes Sales 2019-2024 (K Units)
- Figure 33. Middle East & Africa Skateboard Grip Tapes Revenue 2019-2024 (\$ Millions)
- Figure 34. Americas Skateboard Grip Tapes Sales Market Share by Country in 2023
- Figure 35. Americas Skateboard Grip Tapes Revenue Market Share by Country in 2023
- Figure 36. Americas Skateboard Grip Tapes Sales Market Share by Type (2019-2024)
- Figure 37. Americas Skateboard Grip Tapes Sales Market Share by Application (2019-2024)
- Figure 38. United States Skateboard Grip Tapes Revenue Growth 2019-2024 (\$ Millions)
- Figure 39. Canada Skateboard Grip Tapes Revenue Growth 2019-2024 (\$ Millions)
- Figure 40. Mexico Skateboard Grip Tapes Revenue Growth 2019-2024 (\$ Millions)
- Figure 41. Brazil Skateboard Grip Tapes Revenue Growth 2019-2024 (\$ Millions)
- Figure 42. APAC Skateboard Grip Tapes Sales Market Share by Region in 2023
- Figure 43. APAC Skateboard Grip Tapes Revenue Market Share by Regions in 2023
- Figure 44. APAC Skateboard Grip Tapes Sales Market Share by Type (2019-2024)
- Figure 45. APAC Skateboard Grip Tapes Sales Market Share by Application (2019-2024)
- Figure 46. China Skateboard Grip Tapes Revenue Growth 2019-2024 (\$ Millions)
- Figure 47. Japan Skateboard Grip Tapes Revenue Growth 2019-2024 (\$ Millions)
- Figure 48. South Korea Skateboard Grip Tapes Revenue Growth 2019-2024 (\$ Millions)
- Figure 49. Southeast Asia Skateboard Grip Tapes Revenue Growth 2019-2024 (\$ Millions)
- Figure 50. India Skateboard Grip Tapes Revenue Growth 2019-2024 (\$ Millions)
- Figure 51. Australia Skateboard Grip Tapes Revenue Growth 2019-2024 (\$ Millions)
- Figure 52. China Taiwan Skateboard Grip Tapes Revenue Growth 2019-2024 (\$ Millions)
- Figure 53. Europe Skateboard Grip Tapes Sales Market Share by Country in 2023
- Figure 54. Europe Skateboard Grip Tapes Revenue Market Share by Country in 2023
- Figure 55. Europe Skateboard Grip Tapes Sales Market Share by Type (2019-2024)
- Figure 56. Europe Skateboard Grip Tapes Sales Market Share by Application (2019-2024)
- Figure 57. Germany Skateboard Grip Tapes Revenue Growth 2019-2024 (\$ Millions)
- Figure 58. France Skateboard Grip Tapes Revenue Growth 2019-2024 (\$ Millions)
- Figure 59. UK Skateboard Grip Tapes Revenue Growth 2019-2024 (\$ Millions)
- Figure 60. Italy Skateboard Grip Tapes Revenue Growth 2019-2024 (\$ Millions)
- Figure 61. Russia Skateboard Grip Tapes Revenue Growth 2019-2024 (\$ Millions)
- Figure 62. Middle East & Africa Skateboard Grip Tapes Sales Market Share by Country in 2023
- Figure 63. Middle East & Africa Skateboard Grip Tapes Revenue Market Share by



Country in 2023

Figure 64. Middle East & Africa Skateboard Grip Tapes Sales Market Share by Type (2019-2024)

Figure 65. Middle East & Africa Skateboard Grip Tapes Sales Market Share by Application (2019-2024)

Figure 66. Egypt Skateboard Grip Tapes Revenue Growth 2019-2024 (\$ Millions)

Figure 67. South Africa Skateboard Grip Tapes Revenue Growth 2019-2024 (\$ Millions)

Figure 68. Israel Skateboard Grip Tapes Revenue Growth 2019-2024 (\$ Millions)

Figure 69. Turkey Skateboard Grip Tapes Revenue Growth 2019-2024 (\$ Millions)

Figure 70. GCC Country Skateboard Grip Tapes Revenue Growth 2019-2024 (\$ Millions)

Figure 71. Manufacturing Cost Structure Analysis of Skateboard Grip Tapes in 2023

Figure 72. Manufacturing Process Analysis of Skateboard Grip Tapes

Figure 73. Industry Chain Structure of Skateboard Grip Tapes

Figure 74. Channels of Distribution

Figure 75. Global Skateboard Grip Tapes Sales Market Forecast by Region (2025-2030)

Figure 76. Global Skateboard Grip Tapes Revenue Market Share Forecast by Region (2025-2030)

Figure 77. Global Skateboard Grip Tapes Sales Market Share Forecast by Type (2025-2030)

Figure 78. Global Skateboard Grip Tapes Revenue Market Share Forecast by Type (2025-2030)

Figure 79. Global Skateboard Grip Tapes Sales Market Share Forecast by Application (2025-2030)

Figure 80. Global Skateboard Grip Tapes Revenue Market Share Forecast by Application (2025-2030)



#### I would like to order

Product name: Global Skateboard Grip Tapes Market Growth 2024-2030 Product link: <a href="https://marketpublishers.com/r/G836B2AFD039EN.html">https://marketpublishers.com/r/G836B2AFD039EN.html</a>

Price: US\$ 3,660.00 (Single User License / Electronic Delivery)

If you want to order Corporate License or Hard Copy, please, contact our Customer

Service:

info@marketpublishers.com

### **Payment**

To pay by Credit Card (Visa, MasterCard, American Express, PayPal), please, click button on product page <a href="https://marketpublishers.com/r/G836B2AFD039EN.html">https://marketpublishers.com/r/G836B2AFD039EN.html</a>

To pay by Wire Transfer, please, fill in your contact details in the form below:

First name:	
Last name:	
Email:	
Company:	
Address:	
City:	
Zip code:	
Country:	
Tel:	
Fax:	
Your message:	
	**All fields are required
	Custumer signature

Please, note that by ordering from marketpublishers.com you are agreeing to our Terms & Conditions at <a href="https://marketpublishers.com/docs/terms.html">https://marketpublishers.com/docs/terms.html</a>

To place an order via fax simply print this form, fill in the information below and fax the completed form to +44 20 7900 3970