

Global SiPM Based PET Detector Market Growth 2023-2029

https://marketpublishers.com/r/GCE52D97118CEN.html

Date: November 2023

Pages: 103

Price: US\$ 3,660.00 (Single User License)

ID: GCE52D97118CEN

Abstracts

The report requires updating with new data and is sent in 48 hours after order is placed.

According to our LPI (LP Information) latest study, the global SiPM Based PET Detector market size was valued at US\$ million in 2022. With growing demand in downstream market, the SiPM Based PET Detector is forecast to a readjusted size of US\$ million by 2029 with a CAGR of % during review period.

The research report highlights the growth potential of the global SiPM Based PET Detector market. SiPM Based PET Detector are expected to show stable growth in the future market. However, product differentiation, reducing costs, and supply chain optimization remain crucial for the widespread adoption of SiPM Based PET Detector. Market players need to invest in research and development, forge strategic partnerships, and align their offerings with evolving consumer preferences to capitalize on the immense opportunities presented by the SiPM Based PET Detector market.

Key Features:

The report on SiPM Based PET Detector market reflects various aspects and provide valuable insights into the industry.

Market Size and Growth: The research report provide an overview of the current size and growth of the SiPM Based PET Detector market. It may include historical data, market segmentation by Type (e.g., LYSO, LSO), and regional breakdowns.

Market Drivers and Challenges: The report can identify and analyse the factors driving the growth of the SiPM Based PET Detector market, such as government regulations,



environmental concerns, technological advancements, and changing consumer preferences. It can also highlight the challenges faced by the industry, including infrastructure limitations, range anxiety, and high upfront costs.

Competitive Landscape: The research report provides analysis of the competitive landscape within the SiPM Based PET Detector market. It includes profiles of key players, their market share, strategies, and product offerings. The report can also highlight emerging players and their potential impact on the market.

Technological Developments: The research report can delve into the latest technological developments in the SiPM Based PET Detector industry. This include advancements in SiPM Based PET Detector technology, SiPM Based PET Detector new entrants, SiPM Based PET Detector new investment, and other innovations that are shaping the future of SiPM Based PET Detector.

Downstream Procumbent Preference: The report can shed light on customer procumbent behaviour and adoption trends in the SiPM Based PET Detector market. It includes factors influencing customer 'purchasing decisions, preferences for SiPM Based PET Detector product.

Government Policies and Incentives: The research report analyse the impact of government policies and incentives on the SiPM Based PET Detector market. This may include an assessment of regulatory frameworks, subsidies, tax incentives, and other measures aimed at promoting SiPM Based PET Detector market. The report also evaluates the effectiveness of these policies in driving market growth.

Environmental Impact and Sustainability: The research report assess the environmental impact and sustainability aspects of the SiPM Based PET Detector market.

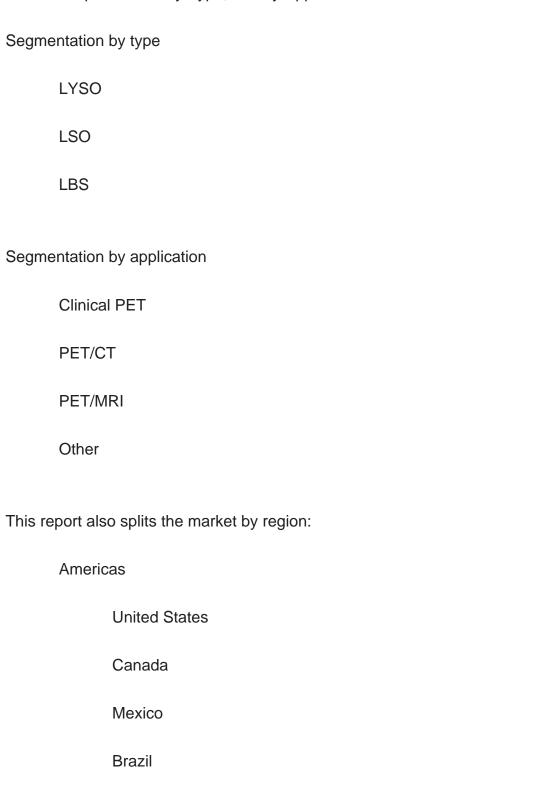
Market Forecasts and Future Outlook: Based on the analysis conducted, the research report provide market forecasts and outlook for the SiPM Based PET Detector industry. This includes projections of market size, growth rates, regional trends, and predictions on technological advancements and policy developments.

Recommendations and Opportunities: The report conclude with recommendations for industry stakeholders, policymakers, and investors. It highlights potential opportunities for market players to capitalize on emerging trends, overcome challenges, and contribute to the growth and development of the SiPM Based PET Detector market.



Market Segmentation:

SiPM Based PET Detector market is split by Type and by Application. For the period 2018-2029, the growth among segments provides accurate calculations and forecasts for consumption value by Type, and by Application in terms of volume and value.



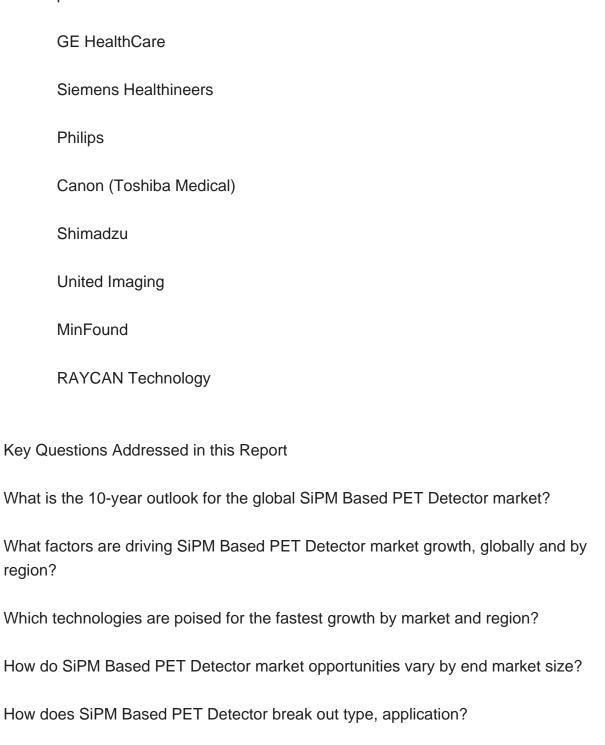


	China	
	Japan	
	Korea	
	Southeast Asia	
	India	
	Australia	
Europe		
	Germany	
	France	
	UK	
	Italy	
	Russia	
Middle East & Africa		
	Egypt	
	South Africa	
	Israel	
	Turkey	
	GCC Countries	

The below companies that are profiled have been selected based on inputs gathered



from primary experts and analyzing the company's coverage, product portfolio, its market penetration.





Contents

The report requires updating with new data and is sent in 48 hours after order is placed.

According to our LPI (LP Information) latest study, the global SiPM Based PET Detector market size was valued at US\$ million in 2022. With growing demand in downstream market, the SiPM Based PET Detector is forecast to a readjusted size of US\$ million by 2029 with a CAGR of % during review period.

The research report highlights the growth potential of the global SiPM Based PET Detector market. SiPM Based PET Detector are expected to show stable growth in the future market. However, product differentiation, reducing costs, and supply chain optimization remain crucial for the widespread adoption of SiPM Based PET Detector. Market players need to invest in research and development, forge strategic partnerships, and align their offerings with evolving consumer preferences to capitalize on the immense opportunities presented by the SiPM Based PET Detector market.

Key Features:

The report on SiPM Based PET Detector market reflects various aspects and provide valuable insights into the industry.

Market Size and Growth: The research report provide an overview of the current size and growth of the SiPM Based PET Detector market. It may include historical data, market segmentation by Type (e.g., LYSO, LSO), and regional breakdowns.

Market Drivers and Challenges: The report can identify and analyse the factors driving the growth of the SiPM Based PET Detector market, such as government regulations, environmental concerns, technological advancements, and changing consumer preferences. It can also highlight the challenges faced by the industry, including infrastructure limitations, range anxiety, and high upfront costs.

Competitive Landscape: The research report provides analysis of the competitive landscape within the SiPM Based PET Detector market. It includes profiles of key players, their market share, strategies, and product offerings. The report can also highlight emerging players and their potential impact on the market.

Technological Developments: The research report can delve into the latest



technological developments in the SiPM Based PET Detector industry. This include advancements in SiPM Based PET Detector technology, SiPM Based PET Detector new entrants, SiPM Based PET Detector new investment, and other innovations that are shaping the future of SiPM Based PET Detector.

Downstream Procumbent Preference: The report can shed light on customer procumbent behaviour and adoption trends in the SiPM Based PET Detector market. It includes factors influencing customer 'purchasing decisions, preferences for SiPM Based PET Detector product.

Government Policies and Incentives: The research report analyse the impact of government policies and incentives on the SiPM Based PET Detector market. This may include an assessment of regulatory frameworks, subsidies, tax incentives, and other measures aimed at promoting SiPM Based PET Detector market. The report also evaluates the effectiveness of these policies in driving market growth.

Environmental Impact and Sustainability: The research report assess the environmental impact and sustainability aspects of the SiPM Based PET Detector market.

Market Forecasts and Future Outlook: Based on the analysis conducted, the research report provide market forecasts and outlook for the SiPM Based PET Detector industry. This includes projections of market size, growth rates, regional trends, and predictions on technological advancements and policy developments.

Recommendations and Opportunities: The report conclude with recommendations for industry stakeholders, policymakers, and investors. It highlights potential opportunities for market players to capitalize on emerging trends, overcome challenges, and contribute to the growth and development of the SiPM Based PET Detector market.

Market Segmentation:

SiPM Based PET Detector market is split by Type and by Application. For the period 2018-2029, the growth among segments provides accurate calculations and forecasts for consumption value by Type, and by Application in terms of volume and value.

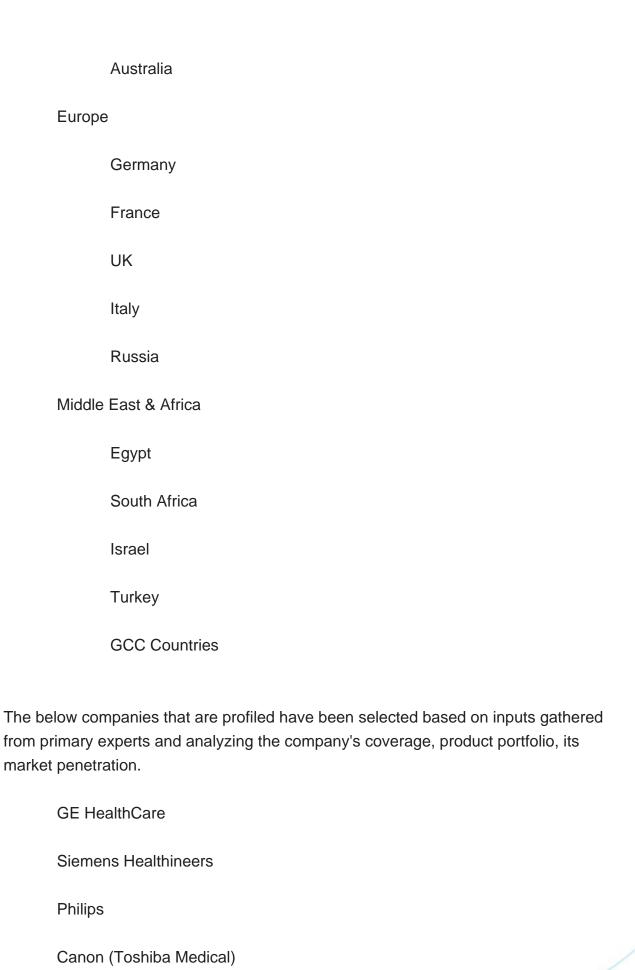
Segmentation by type

LYSO



LSO			
LBS			
Segmentation by application			
Clinica	I PET		
PET/C	Т		
PET/M	RI		
Other			
This report als	o splits the market by region:		
Americ	cas		
	United States		
	Canada		
	Mexico		
	Brazil		
APAC			
	China		
	Japan		
	Korea		
	Southeast Asia		
	India		







Shimadzu	
United Imaging	
MinFound	
RAYCAN Technology	
Key Questions Addressed in this Report	
What is the 10-year outlook for the global SiPM Based PET Detector market?	1
What factors are driving SiPM Based PET Detector market growth, globally and by region?	

How do SiPM Based PET Detector market opportunities vary by end market size?

How does SiPM Based PET Detector break out type, application?



List Of Tables

LIST OF TABLES

- Table 1. SiPM Based PET Detector Annual Sales CAGR by Geographic Region (2018, 2022 & 2029) & (\$ millions)
- Table 2. SiPM Based PET Detector Annual Sales CAGR by Country/Region (2018, 2022 & 2029) & (\$ millions)
- Table 3. Major Players of LYSO
- Table 4. Major Players of LSO
- Table 5. Major Players of LBS
- Table 6. Global SiPM Based PET Detector Sales by Type (2018-2023) & (Unit)
- Table 7. Global SiPM Based PET Detector Sales Market Share by Type (2018-2023)
- Table 8. Global SiPM Based PET Detector Revenue by Type (2018-2023) & (\$ million)
- Table 9. Global SiPM Based PET Detector Revenue Market Share by Type (2018-2023)
- Table 10. Global SiPM Based PET Detector Sale Price by Type (2018-2023) & (K US\$/Unit)
- Table 11. Global SiPM Based PET Detector Sales by Application (2018-2023) & (Unit)
- Table 12. Global SiPM Based PET Detector Sales Market Share by Application (2018-2023)
- Table 13. Global SiPM Based PET Detector Revenue by Application (2018-2023)
- Table 14. Global SiPM Based PET Detector Revenue Market Share by Application (2018-2023)
- Table 15. Global SiPM Based PET Detector Sale Price by Application (2018-2023) & (K US\$/Unit)
- Table 16. Global SiPM Based PET Detector Sales by Company (2018-2023) & (Unit)
- Table 17. Global SiPM Based PET Detector Sales Market Share by Company (2018-2023)
- Table 18. Global SiPM Based PET Detector Revenue by Company (2018-2023) (\$ Millions)
- Table 19. Global SiPM Based PET Detector Revenue Market Share by Company (2018-2023)
- Table 20. Global SiPM Based PET Detector Sale Price by Company (2018-2023) & (K US\$/Unit)
- Table 21. Key Manufacturers SiPM Based PET Detector Producing Area Distribution and Sales Area
- Table 22. Players SiPM Based PET Detector Products Offered
- Table 23. SiPM Based PET Detector Concentration Ratio (CR3, CR5 and CR10) & (2018-2023)



- Table 24. New Products and Potential Entrants
- Table 25. Mergers & Acquisitions, Expansion
- Table 26. Global SiPM Based PET Detector Sales by Geographic Region (2018-2023) & (Unit)
- Table 27. Global SiPM Based PET Detector Sales Market Share Geographic Region (2018-2023)
- Table 28. Global SiPM Based PET Detector Revenue by Geographic Region (2018-2023) & (\$ millions)
- Table 29. Global SiPM Based PET Detector Revenue Market Share by Geographic Region (2018-2023)
- Table 30. Global SiPM Based PET Detector Sales by Country/Region (2018-2023) & (Unit)
- Table 31. Global SiPM Based PET Detector Sales Market Share by Country/Region (2018-2023)
- Table 32. Global SiPM Based PET Detector Revenue by Country/Region (2018-2023) & (\$ millions)
- Table 33. Global SiPM Based PET Detector Revenue Market Share by Country/Region (2018-2023)
- Table 34. Americas SiPM Based PET Detector Sales by Country (2018-2023) & (Unit)
- Table 35. Americas SiPM Based PET Detector Sales Market Share by Country (2018-2023)
- Table 36. Americas SiPM Based PET Detector Revenue by Country (2018-2023) & (\$ Millions)
- Table 37. Americas SiPM Based PET Detector Revenue Market Share by Country (2018-2023)
- Table 38. Americas SiPM Based PET Detector Sales by Type (2018-2023) & (Unit)
- Table 39. Americas SiPM Based PET Detector Sales by Application (2018-2023) & (Unit)
- Table 40. APAC SiPM Based PET Detector Sales by Region (2018-2023) & (Unit)
- Table 41. APAC SiPM Based PET Detector Sales Market Share by Region (2018-2023)
- Table 42. APAC SiPM Based PET Detector Revenue by Region (2018-2023) & (\$ Millions)
- Table 43. APAC SiPM Based PET Detector Revenue Market Share by Region (2018-2023)
- Table 44. APAC SiPM Based PET Detector Sales by Type (2018-2023) & (Unit)
- Table 45. APAC SiPM Based PET Detector Sales by Application (2018-2023) & (Unit)
- Table 46. Europe SiPM Based PET Detector Sales by Country (2018-2023) & (Unit)
- Table 47. Europe SiPM Based PET Detector Sales Market Share by Country (2018-2023)



- Table 48. Europe SiPM Based PET Detector Revenue by Country (2018-2023) & (\$ Millions)
- Table 49. Europe SiPM Based PET Detector Revenue Market Share by Country (2018-2023)
- Table 50. Europe SiPM Based PET Detector Sales by Type (2018-2023) & (Unit)
- Table 51. Europe SiPM Based PET Detector Sales by Application (2018-2023) & (Unit)
- Table 52. Middle East & Africa SiPM Based PET Detector Sales by Country (2018-2023) & (Unit)
- Table 53. Middle East & Africa SiPM Based PET Detector Sales Market Share by Country (2018-2023)
- Table 54. Middle East & Africa SiPM Based PET Detector Revenue by Country (2018-2023) & (\$ Millions)
- Table 55. Middle East & Africa SiPM Based PET Detector Revenue Market Share by Country (2018-2023)
- Table 56. Middle East & Africa SiPM Based PET Detector Sales by Type (2018-2023) & (Unit)
- Table 57. Middle East & Africa SiPM Based PET Detector Sales by Application (2018-2023) & (Unit)
- Table 58. Key Market Drivers & Growth Opportunities of SiPM Based PET Detector
- Table 59. Key Market Challenges & Risks of SiPM Based PET Detector
- Table 60. Key Industry Trends of SiPM Based PET Detector
- Table 61. SiPM Based PET Detector Raw Material
- Table 62. Key Suppliers of Raw Materials
- Table 63. SiPM Based PET Detector Distributors List
- Table 64. SiPM Based PET Detector Customer List
- Table 65. Global SiPM Based PET Detector Sales Forecast by Region (2024-2029) & (Unit)
- Table 66. Global SiPM Based PET Detector Revenue Forecast by Region (2024-2029) & (\$ millions)
- Table 67. Americas SiPM Based PET Detector Sales Forecast by Country (2024-2029) & (Unit)
- Table 68. Americas SiPM Based PET Detector Revenue Forecast by Country (2024-2029) & (\$ millions)
- Table 69. APAC SiPM Based PET Detector Sales Forecast by Region (2024-2029) & (Unit)
- Table 70. APAC SiPM Based PET Detector Revenue Forecast by Region (2024-2029) & (\$ millions)
- Table 71. Europe SiPM Based PET Detector Sales Forecast by Country (2024-2029) & (Unit)



Table 72. Europe SiPM Based PET Detector Revenue Forecast by Country (2024-2029) & (\$ millions)

Table 73. Middle East & Africa SiPM Based PET Detector Sales Forecast by Country (2024-2029) & (Unit)

Table 74. Middle East & Africa SiPM Based PET Detector Revenue Forecast by Country (2024-2029) & (\$ millions)

Table 75. Global SiPM Based PET Detector Sales Forecast by Type (2024-2029) & (Unit)

Table 76. Global SiPM Based PET Detector Revenue Forecast by Type (2024-2029) & (\$ Millions)

Table 77. Global SiPM Based PET Detector Sales Forecast by Application (2024-2029) & (Unit)

Table 78. Global SiPM Based PET Detector Revenue Forecast by Application (2024-2029) & (\$ Millions)

Table 79. GE HealthCare Basic Information, SiPM Based PET Detector Manufacturing Base, Sales Area and Its Competitors

Table 80. GE HealthCare SiPM Based PET Detector Product Portfolios and Specifications

Table 81. GE HealthCare SiPM Based PET Detector Sales (Unit), Revenue (\$ Million), Price (K US\$/Unit) and Gross Margin (2018-2023)

Table 82. GE HealthCare Main Business

Table 83. GE HealthCare Latest Developments

Table 84. Siemens Healthineers Basic Information, SiPM Based PET Detector Manufacturing Base, Sales Area and Its Competitors

Table 85. Siemens Healthineers SiPM Based PET Detector Product Portfolios and Specifications

Table 86. Siemens Healthineers SiPM Based PET Detector Sales (Unit), Revenue (\$ Million), Price (K US\$/Unit) and Gross Margin (2018-2023)

Table 87. Siemens Healthineers Main Business

Table 88. Siemens Healthineers Latest Developments

Table 89. Philips Basic Information, SiPM Based PET Detector Manufacturing Base, Sales Area and Its Competitors

Table 90. Philips SiPM Based PET Detector Product Portfolios and Specifications

Table 91. Philips SiPM Based PET Detector Sales (Unit), Revenue (\$ Million), Price (K US\$/Unit) and Gross Margin (2018-2023)

Table 92. Philips Main Business

Table 93. Philips Latest Developments

Table 94. Canon (Toshiba Medical) Basic Information, SiPM Based PET Detector Manufacturing Base, Sales Area and Its Competitors



Table 95. Canon (Toshiba Medical) SiPM Based PET Detector Product Portfolios and Specifications

Table 96. Canon (Toshiba Medical) SiPM Based PET Detector Sales (Unit), Revenue (\$ Million), Price (K US\$/Unit) and Gross Margin (2018-2023)

Table 97. Canon (Toshiba Medical) Main Business

Table 98. Canon (Toshiba Medical) Latest Developments

Table 99. Shimadzu Basic Information, SiPM Based PET Detector Manufacturing Base,

Sales Area and Its Competitors

Table 100. Shimadzu SiPM Based PET Detector Product Portfolios and Specifications

Table 101. Shimadzu SiPM Based PET Detector Sales (Unit), Revenue (\$ Million),

Price (K US\$/Unit) and Gross Margin (2018-2023)

Table 102. Shimadzu Main Business

Table 103. Shimadzu Latest Developments

Table 104. United Imaging Basic Information, SiPM Based PET Detector Manufacturing

Base, Sales Area and Its Competitors

Table 105. United Imaging SiPM Based PET Detector Product Portfolios and Specifications

Table 106. United Imaging SiPM Based PET Detector Sales (Unit), Revenue (\$ Million),

Price (K US\$/Unit) and Gross Margin (2018-2023)

Table 107. United Imaging Main Business

Table 108. United Imaging Latest Developments

Table 109. MinFound Basic Information, SiPM Based PET Detector Manufacturing

Base, Sales Area and Its Competitors

Table 110. MinFound SiPM Based PET Detector Product Portfolios and Specifications

Table 111. MinFound SiPM Based PET Detector Sales (Unit), Revenue (\$ Million),

Price (K US\$/Unit) and Gross Margin (2018-2023)

Table 112. MinFound Main Business

Table 113. MinFound Latest Developments

Table 114. RAYCAN Technology Basic Information, SiPM Based PET Detector

Manufacturing Base, Sales Area and Its Competitors

Table 115. RAYCAN Technology SiPM Based PET Detector Product Portfolios and Specifications

Table 116. RAYCAN Technology SiPM Based PET Detector Sales (Unit), Revenue (\$ Million), Price (K US\$/Unit) and Gross Margin (2018-2023)

Table 117. RAYCAN Technology Main Business

Table 118. RAYCAN Technology Latest Developments



List Of Figures

LIST OF FIGURES

- Figure 1. Picture of SiPM Based PET Detector
- Figure 2. SiPM Based PET Detector Report Years Considered
- Figure 3. Research Objectives
- Figure 4. Research Methodology
- Figure 5. Research Process and Data Source
- Figure 6. Global SiPM Based PET Detector Sales Growth Rate 2018-2029 (Unit)
- Figure 7. Global SiPM Based PET Detector Revenue Growth Rate 2018-2029 (\$ Millions)
- Figure 8. SiPM Based PET Detector Sales by Region (2018, 2022 & 2029) & (\$ Millions)
- Figure 9. Product Picture of LYSO
- Figure 10. Product Picture of LSO
- Figure 11. Product Picture of LBS
- Figure 12. Global SiPM Based PET Detector Sales Market Share by Type in 2022
- Figure 13. Global SiPM Based PET Detector Revenue Market Share by Type (2018-2023)
- Figure 14. SiPM Based PET Detector Consumed in Clinical PET
- Figure 15. Global SiPM Based PET Detector Market: Clinical PET (2018-2023) & (Unit)
- Figure 16. SiPM Based PET Detector Consumed in PET/CT
- Figure 17. Global SiPM Based PET Detector Market: PET/CT (2018-2023) & (Unit)
- Figure 18. SiPM Based PET Detector Consumed in PET/MRI
- Figure 19. Global SiPM Based PET Detector Market: PET/MRI (2018-2023) & (Unit)
- Figure 20. SiPM Based PET Detector Consumed in Other
- Figure 21. Global SiPM Based PET Detector Market: Other (2018-2023) & (Unit)
- Figure 22. Global SiPM Based PET Detector Sales Market Share by Application (2022)
- Figure 23. Global SiPM Based PET Detector Revenue Market Share by Application in 2022
- Figure 24. SiPM Based PET Detector Sales Market by Company in 2022 (Unit)
- Figure 25. Global SiPM Based PET Detector Sales Market Share by Company in 2022
- Figure 26. SiPM Based PET Detector Revenue Market by Company in 2022 (\$ Million)
- Figure 27. Global SiPM Based PET Detector Revenue Market Share by Company in 2022
- Figure 28. Global SiPM Based PET Detector Sales Market Share by Geographic Region (2018-2023)
- Figure 29. Global SiPM Based PET Detector Revenue Market Share by Geographic



- Region in 2022
- Figure 30. Americas SiPM Based PET Detector Sales 2018-2023 (Unit)
- Figure 31. Americas SiPM Based PET Detector Revenue 2018-2023 (\$ Millions)
- Figure 32. APAC SiPM Based PET Detector Sales 2018-2023 (Unit)
- Figure 33. APAC SiPM Based PET Detector Revenue 2018-2023 (\$ Millions)
- Figure 34. Europe SiPM Based PET Detector Sales 2018-2023 (Unit)
- Figure 35. Europe SiPM Based PET Detector Revenue 2018-2023 (\$ Millions)
- Figure 36. Middle East & Africa SiPM Based PET Detector Sales 2018-2023 (Unit)
- Figure 37. Middle East & Africa SiPM Based PET Detector Revenue 2018-2023 (\$ Millions)
- Figure 38. Americas SiPM Based PET Detector Sales Market Share by Country in 2022
- Figure 39. Americas SiPM Based PET Detector Revenue Market Share by Country in 2022
- Figure 40. Americas SiPM Based PET Detector Sales Market Share by Type (2018-2023)
- Figure 41. Americas SiPM Based PET Detector Sales Market Share by Application (2018-2023)
- Figure 42. United States SiPM Based PET Detector Revenue Growth 2018-2023 (\$ Millions)
- Figure 43. Canada SiPM Based PET Detector Revenue Growth 2018-2023 (\$ Millions)
- Figure 44. Mexico SiPM Based PET Detector Revenue Growth 2018-2023 (\$ Millions)
- Figure 45. Brazil SiPM Based PET Detector Revenue Growth 2018-2023 (\$ Millions)
- Figure 46. APAC SiPM Based PET Detector Sales Market Share by Region in 2022
- Figure 47. APAC SiPM Based PET Detector Revenue Market Share by Regions in 2022
- Figure 48. APAC SiPM Based PET Detector Sales Market Share by Type (2018-2023)
- Figure 49. APAC SiPM Based PET Detector Sales Market Share by Application (2018-2023)
- Figure 50. China SiPM Based PET Detector Revenue Growth 2018-2023 (\$ Millions)
- Figure 51. Japan SiPM Based PET Detector Revenue Growth 2018-2023 (\$ Millions)
- Figure 52. South Korea SiPM Based PET Detector Revenue Growth 2018-2023 (\$ Millions)
- Figure 53. Southeast Asia SiPM Based PET Detector Revenue Growth 2018-2023 (\$ Millions)
- Figure 54. India SiPM Based PET Detector Revenue Growth 2018-2023 (\$ Millions)
- Figure 55. Australia SiPM Based PET Detector Revenue Growth 2018-2023 (\$ Millions)
- Figure 56. China Taiwan SiPM Based PET Detector Revenue Growth 2018-2023 (\$ Millions)
- Figure 57. Europe SiPM Based PET Detector Sales Market Share by Country in 2022
- Figure 58. Europe SiPM Based PET Detector Revenue Market Share by Country in



2022

- Figure 59. Europe SiPM Based PET Detector Sales Market Share by Type (2018-2023)
- Figure 60. Europe SiPM Based PET Detector Sales Market Share by Application (2018-2023)
- Figure 61. Germany SiPM Based PET Detector Revenue Growth 2018-2023 (\$ Millions)
- Figure 62. France SiPM Based PET Detector Revenue Growth 2018-2023 (\$ Millions)
- Figure 63. UK SiPM Based PET Detector Revenue Growth 2018-2023 (\$ Millions)
- Figure 64. Italy SiPM Based PET Detector Revenue Growth 2018-2023 (\$ Millions)
- Figure 65. Russia SiPM Based PET Detector Revenue Growth 2018-2023 (\$ Millions)
- Figure 66. Middle East & Africa SiPM Based PET Detector Sales Market Share by Country in 2022
- Figure 67. Middle East & Africa SiPM Based PET Detector Revenue Market Share by Country in 2022
- Figure 68. Middle East & Africa SiPM Based PET Detector Sales Market Share by Type (2018-2023)
- Figure 69. Middle East & Africa SiPM Based PET Detector Sales Market Share by Application (2018-2023)
- Figure 70. Egypt SiPM Based PET Detector Revenue Growth 2018-2023 (\$ Millions)
- Figure 71. South Africa SiPM Based PET Detector Revenue Growth 2018-2023 (\$ Millions)
- Figure 72. Israel SiPM Based PET Detector Revenue Growth 2018-2023 (\$ Millions)
- Figure 73. Turkey SiPM Based PET Detector Revenue Growth 2018-2023 (\$ Millions)
- Figure 74. GCC Country SiPM Based PET Detector Revenue Growth 2018-2023 (\$ Millions)
- Figure 75. Manufacturing Cost Structure Analysis of SiPM Based PET Detector in 2022
- Figure 76. Manufacturing Process Analysis of SiPM Based PET Detector
- Figure 77. Industry Chain Structure of SiPM Based PET Detector
- Figure 78. Channels of Distribution
- Figure 79. Global SiPM Based PET Detector Sales Market Forecast by Region (2024-2029)
- Figure 80. Global SiPM Based PET Detector Revenue Market Share Forecast by Region (2024-2029)
- Figure 81. Global SiPM Based PET Detector Sales Market Share Forecast by Type (2024-2029)
- Figure 82. Global SiPM Based PET Detector Revenue Market Share Forecast by Type (2024-2029)
- Figure 83. Global SiPM Based PET Detector Sales Market Share Forecast by Application (2024-2029)
- Figure 84. Global SiPM Based PET Detector Revenue Market Share Forecast by



Application (2024-2029)



I would like to order

Product name: Global SiPM Based PET Detector Market Growth 2023-2029

Product link: https://marketpublishers.com/r/GCE52D97118CEN.html

Price: US\$ 3,660.00 (Single User License / Electronic Delivery)

If you want to order Corporate License or Hard Copy, please, contact our Customer

Service:

info@marketpublishers.com

Payment

To pay by Credit Card (Visa, MasterCard, American Express, PayPal), please, click button on product page https://marketpublishers.com/r/GCE52D97118CEN.html

To pay by Wire Transfer, please, fill in your contact details in the form below:

First name:	
Last name:	
Email:	
Company:	
Address:	
City:	
Zip code:	
Country:	
Tel:	
Fax:	
Your message:	
	**All fields are required
	Custumer signature

To place an order via fax simply print this form, fill in the information below and fax the completed form to +44 20 7900 3970

& Conditions at https://marketpublishers.com/docs/terms.html

Please, note that by ordering from marketpublishers.com you are agreeing to our Terms