

Global Single-stage Steam Turbine Market Growth 2024-2030

https://marketpublishers.com/r/G9C0EFDEB6E4EN.html

Date: June 2024

Pages: 112

Price: US\$ 3,660.00 (Single User License)

ID: G9C0EFDEB6E4EN

Abstracts

The report requires updating with new data and is sent in 48 hours after order is placed.

According to our LPI (LP Information) latest study, the global Single-stage Steam Turbine market size was valued at US\$ million in 2023. With growing demand in downstream market, the Single-stage Steam Turbine is forecast to a readjusted size of US\$ million by 2030 with a CAGR of % during review period.

The research report highlights the growth potential of the global Single-stage Steam Turbine market. Single-stage Steam Turbine are expected to show stable growth in the future market. However, product differentiation, reducing costs, and supply chain optimization remain crucial for the widespread adoption of Single-stage Steam Turbine. Market players need to invest in research and development, forge strategic partnerships, and align their offerings with evolving consumer preferences to capitalize on the immense opportunities presented by the Single-stage Steam Turbine market.

A stage in a steam turbine is defined as one set of stationary blades or nozzles and one set of rotating blades.

Key Features:

The report on Single-stage Steam Turbine market reflects various aspects and provide valuable insights into the industry.

Market Size and Growth: The research report provide an overview of the current size and growth of the Single-stage Steam Turbine market. It may include historical data, market segmentation by Type (e.g., Condensing, Back Pressure), and regional



breakdowns.

Market Drivers and Challenges: The report can identify and analyse the factors driving the growth of the Single-stage Steam Turbine market, such as government regulations, environmental concerns, technological advancements, and changing consumer preferences. It can also highlight the challenges faced by the industry, including infrastructure limitations, range anxiety, and high upfront costs.

Competitive Landscape: The research report provides analysis of the competitive landscape within the Single-stage Steam Turbine market. It includes profiles of key players, their market share, strategies, and product offerings. The report can also highlight emerging players and their potential impact on the market.

Technological Developments: The research report can delve into the latest technological developments in the Single-stage Steam Turbine industry. This include advancements in Single-stage Steam Turbine technology, Single-stage Steam Turbine new entrants, Single-stage Steam Turbine new investment, and other innovations that are shaping the future of Single-stage Steam Turbine.

Downstream Procumbent Preference: The report can shed light on customer procumbent behaviour and adoption trends in the Single-stage Steam Turbine market. It includes factors influencing customer 'purchasing decisions, preferences for Single-stage Steam Turbine product.

Government Policies and Incentives: The research report analyse the impact of government policies and incentives on the Single-stage Steam Turbine market. This may include an assessment of regulatory frameworks, subsidies, tax incentives, and other measures aimed at promoting Single-stage Steam Turbine market. The report also evaluates the effectiveness of these policies in driving market growth.

Environmental Impact and Sustainability: The research report assess the environmental impact and sustainability aspects of the Single-stage Steam Turbine market.

Market Forecasts and Future Outlook: Based on the analysis conducted, the research report provide market forecasts and outlook for the Single-stage Steam Turbine industry. This includes projections of market size, growth rates, regional trends, and predictions on technological advancements and policy developments.

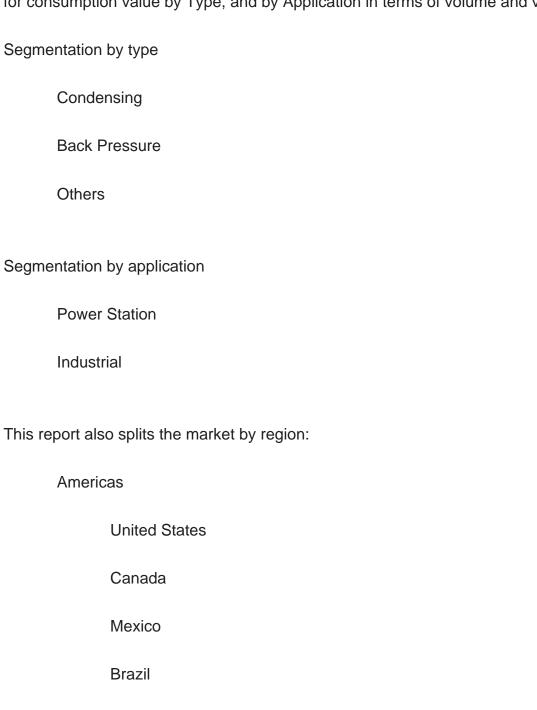
Recommendations and Opportunities: The report conclude with recommendations for



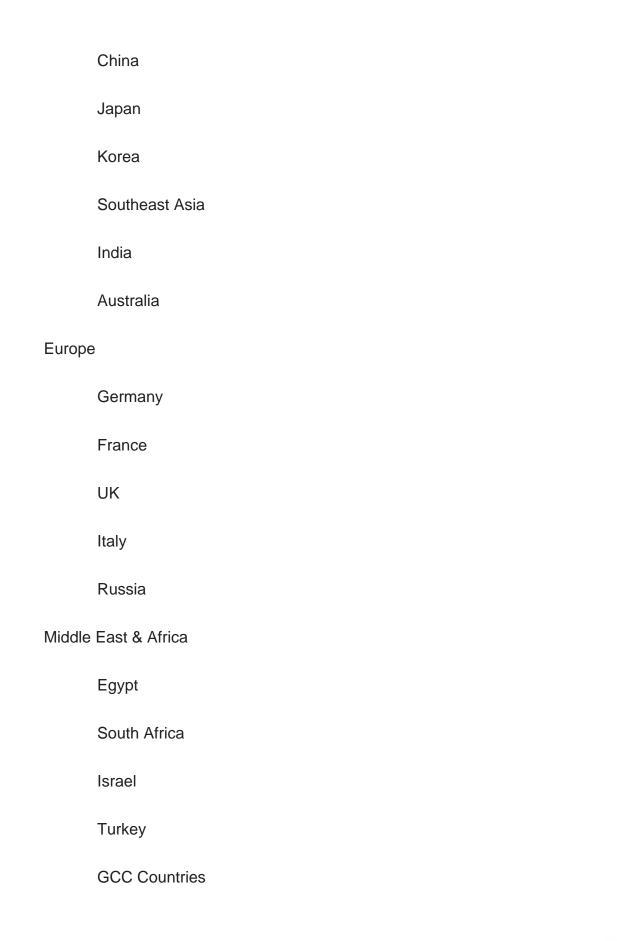
industry stakeholders, policymakers, and investors. It highlights potential opportunities for market players to capitalize on emerging trends, overcome challenges, and contribute to the growth and development of the Single-stage Steam Turbine market.

Market Segmentation:

Single-stage Steam Turbine market is split by Type and by Application. For the period 2019-2030, the growth among segments provides accurate calculations and forecasts for consumption value by Type, and by Application in terms of volume and value.



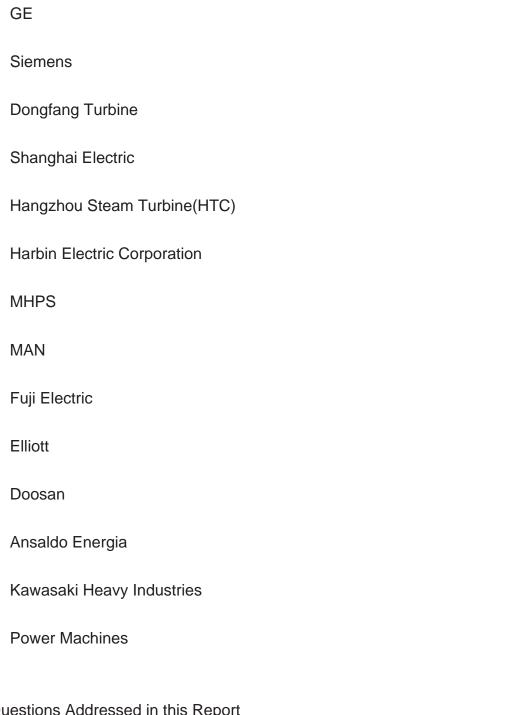




The below companies that are profiled have been selected based on inputs gathered



from primary experts and analyzing the company's coverage, product portfolio, its market penetration.



Key Questions Addressed in this Report

What is the 10-year outlook for the global Single-stage Steam Turbine market?

What factors are driving Single-stage Steam Turbine market growth, globally and by region?



Which technologies are poised for the fastest growth by market and region?

How do Single-stage Steam Turbine market opportunities vary by end market size?

How does Single-stage Steam Turbine break out type, application?



Contents

1 SCOPE OF THE REPORT

- 1.1 Market Introduction
- 1.2 Years Considered
- 1.3 Research Objectives
- 1.4 Market Research Methodology
- 1.5 Research Process and Data Source
- 1.6 Economic Indicators
- 1.7 Currency Considered
- 1.8 Market Estimation Caveats

2 EXECUTIVE SUMMARY

- 2.1 World Market Overview
 - 2.1.1 Global Single-stage Steam Turbine Annual Sales 2019-2030
- 2.1.2 World Current & Future Analysis for Single-stage Steam Turbine by Geographic Region, 2019, 2023 & 2030
- 2.1.3 World Current & Future Analysis for Single-stage Steam Turbine by Country/Region, 2019, 2023 & 2030
- 2.2 Single-stage Steam Turbine Segment by Type
 - 2.2.1 Condensing
 - 2.2.2 Back Pressure
 - 2.2.3 Others
- 2.3 Single-stage Steam Turbine Sales by Type
 - 2.3.1 Global Single-stage Steam Turbine Sales Market Share by Type (2019-2024)
- 2.3.2 Global Single-stage Steam Turbine Revenue and Market Share by Type (2019-2024)
 - 2.3.3 Global Single-stage Steam Turbine Sale Price by Type (2019-2024)
- 2.4 Single-stage Steam Turbine Segment by Application
 - 2.4.1 Power Station
 - 2.4.2 Industrial
- 2.5 Single-stage Steam Turbine Sales by Application
- 2.5.1 Global Single-stage Steam Turbine Sale Market Share by Application (2019-2024)
- 2.5.2 Global Single-stage Steam Turbine Revenue and Market Share by Application (2019-2024)
- 2.5.3 Global Single-stage Steam Turbine Sale Price by Application (2019-2024)



3 GLOBAL SINGLE-STAGE STEAM TURBINE BY COMPANY

- 3.1 Global Single-stage Steam Turbine Breakdown Data by Company
 - 3.1.1 Global Single-stage Steam Turbine Annual Sales by Company (2019-2024)
- 3.1.2 Global Single-stage Steam Turbine Sales Market Share by Company (2019-2024)
- 3.2 Global Single-stage Steam Turbine Annual Revenue by Company (2019-2024)
 - 3.2.1 Global Single-stage Steam Turbine Revenue by Company (2019-2024)
- 3.2.2 Global Single-stage Steam Turbine Revenue Market Share by Company (2019-2024)
- 3.3 Global Single-stage Steam Turbine Sale Price by Company
- 3.4 Key Manufacturers Single-stage Steam Turbine Producing Area Distribution, Sales Area, Product Type
 - 3.4.1 Key Manufacturers Single-stage Steam Turbine Product Location Distribution
 - 3.4.2 Players Single-stage Steam Turbine Products Offered
- 3.5 Market Concentration Rate Analysis
 - 3.5.1 Competition Landscape Analysis
 - 3.5.2 Concentration Ratio (CR3, CR5 and CR10) & (2019-2024)
- 3.6 New Products and Potential Entrants
- 3.7 Mergers & Acquisitions, Expansion

4 WORLD HISTORIC REVIEW FOR SINGLE-STAGE STEAM TURBINE BY GEOGRAPHIC REGION

- 4.1 World Historic Single-stage Steam Turbine Market Size by Geographic Region (2019-2024)
- 4.1.1 Global Single-stage Steam Turbine Annual Sales by Geographic Region (2019-2024)
- 4.1.2 Global Single-stage Steam Turbine Annual Revenue by Geographic Region (2019-2024)
- 4.2 World Historic Single-stage Steam Turbine Market Size by Country/Region (2019-2024)
- 4.2.1 Global Single-stage Steam Turbine Annual Sales by Country/Region (2019-2024)
- 4.2.2 Global Single-stage Steam Turbine Annual Revenue by Country/Region (2019-2024)
- 4.3 Americas Single-stage Steam Turbine Sales Growth
- 4.4 APAC Single-stage Steam Turbine Sales Growth



- 4.5 Europe Single-stage Steam Turbine Sales Growth
- 4.6 Middle East & Africa Single-stage Steam Turbine Sales Growth

5 AMERICAS

- 5.1 Americas Single-stage Steam Turbine Sales by Country
 - 5.1.1 Americas Single-stage Steam Turbine Sales by Country (2019-2024)
- 5.1.2 Americas Single-stage Steam Turbine Revenue by Country (2019-2024)
- 5.2 Americas Single-stage Steam Turbine Sales by Type
- 5.3 Americas Single-stage Steam Turbine Sales by Application
- 5.4 United States
- 5.5 Canada
- 5.6 Mexico
- 5.7 Brazil

6 APAC

- 6.1 APAC Single-stage Steam Turbine Sales by Region
 - 6.1.1 APAC Single-stage Steam Turbine Sales by Region (2019-2024)
 - 6.1.2 APAC Single-stage Steam Turbine Revenue by Region (2019-2024)
- 6.2 APAC Single-stage Steam Turbine Sales by Type
- 6.3 APAC Single-stage Steam Turbine Sales by Application
- 6.4 China
- 6.5 Japan
- 6.6 South Korea
- 6.7 Southeast Asia
- 6.8 India
- 6.9 Australia
- 6.10 China Taiwan

7 EUROPE

- 7.1 Europe Single-stage Steam Turbine by Country
- 7.1.1 Europe Single-stage Steam Turbine Sales by Country (2019-2024)
- 7.1.2 Europe Single-stage Steam Turbine Revenue by Country (2019-2024)
- 7.2 Europe Single-stage Steam Turbine Sales by Type
- 7.3 Europe Single-stage Steam Turbine Sales by Application
- 7.4 Germany
- 7.5 France



- 7.6 UK
- 7.7 Italy
- 7.8 Russia

8 MIDDLE EAST & AFRICA

- 8.1 Middle East & Africa Single-stage Steam Turbine by Country
 - 8.1.1 Middle East & Africa Single-stage Steam Turbine Sales by Country (2019-2024)
- 8.1.2 Middle East & Africa Single-stage Steam Turbine Revenue by Country (2019-2024)
- 8.2 Middle East & Africa Single-stage Steam Turbine Sales by Type
- 8.3 Middle East & Africa Single-stage Steam Turbine Sales by Application
- 8.4 Egypt
- 8.5 South Africa
- 8.6 Israel
- 8.7 Turkey
- 8.8 GCC Countries

9 MARKET DRIVERS, CHALLENGES AND TRENDS

- 9.1 Market Drivers & Growth Opportunities
- 9.2 Market Challenges & Risks
- 9.3 Industry Trends

10 MANUFACTURING COST STRUCTURE ANALYSIS

- 10.1 Raw Material and Suppliers
- 10.2 Manufacturing Cost Structure Analysis of Single-stage Steam Turbine
- 10.3 Manufacturing Process Analysis of Single-stage Steam Turbine
- 10.4 Industry Chain Structure of Single-stage Steam Turbine

11 MARKETING, DISTRIBUTORS AND CUSTOMER

- 11.1 Sales Channel
 - 11.1.1 Direct Channels
 - 11.1.2 Indirect Channels
- 11.2 Single-stage Steam Turbine Distributors
- 11.3 Single-stage Steam Turbine Customer



12 WORLD FORECAST REVIEW FOR SINGLE-STAGE STEAM TURBINE BY GEOGRAPHIC REGION

- 12.1 Global Single-stage Steam Turbine Market Size Forecast by Region
 - 12.1.1 Global Single-stage Steam Turbine Forecast by Region (2025-2030)
- 12.1.2 Global Single-stage Steam Turbine Annual Revenue Forecast by Region (2025-2030)
- 12.2 Americas Forecast by Country
- 12.3 APAC Forecast by Region
- 12.4 Europe Forecast by Country
- 12.5 Middle East & Africa Forecast by Country
- 12.6 Global Single-stage Steam Turbine Forecast by Type
- 12.7 Global Single-stage Steam Turbine Forecast by Application

13 KEY PLAYERS ANALYSIS

- 13.1 GE
 - 13.1.1 GE Company Information
 - 13.1.2 GE Single-stage Steam Turbine Product Portfolios and Specifications
- 13.1.3 GE Single-stage Steam Turbine Sales, Revenue, Price and Gross Margin (2019-2024)
 - 13.1.4 GE Main Business Overview
 - 13.1.5 GE Latest Developments
- 13.2 Siemens
 - 13.2.1 Siemens Company Information
 - 13.2.2 Siemens Single-stage Steam Turbine Product Portfolios and Specifications
- 13.2.3 Siemens Single-stage Steam Turbine Sales, Revenue, Price and Gross Margin (2019-2024)
 - 13.2.4 Siemens Main Business Overview
 - 13.2.5 Siemens Latest Developments
- 13.3 Dongfang Turbine
 - 13.3.1 Dongfang Turbine Company Information
- 13.3.2 Dongfang Turbine Single-stage Steam Turbine Product Portfolios and Specifications
- 13.3.3 Dongfang Turbine Single-stage Steam Turbine Sales, Revenue, Price and Gross Margin (2019-2024)
 - 13.3.4 Dongfang Turbine Main Business Overview
 - 13.3.5 Dongfang Turbine Latest Developments
- 13.4 Shanghai Electric



- 13.4.1 Shanghai Electric Company Information
- 13.4.2 Shanghai Electric Single-stage Steam Turbine Product Portfolios and Specifications
- 13.4.3 Shanghai Electric Single-stage Steam Turbine Sales, Revenue, Price and Gross Margin (2019-2024)
 - 13.4.4 Shanghai Electric Main Business Overview
 - 13.4.5 Shanghai Electric Latest Developments
- 13.5 Hangzhou Steam Turbine(HTC)
 - 13.5.1 Hangzhou Steam Turbine(HTC) Company Information
- 13.5.2 Hangzhou Steam Turbine(HTC) Single-stage Steam Turbine Product Portfolios and Specifications
- 13.5.3 Hangzhou Steam Turbine(HTC) Single-stage Steam Turbine Sales, Revenue, Price and Gross Margin (2019-2024)
 - 13.5.4 Hangzhou Steam Turbine(HTC) Main Business Overview
- 13.5.5 Hangzhou Steam Turbine(HTC) Latest Developments
- 13.6 Harbin Electric Corporation
- 13.6.1 Harbin Electric Corporation Company Information
- 13.6.2 Harbin Electric Corporation Single-stage Steam Turbine Product Portfolios and Specifications
- 13.6.3 Harbin Electric Corporation Single-stage Steam Turbine Sales, Revenue, Price and Gross Margin (2019-2024)
 - 13.6.4 Harbin Electric Corporation Main Business Overview
 - 13.6.5 Harbin Electric Corporation Latest Developments
- 13.7 MHPS
- 13.7.1 MHPS Company Information
- 13.7.2 MHPS Single-stage Steam Turbine Product Portfolios and Specifications
- 13.7.3 MHPS Single-stage Steam Turbine Sales, Revenue, Price and Gross Margin (2019-2024)
 - 13.7.4 MHPS Main Business Overview
 - 13.7.5 MHPS Latest Developments
- 13.8 MAN
 - 13.8.1 MAN Company Information
 - 13.8.2 MAN Single-stage Steam Turbine Product Portfolios and Specifications
- 13.8.3 MAN Single-stage Steam Turbine Sales, Revenue, Price and Gross Margin (2019-2024)
 - 13.8.4 MAN Main Business Overview
 - 13.8.5 MAN Latest Developments
- 13.9 Fuji Electric
 - 13.9.1 Fuji Electric Company Information



- 13.9.2 Fuji Electric Single-stage Steam Turbine Product Portfolios and Specifications
- 13.9.3 Fuji Electric Single-stage Steam Turbine Sales, Revenue, Price and Gross Margin (2019-2024)
 - 13.9.4 Fuji Electric Main Business Overview
 - 13.9.5 Fuji Electric Latest Developments
- 13.10 Elliott
 - 13.10.1 Elliott Company Information
 - 13.10.2 Elliott Single-stage Steam Turbine Product Portfolios and Specifications
- 13.10.3 Elliott Single-stage Steam Turbine Sales, Revenue, Price and Gross Margin (2019-2024)
 - 13.10.4 Elliott Main Business Overview
 - 13.10.5 Elliott Latest Developments
- 13.11 Doosan
 - 13.11.1 Doosan Company Information
- 13.11.2 Doosan Single-stage Steam Turbine Product Portfolios and Specifications
- 13.11.3 Doosan Single-stage Steam Turbine Sales, Revenue, Price and Gross Margin (2019-2024)
- 13.11.4 Doosan Main Business Overview
- 13.11.5 Doosan Latest Developments
- 13.12 Ansaldo Energia
 - 13.12.1 Ansaldo Energia Company Information
- 13.12.2 Ansaldo Energia Single-stage Steam Turbine Product Portfolios and Specifications
- 13.12.3 Ansaldo Energia Single-stage Steam Turbine Sales, Revenue, Price and Gross Margin (2019-2024)
 - 13.12.4 Ansaldo Energia Main Business Overview
 - 13.12.5 Ansaldo Energia Latest Developments
- 13.13 Kawasaki Heavy Industries
 - 13.13.1 Kawasaki Heavy Industries Company Information
- 13.13.2 Kawasaki Heavy Industries Single-stage Steam Turbine Product Portfolios and Specifications
- 13.13.3 Kawasaki Heavy Industries Single-stage Steam Turbine Sales, Revenue, Price and Gross Margin (2019-2024)
- 13.13.4 Kawasaki Heavy Industries Main Business Overview
- 13.13.5 Kawasaki Heavy Industries Latest Developments
- 13.14 Power Machines
 - 13.14.1 Power Machines Company Information
- 13.14.2 Power Machines Single-stage Steam Turbine Product Portfolios and Specifications



- 13.14.3 Power Machines Single-stage Steam Turbine Sales, Revenue, Price and Gross Margin (2019-2024)
 - 13.14.4 Power Machines Main Business Overview
 - 13.14.5 Power Machines Latest Developments

14 RESEARCH FINDINGS AND CONCLUSION



List Of Tables

LIST OF TABLES

- Table 1. Single-stage Steam Turbine Annual Sales CAGR by Geographic Region (2019, 2023 & 2030) & (\$ millions)
- Table 2. Single-stage Steam Turbine Annual Sales CAGR by Country/Region (2019, 2023 & 2030) & (\$ millions)
- Table 3. Major Players of Condensing
- Table 4. Major Players of Back Pressure
- Table 5. Major Players of Others
- Table 6. Global Single-stage Steam Turbine Sales by Type (2019-2024) & (Units)
- Table 7. Global Single-stage Steam Turbine Sales Market Share by Type (2019-2024)
- Table 8. Global Single-stage Steam Turbine Revenue by Type (2019-2024) & (\$ million)
- Table 9. Global Single-stage Steam Turbine Revenue Market Share by Type (2019-2024)
- Table 10. Global Single-stage Steam Turbine Sale Price by Type (2019-2024) & (US\$/Unit)
- Table 11. Global Single-stage Steam Turbine Sales by Application (2019-2024) & (Units)
- Table 12. Global Single-stage Steam Turbine Sales Market Share by Application (2019-2024)
- Table 13. Global Single-stage Steam Turbine Revenue by Application (2019-2024)
- Table 14. Global Single-stage Steam Turbine Revenue Market Share by Application (2019-2024)
- Table 15. Global Single-stage Steam Turbine Sale Price by Application (2019-2024) & (US\$/Unit)
- Table 16. Global Single-stage Steam Turbine Sales by Company (2019-2024) & (Units)
- Table 17. Global Single-stage Steam Turbine Sales Market Share by Company (2019-2024)
- Table 18. Global Single-stage Steam Turbine Revenue by Company (2019-2024) (\$ Millions)
- Table 19. Global Single-stage Steam Turbine Revenue Market Share by Company (2019-2024)
- Table 20. Global Single-stage Steam Turbine Sale Price by Company (2019-2024) & (US\$/Unit)
- Table 21. Key Manufacturers Single-stage Steam Turbine Producing Area Distribution and Sales Area
- Table 22. Players Single-stage Steam Turbine Products Offered



- Table 23. Single-stage Steam Turbine Concentration Ratio (CR3, CR5 and CR10) & (2019-2024)
- Table 24. New Products and Potential Entrants
- Table 25. Mergers & Acquisitions, Expansion
- Table 26. Global Single-stage Steam Turbine Sales by Geographic Region (2019-2024) & (Units)
- Table 27. Global Single-stage Steam Turbine Sales Market Share Geographic Region (2019-2024)
- Table 28. Global Single-stage Steam Turbine Revenue by Geographic Region (2019-2024) & (\$ millions)
- Table 29. Global Single-stage Steam Turbine Revenue Market Share by Geographic Region (2019-2024)
- Table 30. Global Single-stage Steam Turbine Sales by Country/Region (2019-2024) & (Units)
- Table 31. Global Single-stage Steam Turbine Sales Market Share by Country/Region (2019-2024)
- Table 32. Global Single-stage Steam Turbine Revenue by Country/Region (2019-2024) & (\$ millions)
- Table 33. Global Single-stage Steam Turbine Revenue Market Share by Country/Region (2019-2024)
- Table 34. Americas Single-stage Steam Turbine Sales by Country (2019-2024) & (Units)
- Table 35. Americas Single-stage Steam Turbine Sales Market Share by Country (2019-2024)
- Table 36. Americas Single-stage Steam Turbine Revenue by Country (2019-2024) & (\$ Millions)
- Table 37. Americas Single-stage Steam Turbine Revenue Market Share by Country (2019-2024)
- Table 38. Americas Single-stage Steam Turbine Sales by Type (2019-2024) & (Units)
- Table 39. Americas Single-stage Steam Turbine Sales by Application (2019-2024) & (Units)
- Table 40. APAC Single-stage Steam Turbine Sales by Region (2019-2024) & (Units)
- Table 41. APAC Single-stage Steam Turbine Sales Market Share by Region (2019-2024)
- Table 42. APAC Single-stage Steam Turbine Revenue by Region (2019-2024) & (\$ Millions)
- Table 43. APAC Single-stage Steam Turbine Revenue Market Share by Region (2019-2024)
- Table 44. APAC Single-stage Steam Turbine Sales by Type (2019-2024) & (Units)



- Table 45. APAC Single-stage Steam Turbine Sales by Application (2019-2024) & (Units)
- Table 46. Europe Single-stage Steam Turbine Sales by Country (2019-2024) & (Units)
- Table 47. Europe Single-stage Steam Turbine Sales Market Share by Country (2019-2024)
- Table 48. Europe Single-stage Steam Turbine Revenue by Country (2019-2024) & (\$ Millions)
- Table 49. Europe Single-stage Steam Turbine Revenue Market Share by Country (2019-2024)
- Table 50. Europe Single-stage Steam Turbine Sales by Type (2019-2024) & (Units)
- Table 51. Europe Single-stage Steam Turbine Sales by Application (2019-2024) & (Units)
- Table 52. Middle East & Africa Single-stage Steam Turbine Sales by Country (2019-2024) & (Units)
- Table 53. Middle East & Africa Single-stage Steam Turbine Sales Market Share by Country (2019-2024)
- Table 54. Middle East & Africa Single-stage Steam Turbine Revenue by Country (2019-2024) & (\$ Millions)
- Table 55. Middle East & Africa Single-stage Steam Turbine Revenue Market Share by Country (2019-2024)
- Table 56. Middle East & Africa Single-stage Steam Turbine Sales by Type (2019-2024) & (Units)
- Table 57. Middle East & Africa Single-stage Steam Turbine Sales by Application (2019-2024) & (Units)
- Table 58. Key Market Drivers & Growth Opportunities of Single-stage Steam Turbine
- Table 59. Key Market Challenges & Risks of Single-stage Steam Turbine
- Table 60. Key Industry Trends of Single-stage Steam Turbine
- Table 61. Single-stage Steam Turbine Raw Material
- Table 62. Key Suppliers of Raw Materials
- Table 63. Single-stage Steam Turbine Distributors List
- Table 64. Single-stage Steam Turbine Customer List
- Table 65. Global Single-stage Steam Turbine Sales Forecast by Region (2025-2030) & (Units)
- Table 66. Global Single-stage Steam Turbine Revenue Forecast by Region (2025-2030) & (\$ millions)
- Table 67. Americas Single-stage Steam Turbine Sales Forecast by Country (2025-2030) & (Units)
- Table 68. Americas Single-stage Steam Turbine Revenue Forecast by Country (2025-2030) & (\$ millions)



Table 69. APAC Single-stage Steam Turbine Sales Forecast by Region (2025-2030) & (Units)

Table 70. APAC Single-stage Steam Turbine Revenue Forecast by Region (2025-2030) & (\$ millions)

Table 71. Europe Single-stage Steam Turbine Sales Forecast by Country (2025-2030) & (Units)

Table 72. Europe Single-stage Steam Turbine Revenue Forecast by Country (2025-2030) & (\$ millions)

Table 73. Middle East & Africa Single-stage Steam Turbine Sales Forecast by Country (2025-2030) & (Units)

Table 74. Middle East & Africa Single-stage Steam Turbine Revenue Forecast by Country (2025-2030) & (\$ millions)

Table 75. Global Single-stage Steam Turbine Sales Forecast by Type (2025-2030) & (Units)

Table 76. Global Single-stage Steam Turbine Revenue Forecast by Type (2025-2030) & (\$ Millions)

Table 77. Global Single-stage Steam Turbine Sales Forecast by Application (2025-2030) & (Units)

Table 78. Global Single-stage Steam Turbine Revenue Forecast by Application (2025-2030) & (\$ Millions)

Table 79. GE Basic Information, Single-stage Steam Turbine Manufacturing Base, Sales Area and Its Competitors

Table 80. GE Single-stage Steam Turbine Product Portfolios and Specifications

Table 81. GE Single-stage Steam Turbine Sales (Units), Revenue (\$ Million), Price (US\$/Unit) and Gross Margin (2019-2024)

Table 82. GE Main Business

Table 83. GE Latest Developments

Table 84. Siemens Basic Information, Single-stage Steam Turbine Manufacturing Base, Sales Area and Its Competitors

Table 85. Siemens Single-stage Steam Turbine Product Portfolios and Specifications

Table 86. Siemens Single-stage Steam Turbine Sales (Units), Revenue (\$ Million),

Price (US\$/Unit) and Gross Margin (2019-2024)

Table 87. Siemens Main Business

Table 88. Siemens Latest Developments

Table 89. Dongfang Turbine Basic Information, Single-stage Steam Turbine

Manufacturing Base, Sales Area and Its Competitors

Table 90. Dongfang Turbine Single-stage Steam Turbine Product Portfolios and Specifications

Table 91. Dongfang Turbine Single-stage Steam Turbine Sales (Units), Revenue (\$



Million), Price (US\$/Unit) and Gross Margin (2019-2024)

Table 92. Dongfang Turbine Main Business

Table 93. Dongfang Turbine Latest Developments

Table 94. Shanghai Electric Basic Information, Single-stage Steam Turbine

Manufacturing Base, Sales Area and Its Competitors

Table 95. Shanghai Electric Single-stage Steam Turbine Product Portfolios and Specifications

Table 96. Shanghai Electric Single-stage Steam Turbine Sales (Units), Revenue (\$ Million), Price (US\$/Unit) and Gross Margin (2019-2024)

Table 97. Shanghai Electric Main Business

Table 98. Shanghai Electric Latest Developments

Table 99. Hangzhou Steam Turbine(HTC) Basic Information, Single-stage Steam

Turbine Manufacturing Base, Sales Area and Its Competitors

Table 100. Hangzhou Steam Turbine(HTC) Single-stage Steam Turbine Product Portfolios and Specifications

Table 101. Hangzhou Steam Turbine(HTC) Single-stage Steam Turbine Sales (Units),

Revenue (\$ Million), Price (US\$/Unit) and Gross Margin (2019-2024)

Table 102. Hangzhou Steam Turbine(HTC) Main Business

Table 103. Hangzhou Steam Turbine(HTC) Latest Developments

Table 104. Harbin Electric Corporation Basic Information, Single-stage Steam Turbine Manufacturing Base, Sales Area and Its Competitors

Table 105. Harbin Electric Corporation Single-stage Steam Turbine Product Portfolios and Specifications

Table 106. Harbin Electric Corporation Single-stage Steam Turbine Sales (Units),

Revenue (\$ Million), Price (US\$/Unit) and Gross Margin (2019-2024)

Table 107. Harbin Electric Corporation Main Business

Table 108. Harbin Electric Corporation Latest Developments

Table 109. MHPS Basic Information, Single-stage Steam Turbine Manufacturing Base,

Sales Area and Its Competitors

Table 110. MHPS Single-stage Steam Turbine Product Portfolios and Specifications

Table 111. MHPS Single-stage Steam Turbine Sales (Units), Revenue (\$ Million), Price (US\$/Unit) and Gross Margin (2019-2024)

Table 112. MHPS Main Business

Table 113. MHPS Latest Developments

Table 114. MAN Basic Information, Single-stage Steam Turbine Manufacturing Base,

Sales Area and Its Competitors

Table 115. MAN Single-stage Steam Turbine Product Portfolios and Specifications

Table 116. MAN Single-stage Steam Turbine Sales (Units), Revenue (\$ Million), Price (US\$/Unit) and Gross Margin (2019-2024)



Table 117. MAN Main Business

Table 118. MAN Latest Developments

Table 119. Fuji Electric Basic Information, Single-stage Steam Turbine Manufacturing

Base, Sales Area and Its Competitors

Table 120. Fuji Electric Single-stage Steam Turbine Product Portfolios and

Specifications

Table 121. Fuji Electric Single-stage Steam Turbine Sales (Units), Revenue (\$ Million),

Price (US\$/Unit) and Gross Margin (2019-2024)

Table 122. Fuji Electric Main Business

Table 123. Fuji Electric Latest Developments

Table 124. Elliott Basic Information, Single-stage Steam Turbine Manufacturing Base,

Sales Area and Its Competitors

Table 125. Elliott Single-stage Steam Turbine Product Portfolios and Specifications

Table 126. Elliott Single-stage Steam Turbine Sales (Units), Revenue (\$ Million), Price

(US\$/Unit) and Gross Margin (2019-2024)

Table 127. Elliott Main Business

Table 128. Elliott Latest Developments

Table 129. Doosan Basic Information, Single-stage Steam Turbine Manufacturing Base,

Sales Area and Its Competitors

Table 130. Doosan Single-stage Steam Turbine Product Portfolios and Specifications

Table 131. Doosan Single-stage Steam Turbine Sales (Units), Revenue (\$ Million),

Price (US\$/Unit) and Gross Margin (2019-2024)

Table 132. Doosan Main Business

Table 133. Doosan Latest Developments

Table 134. Ansaldo Energia Basic Information, Single-stage Steam Turbine

Manufacturing Base, Sales Area and Its Competitors

Table 135. Ansaldo Energia Single-stage Steam Turbine Product Portfolios and

Specifications

Table 136. Ansaldo Energia Single-stage Steam Turbine Sales (Units), Revenue (\$

Million), Price (US\$/Unit) and Gross Margin (2019-2024)

Table 137. Ansaldo Energia Main Business

Table 138. Ansaldo Energia Latest Developments

Table 139. Kawasaki Heavy Industries Basic Information, Single-stage Steam Turbine

Manufacturing Base, Sales Area and Its Competitors

Table 140. Kawasaki Heavy Industries Single-stage Steam Turbine Product Portfolios

and Specifications

Table 141. Kawasaki Heavy Industries Single-stage Steam Turbine Sales (Units),

Revenue (\$ Million), Price (US\$/Unit) and Gross Margin (2019-2024)

Table 142. Kawasaki Heavy Industries Main Business



Table 143. Kawasaki Heavy Industries Latest Developments

Table 144. Power Machines Basic Information, Single-stage Steam Turbine

Manufacturing Base, Sales Area and Its Competitors

Table 145. Power Machines Single-stage Steam Turbine Product Portfolios and Specifications

Table 146. Power Machines Single-stage Steam Turbine Sales (Units), Revenue (\$

Million), Price (US\$/Unit) and Gross Margin (2019-2024)

Table 147. Power Machines Main Business

Table 148. Power Machines Latest Developments



List Of Figures

LIST OF FIGURES

- Figure 1. Picture of Single-stage Steam Turbine
- Figure 2. Single-stage Steam Turbine Report Years Considered
- Figure 3. Research Objectives
- Figure 4. Research Methodology
- Figure 5. Research Process and Data Source
- Figure 6. Global Single-stage Steam Turbine Sales Growth Rate 2019-2030 (Units)
- Figure 7. Global Single-stage Steam Turbine Revenue Growth Rate 2019-2030 (\$ Millions)
- Figure 8. Single-stage Steam Turbine Sales by Region (2019, 2023 & 2030) & (\$ Millions)
- Figure 9. Product Picture of Condensing
- Figure 10. Product Picture of Back Pressure
- Figure 11. Product Picture of Others
- Figure 12. Global Single-stage Steam Turbine Sales Market Share by Type in 2023
- Figure 13. Global Single-stage Steam Turbine Revenue Market Share by Type (2019-2024)
- Figure 14. Single-stage Steam Turbine Consumed in Power Station
- Figure 15. Global Single-stage Steam Turbine Market: Power Station (2019-2024) & (Units)
- Figure 16. Single-stage Steam Turbine Consumed in Industrial
- Figure 17. Global Single-stage Steam Turbine Market: Industrial (2019-2024) & (Units)
- Figure 18. Global Single-stage Steam Turbine Sales Market Share by Application (2023)
- Figure 19. Global Single-stage Steam Turbine Revenue Market Share by Application in 2023
- Figure 20. Single-stage Steam Turbine Sales Market by Company in 2023 (Units)
- Figure 21. Global Single-stage Steam Turbine Sales Market Share by Company in 2023
- Figure 22. Single-stage Steam Turbine Revenue Market by Company in 2023 (\$ Million)
- Figure 23. Global Single-stage Steam Turbine Revenue Market Share by Company in 2023
- Figure 24. Global Single-stage Steam Turbine Sales Market Share by Geographic Region (2019-2024)
- Figure 25. Global Single-stage Steam Turbine Revenue Market Share by Geographic Region in 2023
- Figure 26. Americas Single-stage Steam Turbine Sales 2019-2024 (Units)



- Figure 27. Americas Single-stage Steam Turbine Revenue 2019-2024 (\$ Millions)
- Figure 28. APAC Single-stage Steam Turbine Sales 2019-2024 (Units)
- Figure 29. APAC Single-stage Steam Turbine Revenue 2019-2024 (\$ Millions)
- Figure 30. Europe Single-stage Steam Turbine Sales 2019-2024 (Units)
- Figure 31. Europe Single-stage Steam Turbine Revenue 2019-2024 (\$ Millions)
- Figure 32. Middle East & Africa Single-stage Steam Turbine Sales 2019-2024 (Units)
- Figure 33. Middle East & Africa Single-stage Steam Turbine Revenue 2019-2024 (\$ Millions)
- Figure 34. Americas Single-stage Steam Turbine Sales Market Share by Country in 2023
- Figure 35. Americas Single-stage Steam Turbine Revenue Market Share by Country in 2023
- Figure 36. Americas Single-stage Steam Turbine Sales Market Share by Type (2019-2024)
- Figure 37. Americas Single-stage Steam Turbine Sales Market Share by Application (2019-2024)
- Figure 38. United States Single-stage Steam Turbine Revenue Growth 2019-2024 (\$ Millions)
- Figure 39. Canada Single-stage Steam Turbine Revenue Growth 2019-2024 (\$ Millions)
- Figure 40. Mexico Single-stage Steam Turbine Revenue Growth 2019-2024 (\$ Millions)
- Figure 41. Brazil Single-stage Steam Turbine Revenue Growth 2019-2024 (\$ Millions)
- Figure 42. APAC Single-stage Steam Turbine Sales Market Share by Region in 2023
- Figure 43. APAC Single-stage Steam Turbine Revenue Market Share by Regions in 2023
- Figure 44. APAC Single-stage Steam Turbine Sales Market Share by Type (2019-2024)
- Figure 45. APAC Single-stage Steam Turbine Sales Market Share by Application (2019-2024)
- Figure 46. China Single-stage Steam Turbine Revenue Growth 2019-2024 (\$ Millions)
- Figure 47. Japan Single-stage Steam Turbine Revenue Growth 2019-2024 (\$ Millions)
- Figure 48. South Korea Single-stage Steam Turbine Revenue Growth 2019-2024 (\$ Millions)
- Figure 49. Southeast Asia Single-stage Steam Turbine Revenue Growth 2019-2024 (\$ Millions)
- Figure 50. India Single-stage Steam Turbine Revenue Growth 2019-2024 (\$ Millions)
- Figure 51. Australia Single-stage Steam Turbine Revenue Growth 2019-2024 (\$ Millions)
- Figure 52. China Taiwan Single-stage Steam Turbine Revenue Growth 2019-2024 (\$ Millions)
- Figure 53. Europe Single-stage Steam Turbine Sales Market Share by Country in 2023



- Figure 54. Europe Single-stage Steam Turbine Revenue Market Share by Country in 2023
- Figure 55. Europe Single-stage Steam Turbine Sales Market Share by Type (2019-2024)
- Figure 56. Europe Single-stage Steam Turbine Sales Market Share by Application (2019-2024)
- Figure 57. Germany Single-stage Steam Turbine Revenue Growth 2019-2024 (\$ Millions)
- Figure 58. France Single-stage Steam Turbine Revenue Growth 2019-2024 (\$ Millions)
- Figure 59. UK Single-stage Steam Turbine Revenue Growth 2019-2024 (\$ Millions)
- Figure 60. Italy Single-stage Steam Turbine Revenue Growth 2019-2024 (\$ Millions)
- Figure 61. Russia Single-stage Steam Turbine Revenue Growth 2019-2024 (\$ Millions)
- Figure 62. Middle East & Africa Single-stage Steam Turbine Sales Market Share by Country in 2023
- Figure 63. Middle East & Africa Single-stage Steam Turbine Revenue Market Share by Country in 2023
- Figure 64. Middle East & Africa Single-stage Steam Turbine Sales Market Share by Type (2019-2024)
- Figure 65. Middle East & Africa Single-stage Steam Turbine Sales Market Share by Application (2019-2024)
- Figure 66. Egypt Single-stage Steam Turbine Revenue Growth 2019-2024 (\$ Millions)
- Figure 67. South Africa Single-stage Steam Turbine Revenue Growth 2019-2024 (\$ Millions)
- Figure 68. Israel Single-stage Steam Turbine Revenue Growth 2019-2024 (\$ Millions)
- Figure 69. Turkey Single-stage Steam Turbine Revenue Growth 2019-2024 (\$ Millions)
- Figure 70. GCC Country Single-stage Steam Turbine Revenue Growth 2019-2024 (\$ Millions)
- Figure 71. Manufacturing Cost Structure Analysis of Single-stage Steam Turbine in 2023
- Figure 72. Manufacturing Process Analysis of Single-stage Steam Turbine
- Figure 73. Industry Chain Structure of Single-stage Steam Turbine
- Figure 74. Channels of Distribution
- Figure 75. Global Single-stage Steam Turbine Sales Market Forecast by Region (2025-2030)
- Figure 76. Global Single-stage Steam Turbine Revenue Market Share Forecast by Region (2025-2030)
- Figure 77. Global Single-stage Steam Turbine Sales Market Share Forecast by Type (2025-2030)
- Figure 78. Global Single-stage Steam Turbine Revenue Market Share Forecast by Type



(2025-2030)

Figure 79. Global Single-stage Steam Turbine Sales Market Share Forecast by Application (2025-2030)

Figure 80. Global Single-stage Steam Turbine Revenue Market Share Forecast by Application (2025-2030)



I would like to order

Product name: Global Single-stage Steam Turbine Market Growth 2024-2030

Product link: https://marketpublishers.com/r/G9C0EFDEB6E4EN.html

Price: US\$ 3,660.00 (Single User License / Electronic Delivery)

If you want to order Corporate License or Hard Copy, please, contact our Customer

Service:

info@marketpublishers.com

Payment

First name:

To pay by Credit Card (Visa, MasterCard, American Express, PayPal), please, click button on product page https://marketpublishers.com/r/G9C0EFDEB6E4EN.html

To pay by Wire Transfer, please, fill in your contact details in the form below:

Last name:	
Email:	
Company:	
Address:	
City:	
Zip code:	
Country:	
Tel:	
Fax:	
Your message:	
	**All fields are required
	Custumer signature

Please, note that by ordering from marketpublishers.com you are agreeing to our Terms & Conditions at https://marketpublishers.com/docs/terms.html

To place an order via fax simply print this form, fill in the information below and fax the completed form to +44 20 7900 3970