

Global Single Ended IR Heating Lamp Market Growth 2024-2030

https://marketpublishers.com/r/GFF4F4149F96EN.html

Date: November 2024

Pages: 134

Price: US\$ 3,660.00 (Single User License)

ID: GFF4F4149F96EN

Abstracts

The report requires updating with new data and is sent in 48 hours after order is placed.

IR Heating Lamp is a body with a higher temperature which transfers energy to a body with a lower temperature through electromagnetic radiation. Depending on the temperature of the emitting body, the wavelength of the peak of the infrared radiation ranges from 750 nm to 1 mm. No contact or medium between the two bodies is needed for the energy transfer. Single ended means that the lamp has one end that is connected to a power source, while the other end is left open. This is in contrast to double-ended lamps, which have connections at both ends. Single-ended lamps are typically easier to install and replace.

The global Single Ended IR Heating Lamp market size is projected to grow from US\$ million in 2024 to US\$ million in 2030; it is expected to grow at a CAGR of %from 2024 to 2030.

LP Information, Inc. (LPI) 'newest research report, the "Single Ended IR Heating Lamp Industry Forecast" looks at past sales and reviews total world Single Ended IR Heating Lamp sales in 2023, providing a comprehensive analysis by region and market sector of projected Single Ended IR Heating Lamp sales for 2024 through 2030. With Single Ended IR Heating Lamp sales broken down by region, market sector and sub-sector, this report provides a detailed analysis in US\$ millions of the world Single Ended IR Heating Lamp industry.

This Insight Report provides a comprehensive analysis of the global Single Ended IR Heating Lamp landscape and highlights key trends related to product segmentation, company formation, revenue, and market share, latest development, and M&A activity.



This report also analyzes the strategies of leading global companies with a focus on Single Ended IR Heating Lamp portfolios and capabilities, market entry strategies, market positions, and geographic footprints, to better understand these firms' unique position in an accelerating global Single Ended IR Heating Lamp market.

This Insight Report evaluates the key market trends, drivers, and affecting factors shaping the global outlook for Single Ended IR Heating Lamp and breaks down the forecast by Type, by Application, geography, and market size to highlight emerging pockets of opportunity. With a transparent methodology based on hundreds of bottom-up qualitative and quantitative market inputs, this study forecast offers a highly nuanced view of the current state and future trajectory in the global Single Ended IR Heating Lamp.

United States market for Single Ended IR Heating Lamp is estimated to increase from US\$ million in 2023 to US\$ million by 2030, at a CAGR of % from 2024 through 2030.

China market for Single Ended IR Heating Lamp is estimated to increase from US\$ million in 2023 to US\$ million by 2030, at a CAGR of % from 2024 through 2030.

Europe market for Single Ended IR Heating Lamp is estimated to increase from US\$ million in 2023 to US\$ million by 2030, at a CAGR of % from 2024 through 2030.

Global key Single Ended IR Heating Lamp players cover HELIOS QUARTZ, Schunk Group, Svetila, Beurer, Sundear, etc. In terms of revenue, the global two largest companies occupied for a share nearly

% in 2023.

This report presents a comprehensive overview, market shares, and growth opportunities of Single Ended IR Heating Lamp market by product type, application, key manufacturers and key regions and countries.

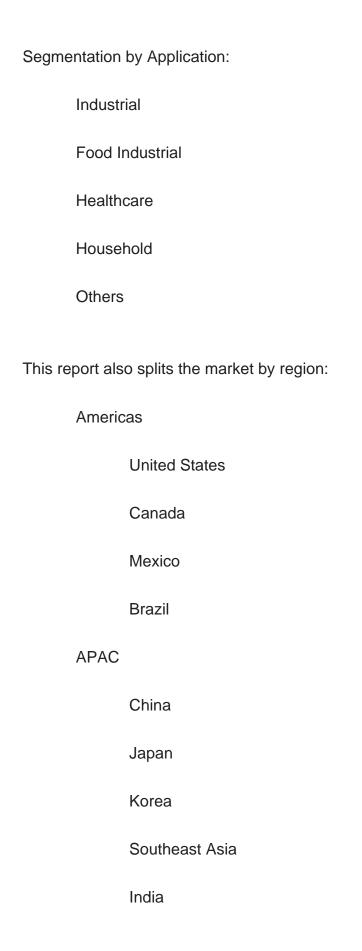
Segmentation by Type:

Near Infrared $(2.5?m \sim 0.7?m)$

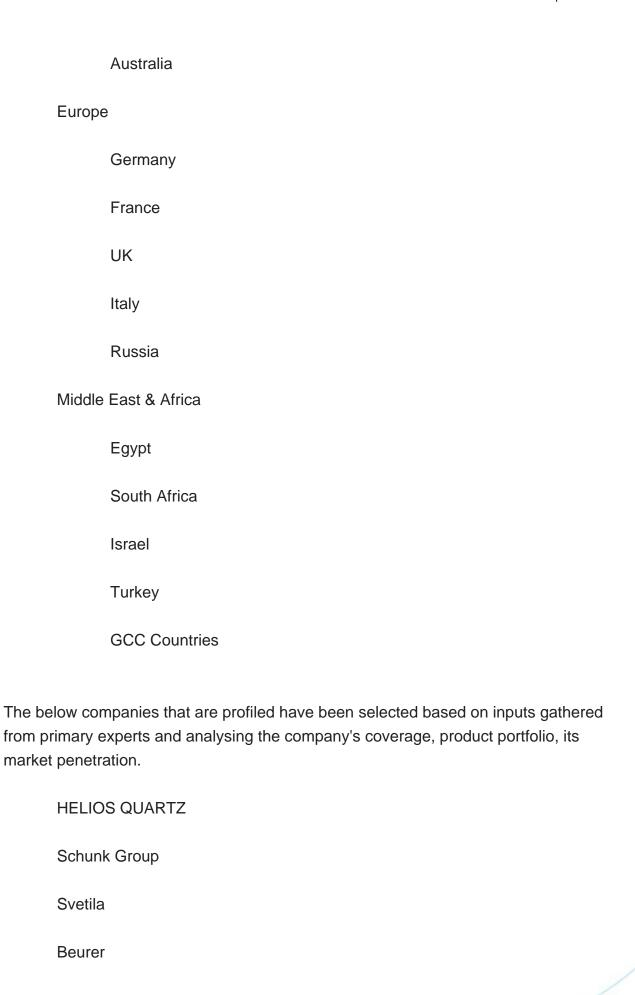
Medium Infrared (25?m ~ 2.5?m)

Far Infrared (500?m ~ 25?m)

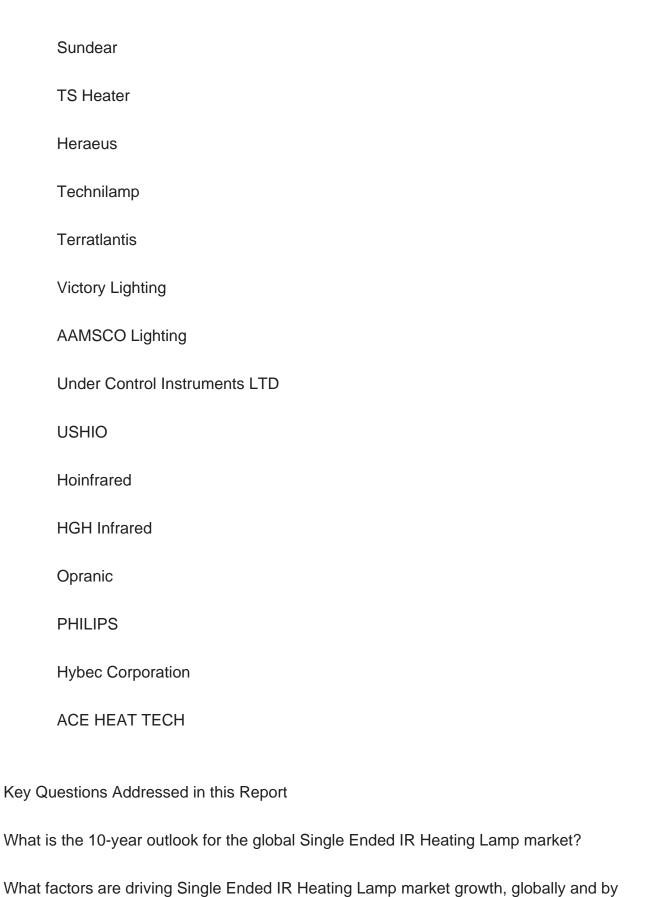












Which technologies are poised for the fastest growth by market and region?

region?



How do Single Ended IR Heating Lamp market opportunities vary by end market size?

How does Single Ended IR Heating Lamp break out by Type, by Application?



Contents

1 SCOPE OF THE REPORT

- 1.1 Market Introduction
- 1.2 Years Considered
- 1.3 Research Objectives
- 1.4 Market Research Methodology
- 1.5 Research Process and Data Source
- 1.6 Economic Indicators
- 1.7 Currency Considered
- 1.8 Market Estimation Caveats

2 EXECUTIVE SUMMARY

- 2.1 World Market Overview
 - 2.1.1 Global Single Ended IR Heating Lamp Annual Sales 2019-2030
- 2.1.2 World Current & Future Analysis for Single Ended IR Heating Lamp by Geographic Region, 2019, 2023 & 2030
- 2.1.3 World Current & Future Analysis for Single Ended IR Heating Lamp by Country/Region, 2019, 2023 & 2030
- 2.2 Single Ended IR Heating Lamp Segment by Type
 - 2.2.1 Near Infrared (2.5?m ~ 0.7?m)
 - 2.2.2 Medium Infrared (25?m ~ 2.5?m)
 - 2.2.3 Far Infrared (500?m ~ 25?m)
- 2.3 Single Ended IR Heating Lamp Sales by Type
- 2.3.1 Global Single Ended IR Heating Lamp Sales Market Share by Type (2019-2024)
- 2.3.2 Global Single Ended IR Heating Lamp Revenue and Market Share by Type (2019-2024)
 - 2.3.3 Global Single Ended IR Heating Lamp Sale Price by Type (2019-2024)
- 2.4 Single Ended IR Heating Lamp Segment by Application
 - 2.4.1 Industrial
 - 2.4.2 Food Industrial
 - 2.4.3 Healthcare
 - 2.4.4 Household
 - 2.4.5 Others
- 2.5 Single Ended IR Heating Lamp Sales by Application
- 2.5.1 Global Single Ended IR Heating Lamp Sale Market Share by Application (2019-2024)



- 2.5.2 Global Single Ended IR Heating Lamp Revenue and Market Share by Application (2019-2024)
 - 2.5.3 Global Single Ended IR Heating Lamp Sale Price by Application (2019-2024)

3 GLOBAL BY COMPANY

- 3.1 Global Single Ended IR Heating Lamp Breakdown Data by Company
 - 3.1.1 Global Single Ended IR Heating Lamp Annual Sales by Company (2019-2024)
- 3.1.2 Global Single Ended IR Heating Lamp Sales Market Share by Company (2019-2024)
- 3.2 Global Single Ended IR Heating Lamp Annual Revenue by Company (2019-2024)
 - 3.2.1 Global Single Ended IR Heating Lamp Revenue by Company (2019-2024)
- 3.2.2 Global Single Ended IR Heating Lamp Revenue Market Share by Company (2019-2024)
- 3.3 Global Single Ended IR Heating Lamp Sale Price by Company
- 3.4 Key Manufacturers Single Ended IR Heating Lamp Producing Area Distribution, Sales Area, Product Type
 - 3.4.1 Key Manufacturers Single Ended IR Heating Lamp Product Location Distribution
 - 3.4.2 Players Single Ended IR Heating Lamp Products Offered
- 3.5 Market Concentration Rate Analysis
 - 3.5.1 Competition Landscape Analysis
 - 3.5.2 Concentration Ratio (CR3, CR5 and CR10) & (2019-2024)
- 3.6 New Products and Potential Entrants
- 3.7 Market M&A Activity & Strategy

4 WORLD HISTORIC REVIEW FOR SINGLE ENDED IR HEATING LAMP BY GEOGRAPHIC REGION

- 4.1 World Historic Single Ended IR Heating Lamp Market Size by Geographic Region (2019-2024)
- 4.1.1 Global Single Ended IR Heating Lamp Annual Sales by Geographic Region (2019-2024)
- 4.1.2 Global Single Ended IR Heating Lamp Annual Revenue by Geographic Region (2019-2024)
- 4.2 World Historic Single Ended IR Heating Lamp Market Size by Country/Region (2019-2024)
- 4.2.1 Global Single Ended IR Heating Lamp Annual Sales by Country/Region (2019-2024)
- 4.2.2 Global Single Ended IR Heating Lamp Annual Revenue by Country/Region



(2019-2024)

- 4.3 Americas Single Ended IR Heating Lamp Sales Growth
- 4.4 APAC Single Ended IR Heating Lamp Sales Growth
- 4.5 Europe Single Ended IR Heating Lamp Sales Growth
- 4.6 Middle East & Africa Single Ended IR Heating Lamp Sales Growth

5 AMERICAS

- 5.1 Americas Single Ended IR Heating Lamp Sales by Country
 - 5.1.1 Americas Single Ended IR Heating Lamp Sales by Country (2019-2024)
- 5.1.2 Americas Single Ended IR Heating Lamp Revenue by Country (2019-2024)
- 5.2 Americas Single Ended IR Heating Lamp Sales by Type (2019-2024)
- 5.3 Americas Single Ended IR Heating Lamp Sales by Application (2019-2024)
- 5.4 United States
- 5.5 Canada
- 5.6 Mexico
- 5.7 Brazil

6 APAC

- 6.1 APAC Single Ended IR Heating Lamp Sales by Region
 - 6.1.1 APAC Single Ended IR Heating Lamp Sales by Region (2019-2024)
 - 6.1.2 APAC Single Ended IR Heating Lamp Revenue by Region (2019-2024)
- 6.2 APAC Single Ended IR Heating Lamp Sales by Type (2019-2024)
- 6.3 APAC Single Ended IR Heating Lamp Sales by Application (2019-2024)
- 6.4 China
- 6.5 Japan
- 6.6 South Korea
- 6.7 Southeast Asia
- 6.8 India
- 6.9 Australia
- 6.10 China Taiwan

7 EUROPE

- 7.1 Europe Single Ended IR Heating Lamp by Country
 - 7.1.1 Europe Single Ended IR Heating Lamp Sales by Country (2019-2024)
 - 7.1.2 Europe Single Ended IR Heating Lamp Revenue by Country (2019-2024)
- 7.2 Europe Single Ended IR Heating Lamp Sales by Type (2019-2024)



- 7.3 Europe Single Ended IR Heating Lamp Sales by Application (2019-2024)
- 7.4 Germany
- 7.5 France
- 7.6 UK
- 7.7 Italy
- 7.8 Russia

8 MIDDLE EAST & AFRICA

- 8.1 Middle East & Africa Single Ended IR Heating Lamp by Country
- 8.1.1 Middle East & Africa Single Ended IR Heating Lamp Sales by Country (2019-2024)
- 8.1.2 Middle East & Africa Single Ended IR Heating Lamp Revenue by Country (2019-2024)
- 8.2 Middle East & Africa Single Ended IR Heating Lamp Sales by Type (2019-2024)
- 8.3 Middle East & Africa Single Ended IR Heating Lamp Sales by Application (2019-2024)
- 8.4 Egypt
- 8.5 South Africa
- 8.6 Israel
- 8.7 Turkey
- 8.8 GCC Countries

9 MARKET DRIVERS, CHALLENGES AND TRENDS

- 9.1 Market Drivers & Growth Opportunities
- 9.2 Market Challenges & Risks
- 9.3 Industry Trends

10 MANUFACTURING COST STRUCTURE ANALYSIS

- 10.1 Raw Material and Suppliers
- 10.2 Manufacturing Cost Structure Analysis of Single Ended IR Heating Lamp
- 10.3 Manufacturing Process Analysis of Single Ended IR Heating Lamp
- 10.4 Industry Chain Structure of Single Ended IR Heating Lamp

11 MARKETING, DISTRIBUTORS AND CUSTOMER

11.1 Sales Channel



- 11.1.1 Direct Channels
- 11.1.2 Indirect Channels
- 11.2 Single Ended IR Heating Lamp Distributors
- 11.3 Single Ended IR Heating Lamp Customer

12 WORLD FORECAST REVIEW FOR SINGLE ENDED IR HEATING LAMP BY GEOGRAPHIC REGION

- 12.1 Global Single Ended IR Heating Lamp Market Size Forecast by Region
 - 12.1.1 Global Single Ended IR Heating Lamp Forecast by Region (2025-2030)
- 12.1.2 Global Single Ended IR Heating Lamp Annual Revenue Forecast by Region (2025-2030)
- 12.2 Americas Forecast by Country (2025-2030)
- 12.3 APAC Forecast by Region (2025-2030)
- 12.4 Europe Forecast by Country (2025-2030)
- 12.5 Middle East & Africa Forecast by Country (2025-2030)
- 12.6 Global Single Ended IR Heating Lamp Forecast by Type (2025-2030)
- 12.7 Global Single Ended IR Heating Lamp Forecast by Application (2025-2030)

13 KEY PLAYERS ANALYSIS

- 13.1 HELIOS QUARTZ
 - 13.1.1 HELIOS QUARTZ Company Information
- 13.1.2 HELIOS QUARTZ Single Ended IR Heating Lamp Product Portfolios and Specifications
- 13.1.3 HELIOS QUARTZ Single Ended IR Heating Lamp Sales, Revenue, Price and Gross Margin (2019-2024)
 - 13.1.4 HELIOS QUARTZ Main Business Overview
 - 13.1.5 HELIOS QUARTZ Latest Developments
- 13.2 Schunk Group
 - 13.2.1 Schunk Group Company Information
- 13.2.2 Schunk Group Single Ended IR Heating Lamp Product Portfolios and Specifications
- 13.2.3 Schunk Group Single Ended IR Heating Lamp Sales, Revenue, Price and Gross Margin (2019-2024)
 - 13.2.4 Schunk Group Main Business Overview
 - 13.2.5 Schunk Group Latest Developments
- 13.3 Svetila
- 13.3.1 Svetila Company Information



- 13.3.2 Svetila Single Ended IR Heating Lamp Product Portfolios and Specifications
- 13.3.3 Svetila Single Ended IR Heating Lamp Sales, Revenue, Price and Gross Margin (2019-2024)
 - 13.3.4 Svetila Main Business Overview
 - 13.3.5 Svetila Latest Developments
- 13.4 Beurer
 - 13.4.1 Beurer Company Information
 - 13.4.2 Beurer Single Ended IR Heating Lamp Product Portfolios and Specifications
- 13.4.3 Beurer Single Ended IR Heating Lamp Sales, Revenue, Price and Gross Margin (2019-2024)
 - 13.4.4 Beurer Main Business Overview
 - 13.4.5 Beurer Latest Developments
- 13.5 Sundear
 - 13.5.1 Sundear Company Information
- 13.5.2 Sundear Single Ended IR Heating Lamp Product Portfolios and Specifications
- 13.5.3 Sundear Single Ended IR Heating Lamp Sales, Revenue, Price and Gross Margin (2019-2024)
 - 13.5.4 Sundear Main Business Overview
 - 13.5.5 Sundear Latest Developments
- 13.6 TS Heater
 - 13.6.1 TS Heater Company Information
 - 13.6.2 TS Heater Single Ended IR Heating Lamp Product Portfolios and Specifications
- 13.6.3 TS Heater Single Ended IR Heating Lamp Sales, Revenue, Price and Gross Margin (2019-2024)
 - 13.6.4 TS Heater Main Business Overview
 - 13.6.5 TS Heater Latest Developments
- 13.7 Heraeus
 - 13.7.1 Heraeus Company Information
 - 13.7.2 Heraeus Single Ended IR Heating Lamp Product Portfolios and Specifications
- 13.7.3 Heraeus Single Ended IR Heating Lamp Sales, Revenue, Price and Gross
- Margin (2019-2024)
 - 13.7.4 Heraeus Main Business Overview
 - 13.7.5 Heraeus Latest Developments
- 13.8 Technilamp
 - 13.8.1 Technilamp Company Information
- 13.8.2 Technilamp Single Ended IR Heating Lamp Product Portfolios and Specifications
- 13.8.3 Technilamp Single Ended IR Heating Lamp Sales, Revenue, Price and Gross Margin (2019-2024)



- 13.8.4 Technilamp Main Business Overview
- 13.8.5 Technilamp Latest Developments
- 13.9 Terratlantis
 - 13.9.1 Terratlantis Company Information
- 13.9.2 Terratlantis Single Ended IR Heating Lamp Product Portfolios and Specifications
- 13.9.3 Terratlantis Single Ended IR Heating Lamp Sales, Revenue, Price and Gross Margin (2019-2024)
 - 13.9.4 Terratlantis Main Business Overview
 - 13.9.5 Terratlantis Latest Developments
- 13.10 Victory Lighting
 - 13.10.1 Victory Lighting Company Information
- 13.10.2 Victory Lighting Single Ended IR Heating Lamp Product Portfolios and Specifications
- 13.10.3 Victory Lighting Single Ended IR Heating Lamp Sales, Revenue, Price and Gross Margin (2019-2024)
 - 13.10.4 Victory Lighting Main Business Overview
 - 13.10.5 Victory Lighting Latest Developments
- 13.11 AAMSCO Lighting
 - 13.11.1 AAMSCO Lighting Company Information
- 13.11.2 AAMSCO Lighting Single Ended IR Heating Lamp Product Portfolios and Specifications
- 13.11.3 AAMSCO Lighting Single Ended IR Heating Lamp Sales, Revenue, Price and Gross Margin (2019-2024)
 - 13.11.4 AAMSCO Lighting Main Business Overview
 - 13.11.5 AAMSCO Lighting Latest Developments
- 13.12 Under Control Instruments LTD
- 13.12.1 Under Control Instruments LTD Company Information
- 13.12.2 Under Control Instruments LTD Single Ended IR Heating Lamp Product Portfolios and Specifications
- 13.12.3 Under Control Instruments LTD Single Ended IR Heating Lamp Sales,
- Revenue, Price and Gross Margin (2019-2024)
 - 13.12.4 Under Control Instruments LTD Main Business Overview
 - 13.12.5 Under Control Instruments LTD Latest Developments
- 13.13 USHIO
 - 13.13.1 USHIO Company Information
 - 13.13.2 USHIO Single Ended IR Heating Lamp Product Portfolios and Specifications
- 13.13.3 USHIO Single Ended IR Heating Lamp Sales, Revenue, Price and Gross Margin (2019-2024)



- 13.13.4 USHIO Main Business Overview
- 13.13.5 USHIO Latest Developments
- 13.14 Hoinfrared
 - 13.14.1 Hoinfrared Company Information
- 13.14.2 Hoinfrared Single Ended IR Heating Lamp Product Portfolios and

Specifications

- 13.14.3 Hoinfrared Single Ended IR Heating Lamp Sales, Revenue, Price and Gross Margin (2019-2024)
 - 13.14.4 Hoinfrared Main Business Overview
 - 13.14.5 Hoinfrared Latest Developments
- 13.15 HGH Infrared
 - 13.15.1 HGH Infrared Company Information
- 13.15.2 HGH Infrared Single Ended IR Heating Lamp Product Portfolios and Specifications
- 13.15.3 HGH Infrared Single Ended IR Heating Lamp Sales, Revenue, Price and Gross Margin (2019-2024)
 - 13.15.4 HGH Infrared Main Business Overview
 - 13.15.5 HGH Infrared Latest Developments
- 13.16 Opranic
- 13.16.1 Opranic Company Information
- 13.16.2 Opranic Single Ended IR Heating Lamp Product Portfolios and Specifications
- 13.16.3 Opranic Single Ended IR Heating Lamp Sales, Revenue, Price and Gross Margin (2019-2024)
 - 13.16.4 Opranic Main Business Overview
 - 13.16.5 Opranic Latest Developments
- **13.17 PHILIPS**
 - 13.17.1 PHILIPS Company Information
 - 13.17.2 PHILIPS Single Ended IR Heating Lamp Product Portfolios and Specifications
- 13.17.3 PHILIPS Single Ended IR Heating Lamp Sales, Revenue, Price and Gross Margin (2019-2024)
 - 13.17.4 PHILIPS Main Business Overview
 - 13.17.5 PHILIPS Latest Developments
- 13.18 Hybec Corporation
 - 13.18.1 Hybec Corporation Company Information
- 13.18.2 Hybec Corporation Single Ended IR Heating Lamp Product Portfolios and Specifications
- 13.18.3 Hybec Corporation Single Ended IR Heating Lamp Sales, Revenue, Price and Gross Margin (2019-2024)
 - 13.18.4 Hybec Corporation Main Business Overview



- 13.18.5 Hybec Corporation Latest Developments
- 13.19 ACE HEAT TECH
 - 13.19.1 ACE HEAT TECH Company Information
- 13.19.2 ACE HEAT TECH Single Ended IR Heating Lamp Product Portfolios and Specifications
- 13.19.3 ACE HEAT TECH Single Ended IR Heating Lamp Sales, Revenue, Price and Gross Margin (2019-2024)
 - 13.19.4 ACE HEAT TECH Main Business Overview
 - 13.19.5 ACE HEAT TECH Latest Developments

14 RESEARCH FINDINGS AND CONCLUSION

LIST OFTABLES

- Table 1. Single Ended IR Heating Lamp Annual Sales CAGR by Geographic Region (2019, 2023 & 2030) & (\$ millions)
- Table 2. Single Ended IR Heating Lamp Annual Sales CAGR by Country/Region (2019, 2023 & 2030) & (\$ millions)
- Table 3. Major Players of Near Infrared (2.5?m ~ 0.7?m)
- Table 4. Major Players of Medium Infrared (25?m ~ 2.5?m)
- Table 5. Major Players of Far Infrared (500?m ~ 25?m)
- Table 6. Global Single Ended IR Heating Lamp Sales by Type (2019-2024) & (K Units)
- Table 7. Global Single Ended IR Heating Lamp Sales Market Share byType (2019-2024)
- Table 8. Global Single Ended IR Heating Lamp Revenue byType (2019-2024) & (\$ million)
- Table 9. Global Single Ended IR Heating Lamp Revenue Market Share byType (2019-2024)
- Table 10. Global Single Ended IR Heating Lamp Sale Price byType (2019-2024) & (US\$/Unit)
- Table 11. Global Single Ended IR Heating Lamp Sale by Application (2019-2024) & (K Units)
- Table 12. Global Single Ended IR Heating Lamp Sale Market Share by Application (2019-2024)
- Table 13. Global Single Ended IR Heating Lamp Revenue by Application (2019-2024) & (\$ million)
- Table 14. Global Single Ended IR Heating Lamp Revenue Market Share by Application (2019-2024)



- Table 15. Global Single Ended IR Heating Lamp Sale Price by Application (2019-2024) & (US\$/Unit)
- Table 16. Global Single Ended IR Heating Lamp Sales by Company (2019-2024) & (K Units)
- Table 17. Global Single Ended IR Heating Lamp Sales Market Share by Company (2019-2024)
- Table 18. Global Single Ended IR Heating Lamp Revenue by Company (2019-2024) & (\$ millions)
- Table 19. Global Single Ended IR Heating Lamp Revenue Market Share by Company (2019-2024)
- Table 20. Global Single Ended IR Heating Lamp Sale Price by Company (2019-2024) & (US\$/Unit)
- Table 21. Key Manufacturers Single Ended IR Heating Lamp Producing Area Distribution and Sales Area
- Table 22. Players Single Ended IR Heating Lamp Products Offered
- Table 23. Single Ended IR Heating Lamp Concentration Ratio (CR3, CR5 and CR10) & (2019-2024)
- Table 24. New Products and Potential Entrants
- Table 25. Market M&A Activity & Strategy
- Table 26. Global Single Ended IR Heating Lamp Sales by Geographic Region (2019-2024) & (K Units)
- Table 27. Global Single Ended IR Heating Lamp Sales Market Share Geographic Region (2019-2024)
- Table 28. Global Single Ended IR Heating Lamp Revenue by Geographic Region (2019-2024) & (\$ millions)
- Table 29. Global Single Ended IR Heating Lamp Revenue Market Share by Geographic Region (2019-2024)
- Table 30. Global Single Ended IR Heating Lamp Sales by Country/Region (2019-2024) & (K Units)
- Table 31. Global Single Ended IR Heating Lamp Sales Market Share by Country/Region (2019-2024)
- Table 32. Global Single Ended IR Heating Lamp Revenue by Country/Region (2019-2024) & (\$ millions)
- Table 33. Global Single Ended IR Heating Lamp Revenue Market Share by Country/Region (2019-2024)
- Table 34. Americas Single Ended IR Heating Lamp Sales by Country (2019-2024) & (K Units)
- Table 35. Americas Single Ended IR Heating Lamp Sales Market Share by Country (2019-2024)



- Table 36. Americas Single Ended IR Heating Lamp Revenue by Country (2019-2024) & (\$ millions)
- Table 37. Americas Single Ended IR Heating Lamp Sales byType (2019-2024) & (K Units)
- Table 38. Americas Single Ended IR Heating Lamp Sales by Application (2019-2024) & (K Units)
- Table 39. APAC Single Ended IR Heating Lamp Sales by Region (2019-2024) & (K Units)
- Table 40. APAC Single Ended IR Heating Lamp Sales Market Share by Region (2019-2024)
- Table 41. APAC Single Ended IR Heating Lamp Revenue by Region (2019-2024) & (\$ millions)
- Table 42. APAC Single Ended IR Heating Lamp Sales byType (2019-2024) & (K Units)
- Table 43. APAC Single Ended IR Heating Lamp Sales by Application (2019-2024) & (K Units)
- Table 44. Europe Single Ended IR Heating Lamp Sales by Country (2019-2024) & (K Units)
- Table 45. Europe Single Ended IR Heating Lamp Revenue by Country (2019-2024) & (\$ millions)
- Table 46. Europe Single Ended IR Heating Lamp Sales byType (2019-2024) & (K Units)
- Table 47. Europe Single Ended IR Heating Lamp Sales by Application (2019-2024) & (K Units)
- Table 48. Middle East & Africa Single Ended IR Heating Lamp Sales by Country (2019-2024) & (K Units)
- Table 49. Middle East & Africa Single Ended IR Heating Lamp Revenue Market Share by Country (2019-2024)
- Table 50. Middle East & Africa Single Ended IR Heating Lamp Sales byType (2019-2024) & (K Units)
- Table 51. Middle East & Africa Single Ended IR Heating Lamp Sales by Application (2019-2024) & (K Units)
- Table 52. Key Market Drivers & Growth Opportunities of Single Ended IR Heating Lamp
- Table 53. Key Market Challenges & Risks of Single Ended IR Heating Lamp
- Table 54. Key IndustryTrends of Single Ended IR Heating Lamp
- Table 55. Single Ended IR Heating Lamp Raw Material
- Table 56. Key Suppliers of Raw Materials
- Table 57. Single Ended IR Heating Lamp Distributors List
- Table 58. Single Ended IR Heating Lamp Customer List
- Table 59. Global Single Ended IR Heating Lamp SalesForecast by Region (2025-2030) & (K Units)



Table 60. Global Single Ended IR Heating Lamp RevenueForecast by Region (2025-2030) & (\$ millions)

Table 61. Americas Single Ended IR Heating Lamp SalesForecast by Country (2025-2030) & (K Units)

Table 62. Americas Single Ended IR Heating Lamp Annual RevenueForecast by Country (2025-2030) & (\$ millions)

Table 63. APAC Single Ended IR Heating Lamp SalesForecast by Region (2025-2030) & (K Units)

Table 64. APAC Single Ended IR Heating Lamp Annual RevenueForecast by Region (2025-2030) & (\$ millions)

Table 65. Europe Single Ended IR Heating Lamp SalesForecast by Country (2025-2030) & (K Units)

Table 66. Europe Single Ended IR Heating Lamp RevenueForecast by Country (2025-2030) & (\$ millions)

Table 67. Middle East & Africa Single Ended IR Heating Lamp SalesForecast by Country (2025-2030) & (K Units)

Table 68. Middle East & Africa Single Ended IR Heating Lamp RevenueForecast by Country (2025-2030) & (\$ millions)

Table 69. Global Single Ended IR Heating Lamp SalesForecast byType (2025-2030) & (K Units)

Table 70. Global Single Ended IR Heating Lamp RevenueForecast byType (2025-2030) & (\$ millions)

Table 71. Global Single Ended IR Heating Lamp SalesForecast by Application (2025-2030) & (K Units)

Table 72. Global Single Ended IR Heating Lamp RevenueForecast by Application (2025-2030) & (\$ millions)

Table 73. HELIOS QUARTZ Basic Information, Single Ended IR Heating Lamp Manufacturing Base, Sales Area and Its Competitors

Table 74. HELIOS QUARTZ Single Ended IR Heating Lamp Product Portfolios and Specifications

Table 75. HELIOS QUARTZ Single Ended IR Heating Lamp Sales (K Units), Revenue (\$ Million), Price (US\$/Unit) and Gross Margin (2019-2024)

Table 76. HELIOS QUARTZ Main Business

Table 77. HELIOS QUARTZ Latest Developments

Table 78. Schunk Group Basic Information, Single Ended IR Heating Lamp

Manufacturing Base, Sales Area and Its Competitors

Table 79. Schunk Group Single Ended IR Heating Lamp Product Portfolios and Specifications

Table 80. Schunk Group Single Ended IR Heating Lamp Sales (K Units), Revenue (\$



Million), Price (US\$/Unit) and Gross Margin (2019-2024)

Table 81. Schunk Group Main Business

Table 82. Schunk Group Latest Developments

Table 83. Svetila Basic Information, Single Ended IR Heating Lamp Manufacturing

Base, Sales Area and Its Competitors

Table 84. Svetila Single Ended IR Heating Lamp Product Portfolios and Specifications

Table 85. Svetila Single Ended IR Heating Lamp Sales (K Units), Revenue (\$ Million),

Price (US\$/Unit) and Gross Margin (2019-2024)

Table 86. Svetila Main Business

Table 87. Svetila Latest Developments

Table 88. Beurer Basic Information, Single Ended IR Heating Lamp Manufacturing

Base, Sales Area and Its Competitors

Table 89. Beurer Single Ended IR Heating Lamp Product Portfolios and Specifications

Table 90. Beurer Single Ended IR Heating Lamp Sales (K Units), Revenue (\$ Million),

Price (US\$/Unit) and Gross Margin (2019-2024)

Table 91. Beurer Main Business

Table 92. Beurer Latest Developments

Table 93. Sundear Basic Information, Single Ended IR Heating Lamp Manufacturing

Base, Sales Area and Its Competitors

Table 94. Sundear Single Ended IR Heating Lamp Product Portfolios and Specifications

Table 95. Sundear Single Ended IR Heating Lamp Sales (K Units), Revenue (\$ Million),

Price (US\$/Unit) and Gross Margin (2019-2024)

Table 96. Sundear Main Business

Table 97. Sundear Latest Developments

Table 98.TS Heater Basic Information, Single Ended IR Heating Lamp Manufacturing

Base, Sales Area and Its Competitors

Table 99.TS Heater Single Ended IR Heating Lamp Product Portfolios and

Specifications

Table 100.TS Heater Single Ended IR Heating Lamp Sales (K Units), Revenue (\$

Million), Price (US\$/Unit) and Gross Margin (2019-2024)

Table 101.TS Heater Main Business

Table 102.TS Heater Latest Developments

Table 103. Heraeus Basic Information, Single Ended IR Heating Lamp Manufacturing

Base, Sales Area and Its Competitors

Table 104. Heraeus Single Ended IR Heating Lamp Product Portfolios and

Specifications

Table 105. Heraeus Single Ended IR Heating Lamp Sales (K Units), Revenue (\$

Million), Price (US\$/Unit) and Gross Margin (2019-2024)

Table 106. Heraeus Main Business



Table 107. Heraeus Latest Developments

Table 108.Technilamp Basic Information, Single Ended IR Heating Lamp Manufacturing Base, Sales Area and Its Competitors

Table 109.Technilamp Single Ended IR Heating Lamp Product Portfolios and Specifications

Table 110.Technilamp Single Ended IR Heating Lamp Sales (K Units), Revenue (\$ Million), Price (US\$/Unit) and Gross Margin (2019-2024)

Table 111. Technilamp Main Business

Table 112. Technilamp Latest Developments

Table 113.Terratlantis Basic Information, Single Ended IR Heating Lamp Manufacturing Base, Sales Area and Its Competitors

Table 114.Terratlantis Single Ended IR Heating Lamp Product Portfolios and Specifications

Table 115.Terratlantis Single Ended IR Heating Lamp Sales (K Units), Revenue (\$ Million), Price (US\$/Unit) and Gross Margin (2019-2024)

Table 116. Terratlantis Main Business

Table 117. Terratlantis Latest Developments

Table 118. Victory Lighting Basic Information, Single Ended IR Heating Lamp Manufacturing Base, Sales Area and Its Competitors

Table 119. Victory Lighting Single Ended IR Heating Lamp Product Portfolios and Specifications

Table 120. Victory Lighting Single Ended IR Heating Lamp Sales (K Units), Revenue (\$ Million), Price (US\$/Unit) and Gross Margin (2019-2024)

Table 121. Victory Lighting Main Business

Table 122. Victory Lighting Latest Developments

Table 123. AAMSCO Lighting Basic Information, Single Ended IR Heating Lamp Manufacturing Base, Sales Area and Its Competitors

Table 124. AAMSCO Lighting Single Ended IR Heating Lamp Product Portfolios and Specifications

Table 125. AAMSCO Lighting Single Ended IR Heating Lamp Sales (K Units), Revenue (\$ Million), Price (US\$/Unit) and Gross Margin (2019-2024)

Table 126. AAMSCO Lighting Main Business

Table 127. AAMSCO Lighting Latest Developments

Table 128. Under Control Instruments LTD Basic Information, Single Ended IR Heating Lamp Manufacturing Base, Sales Area and Its Competitors

Table 129. Under Control Instruments LTD Single Ended IR Heating Lamp Product Portfolios and Specifications

Table 130. Under Control Instruments LTD Single Ended IR Heating Lamp Sales (K Units), Revenue (\$ Million), Price (US\$/Unit) and Gross Margin (2019-2024)



Table 131. Under Control Instruments LTD Main Business

Table 132. Under Control Instruments LTD Latest Developments

Table 133. USHIO Basic Information, Single Ended IR Heating Lamp Manufacturing

Base, Sales Area and Its Competitors

Table 134. USHIO Single Ended IR Heating Lamp Product Portfolios and Specifications

Table 135. USHIO Single Ended IR Heating Lamp Sales (K Units), Revenue (\$ Million),

Price (US\$/Unit) and Gross Margin (2019-2024)

Table 136. USHIO Main Business

Table 137. USHIO Latest Developments

Table 138. Hoinfrared Basic Information, Single Ended IR Heating Lamp Manufacturing

Base, Sales Area and Its Competitors

Table 139. Hoinfrared Single Ended IR Heating Lamp Product Portfolios and

Specifications

Table 140. Hoinfrared Single Ended IR Heating Lamp Sales (K Units), Revenue (\$

Million), Price (US\$/Unit) and Gross Margin (2019-2024)

Table 141. Hoinfrared Main Business

Table 142. Hoinfrared Latest Developments

Table 143. HGH Infrared Basic Information, Single Ended IR Heating Lamp

Manufacturing Base, Sales Area and Its Competitors

Table 144. HGH Infrared Single Ended IR Heating Lamp Product Portfolios and

Specifications

Table 145. HGH Infrared Single Ended IR Heating Lamp Sales (K Units), Revenue (\$

Million), Price (US\$/Unit) and Gross Margin (2019-2024)

Table 146. HGH Infrared Main Business

Table 147. HGH Infrared Latest Developments

Table 148. Opranic Basic Information, Single Ended IR Heating Lamp Manufacturing

Base, Sales Area and Its Competitors

Table 149. Opranic Single Ended IR Heating Lamp Product Portfolios and

Specifications

Table 150. Opranic Single Ended IR Heating Lamp Sales (K Units), Revenue (\$ Million),

Price (US\$/Unit) and Gross Margin (2019-2024)

Table 151. Opranic Main Business

Table 152. Opranic Latest Developments

Table 153. PHILIPS Basic Information, Single Ended IR Heating Lamp Manufacturing

Base, Sales Area and Its Competitors

Table 154. PHILIPS Single Ended IR Heating Lamp Product Portfolios and

Specifications

Table 155. PHILIPS Single Ended IR Heating Lamp Sales (K Units), Revenue (\$

Million), Price (US\$/Unit) and Gross Margin (2019-2024)



Table 156. PHILIPS Main Business

Table 157. PHILIPS Latest Developments

Table 158. Hybec Corporation Basic Information, Single Ended IR Heating Lamp

Manufacturing Base, Sales Area and Its Competitors

Table 159. Hybec Corporation Single Ended IR Heating Lamp Product Portfolios and Specifications

Table 160. Hybec Corporation Single Ended IR Heating Lamp Sales (K Units), Revenue (\$ Million), Price (US\$/Unit) and Gross Margin (2019-2024)

Table 161. Hybec Corporation Main Business

Table 162. Hybec Corporation Latest Developments

Table 163. ACE HEATTECH Basic Information, Single Ended IR Heating Lamp

Manufacturing Base, Sales Area and Its Competitors

Table 164. ACE HEATTECH Single Ended IR Heating Lamp Product Portfolios and Specifications

Table 165. ACE HEATTECH Single Ended IR Heating Lamp Sales (K Units), Revenue (\$ Million), Price (US\$/Unit) and Gross Margin (2019-2024)

Table 166. ACE HEATTECH Main Business

Table 167. ACE HEATTECH Latest Developments

LIST OFFIGURES

- Figure 1. Picture of Single Ended IR Heating Lamp
- Figure 2. Single Ended IR Heating Lamp Report Years Considered
- Figure 3. Research Objectives
- Figure 4. Research Methodology
- Figure 5. Research Process and Data Source
- Figure 6. Global Single Ended IR Heating Lamp Sales Growth Rate 2019-2030 (K Units)
- Figure 7. Global Single Ended IR Heating Lamp Revenue Growth Rate 2019-2030 (\$ millions)
- Figure 8. Single Ended IR Heating Lamp Sales by Geographic Region (2019, 2023 & 2030) & (\$ millions)
- Figure 9. Single Ended IR Heating Lamp Sales Market Share by Country/Region (2023)
- Figure 10. Single Ended IR Heating Lamp Sales Market Share by Country/Region (2019, 2023 & 2030)
- Figure 11. Product Picture of Near Infrared (2.5?m ~ 0.7?m)
- Figure 12. Product Picture of Medium Infrared (25?m ~ 2.5?m)



- Figure 13. Product Picture of Far Infrared (500?m ~ 25?m)
- Figure 14. Global Single Ended IR Heating Lamp Sales Market Share by Type in 2023
- Figure 15. Global Single Ended IR Heating Lamp Revenue Market Share byType (2019-2024)
- Figure 16. Single Ended IR Heating Lamp Consumed in Industrial
- Figure 17. Global Single Ended IR Heating Lamp Market: Industrial (2019-2024) & (K Units)
- Figure 18. Single Ended IR Heating Lamp Consumed in Food Industrial
- Figure 19. Global Single Ended IR Heating Lamp Market:Food Industrial (2019-2024) & (K Units)
- Figure 20. Single Ended IR Heating Lamp Consumed in Healthcare
- Figure 21. Global Single Ended IR Heating Lamp Market: Healthcare (2019-2024) & (K Units)
- Figure 22. Single Ended IR Heating Lamp Consumed in Household
- Figure 23. Global Single Ended IR Heating Lamp Market: Household (2019-2024) & (K Units)
- Figure 24. Single Ended IR Heating Lamp Consumed in Others
- Figure 25. Global Single Ended IR Heating Lamp Market: Others (2019-2024) & (K Units)
- Figure 26. Global Single Ended IR Heating Lamp Sale Market Share by Application (2023)
- Figure 27. Global Single Ended IR Heating Lamp Revenue Market Share by Application in 2023
- Figure 28. Single Ended IR Heating Lamp Sales by Company in 2023 (K Units)
- Figure 29. Global Single Ended IR Heating Lamp Sales Market Share by Company in 2023
- Figure 30. Single Ended IR Heating Lamp Revenue by Company in 2023 (\$ millions)
- Figure 31. Global Single Ended IR Heating Lamp Revenue Market Share by Company in 2023
- Figure 32. Global Single Ended IR Heating Lamp Sales Market Share by Geographic Region (2019-2024)
- Figure 33. Global Single Ended IR Heating Lamp Revenue Market Share by Geographic Region in 2023
- Figure 34. Americas Single Ended IR Heating Lamp Sales 2019-2024 (K Units)
- Figure 35. Americas Single Ended IR Heating Lamp Revenue 2019-2024 (\$ millions)
- Figure 36. APAC Single Ended IR Heating Lamp Sales 2019-2024 (K Units)
- Figure 37. APAC Single Ended IR Heating Lamp Revenue 2019-2024 (\$ millions)
- Figure 38. Europe Single Ended IR Heating Lamp Sales 2019-2024 (K Units)
- Figure 39. Europe Single Ended IR Heating Lamp Revenue 2019-2024 (\$ millions)



- Figure 40. Middle East & Africa Single Ended IR Heating Lamp Sales 2019-2024 (K Units)
- Figure 41. Middle East & Africa Single Ended IR Heating Lamp Revenue 2019-2024 (\$ millions)
- Figure 42. Americas Single Ended IR Heating Lamp Sales Market Share by Country in 2023
- Figure 43. Americas Single Ended IR Heating Lamp Revenue Market Share by Country (2019-2024)
- Figure 44. Americas Single Ended IR Heating Lamp Sales Market Share byType (2019-2024)
- Figure 45. Americas Single Ended IR Heating Lamp Sales Market Share by Application (2019-2024)
- Figure 46. United States Single Ended IR Heating Lamp Revenue Growth 2019-2024 (\$ millions)
- Figure 47. Canada Single Ended IR Heating Lamp Revenue Growth 2019-2024 (\$ millions)
- Figure 48. Mexico Single Ended IR Heating Lamp Revenue Growth 2019-2024 (\$ millions)
- Figure 49. Brazil Single Ended IR Heating Lamp Revenue Growth 2019-2024 (\$ millions)
- Figure 50. APAC Single Ended IR Heating Lamp Sales Market Share by Region in 2023 Figure 51. APAC Single Ended IR Heating Lamp Revenue Market Share by Region (2019-2024)
- Figure 52. APAC Single Ended IR Heating Lamp Sales Market Share byType (2019-2024)
- Figure 53. APAC Single Ended IR Heating Lamp Sales Market Share by Application (2019-2024)
- Figure 54. China Single Ended IR Heating Lamp Revenue Growth 2019-2024 (\$ millions)
- Figure 55. Japan Single Ended IR Heating Lamp Revenue Growth 2019-2024 (\$ millions)
- Figure 56. South Korea Single Ended IR Heating Lamp Revenue Growth 2019-2024 (\$ millions)
- Figure 57. Southeast Asia Single Ended IR Heating Lamp Revenue Growth 2019-2024 (\$ millions)
- Figure 58. India Single Ended IR Heating Lamp Revenue Growth 2019-2024 (\$ millions)
- Figure 59. Australia Single Ended IR Heating Lamp Revenue Growth 2019-2024 (\$ millions)
- Figure 60. ChinaTaiwan Single Ended IR Heating Lamp Revenue Growth 2019-2024 (\$



millions)

Figure 61. Europe Single Ended IR Heating Lamp Sales Market Share by Country in 2023

Figure 62. Europe Single Ended IR Heating Lamp Revenue Market Share by Country (2019-2024)

Figure 63. Europe Single Ended IR Heating Lamp Sales Market Share byType (2019-2024)

Figure 64. Europe Single Ended IR Heating Lamp Sales Market Share by Application (2019-2024)

Figure 65. Germany Single Ended IR Heating Lamp Revenue Growth 2019-2024 (\$ millions)

Figure 66.France Single Ended IR Heating Lamp Revenue Growth 2019-2024 (\$ millions)

Figure 67. UK Single Ended IR Heating Lamp Revenue Growth 2019-2024 (\$ millions)

Figure 68. Italy Single Ended IR Heating Lamp Revenue Growth 2019-2024 (\$ millions)

Figure 69. Russia Single Ended IR Heating Lamp Revenue Growth 2019-2024 (\$ millions)

Figure 70. Middle East & Africa Single Ended IR Heating Lamp Sales Market Share by Country (2019-2024)

Figure 71. Middle East & Africa Single Ended IR Heating Lamp Sales Market Share byType (2019-2024)

Figure 72. Middle East & Africa Single Ended IR Heating Lamp Sales Market Share by Application (2019-2024)

Figure 73. Egypt Single Ended IR Heating Lamp Revenue Growth 2019-2024 (\$ millions)

Figure 74. South Africa Single Ended IR Heating Lamp Revenue Growth 2019-2024 (\$ millions)

Figure 75. Israel Single Ended IR Heating Lamp Revenue Growth 2019-2024 (\$ millions)

Figure 76.Turkey Single Ended IR Heating Lamp Revenue Growth 2019-2024 (\$ millions)

Figure 77. GCC Countries Single Ended IR Heating Lamp Revenue Growth 2019-2024 (\$ millions)

Figure 78. Manufacturing Cost Structure Analysis of Single Ended IR Heating Lamp in 2023

Figure 79. Manufacturing Process Analysis of Single Ended IR Heating Lamp

Figure 80. Industry Chain Structure of Single Ended IR Heating Lamp

Figure 81. Channels of Distribution

Figure 82. Global Single Ended IR Heating Lamp Sales MarketForecast by Region



(2025-2030)

Figure 83. Global Single Ended IR Heating Lamp Revenue Market ShareForecast by Region (2025-2030)

Figure 84. Global Single Ended IR Heating Lamp Sales Market ShareForecast byType (2025-2030)

Figure 85. Global Single Ended IR Heating Lamp Revenue Market ShareForecast byType (2025-2030)

Figure 86. Global Single Ended IR Heating Lamp Sales Market ShareForecast by Application (2025-2030)

Figure 87. Global Single Ended IR Heating Lamp Revenue Market ShareForecast by Application (2025-2030)



I would like to order

Product name: Global Single Ended IR Heating Lamp Market Growth 2024-2030

Product link: https://marketpublishers.com/r/GFF4F4149F96EN.html

Price: US\$ 3,660.00 (Single User License / Electronic Delivery)

If you want to order Corporate License or Hard Copy, please, contact our Customer

Service:

info@marketpublishers.com

Payment

First name:

To pay by Credit Card (Visa, MasterCard, American Express, PayPal), please, click button on product page https://marketpublishers.com/r/GFF4F4149F96EN.html

To pay by Wire Transfer, please, fill in your contact details in the form below:

Last name:	
Email:	
Company:	
Address:	
City:	
Zip code:	
Country:	
Tel:	
Fax:	
Your message:	
	**All fields are required
	Custumer signature

& Conditions at https://marketpublishers.com/docs/terms.html

To place an order via fax simply print this form, fill in the information below and fax the completed form to +44 20 7900 3970

Please, note that by ordering from marketpublishers.com you are agreeing to our Terms