

# Global Silicone Dolls Market Growth 2024-2030

https://marketpublishers.com/r/G5AECA4264EAEN.html

Date: January 2024

Pages: 116

Price: US\$ 3,660.00 (Single User License)

ID: G5AECA4264EAEN

# **Abstracts**

The report requires updating with new data and is sent in 48 hours after order is placed.

According to our LPI (LP Information) latest study, the global Silicone Dolls market size was valued at US\$ 43 million in 2023. With growing demand in downstream market, the Silicone Dolls is forecast to a readjusted size of US\$ 57 million by 2030 with a CAGR of 4.1% during review period.

The research report highlights the growth potential of the global Silicone Dolls market. Silicone Dolls are expected to show stable growth in the future market. However, product differentiation, reducing costs, and supply chain optimization remain crucial for the widespread adoption of Silicone Dolls. Market players need to invest in research and development, forge strategic partnerships, and align their offerings with evolving consumer preferences to capitalize on the immense opportunities presented by the Silicone Dolls market.

The main manufacturers of Global Silicone Dolls include Orient Industry, Abyss Creations, 4woods, etc. These top three manufacturers hold a market share about 75%. China is the leading production region in the world, accounting for about 55% of the market share; followed by North America and Japan.

#### Key Features:

The report on Silicone Dolls market reflects various aspects and provide valuable insights into the industry.

Market Size and Growth: The research report provide an overview of the current size and growth of the Silicone Dolls market. It may include historical data, market segmentation by Type (e.g., Silicone Doll, TPE Body and Silicone Head), and regional



#### breakdowns.

Market Drivers and Challenges: The report can identify and analyse the factors driving the growth of the Silicone Dolls market, such as government regulations, environmental concerns, technological advancements, and changing consumer preferences. It can also highlight the challenges faced by the industry, including infrastructure limitations, range anxiety, and high upfront costs.

Competitive Landscape: The research report provides analysis of the competitive landscape within the Silicone Dolls market. It includes profiles of key players, their market share, strategies, and product offerings. The report can also highlight emerging players and their potential impact on the market.

Technological Developments: The research report can delve into the latest technological developments in the Silicone Dolls industry. This include advancements in Silicone Dolls technology, Silicone Dolls new entrants, Silicone Dolls new investment, and other innovations that are shaping the future of Silicone Dolls.

Downstream Procumbent Preference: The report can shed light on customer procumbent behaviour and adoption trends in the Silicone Dolls market. It includes factors influencing customer 'purchasing decisions, preferences for Silicone Dolls product.

Government Policies and Incentives: The research report analyse the impact of government policies and incentives on the Silicone Dolls market. This may include an assessment of regulatory frameworks, subsidies, tax incentives, and other measures aimed at promoting Silicone Dolls market. The report also evaluates the effectiveness of these policies in driving market growth.

Environmental Impact and Sustainability: The research report assess the environmental impact and sustainability aspects of the Silicone Dolls market.

Market Forecasts and Future Outlook: Based on the analysis conducted, the research report provide market forecasts and outlook for the Silicone Dolls industry. This includes projections of market size, growth rates, regional trends, and predictions on technological advancements and policy developments.

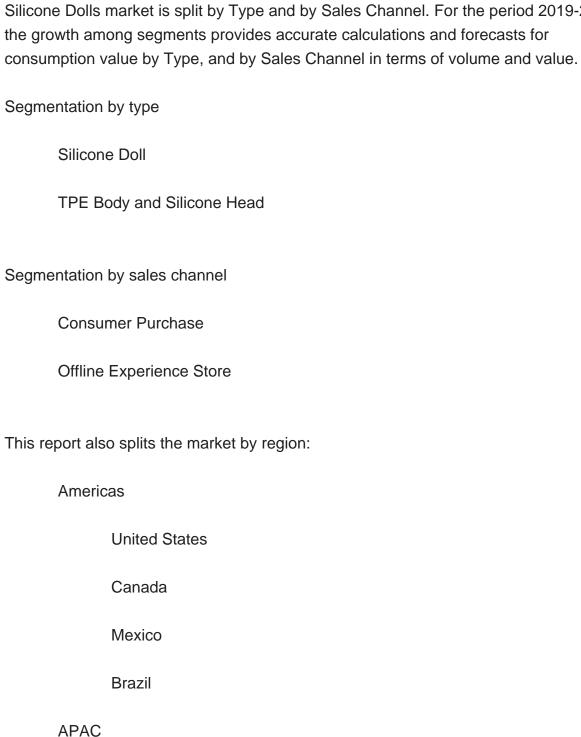
Recommendations and Opportunities: The report conclude with recommendations for industry stakeholders, policymakers, and investors. It highlights potential opportunities



for market players to capitalize on emerging trends, overcome challenges, and contribute to the growth and development of the Silicone Dolls market.

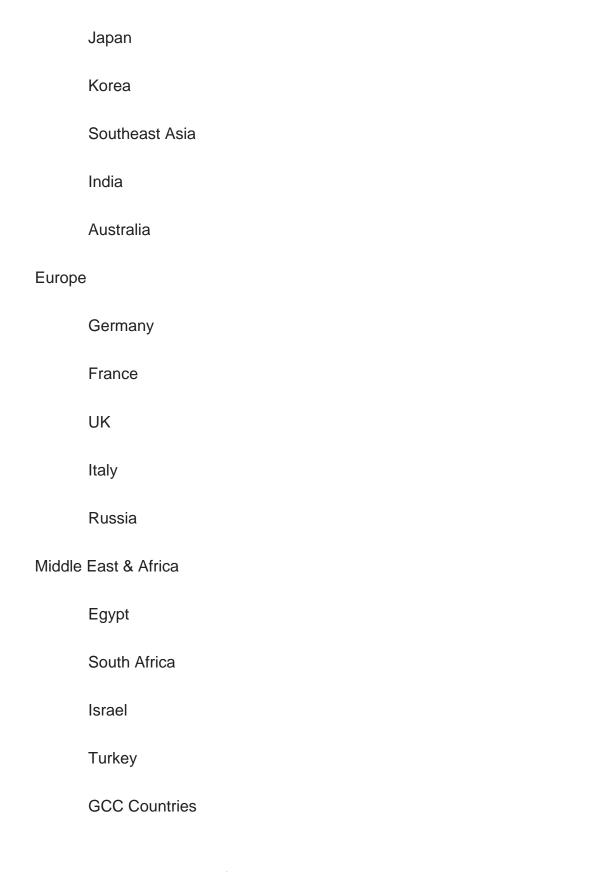
Market Segmentation:

Silicone Dolls market is split by Type and by Sales Channel. For the period 2019-2030,



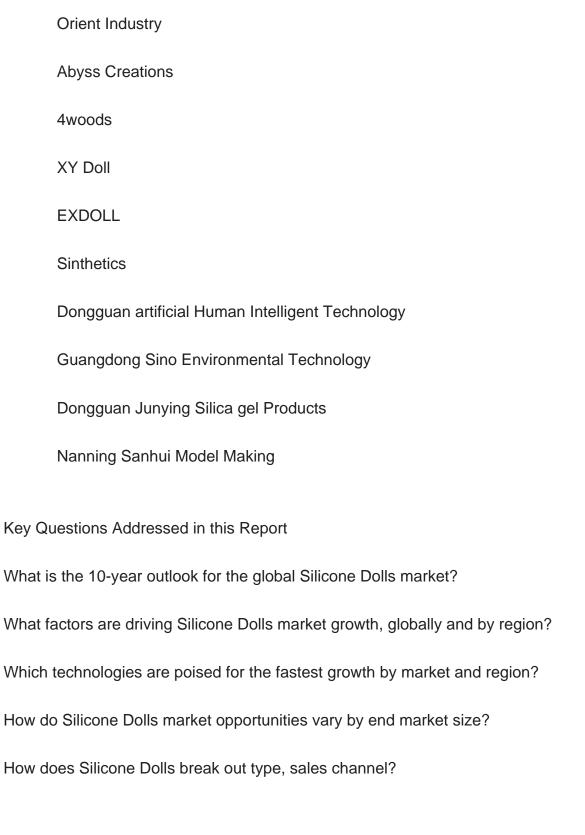
China





The below companies that are profiled have been selected based on inputs gathered from primary experts and analyzing the company's coverage, product portfolio, its market penetration.







# **Contents**

#### 1 SCOPE OF THE REPORT

- 1.1 Market Introduction
- 1.2 Years Considered
- 1.3 Research Objectives
- 1.4 Market Research Methodology
- 1.5 Research Process and Data Source
- 1.6 Economic Indicators
- 1.7 Currency Considered
- 1.8 Market Estimation Caveats

#### **2 EXECUTIVE SUMMARY**

- 2.1 World Market Overview
  - 2.1.1 Global Silicone Dolls Annual Sales 2019-2030
- 2.1.2 World Current & Future Analysis for Silicone Dolls by Geographic Region, 2019, 2023 & 2030
- 2.1.3 World Current & Future Analysis for Silicone Dolls by Country/Region, 2019, 2023 & 2030
- 2.2 Silicone Dolls Segment by Type
  - 2.2.1 Silicone Doll
  - 2.2.2 TPE Body and Silicone Head
- 2.3 Silicone Dolls Sales by Type
  - 2.3.1 Global Silicone Dolls Sales Market Share by Type (2019-2024)
  - 2.3.2 Global Silicone Dolls Revenue and Market Share by Type (2019-2024)
  - 2.3.3 Global Silicone Dolls Sale Price by Type (2019-2024)
- 2.4 Silicone Dolls Segment by Sales Channel
  - 2.4.1 Consumer Purchase
  - 2.4.2 Offline Experience Store
- 2.5 Silicone Dolls Sales by Sales Channel
  - 2.5.1 Global Silicone Dolls Sale Market Share by Sales Channel (2019-2024)
  - 2.5.2 Global Silicone Dolls Revenue and Market Share by Sales Channel (2019-2024)
  - 2.5.3 Global Silicone Dolls Sale Price by Sales Channel (2019-2024)

#### **3 GLOBAL SILICONE DOLLS BY COMPANY**

3.1 Global Silicone Dolls Breakdown Data by Company



- 3.1.1 Global Silicone Dolls Annual Sales by Company (2019-2024)
- 3.1.2 Global Silicone Dolls Sales Market Share by Company (2019-2024)
- 3.2 Global Silicone Dolls Annual Revenue by Company (2019-2024)
  - 3.2.1 Global Silicone Dolls Revenue by Company (2019-2024)
  - 3.2.2 Global Silicone Dolls Revenue Market Share by Company (2019-2024)
- 3.3 Global Silicone Dolls Sale Price by Company
- 3.4 Key Manufacturers Silicone Dolls Producing Area Distribution, Sales Area, Product Type
  - 3.4.1 Key Manufacturers Silicone Dolls Product Location Distribution
  - 3.4.2 Players Silicone Dolls Products Offered
- 3.5 Market Concentration Rate Analysis
  - 3.5.1 Competition Landscape Analysis
  - 3.5.2 Concentration Ratio (CR3, CR5 and CR10) & (2019-2024)
- 3.6 New Products and Potential Entrants
- 3.7 Mergers & Acquisitions, Expansion

#### 4 WORLD HISTORIC REVIEW FOR SILICONE DOLLS BY GEOGRAPHIC REGION

- 4.1 World Historic Silicone Dolls Market Size by Geographic Region (2019-2024)
  - 4.1.1 Global Silicone Dolls Annual Sales by Geographic Region (2019-2024)
  - 4.1.2 Global Silicone Dolls Annual Revenue by Geographic Region (2019-2024)
- 4.2 World Historic Silicone Dolls Market Size by Country/Region (2019-2024)
  - 4.2.1 Global Silicone Dolls Annual Sales by Country/Region (2019-2024)
- 4.2.2 Global Silicone Dolls Annual Revenue by Country/Region (2019-2024)
- 4.3 Americas Silicone Dolls Sales Growth
- 4.4 APAC Silicone Dolls Sales Growth
- 4.5 Europe Silicone Dolls Sales Growth
- 4.6 Middle East & Africa Silicone Dolls Sales Growth

## **5 AMERICAS**

- 5.1 Americas Silicone Dolls Sales by Country
  - 5.1.1 Americas Silicone Dolls Sales by Country (2019-2024)
  - 5.1.2 Americas Silicone Dolls Revenue by Country (2019-2024)
- 5.2 Americas Silicone Dolls Sales by Type
- 5.3 Americas Silicone Dolls Sales by Sales Channel
- 5.4 United States
- 5.5 Canada
- 5.6 Mexico



#### 5.7 Brazil

#### 6 APAC

- 6.1 APAC Silicone Dolls Sales by Region
  - 6.1.1 APAC Silicone Dolls Sales by Region (2019-2024)
  - 6.1.2 APAC Silicone Dolls Revenue by Region (2019-2024)
- 6.2 APAC Silicone Dolls Sales by Type
- 6.3 APAC Silicone Dolls Sales by Sales Channel
- 6.4 China
- 6.5 Japan
- 6.6 South Korea
- 6.7 Southeast Asia
- 6.8 India
- 6.9 Australia
- 6.10 China Taiwan

#### **7 EUROPE**

- 7.1 Europe Silicone Dolls by Country
  - 7.1.1 Europe Silicone Dolls Sales by Country (2019-2024)
  - 7.1.2 Europe Silicone Dolls Revenue by Country (2019-2024)
- 7.2 Europe Silicone Dolls Sales by Type
- 7.3 Europe Silicone Dolls Sales by Sales Channel
- 7.4 Germany
- 7.5 France
- 7.6 UK
- 7.7 Italy
- 7.8 Russia

#### **8 MIDDLE EAST & AFRICA**

- 8.1 Middle East & Africa Silicone Dolls by Country
  - 8.1.1 Middle East & Africa Silicone Dolls Sales by Country (2019-2024)
  - 8.1.2 Middle East & Africa Silicone Dolls Revenue by Country (2019-2024)
- 8.2 Middle East & Africa Silicone Dolls Sales by Type
- 8.3 Middle East & Africa Silicone Dolls Sales by Sales Channel
- 8.4 Egypt
- 8.5 South Africa



- 8.6 Israel
- 8.7 Turkey
- 8.8 GCC Countries

## 9 MARKET DRIVERS, CHALLENGES AND TRENDS

- 9.1 Market Drivers & Growth Opportunities
- 9.2 Market Challenges & Risks
- 9.3 Industry Trends

#### 10 MANUFACTURING COST STRUCTURE ANALYSIS

- 10.1 Raw Material and Suppliers
- 10.2 Manufacturing Cost Structure Analysis of Silicone Dolls
- 10.3 Manufacturing Process Analysis of Silicone Dolls
- 10.4 Industry Chain Structure of Silicone Dolls

# 11 MARKETING, DISTRIBUTORS AND CUSTOMER

- 11.1 Sales Channel
  - 11.1.1 Direct Channels
  - 11.1.2 Indirect Channels
- 11.2 Silicone Dolls Distributors
- 11.3 Silicone Dolls Customer

# 12 WORLD FORECAST REVIEW FOR SILICONE DOLLS BY GEOGRAPHIC REGION

- 12.1 Global Silicone Dolls Market Size Forecast by Region
  - 12.1.1 Global Silicone Dolls Forecast by Region (2025-2030)
- 12.1.2 Global Silicone Dolls Annual Revenue Forecast by Region (2025-2030)
- 12.2 Americas Forecast by Country
- 12.3 APAC Forecast by Region
- 12.4 Europe Forecast by Country
- 12.5 Middle East & Africa Forecast by Country
- 12.6 Global Silicone Dolls Forecast by Type
- 12.7 Global Silicone Dolls Forecast by Sales Channel

#### 13 KEY PLAYERS ANALYSIS



### 13.1 Orient Industry

- 13.1.1 Orient Industry Company Information
- 13.1.2 Orient Industry Silicone Dolls Product Portfolios and Specifications
- 13.1.3 Orient Industry Silicone Dolls Sales, Revenue, Price and Gross Margin (2019-2024)
  - 13.1.4 Orient Industry Main Business Overview
  - 13.1.5 Orient Industry Latest Developments
- 13.2 Abyss Creations
  - 13.2.1 Abyss Creations Company Information
- 13.2.2 Abyss Creations Silicone Dolls Product Portfolios and Specifications
- 13.2.3 Abyss Creations Silicone Dolls Sales, Revenue, Price and Gross Margin (2019-2024)
  - 13.2.4 Abyss Creations Main Business Overview
  - 13.2.5 Abyss Creations Latest Developments
- 13.3 4woods
  - 13.3.1 4woods Company Information
  - 13.3.2 4woods Silicone Dolls Product Portfolios and Specifications
  - 13.3.3 4woods Silicone Dolls Sales, Revenue, Price and Gross Margin (2019-2024)
  - 13.3.4 4woods Main Business Overview
- 13.3.5 4woods Latest Developments
- 13.4 XY Doll
  - 13.4.1 XY Doll Company Information
  - 13.4.2 XY Doll Silicone Dolls Product Portfolios and Specifications
  - 13.4.3 XY Doll Silicone Dolls Sales, Revenue, Price and Gross Margin (2019-2024)
  - 13.4.4 XY Doll Main Business Overview
  - 13.4.5 XY Doll Latest Developments

#### 13.5 EXDOLL

- 13.5.1 EXDOLL Company Information
- 13.5.2 EXDOLL Silicone Dolls Product Portfolios and Specifications
- 13.5.3 EXDOLL Silicone Dolls Sales, Revenue, Price and Gross Margin (2019-2024)
- 13.5.4 EXDOLL Main Business Overview
- 13.5.5 EXDOLL Latest Developments
- 13.6 Sinthetics
  - 13.6.1 Sinthetics Company Information
- 13.6.2 Sinthetics Silicone Dolls Product Portfolios and Specifications
- 13.6.3 Sinthetics Silicone Dolls Sales, Revenue, Price and Gross Margin (2019-2024)
- 13.6.4 Sinthetics Main Business Overview
- 13.6.5 Sinthetics Latest Developments



- 13.7 Dongguan artificial Human Intelligent Technology
  - 13.7.1 Dongguan artificial Human Intelligent Technology Company Information
- 13.7.2 Dongguan artificial Human Intelligent Technology Silicone Dolls Product Portfolios and Specifications
- 13.7.3 Dongguan artificial Human Intelligent Technology Silicone Dolls Sales, Revenue, Price and Gross Margin (2019-2024)
- 13.7.4 Dongguan artificial Human Intelligent Technology Main Business Overview
- 13.7.5 Dongguan artificial Human Intelligent Technology Latest Developments
- 13.8 Guangdong Sino Environmental Technology
  - 13.8.1 Guangdong Sino Environmental Technology Company Information
- 13.8.2 Guangdong Sino Environmental Technology Silicone Dolls Product Portfolios and Specifications
- 13.8.3 Guangdong Sino Environmental Technology Silicone Dolls Sales, Revenue, Price and Gross Margin (2019-2024)
  - 13.8.4 Guangdong Sino Environmental Technology Main Business Overview
- 13.8.5 Guangdong Sino Environmental Technology Latest Developments
- 13.9 Dongguan Junying Silica gel Products
  - 13.9.1 Dongguan Junying Silica gel Products Company Information
- 13.9.2 Dongguan Junying Silica gel Products Silicone Dolls Product Portfolios and Specifications
- 13.9.3 Dongguan Junying Silica gel Products Silicone Dolls Sales, Revenue, Price and Gross Margin (2019-2024)
  - 13.9.4 Dongguan Junying Silica gel Products Main Business Overview
- 13.9.5 Dongguan Junying Silica gel Products Latest Developments
- 13.10 Nanning Sanhui Model Making
  - 13.10.1 Nanning Sanhui Model Making Company Information
- 13.10.2 Nanning Sanhui Model Making Silicone Dolls Product Portfolios and Specifications
- 13.10.3 Nanning Sanhui Model Making Silicone Dolls Sales, Revenue, Price and Gross Margin (2019-2024)
  - 13.10.4 Nanning Sanhui Model Making Main Business Overview
  - 13.10.5 Nanning Sanhui Model Making Latest Developments

#### 14 RESEARCH FINDINGS AND CONCLUSION



# **List Of Tables**

#### LIST OF TABLES

- Table 1. Silicone Dolls Annual Sales CAGR by Geographic Region (2019, 2023 & 2030) & (\$ millions)
- Table 2. Silicone Dolls Annual Sales CAGR by Country/Region (2019, 2023 & 2030) & (\$ millions)
- Table 3. Major Players of Silicone Doll
- Table 4. Major Players of TPE Body and Silicone Head
- Table 5. Global Silicone Dolls Sales by Type (2019-2024) & (Units)
- Table 6. Global Silicone Dolls Sales Market Share by Type (2019-2024)
- Table 7. Global Silicone Dolls Revenue by Type (2019-2024) & (\$ million)
- Table 8. Global Silicone Dolls Revenue Market Share by Type (2019-2024)
- Table 9. Global Silicone Dolls Sale Price by Type (2019-2024) & (US\$/Unit)
- Table 10. Global Silicone Dolls Sales by Sales Channel (2019-2024) & (Units)
- Table 11. Global Silicone Dolls Sales Market Share by Sales Channel (2019-2024)
- Table 12. Global Silicone Dolls Revenue by Sales Channel (2019-2024)
- Table 13. Global Silicone Dolls Revenue Market Share by Sales Channel (2019-2024)
- Table 14. Global Silicone Dolls Sale Price by Sales Channel (2019-2024) & (US\$/Unit)
- Table 15. Global Silicone Dolls Sales by Company (2019-2024) & (Units)
- Table 16. Global Silicone Dolls Sales Market Share by Company (2019-2024)
- Table 17. Global Silicone Dolls Revenue by Company (2019-2024) (\$ Millions)
- Table 18. Global Silicone Dolls Revenue Market Share by Company (2019-2024)
- Table 19. Global Silicone Dolls Sale Price by Company (2019-2024) & (US\$/Unit)
- Table 20. Key Manufacturers Silicone Dolls Producing Area Distribution and Sales Area
- Table 21. Players Silicone Dolls Products Offered
- Table 22. Silicone Dolls Concentration Ratio (CR3, CR5 and CR10) & (2019-2024)
- Table 23. New Products and Potential Entrants
- Table 24. Mergers & Acquisitions, Expansion
- Table 25. Global Silicone Dolls Sales by Geographic Region (2019-2024) & (Units)
- Table 26. Global Silicone Dolls Sales Market Share Geographic Region (2019-2024)
- Table 27. Global Silicone Dolls Revenue by Geographic Region (2019-2024) & (\$ millions)
- Table 28. Global Silicone Dolls Revenue Market Share by Geographic Region (2019-2024)
- Table 29. Global Silicone Dolls Sales by Country/Region (2019-2024) & (Units)
- Table 30. Global Silicone Dolls Sales Market Share by Country/Region (2019-2024)
- Table 31. Global Silicone Dolls Revenue by Country/Region (2019-2024) & (\$ millions)



- Table 32. Global Silicone Dolls Revenue Market Share by Country/Region (2019-2024)
- Table 33. Americas Silicone Dolls Sales by Country (2019-2024) & (Units)
- Table 34. Americas Silicone Dolls Sales Market Share by Country (2019-2024)
- Table 35. Americas Silicone Dolls Revenue by Country (2019-2024) & (\$ Millions)
- Table 36. Americas Silicone Dolls Revenue Market Share by Country (2019-2024)
- Table 37. Americas Silicone Dolls Sales by Type (2019-2024) & (Units)
- Table 38. Americas Silicone Dolls Sales by Sales Channel (2019-2024) & (Units)
- Table 39. APAC Silicone Dolls Sales by Region (2019-2024) & (Units)
- Table 40. APAC Silicone Dolls Sales Market Share by Region (2019-2024)
- Table 41. APAC Silicone Dolls Revenue by Region (2019-2024) & (\$ Millions)
- Table 42. APAC Silicone Dolls Revenue Market Share by Region (2019-2024)
- Table 43. APAC Silicone Dolls Sales by Type (2019-2024) & (Units)
- Table 44. APAC Silicone Dolls Sales by Sales Channel (2019-2024) & (Units)
- Table 45. Europe Silicone Dolls Sales by Country (2019-2024) & (Units)
- Table 46. Europe Silicone Dolls Sales Market Share by Country (2019-2024)
- Table 47. Europe Silicone Dolls Revenue by Country (2019-2024) & (\$ Millions)
- Table 48. Europe Silicone Dolls Revenue Market Share by Country (2019-2024)
- Table 49. Europe Silicone Dolls Sales by Type (2019-2024) & (Units)
- Table 50. Europe Silicone Dolls Sales by Sales Channel (2019-2024) & (Units)
- Table 51. Middle East & Africa Silicone Dolls Sales by Country (2019-2024) & (Units)
- Table 52. Middle East & Africa Silicone Dolls Sales Market Share by Country (2019-2024)
- Table 53. Middle East & Africa Silicone Dolls Revenue by Country (2019-2024) & (\$ Millions)
- Table 54. Middle East & Africa Silicone Dolls Revenue Market Share by Country (2019-2024)
- Table 55. Middle East & Africa Silicone Dolls Sales by Type (2019-2024) & (Units)
- Table 56. Middle East & Africa Silicone Dolls Sales by Sales Channel (2019-2024) & (Units)
- Table 57. Key Market Drivers & Growth Opportunities of Silicone Dolls
- Table 58. Key Market Challenges & Risks of Silicone Dolls
- Table 59. Key Industry Trends of Silicone Dolls
- Table 60. Silicone Dolls Raw Material
- Table 61. Key Suppliers of Raw Materials
- Table 62. Silicone Dolls Distributors List
- Table 63. Silicone Dolls Customer List
- Table 64. Global Silicone Dolls Sales Forecast by Region (2025-2030) & (Units)
- Table 65. Global Silicone Dolls Revenue Forecast by Region (2025-2030) & (\$ millions)
- Table 66. Americas Silicone Dolls Sales Forecast by Country (2025-2030) & (Units)



- Table 67. Americas Silicone Dolls Revenue Forecast by Country (2025-2030) & (\$ millions)
- Table 68. APAC Silicone Dolls Sales Forecast by Region (2025-2030) & (Units)
- Table 69. APAC Silicone Dolls Revenue Forecast by Region (2025-2030) & (\$ millions)
- Table 70. Europe Silicone Dolls Sales Forecast by Country (2025-2030) & (Units)
- Table 71. Europe Silicone Dolls Revenue Forecast by Country (2025-2030) & (\$ millions)
- Table 72. Middle East & Africa Silicone Dolls Sales Forecast by Country (2025-2030) & (Units)
- Table 73. Middle East & Africa Silicone Dolls Revenue Forecast by Country (2025-2030) & (\$ millions)
- Table 74. Global Silicone Dolls Sales Forecast by Type (2025-2030) & (Units)
- Table 75. Global Silicone Dolls Revenue Forecast by Type (2025-2030) & (\$ Millions)
- Table 76. Global Silicone Dolls Sales Forecast by Sales Channel (2025-2030) & (Units)
- Table 77. Global Silicone Dolls Revenue Forecast by Sales Channel (2025-2030) & (\$ Millions)
- Table 78. Orient Industry Basic Information, Silicone Dolls Manufacturing Base, Sales Area and Its Competitors
- Table 79. Orient Industry Silicone Dolls Product Portfolios and Specifications
- Table 80. Orient Industry Silicone Dolls Sales (Units), Revenue (\$ Million), Price (US\$/Unit) and Gross Margin (2019-2024)
- Table 81. Orient Industry Main Business
- Table 82. Orient Industry Latest Developments
- Table 83. Abyss Creations Basic Information, Silicone Dolls Manufacturing Base, Sales Area and Its Competitors
- Table 84. Abyss Creations Silicone Dolls Product Portfolios and Specifications
- Table 85. Abyss Creations Silicone Dolls Sales (Units), Revenue (\$ Million), Price (US\$/Unit) and Gross Margin (2019-2024)
- Table 86. Abyss Creations Main Business
- Table 87. Abyss Creations Latest Developments
- Table 88. 4woods Basic Information, Silicone Dolls Manufacturing Base, Sales Area and Its Competitors
- Table 89. 4woods Silicone Dolls Product Portfolios and Specifications
- Table 90. 4woods Silicone Dolls Sales (Units), Revenue (\$ Million), Price (US\$/Unit) and Gross Margin (2019-2024)
- Table 91. 4woods Main Business
- Table 92. 4woods Latest Developments
- Table 93. XY Doll Basic Information, Silicone Dolls Manufacturing Base, Sales Area and Its Competitors



Table 94. XY Doll Silicone Dolls Product Portfolios and Specifications

Table 95. XY Doll Silicone Dolls Sales (Units), Revenue (\$ Million), Price (US\$/Unit) and Gross Margin (2019-2024)

Table 96. XY Doll Main Business

Table 97. XY Doll Latest Developments

Table 98. EXDOLL Basic Information, Silicone Dolls Manufacturing Base, Sales Area and Its Competitors

Table 99. EXDOLL Silicone Dolls Product Portfolios and Specifications

Table 100. EXDOLL Silicone Dolls Sales (Units), Revenue (\$ Million), Price (US\$/Unit) and Gross Margin (2019-2024)

Table 101. EXDOLL Main Business

Table 102. EXDOLL Latest Developments

Table 103. Sinthetics Basic Information, Silicone Dolls Manufacturing Base, Sales Area and Its Competitors

Table 104. Sinthetics Silicone Dolls Product Portfolios and Specifications

Table 105. Sinthetics Silicone Dolls Sales (Units), Revenue (\$ Million), Price (US\$/Unit) and Gross Margin (2019-2024)

Table 106. Sinthetics Main Business

Table 107. Sinthetics Latest Developments

Table 108. Dongguan artificial Human Intelligent Technology Basic Information, Silicone Dolls Manufacturing Base, Sales Area and Its Competitors

Table 109. Dongguan artificial Human Intelligent Technology Silicone Dolls Product Portfolios and Specifications

Table 110. Dongguan artificial Human Intelligent Technology Silicone Dolls Sales

(Units), Revenue (\$ Million), Price (US\$/Unit) and Gross Margin (2019-2024)

Table 111. Dongguan artificial Human Intelligent Technology Main Business

Table 112. Dongguan artificial Human Intelligent Technology Latest Developments

Table 113. Guangdong Sino Environmental Technology Basic Information, Silicone

Dolls Manufacturing Base, Sales Area and Its Competitors

Table 114. Guangdong Sino Environmental Technology Silicone Dolls Product Portfolios and Specifications

Table 115. Guangdong Sino Environmental Technology Silicone Dolls Sales (Units),

Revenue (\$ Million), Price (US\$/Unit) and Gross Margin (2019-2024)

Table 116. Guangdong Sino Environmental Technology Main Business

Table 117. Guangdong Sino Environmental Technology Latest Developments

Table 118. Dongguan Junying Silica gel Products Basic Information, Silicone Dolls Manufacturing Base, Sales Area and Its Competitors

Table 119. Dongguan Junying Silica gel Products Silicone Dolls Product Portfolios and Specifications



Table 120. Dongguan Junying Silica gel Products Silicone Dolls Sales (Units), Revenue (\$ Million), Price (US\$/Unit) and Gross Margin (2019-2024)

Table 121. Dongguan Junying Silica gel Products Main Business

Table 122. Dongguan Junying Silica gel Products Latest Developments

Table 123. Nanning Sanhui Model Making Basic Information, Silicone Dolls

Manufacturing Base, Sales Area and Its Competitors

Table 124. Nanning Sanhui Model Making Silicone Dolls Product Portfolios and Specifications

Table 125. Nanning Sanhui Model Making Silicone Dolls Sales (Units), Revenue (\$ Million), Price (US\$/Unit) and Gross Margin (2019-2024)

Table 126. Nanning Sanhui Model Making Main Business

Table 127. Nanning Sanhui Model Making Latest Developments



# **List Of Figures**

#### LIST OF FIGURES

- Figure 1. Picture of Silicone Dolls
- Figure 2. Silicone Dolls Report Years Considered
- Figure 3. Research Objectives
- Figure 4. Research Methodology
- Figure 5. Research Process and Data Source
- Figure 6. Global Silicone Dolls Sales Growth Rate 2019-2030 (Units)
- Figure 7. Global Silicone Dolls Revenue Growth Rate 2019-2030 (\$ Millions)
- Figure 8. Silicone Dolls Sales by Region (2019, 2023 & 2030) & (\$ Millions)
- Figure 9. Product Picture of Silicone Doll
- Figure 10. Product Picture of TPE Body and Silicone Head
- Figure 11. Global Silicone Dolls Sales Market Share by Type in 2023
- Figure 12. Global Silicone Dolls Revenue Market Share by Type (2019-2024)
- Figure 13. Silicone Dolls Consumed in Consumer Purchase
- Figure 14. Global Silicone Dolls Market: Consumer Purchase (2019-2024) & (Units)
- Figure 15. Silicone Dolls Consumed in Offline Experience Store
- Figure 16. Global Silicone Dolls Market: Offline Experience Store (2019-2024) & (Units)
- Figure 17. Global Silicone Dolls Sales Market Share by Sales Channel (2023)
- Figure 18. Global Silicone Dolls Revenue Market Share by Sales Channel in 2023
- Figure 19. Silicone Dolls Sales Market by Company in 2023 (Units)
- Figure 20. Global Silicone Dolls Sales Market Share by Company in 2023
- Figure 21. Silicone Dolls Revenue Market by Company in 2023 (\$ Million)
- Figure 22. Global Silicone Dolls Revenue Market Share by Company in 2023
- Figure 23. Global Silicone Dolls Sales Market Share by Geographic Region (2019-2024)
- Figure 24. Global Silicone Dolls Revenue Market Share by Geographic Region in 2023
- Figure 25. Americas Silicone Dolls Sales 2019-2024 (Units)
- Figure 26. Americas Silicone Dolls Revenue 2019-2024 (\$ Millions)
- Figure 27. APAC Silicone Dolls Sales 2019-2024 (Units)
- Figure 28. APAC Silicone Dolls Revenue 2019-2024 (\$ Millions)
- Figure 29. Europe Silicone Dolls Sales 2019-2024 (Units)
- Figure 30. Europe Silicone Dolls Revenue 2019-2024 (\$ Millions)
- Figure 31. Middle East & Africa Silicone Dolls Sales 2019-2024 (Units)
- Figure 32. Middle East & Africa Silicone Dolls Revenue 2019-2024 (\$ Millions)
- Figure 33. Americas Silicone Dolls Sales Market Share by Country in 2023
- Figure 34. Americas Silicone Dolls Revenue Market Share by Country in 2023
- Figure 35. Americas Silicone Dolls Sales Market Share by Type (2019-2024)



- Figure 36. Americas Silicone Dolls Sales Market Share by Sales Channel (2019-2024)
- Figure 37. United States Silicone Dolls Revenue Growth 2019-2024 (\$ Millions)
- Figure 38. Canada Silicone Dolls Revenue Growth 2019-2024 (\$ Millions)
- Figure 39. Mexico Silicone Dolls Revenue Growth 2019-2024 (\$ Millions)
- Figure 40. Brazil Silicone Dolls Revenue Growth 2019-2024 (\$ Millions)
- Figure 41. APAC Silicone Dolls Sales Market Share by Region in 2023
- Figure 42. APAC Silicone Dolls Revenue Market Share by Regions in 2023
- Figure 43. APAC Silicone Dolls Sales Market Share by Type (2019-2024)
- Figure 44. APAC Silicone Dolls Sales Market Share by Sales Channel (2019-2024)
- Figure 45. China Silicone Dolls Revenue Growth 2019-2024 (\$ Millions)
- Figure 46. Japan Silicone Dolls Revenue Growth 2019-2024 (\$ Millions)
- Figure 47. South Korea Silicone Dolls Revenue Growth 2019-2024 (\$ Millions)
- Figure 48. Southeast Asia Silicone Dolls Revenue Growth 2019-2024 (\$ Millions)
- Figure 49. India Silicone Dolls Revenue Growth 2019-2024 (\$ Millions)
- Figure 50. Australia Silicone Dolls Revenue Growth 2019-2024 (\$ Millions)
- Figure 51. China Taiwan Silicone Dolls Revenue Growth 2019-2024 (\$ Millions)
- Figure 52. Europe Silicone Dolls Sales Market Share by Country in 2023
- Figure 53. Europe Silicone Dolls Revenue Market Share by Country in 2023
- Figure 54. Europe Silicone Dolls Sales Market Share by Type (2019-2024)
- Figure 55. Europe Silicone Dolls Sales Market Share by Sales Channel (2019-2024)
- Figure 56. Germany Silicone Dolls Revenue Growth 2019-2024 (\$ Millions)
- Figure 57. France Silicone Dolls Revenue Growth 2019-2024 (\$ Millions)
- Figure 58. UK Silicone Dolls Revenue Growth 2019-2024 (\$ Millions)
- Figure 59. Italy Silicone Dolls Revenue Growth 2019-2024 (\$ Millions)
- Figure 60. Russia Silicone Dolls Revenue Growth 2019-2024 (\$ Millions)
- Figure 61. Middle East & Africa Silicone Dolls Sales Market Share by Country in 2023
- Figure 62. Middle East & Africa Silicone Dolls Revenue Market Share by Country in 2023
- Figure 63. Middle East & Africa Silicone Dolls Sales Market Share by Type (2019-2024)
- Figure 64. Middle East & Africa Silicone Dolls Sales Market Share by Sales Channel (2019-2024)
- Figure 65. Egypt Silicone Dolls Revenue Growth 2019-2024 (\$ Millions)
- Figure 66. South Africa Silicone Dolls Revenue Growth 2019-2024 (\$ Millions)
- Figure 67. Israel Silicone Dolls Revenue Growth 2019-2024 (\$ Millions)
- Figure 68. Turkey Silicone Dolls Revenue Growth 2019-2024 (\$ Millions)
- Figure 69. GCC Country Silicone Dolls Revenue Growth 2019-2024 (\$ Millions)
- Figure 70. Manufacturing Cost Structure Analysis of Silicone Dolls in 2023
- Figure 71. Manufacturing Process Analysis of Silicone Dolls
- Figure 72. Industry Chain Structure of Silicone Dolls



- Figure 73. Channels of Distribution
- Figure 74. Global Silicone Dolls Sales Market Forecast by Region (2025-2030)
- Figure 75. Global Silicone Dolls Revenue Market Share Forecast by Region (2025-2030)
- Figure 76. Global Silicone Dolls Sales Market Share Forecast by Type (2025-2030)
- Figure 77. Global Silicone Dolls Revenue Market Share Forecast by Type (2025-2030)
- Figure 78. Global Silicone Dolls Sales Market Share Forecast by Sales Channel (2025-2030)
- Figure 79. Global Silicone Dolls Revenue Market Share Forecast by Sales Channel (2025-2030)



#### I would like to order

Product name: Global Silicone Dolls Market Growth 2024-2030

Product link: <a href="https://marketpublishers.com/r/G5AECA4264EAEN.html">https://marketpublishers.com/r/G5AECA4264EAEN.html</a>

Price: US\$ 3,660.00 (Single User License / Electronic Delivery)

If you want to order Corporate License or Hard Copy, please, contact our Customer

Service:

info@marketpublishers.com

# **Payment**

To pay by Credit Card (Visa, MasterCard, American Express, PayPal), please, click button on product page <a href="https://marketpublishers.com/r/G5AECA4264EAEN.html">https://marketpublishers.com/r/G5AECA4264EAEN.html</a>

To pay by Wire Transfer, please, fill in your contact details in the form below:

First name:	
Last name:	
Email:	
Company:	
Address:	
City:	
Zip code:	
Country:	
Tel:	
Fax:	
Your message:	
	**All fields are required
	Custumer signature

Please, note that by ordering from marketpublishers.com you are agreeing to our Terms & Conditions at <a href="https://marketpublishers.com/docs/terms.html">https://marketpublishers.com/docs/terms.html</a>

To place an order via fax simply print this form, fill in the information below and fax the completed form to +44 20 7900 3970