

# Global Ship Subwoofer Market Growth 2023-2029

https://marketpublishers.com/r/GA0785607298EN.html

Date: August 2023

Pages: 111

Price: US\$ 3,660.00 (Single User License)

ID: GA0785607298EN

## **Abstracts**

The report requires updating with new data and is sent in 48 hours after order is placed.

According to our (LP Info Research) latest study, the global Ship Subwoofer market size was valued at US\$ million in 2022. With growing demand in downstream market and recovery from influence of COVID-19 and the Russia-Ukraine War, the Ship Subwoofer is forecast to a readjusted size of US\$ million by 2029 with a CAGR of % during review period.

The research report highlights the growth potential of the global Ship Subwoofer market. With recovery from influence of COVID-19 and the Russia-Ukraine War, Ship Subwoofer are expected to show stable growth in the future market. However, product differentiation, reducing costs, and supply chain optimization remain crucial for the widespread adoption of Ship Subwoofer. Market players need to invest in research and development, forge strategic partnerships, and align their offerings with evolving consumer preferences to capitalize on the immense opportunities presented by the Ship Subwoofer market.

## Key Features:

The report on Ship Subwoofer market reflects various aspects and provide valuable insights into the industry.

Market Size and Growth: The research report provide an overview of the current size and growth of the Ship Subwoofer market. It may include historical data, market segmentation by Type (e.g., Passive Subwoofer, Active Subwoofer), and regional breakdowns.

Market Drivers and Challenges: The report can identify and analyse the factors driving



the growth of the Ship Subwoofer market, such as government regulations, environmental concerns, technological advancements, and changing consumer preferences. It can also highlight the challenges faced by the industry, including infrastructure limitations, range anxiety, and high upfront costs.

Competitive Landscape: The research report provides analysis of the competitive landscape within the Ship Subwoofer market. It includes profiles of key players, their market share, strategies, and product offerings. The report can also highlight emerging players and their potential impact on the market.

Technological Developments: The research report can delve into the latest technological developments in the Ship Subwoofer industry. This include advancements in Ship Subwoofer technology, Ship Subwoofer new entrants, Ship Subwoofer new investment, and other innovations that are shaping the future of Ship Subwoofer.

Downstream Procumbent Preference: The report can shed light on customer procumbent behaviour and adoption trends in the Ship Subwoofer market. It includes factors influencing customer 'purchasing decisions, preferences for Ship Subwoofer product.

Government Policies and Incentives: The research report analyse the impact of government policies and incentives on the Ship Subwoofer market. This may include an assessment of regulatory frameworks, subsidies, tax incentives, and other measures aimed at promoting Ship Subwoofer market. The report also evaluates the effectiveness of these policies in driving market growth.

Environmental Impact and Sustainability: The research report assess the environmental impact and sustainability aspects of the Ship Subwoofer market.

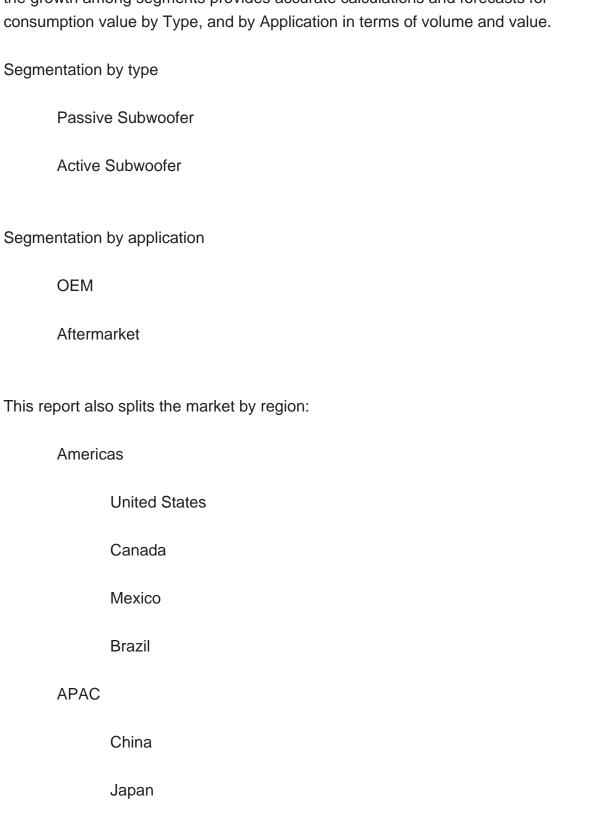
Market Forecasts and Future Outlook: Based on the analysis conducted, the research report provide market forecasts and outlook for the Ship Subwoofer industry. This includes projections of market size, growth rates, regional trends, and predictions on technological advancements and policy developments.

Recommendations and Opportunities: The report conclude with recommendations for industry stakeholders, policymakers, and investors. It highlights potential opportunities for market players to capitalize on emerging trends, overcome challenges, and contribute to the growth and development of the Ship Subwoofer market.




## Market Segmentation:

Ship Subwoofer market is split by Type and by Application. For the period 2018-2029, the growth among segments provides accurate calculations and forecasts for consumption value by Type, and by Application in terms of volume and value.



Korea



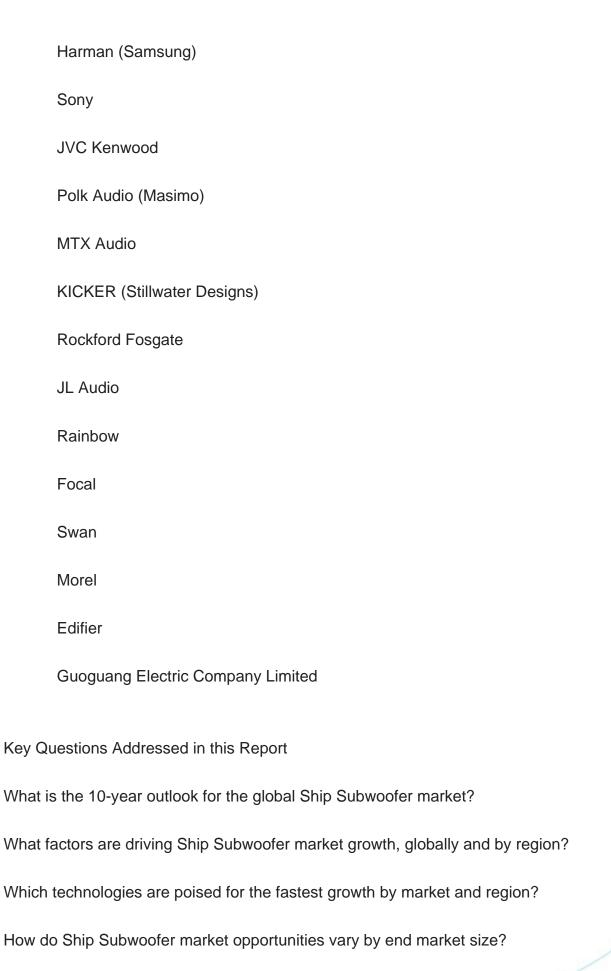


The below companies that are profiled have been selected based on inputs gathered from primary experts and analyzing the company's coverage, product portfolio, its market penetration.

Pioneer

Alpine (Alps Electric)







How does Ship Subwoofer break out type, application?

What are the influences of COVID-19 and Russia-Ukraine war?



## **Contents**

#### 1 SCOPE OF THE REPORT

- 1.1 Market Introduction
- 1.2 Years Considered
- 1.3 Research Objectives
- 1.4 Market Research Methodology
- 1.5 Research Process and Data Source
- 1.6 Economic Indicators
- 1.7 Currency Considered
- 1.8 Market Estimation Caveats

### **2 EXECUTIVE SUMMARY**

- 2.1 World Market Overview
  - 2.1.1 Global Ship Subwoofer Annual Sales 2018-2029
- 2.1.2 World Current & Future Analysis for Ship Subwoofer by Geographic Region, 2018, 2022 & 2029
- 2.1.3 World Current & Future Analysis for Ship Subwoofer by Country/Region, 2018, 2022 & 2029
- 2.2 Ship Subwoofer Segment by Type
  - 2.2.1 Passive Subwoofer
  - 2.2.2 Active Subwoofer
- 2.3 Ship Subwoofer Sales by Type
  - 2.3.1 Global Ship Subwoofer Sales Market Share by Type (2018-2023)
  - 2.3.2 Global Ship Subwoofer Revenue and Market Share by Type (2018-2023)
  - 2.3.3 Global Ship Subwoofer Sale Price by Type (2018-2023)
- 2.4 Ship Subwoofer Segment by Application
  - 2.4.1 OEM
  - 2.4.2 Aftermarket
- 2.5 Ship Subwoofer Sales by Application
  - 2.5.1 Global Ship Subwoofer Sale Market Share by Application (2018-2023)
  - 2.5.2 Global Ship Subwoofer Revenue and Market Share by Application (2018-2023)
  - 2.5.3 Global Ship Subwoofer Sale Price by Application (2018-2023)

## **3 GLOBAL SHIP SUBWOOFER BY COMPANY**

3.1 Global Ship Subwoofer Breakdown Data by Company



- 3.1.1 Global Ship Subwoofer Annual Sales by Company (2018-2023)
- 3.1.2 Global Ship Subwoofer Sales Market Share by Company (2018-2023)
- 3.2 Global Ship Subwoofer Annual Revenue by Company (2018-2023)
  - 3.2.1 Global Ship Subwoofer Revenue by Company (2018-2023)
- 3.2.2 Global Ship Subwoofer Revenue Market Share by Company (2018-2023)
- 3.3 Global Ship Subwoofer Sale Price by Company
- 3.4 Key Manufacturers Ship Subwoofer Producing Area Distribution, Sales Area, Product Type
- 3.4.1 Key Manufacturers Ship Subwoofer Product Location Distribution
- 3.4.2 Players Ship Subwoofer Products Offered
- 3.5 Market Concentration Rate Analysis
  - 3.5.1 Competition Landscape Analysis
  - 3.5.2 Concentration Ratio (CR3, CR5 and CR10) & (2018-2023)
- 3.6 New Products and Potential Entrants
- 3.7 Mergers & Acquisitions, Expansion

#### 4 WORLD HISTORIC REVIEW FOR SHIP SUBWOOFER BY GEOGRAPHIC REGION

- 4.1 World Historic Ship Subwoofer Market Size by Geographic Region (2018-2023)
  - 4.1.1 Global Ship Subwoofer Annual Sales by Geographic Region (2018-2023)
- 4.1.2 Global Ship Subwoofer Annual Revenue by Geographic Region (2018-2023)
- 4.2 World Historic Ship Subwoofer Market Size by Country/Region (2018-2023)
  - 4.2.1 Global Ship Subwoofer Annual Sales by Country/Region (2018-2023)
- 4.2.2 Global Ship Subwoofer Annual Revenue by Country/Region (2018-2023)
- 4.3 Americas Ship Subwoofer Sales Growth
- 4.4 APAC Ship Subwoofer Sales Growth
- 4.5 Europe Ship Subwoofer Sales Growth
- 4.6 Middle East & Africa Ship Subwoofer Sales Growth

#### **5 AMERICAS**

- 5.1 Americas Ship Subwoofer Sales by Country
  - 5.1.1 Americas Ship Subwoofer Sales by Country (2018-2023)
  - 5.1.2 Americas Ship Subwoofer Revenue by Country (2018-2023)
- 5.2 Americas Ship Subwoofer Sales by Type
- 5.3 Americas Ship Subwoofer Sales by Application
- 5.4 United States
- 5.5 Canada
- 5.6 Mexico



## 5.7 Brazil

#### 6 APAC

- 6.1 APAC Ship Subwoofer Sales by Region
  - 6.1.1 APAC Ship Subwoofer Sales by Region (2018-2023)
  - 6.1.2 APAC Ship Subwoofer Revenue by Region (2018-2023)
- 6.2 APAC Ship Subwoofer Sales by Type
- 6.3 APAC Ship Subwoofer Sales by Application
- 6.4 China
- 6.5 Japan
- 6.6 South Korea
- 6.7 Southeast Asia
- 6.8 India
- 6.9 Australia
- 6.10 China Taiwan

#### **7 EUROPE**

- 7.1 Europe Ship Subwoofer by Country
  - 7.1.1 Europe Ship Subwoofer Sales by Country (2018-2023)
  - 7.1.2 Europe Ship Subwoofer Revenue by Country (2018-2023)
- 7.2 Europe Ship Subwoofer Sales by Type
- 7.3 Europe Ship Subwoofer Sales by Application
- 7.4 Germany
- 7.5 France
- 7.6 UK
- 7.7 Italy
- 7.8 Russia

## **8 MIDDLE EAST & AFRICA**

- 8.1 Middle East & Africa Ship Subwoofer by Country
  - 8.1.1 Middle East & Africa Ship Subwoofer Sales by Country (2018-2023)
  - 8.1.2 Middle East & Africa Ship Subwoofer Revenue by Country (2018-2023)
- 8.2 Middle East & Africa Ship Subwoofer Sales by Type
- 8.3 Middle East & Africa Ship Subwoofer Sales by Application
- 8.4 Egypt
- 8.5 South Africa



- 8.6 Israel
- 8.7 Turkey
- 8.8 GCC Countries

## 9 MARKET DRIVERS, CHALLENGES AND TRENDS

- 9.1 Market Drivers & Growth Opportunities
- 9.2 Market Challenges & Risks
- 9.3 Industry Trends

## 10 MANUFACTURING COST STRUCTURE ANALYSIS

- 10.1 Raw Material and Suppliers
- 10.2 Manufacturing Cost Structure Analysis of Ship Subwoofer
- 10.3 Manufacturing Process Analysis of Ship Subwoofer
- 10.4 Industry Chain Structure of Ship Subwoofer

## 11 MARKETING, DISTRIBUTORS AND CUSTOMER

- 11.1 Sales Channel
  - 11.1.1 Direct Channels
  - 11.1.2 Indirect Channels
- 11.2 Ship Subwoofer Distributors
- 11.3 Ship Subwoofer Customer

# 12 WORLD FORECAST REVIEW FOR SHIP SUBWOOFER BY GEOGRAPHIC REGION

- 12.1 Global Ship Subwoofer Market Size Forecast by Region
  - 12.1.1 Global Ship Subwoofer Forecast by Region (2024-2029)
  - 12.1.2 Global Ship Subwoofer Annual Revenue Forecast by Region (2024-2029)
- 12.2 Americas Forecast by Country
- 12.3 APAC Forecast by Region
- 12.4 Europe Forecast by Country
- 12.5 Middle East & Africa Forecast by Country
- 12.6 Global Ship Subwoofer Forecast by Type
- 12.7 Global Ship Subwoofer Forecast by Application

#### 13 KEY PLAYERS ANALYSIS



- 13.1 Pioneer
  - 13.1.1 Pioneer Company Information
  - 13.1.2 Pioneer Ship Subwoofer Product Portfolios and Specifications
  - 13.1.3 Pioneer Ship Subwoofer Sales, Revenue, Price and Gross Margin (2018-2023)
  - 13.1.4 Pioneer Main Business Overview
  - 13.1.5 Pioneer Latest Developments
- 13.2 Alpine (Alps Electric)
  - 13.2.1 Alpine (Alps Electric) Company Information
  - 13.2.2 Alpine (Alps Electric) Ship Subwoofer Product Portfolios and Specifications
- 13.2.3 Alpine (Alps Electric) Ship Subwoofer Sales, Revenue, Price and Gross Margin (2018-2023)
  - 13.2.4 Alpine (Alps Electric) Main Business Overview
  - 13.2.5 Alpine (Alps Electric) Latest Developments
- 13.3 Harman (Samsung)
  - 13.3.1 Harman (Samsung) Company Information
  - 13.3.2 Harman (Samsung) Ship Subwoofer Product Portfolios and Specifications
- 13.3.3 Harman (Samsung) Ship Subwoofer Sales, Revenue, Price and Gross Margin (2018-2023)
  - 13.3.4 Harman (Samsung) Main Business Overview
  - 13.3.5 Harman (Samsung) Latest Developments
- 13.4 Sony
  - 13.4.1 Sony Company Information
  - 13.4.2 Sony Ship Subwoofer Product Portfolios and Specifications
  - 13.4.3 Sony Ship Subwoofer Sales, Revenue, Price and Gross Margin (2018-2023)
  - 13.4.4 Sony Main Business Overview
  - 13.4.5 Sony Latest Developments
- 13.5 JVC Kenwood
  - 13.5.1 JVC Kenwood Company Information
  - 13.5.2 JVC Kenwood Ship Subwoofer Product Portfolios and Specifications
- 13.5.3 JVC Kenwood Ship Subwoofer Sales, Revenue, Price and Gross Margin (2018-2023)
  - 13.5.4 JVC Kenwood Main Business Overview
  - 13.5.5 JVC Kenwood Latest Developments
- 13.6 Polk Audio (Masimo)
  - 13.6.1 Polk Audio (Masimo) Company Information
  - 13.6.2 Polk Audio (Masimo) Ship Subwoofer Product Portfolios and Specifications
- 13.6.3 Polk Audio (Masimo) Ship Subwoofer Sales, Revenue, Price and Gross Margin (2018-2023)



- 13.6.4 Polk Audio (Masimo) Main Business Overview
- 13.6.5 Polk Audio (Masimo) Latest Developments
- 13.7 MTX Audio
- 13.7.1 MTX Audio Company Information
- 13.7.2 MTX Audio Ship Subwoofer Product Portfolios and Specifications
- 13.7.3 MTX Audio Ship Subwoofer Sales, Revenue, Price and Gross Margin (2018-2023)
  - 13.7.4 MTX Audio Main Business Overview
  - 13.7.5 MTX Audio Latest Developments
- 13.8 KICKER (Stillwater Designs)
  - 13.8.1 KICKER (Stillwater Designs) Company Information
- 13.8.2 KICKER (Stillwater Designs) Ship Subwoofer Product Portfolios and Specifications
- 13.8.3 KICKER (Stillwater Designs) Ship Subwoofer Sales, Revenue, Price and Gross Margin (2018-2023)
- 13.8.4 KICKER (Stillwater Designs) Main Business Overview
- 13.8.5 KICKER (Stillwater Designs) Latest Developments
- 13.9 Rockford Fosgate
  - 13.9.1 Rockford Fosgate Company Information
  - 13.9.2 Rockford Fosgate Ship Subwoofer Product Portfolios and Specifications
- 13.9.3 Rockford Fosgate Ship Subwoofer Sales, Revenue, Price and Gross Margin (2018-2023)
  - 13.9.4 Rockford Fosgate Main Business Overview
  - 13.9.5 Rockford Fosgate Latest Developments
- 13.10 JL Audio
  - 13.10.1 JL Audio Company Information
  - 13.10.2 JL Audio Ship Subwoofer Product Portfolios and Specifications
- 13.10.3 JL Audio Ship Subwoofer Sales, Revenue, Price and Gross Margin (2018-2023)
  - 13.10.4 JL Audio Main Business Overview
  - 13.10.5 JL Audio Latest Developments
- 13.11 Rainbow
- 13.11.1 Rainbow Company Information
- 13.11.2 Rainbow Ship Subwoofer Product Portfolios and Specifications
- 13.11.3 Rainbow Ship Subwoofer Sales, Revenue, Price and Gross Margin (2018-2023)
  - 13.11.4 Rainbow Main Business Overview
  - 13.11.5 Rainbow Latest Developments
- 13.12 Focal



- 13.12.1 Focal Company Information
- 13.12.2 Focal Ship Subwoofer Product Portfolios and Specifications
- 13.12.3 Focal Ship Subwoofer Sales, Revenue, Price and Gross Margin (2018-2023)
- 13.12.4 Focal Main Business Overview
- 13.12.5 Focal Latest Developments
- 13.13 Swan
  - 13.13.1 Swan Company Information
  - 13.13.2 Swan Ship Subwoofer Product Portfolios and Specifications
  - 13.13.3 Swan Ship Subwoofer Sales, Revenue, Price and Gross Margin (2018-2023)
  - 13.13.4 Swan Main Business Overview
  - 13.13.5 Swan Latest Developments
- 13.14 Morel
- 13.14.1 Morel Company Information
- 13.14.2 Morel Ship Subwoofer Product Portfolios and Specifications
- 13.14.3 Morel Ship Subwoofer Sales, Revenue, Price and Gross Margin (2018-2023)
- 13.14.4 Morel Main Business Overview
- 13.14.5 Morel Latest Developments
- 13.15 Edifier
  - 13.15.1 Edifier Company Information
  - 13.15.2 Edifier Ship Subwoofer Product Portfolios and Specifications
  - 13.15.3 Edifier Ship Subwoofer Sales, Revenue, Price and Gross Margin (2018-2023)
  - 13.15.4 Edifier Main Business Overview
  - 13.15.5 Edifier Latest Developments
- 13.16 Guoguang Electric Company Limited
  - 13.16.1 Guoguang Electric Company Limited Company Information
- 13.16.2 Guoguang Electric Company Limited Ship Subwoofer Product Portfolios and Specifications
- 13.16.3 Guoguang Electric Company Limited Ship Subwoofer Sales, Revenue, Price and Gross Margin (2018-2023)
  - 13.16.4 Guoguang Electric Company Limited Main Business Overview
  - 13.16.5 Guoguang Electric Company Limited Latest Developments

## 14 RESEARCH FINDINGS AND CONCLUSION



## **List Of Tables**

### LIST OF TABLES

- Table 1. Ship Subwoofer Annual Sales CAGR by Geographic Region (2018, 2022 &
- 2029) & (\$ millions)
- Table 2. Ship Subwoofer Annual Sales CAGR by Country/Region (2018, 2022 & 2029) & (\$ millions)
- Table 3. Major Players of Passive Subwoofer
- Table 4. Major Players of Active Subwoofer
- Table 5. Global Ship Subwoofer Sales by Type (2018-2023) & (K Units)
- Table 6. Global Ship Subwoofer Sales Market Share by Type (2018-2023)
- Table 7. Global Ship Subwoofer Revenue by Type (2018-2023) & (\$ million)
- Table 8. Global Ship Subwoofer Revenue Market Share by Type (2018-2023)
- Table 9. Global Ship Subwoofer Sale Price by Type (2018-2023) & (US\$/Unit)
- Table 10. Global Ship Subwoofer Sales by Application (2018-2023) & (K Units)
- Table 11. Global Ship Subwoofer Sales Market Share by Application (2018-2023)
- Table 12. Global Ship Subwoofer Revenue by Application (2018-2023)
- Table 13. Global Ship Subwoofer Revenue Market Share by Application (2018-2023)
- Table 14. Global Ship Subwoofer Sale Price by Application (2018-2023) & (US\$/Unit)
- Table 15. Global Ship Subwoofer Sales by Company (2018-2023) & (K Units)
- Table 16. Global Ship Subwoofer Sales Market Share by Company (2018-2023)
- Table 17. Global Ship Subwoofer Revenue by Company (2018-2023) (\$ Millions)
- Table 18. Global Ship Subwoofer Revenue Market Share by Company (2018-2023)
- Table 19. Global Ship Subwoofer Sale Price by Company (2018-2023) & (US\$/Unit)
- Table 20. Key Manufacturers Ship Subwoofer Producing Area Distribution and Sales Area
- Table 21. Players Ship Subwoofer Products Offered
- Table 22. Ship Subwoofer Concentration Ratio (CR3, CR5 and CR10) & (2018-2023)
- Table 23. New Products and Potential Entrants
- Table 24. Mergers & Acquisitions, Expansion
- Table 25. Global Ship Subwoofer Sales by Geographic Region (2018-2023) & (K Units)
- Table 26. Global Ship Subwoofer Sales Market Share Geographic Region (2018-2023)
- Table 27. Global Ship Subwoofer Revenue by Geographic Region (2018-2023) & (\$ millions)
- Table 28. Global Ship Subwoofer Revenue Market Share by Geographic Region (2018-2023)
- Table 29. Global Ship Subwoofer Sales by Country/Region (2018-2023) & (K Units)
- Table 30. Global Ship Subwoofer Sales Market Share by Country/Region (2018-2023)



- Table 31. Global Ship Subwoofer Revenue by Country/Region (2018-2023) & (\$ millions)
- Table 32. Global Ship Subwoofer Revenue Market Share by Country/Region (2018-2023)
- Table 33. Americas Ship Subwoofer Sales by Country (2018-2023) & (K Units)
- Table 34. Americas Ship Subwoofer Sales Market Share by Country (2018-2023)
- Table 35. Americas Ship Subwoofer Revenue by Country (2018-2023) & (\$ Millions)
- Table 36. Americas Ship Subwoofer Revenue Market Share by Country (2018-2023)
- Table 37. Americas Ship Subwoofer Sales by Type (2018-2023) & (K Units)
- Table 38. Americas Ship Subwoofer Sales by Application (2018-2023) & (K Units)
- Table 39. APAC Ship Subwoofer Sales by Region (2018-2023) & (K Units)
- Table 40. APAC Ship Subwoofer Sales Market Share by Region (2018-2023)
- Table 41. APAC Ship Subwoofer Revenue by Region (2018-2023) & (\$ Millions)
- Table 42. APAC Ship Subwoofer Revenue Market Share by Region (2018-2023)
- Table 43. APAC Ship Subwoofer Sales by Type (2018-2023) & (K Units)
- Table 44. APAC Ship Subwoofer Sales by Application (2018-2023) & (K Units)
- Table 45. Europe Ship Subwoofer Sales by Country (2018-2023) & (K Units)
- Table 46. Europe Ship Subwoofer Sales Market Share by Country (2018-2023)
- Table 47. Europe Ship Subwoofer Revenue by Country (2018-2023) & (\$ Millions)
- Table 48. Europe Ship Subwoofer Revenue Market Share by Country (2018-2023)
- Table 49. Europe Ship Subwoofer Sales by Type (2018-2023) & (K Units)
- Table 50. Europe Ship Subwoofer Sales by Application (2018-2023) & (K Units)
- Table 51. Middle East & Africa Ship Subwoofer Sales by Country (2018-2023) & (K Units)
- Table 52. Middle East & Africa Ship Subwoofer Sales Market Share by Country (2018-2023)
- Table 53. Middle East & Africa Ship Subwoofer Revenue by Country (2018-2023) & (\$ Millions)
- Table 54. Middle East & Africa Ship Subwoofer Revenue Market Share by Country (2018-2023)
- Table 55. Middle East & Africa Ship Subwoofer Sales by Type (2018-2023) & (K Units)
- Table 56. Middle East & Africa Ship Subwoofer Sales by Application (2018-2023) & (K Units)
- Table 57. Key Market Drivers & Growth Opportunities of Ship Subwoofer
- Table 58. Key Market Challenges & Risks of Ship Subwoofer
- Table 59. Key Industry Trends of Ship Subwoofer
- Table 60. Ship Subwoofer Raw Material
- Table 61. Key Suppliers of Raw Materials
- Table 62. Ship Subwoofer Distributors List



- Table 63. Ship Subwoofer Customer List
- Table 64. Global Ship Subwoofer Sales Forecast by Region (2024-2029) & (K Units)
- Table 65. Global Ship Subwoofer Revenue Forecast by Region (2024-2029) & (\$ millions)
- Table 66. Americas Ship Subwoofer Sales Forecast by Country (2024-2029) & (K Units)
- Table 67. Americas Ship Subwoofer Revenue Forecast by Country (2024-2029) & (\$ millions)
- Table 68. APAC Ship Subwoofer Sales Forecast by Region (2024-2029) & (K Units)
- Table 69. APAC Ship Subwoofer Revenue Forecast by Region (2024-2029) & (\$ millions)
- Table 70. Europe Ship Subwoofer Sales Forecast by Country (2024-2029) & (K Units)
- Table 71. Europe Ship Subwoofer Revenue Forecast by Country (2024-2029) & (\$ millions)
- Table 72. Middle East & Africa Ship Subwoofer Sales Forecast by Country (2024-2029) & (K Units)
- Table 73. Middle East & Africa Ship Subwoofer Revenue Forecast by Country (2024-2029) & (\$ millions)
- Table 74. Global Ship Subwoofer Sales Forecast by Type (2024-2029) & (K Units)
- Table 75. Global Ship Subwoofer Revenue Forecast by Type (2024-2029) & (\$ Millions)
- Table 76. Global Ship Subwoofer Sales Forecast by Application (2024-2029) & (K Units)
- Table 77. Global Ship Subwoofer Revenue Forecast by Application (2024-2029) & (\$ Millions)
- Table 78. Pioneer Basic Information, Ship Subwoofer Manufacturing Base, Sales Area and Its Competitors
- Table 79. Pioneer Ship Subwoofer Product Portfolios and Specifications
- Table 80. Pioneer Ship Subwoofer Sales (K Units), Revenue (\$ Million), Price (US\$/Unit) and Gross Margin (2018-2023)
- Table 81. Pioneer Main Business
- Table 82. Pioneer Latest Developments
- Table 83. Alpine (Alps Electric) Basic Information, Ship Subwoofer Manufacturing Base, Sales Area and Its Competitors
- Table 84. Alpine (Alps Electric) Ship Subwoofer Product Portfolios and Specifications
- Table 85. Alpine (Alps Electric) Ship Subwoofer Sales (K Units), Revenue (\$ Million),
- Price (US\$/Unit) and Gross Margin (2018-2023)
- Table 86. Alpine (Alps Electric) Main Business
- Table 87. Alpine (Alps Electric) Latest Developments
- Table 88. Harman (Samsung) Basic Information, Ship Subwoofer Manufacturing Base, Sales Area and Its Competitors
- Table 89. Harman (Samsung) Ship Subwoofer Product Portfolios and Specifications



Table 90. Harman (Samsung) Ship Subwoofer Sales (K Units), Revenue (\$ Million),

Price (US\$/Unit) and Gross Margin (2018-2023)

Table 91. Harman (Samsung) Main Business

Table 92. Harman (Samsung) Latest Developments

Table 93. Sony Basic Information, Ship Subwoofer Manufacturing Base, Sales Area and Its Competitors

Table 94. Sony Ship Subwoofer Product Portfolios and Specifications

Table 95. Sony Ship Subwoofer Sales (K Units), Revenue (\$ Million), Price (US\$/Unit) and Gross Margin (2018-2023)

Table 96. Sony Main Business

Table 97. Sony Latest Developments

Table 98. JVC Kenwood Basic Information, Ship Subwoofer Manufacturing Base, Sales Area and Its Competitors

Table 99. JVC Kenwood Ship Subwoofer Product Portfolios and Specifications

Table 100. JVC Kenwood Ship Subwoofer Sales (K Units), Revenue (\$ Million), Price (US\$/Unit) and Gross Margin (2018-2023)

Table 101. JVC Kenwood Main Business

Table 102. JVC Kenwood Latest Developments

Table 103. Polk Audio (Masimo) Basic Information, Ship Subwoofer Manufacturing

Base, Sales Area and Its Competitors

Table 104. Polk Audio (Masimo) Ship Subwoofer Product Portfolios and Specifications

Table 105. Polk Audio (Masimo) Ship Subwoofer Sales (K Units), Revenue (\$ Million),

Price (US\$/Unit) and Gross Margin (2018-2023)

Table 106. Polk Audio (Masimo) Main Business

Table 107. Polk Audio (Masimo) Latest Developments

Table 108. MTX Audio Basic Information, Ship Subwoofer Manufacturing Base, Sales Area and Its Competitors

Table 109. MTX Audio Ship Subwoofer Product Portfolios and Specifications

Table 110. MTX Audio Ship Subwoofer Sales (K Units), Revenue (\$ Million), Price (US\$/Unit) and Gross Margin (2018-2023)

Table 111. MTX Audio Main Business

Table 112. MTX Audio Latest Developments

Table 113. KICKER (Stillwater Designs) Basic Information, Ship Subwoofer

Manufacturing Base, Sales Area and Its Competitors

Table 114. KICKER (Stillwater Designs) Ship Subwoofer Product Portfolios and Specifications

Table 115. KICKER (Stillwater Designs) Ship Subwoofer Sales (K Units), Revenue (\$

Million), Price (US\$/Unit) and Gross Margin (2018-2023)

Table 116. KICKER (Stillwater Designs) Main Business



Table 117. KICKER (Stillwater Designs) Latest Developments

Table 118. Rockford Fosgate Basic Information, Ship Subwoofer Manufacturing Base, Sales Area and Its Competitors

Table 119. Rockford Fosgate Ship Subwoofer Product Portfolios and Specifications

Table 120. Rockford Fosgate Ship Subwoofer Sales (K Units), Revenue (\$ Million),

Price (US\$/Unit) and Gross Margin (2018-2023)

Table 121. Rockford Fosgate Main Business

Table 122. Rockford Fosgate Latest Developments

Table 123. JL Audio Basic Information, Ship Subwoofer Manufacturing Base, Sales Area and Its Competitors

Table 124. JL Audio Ship Subwoofer Product Portfolios and Specifications

Table 125. JL Audio Ship Subwoofer Sales (K Units), Revenue (\$ Million), Price

(US\$/Unit) and Gross Margin (2018-2023)

Table 126. JL Audio Main Business

Table 127. JL Audio Latest Developments

Table 128. Rainbow Basic Information, Ship Subwoofer Manufacturing Base, Sales Area and Its Competitors

Table 129. Rainbow Ship Subwoofer Product Portfolios and Specifications

Table 130. Rainbow Ship Subwoofer Sales (K Units), Revenue (\$ Million), Price

(US\$/Unit) and Gross Margin (2018-2023)

Table 131. Rainbow Main Business

Table 132. Rainbow Latest Developments

Table 133. Focal Basic Information, Ship Subwoofer Manufacturing Base, Sales Area and Its Competitors

Table 134. Focal Ship Subwoofer Product Portfolios and Specifications

Table 135. Focal Ship Subwoofer Sales (K Units), Revenue (\$ Million), Price (US\$/Unit) and Gross Margin (2018-2023)

Table 136. Focal Main Business

Table 137. Focal Latest Developments

Table 138. Swan Basic Information, Ship Subwoofer Manufacturing Base, Sales Area and Its Competitors

Table 139. Swan Ship Subwoofer Product Portfolios and Specifications

Table 140. Swan Ship Subwoofer Sales (K Units), Revenue (\$ Million), Price (US\$/Unit) and Gross Margin (2018-2023)

Table 141. Swan Main Business

Table 142. Swan Latest Developments

Table 143. Morel Basic Information, Ship Subwoofer Manufacturing Base, Sales Area and Its Competitors

Table 144. Morel Ship Subwoofer Product Portfolios and Specifications



Table 145. Morel Ship Subwoofer Sales (K Units), Revenue (\$ Million), Price (US\$/Unit) and Gross Margin (2018-2023)

Table 146. Morel Main Business

Table 147. Morel Latest Developments

Table 148. Edifier Basic Information, Ship Subwoofer Manufacturing Base, Sales Area and Its Competitors

Table 149. Edifier Ship Subwoofer Product Portfolios and Specifications

Table 150. Edifier Ship Subwoofer Sales (K Units), Revenue (\$ Million), Price

(US\$/Unit) and Gross Margin (2018-2023)

Table 151. Edifier Main Business

Table 152. Edifier Latest Developments

Table 153. Guoguang Electric Company Limited Basic Information, Ship Subwoofer Manufacturing Base, Sales Area and Its Competitors

Table 154. Guoguang Electric Company Limited Ship Subwoofer Product Portfolios and Specifications

Table 155. Guoguang Electric Company Limited Ship Subwoofer Sales (K Units),

Revenue (\$ Million), Price (US\$/Unit) and Gross Margin (2018-2023)

Table 156. Guoguang Electric Company Limited Main Business

Table 157. Guoguang Electric Company Limited Latest Developments



# **List Of Figures**

## LIST OF FIGURES

- Figure 1. Picture of Ship Subwoofer
- Figure 2. Ship Subwoofer Report Years Considered
- Figure 3. Research Objectives
- Figure 4. Research Methodology
- Figure 5. Research Process and Data Source
- Figure 6. Global Ship Subwoofer Sales Growth Rate 2018-2029 (K Units)
- Figure 7. Global Ship Subwoofer Revenue Growth Rate 2018-2029 (\$ Millions)
- Figure 8. Ship Subwoofer Sales by Region (2018, 2022 & 2029) & (\$ Millions)
- Figure 9. Product Picture of Passive Subwoofer
- Figure 10. Product Picture of Active Subwoofer
- Figure 11. Global Ship Subwoofer Sales Market Share by Type in 2022
- Figure 12. Global Ship Subwoofer Revenue Market Share by Type (2018-2023)
- Figure 13. Ship Subwoofer Consumed in OEM
- Figure 14. Global Ship Subwoofer Market: OEM (2018-2023) & (K Units)
- Figure 15. Ship Subwoofer Consumed in Aftermarket
- Figure 16. Global Ship Subwoofer Market: Aftermarket (2018-2023) & (K Units)
- Figure 17. Global Ship Subwoofer Sales Market Share by Application (2022)
- Figure 18. Global Ship Subwoofer Revenue Market Share by Application in 2022
- Figure 19. Ship Subwoofer Sales Market by Company in 2022 (K Units)
- Figure 20. Global Ship Subwoofer Sales Market Share by Company in 2022
- Figure 21. Ship Subwoofer Revenue Market by Company in 2022 (\$ Million)
- Figure 22. Global Ship Subwoofer Revenue Market Share by Company in 2022
- Figure 23. Global Ship Subwoofer Sales Market Share by Geographic Region (2018-2023)
- Figure 24. Global Ship Subwoofer Revenue Market Share by Geographic Region in 2022
- Figure 25. Americas Ship Subwoofer Sales 2018-2023 (K Units)
- Figure 26. Americas Ship Subwoofer Revenue 2018-2023 (\$ Millions)
- Figure 27. APAC Ship Subwoofer Sales 2018-2023 (K Units)
- Figure 28. APAC Ship Subwoofer Revenue 2018-2023 (\$ Millions)
- Figure 29. Europe Ship Subwoofer Sales 2018-2023 (K Units)
- Figure 30. Europe Ship Subwoofer Revenue 2018-2023 (\$ Millions)
- Figure 31. Middle East & Africa Ship Subwoofer Sales 2018-2023 (K Units)
- Figure 32. Middle East & Africa Ship Subwoofer Revenue 2018-2023 (\$ Millions)
- Figure 33. Americas Ship Subwoofer Sales Market Share by Country in 2022



- Figure 34. Americas Ship Subwoofer Revenue Market Share by Country in 2022
- Figure 35. Americas Ship Subwoofer Sales Market Share by Type (2018-2023)
- Figure 36. Americas Ship Subwoofer Sales Market Share by Application (2018-2023)
- Figure 37. United States Ship Subwoofer Revenue Growth 2018-2023 (\$ Millions)
- Figure 38. Canada Ship Subwoofer Revenue Growth 2018-2023 (\$ Millions)
- Figure 39. Mexico Ship Subwoofer Revenue Growth 2018-2023 (\$ Millions)
- Figure 40. Brazil Ship Subwoofer Revenue Growth 2018-2023 (\$ Millions)
- Figure 41. APAC Ship Subwoofer Sales Market Share by Region in 2022
- Figure 42. APAC Ship Subwoofer Revenue Market Share by Regions in 2022
- Figure 43. APAC Ship Subwoofer Sales Market Share by Type (2018-2023)
- Figure 44. APAC Ship Subwoofer Sales Market Share by Application (2018-2023)
- Figure 45. China Ship Subwoofer Revenue Growth 2018-2023 (\$ Millions)
- Figure 46. Japan Ship Subwoofer Revenue Growth 2018-2023 (\$ Millions)
- Figure 47. South Korea Ship Subwoofer Revenue Growth 2018-2023 (\$ Millions)
- Figure 48. Southeast Asia Ship Subwoofer Revenue Growth 2018-2023 (\$ Millions)
- Figure 49. India Ship Subwoofer Revenue Growth 2018-2023 (\$ Millions)
- Figure 50. Australia Ship Subwoofer Revenue Growth 2018-2023 (\$ Millions)
- Figure 51. China Taiwan Ship Subwoofer Revenue Growth 2018-2023 (\$ Millions)
- Figure 52. Europe Ship Subwoofer Sales Market Share by Country in 2022
- Figure 53. Europe Ship Subwoofer Revenue Market Share by Country in 2022
- Figure 54. Europe Ship Subwoofer Sales Market Share by Type (2018-2023)
- Figure 55. Europe Ship Subwoofer Sales Market Share by Application (2018-2023)
- Figure 56. Germany Ship Subwoofer Revenue Growth 2018-2023 (\$ Millions)
- Figure 57. France Ship Subwoofer Revenue Growth 2018-2023 (\$ Millions)
- Figure 58. UK Ship Subwoofer Revenue Growth 2018-2023 (\$ Millions)
- Figure 59. Italy Ship Subwoofer Revenue Growth 2018-2023 (\$ Millions)
- Figure 60. Russia Ship Subwoofer Revenue Growth 2018-2023 (\$ Millions)
- Figure 61. Middle East & Africa Ship Subwoofer Sales Market Share by Country in 2022
- Figure 62. Middle East & Africa Ship Subwoofer Revenue Market Share by Country in 2022
- Figure 63. Middle East & Africa Ship Subwoofer Sales Market Share by Type (2018-2023)
- Figure 64. Middle East & Africa Ship Subwoofer Sales Market Share by Application (2018-2023)
- Figure 65. Egypt Ship Subwoofer Revenue Growth 2018-2023 (\$ Millions)
- Figure 66. South Africa Ship Subwoofer Revenue Growth 2018-2023 (\$ Millions)
- Figure 67. Israel Ship Subwoofer Revenue Growth 2018-2023 (\$ Millions)
- Figure 68. Turkey Ship Subwoofer Revenue Growth 2018-2023 (\$ Millions)
- Figure 69. GCC Country Ship Subwoofer Revenue Growth 2018-2023 (\$ Millions)



- Figure 70. Manufacturing Cost Structure Analysis of Ship Subwoofer in 2022
- Figure 71. Manufacturing Process Analysis of Ship Subwoofer
- Figure 72. Industry Chain Structure of Ship Subwoofer
- Figure 73. Channels of Distribution
- Figure 74. Global Ship Subwoofer Sales Market Forecast by Region (2024-2029)
- Figure 75. Global Ship Subwoofer Revenue Market Share Forecast by Region (2024-2029)
- Figure 76. Global Ship Subwoofer Sales Market Share Forecast by Type (2024-2029)
- Figure 77. Global Ship Subwoofer Revenue Market Share Forecast by Type (2024-2029)
- Figure 78. Global Ship Subwoofer Sales Market Share Forecast by Application (2024-2029)
- Figure 79. Global Ship Subwoofer Revenue Market Share Forecast by Application (2024-2029)



## I would like to order

Product name: Global Ship Subwoofer Market Growth 2023-2029

Product link: https://marketpublishers.com/r/GA0785607298EN.html

Price: US\$ 3,660.00 (Single User License / Electronic Delivery)

If you want to order Corporate License or Hard Copy, please, contact our Customer

Service:

info@marketpublishers.com

## **Payment**

To pay by Credit Card (Visa, MasterCard, American Express, PayPal), please, click button on product page <a href="https://marketpublishers.com/r/GA0785607298EN.html">https://marketpublishers.com/r/GA0785607298EN.html</a>

To pay by Wire Transfer, please, fill in your contact details in the form below:

First name:		
Last name:		
Email:		
Company:		
Address:		
City:		
Zip code:		
Country:		
Tel:		
Fax:		
Your message:		
	**All fields are required	
	Custumer signature	

Please, note that by ordering from marketpublishers.com you are agreeing to our Terms & Conditions at <a href="https://marketpublishers.com/docs/terms.html">https://marketpublishers.com/docs/terms.html</a>

To place an order via fax simply print this form, fill in the information below and fax the completed form to +44 20 7900 3970