

Global Ship Loader and Unloader Market Growth 2024-2030

https://marketpublishers.com/r/G34104C901DEN.html

Date: March 2024

Pages: 127

Price: US\$ 3,660.00 (Single User License)

ID: G34104C901DEN

Abstracts

The report requires updating with new data and is sent in 48 hours after order is placed.

According to our LPI (LP Information) latest study, the global Ship Loader and Unloader market size was valued at US\$ 43730 million in 2023. With growing demand in downstream market, the Ship Loader and Unloader is forecast to a readjusted size of US\$ 52680 million by 2030 with a CAGR of 2.7% during review period.

The research report highlights the growth potential of the global Ship Loader and Unloader market. Ship Loader and Unloader are expected to show stable growth in the future market. However, product differentiation, reducing costs, and supply chain optimization remain crucial for the widespread adoption of Ship Loader and Unloader. Market players need to invest in research and development, forge strategic partnerships, and align their offerings with evolving consumer preferences to capitalize on the immense opportunities presented by the Ship Loader and Unloader market.

Key Features:

The report on Ship Loader and Unloader market reflects various aspects and provide valuable insights into the industry.

Market Size and Growth: The research report provide an overview of the current size and growth of the Ship Loader and Unloader market. It may include historical data, market segmentation by Type (e.g., Large, Small and Medium), and regional breakdowns.

Market Drivers and Challenges: The report can identify and analyse the factors driving



the growth of the Ship Loader and Unloader market, such as government regulations, environmental concerns, technological advancements, and changing consumer preferences. It can also highlight the challenges faced by the industry, including infrastructure limitations, range anxiety, and high upfront costs.

Competitive Landscape: The research report provides analysis of the competitive landscape within the Ship Loader and Unloader market. It includes profiles of key players, their market share, strategies, and product offerings. The report can also highlight emerging players and their potential impact on the market.

Technological Developments: The research report can delve into the latest technological developments in the Ship Loader and Unloader industry. This include advancements in Ship Loader and Unloader technology, Ship Loader and Unloader new entrants, Ship Loader and Unloader new investment, and other innovations that are shaping the future of Ship Loader and Unloader.

Downstream Procumbent Preference: The report can shed light on customer procumbent behaviour and adoption trends in the Ship Loader and Unloader market. It includes factors influencing customer ' purchasing decisions, preferences for Ship Loader and Unloader product.

Government Policies and Incentives: The research report analyse the impact of government policies and incentives on the Ship Loader and Unloader market. This may include an assessment of regulatory frameworks, subsidies, tax incentives, and other measures aimed at promoting Ship Loader and Unloader market. The report also evaluates the effectiveness of these policies in driving market growth.

Environmental Impact and Sustainability: The research report assess the environmental impact and sustainability aspects of the Ship Loader and Unloader market.

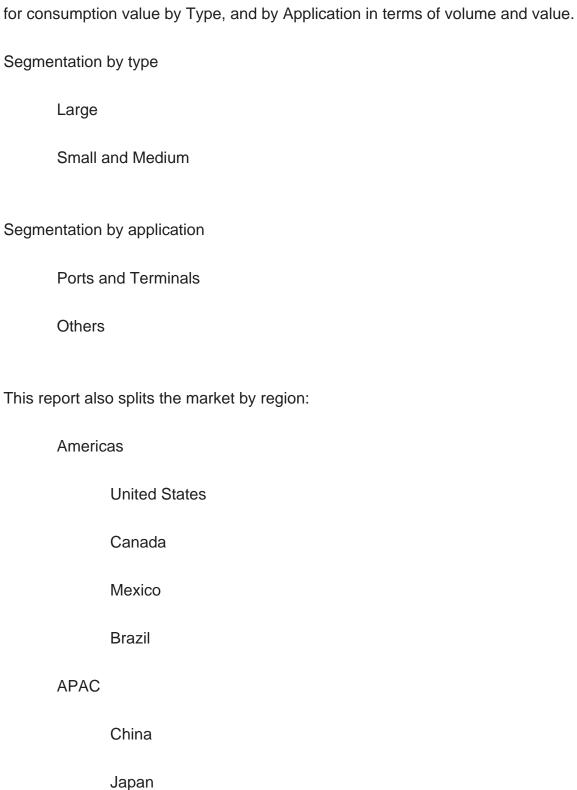
Market Forecasts and Future Outlook: Based on the analysis conducted, the research report provide market forecasts and outlook for the Ship Loader and Unloader industry. This includes projections of market size, growth rates, regional trends, and predictions on technological advancements and policy developments.

Recommendations and Opportunities: The report conclude with recommendations for industry stakeholders, policymakers, and investors. It highlights potential opportunities for market players to capitalize on emerging trends, overcome challenges, and contribute to the growth and development of the Ship Loader and Unloader market.

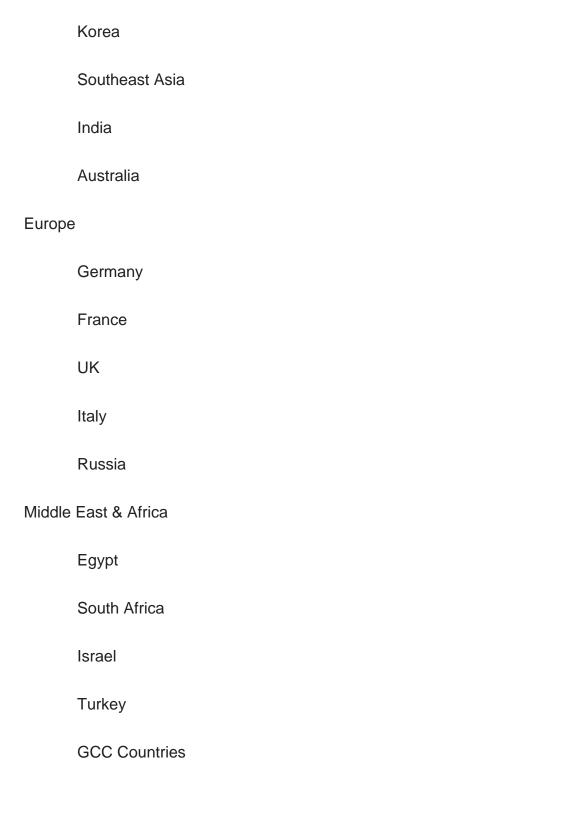


Market Segmentation:

Ship Loader and Unloader market is split by Type and by Application. For the period 2019-2030, the growth among segments provides accurate calculations and forecasts for consumption value by Type, and by Application in terms of volume and value.



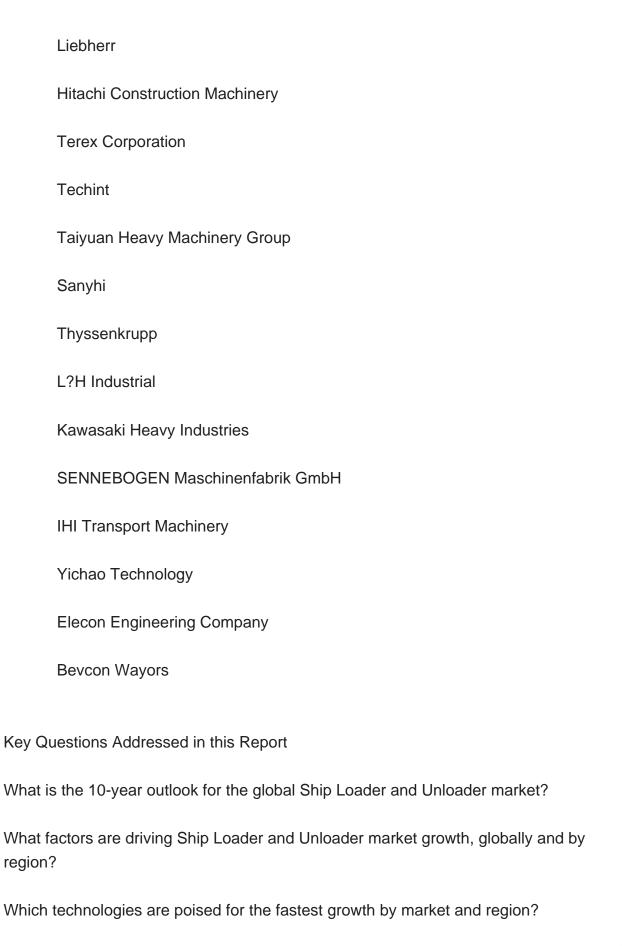




The below companies that are profiled have been selected based on inputs gathered from primary experts and analyzing the company's coverage, product portfolio, its market penetration.

TRF Limited (TATA Group)





How do Ship Loader and Unloader market opportunities vary by end market size?



How does Ship Loader and Unloader break out type, application?



Contents

1 SCOPE OF THE REPORT

- 1.1 Market Introduction
- 1.2 Years Considered
- 1.3 Research Objectives
- 1.4 Market Research Methodology
- 1.5 Research Process and Data Source
- 1.6 Economic Indicators
- 1.7 Currency Considered
- 1.8 Market Estimation Caveats

2 EXECUTIVE SUMMARY

- 2.1 World Market Overview
 - 2.1.1 Global Ship Loader and Unloader Annual Sales 2019-2030
- 2.1.2 World Current & Future Analysis for Ship Loader and Unloader by Geographic Region, 2019, 2023 & 2030
- 2.1.3 World Current & Future Analysis for Ship Loader and Unloader by Country/Region, 2019, 2023 & 2030
- 2.2 Ship Loader and Unloader Segment by Type
 - 2.2.1 Large
 - 2.2.2 Small and Medium
- 2.3 Ship Loader and Unloader Sales by Type
 - 2.3.1 Global Ship Loader and Unloader Sales Market Share by Type (2019-2024)
- 2.3.2 Global Ship Loader and Unloader Revenue and Market Share by Type (2019-2024)
- 2.3.3 Global Ship Loader and Unloader Sale Price by Type (2019-2024)
- 2.4 Ship Loader and Unloader Segment by Application
 - 2.4.1 Ports and Terminals
 - 2.4.2 Others
- 2.5 Ship Loader and Unloader Sales by Application
 - 2.5.1 Global Ship Loader and Unloader Sale Market Share by Application (2019-2024)
- 2.5.2 Global Ship Loader and Unloader Revenue and Market Share by Application (2019-2024)
 - 2.5.3 Global Ship Loader and Unloader Sale Price by Application (2019-2024)

3 GLOBAL SHIP LOADER AND UNLOADER BY COMPANY



- 3.1 Global Ship Loader and Unloader Breakdown Data by Company
 - 3.1.1 Global Ship Loader and Unloader Annual Sales by Company (2019-2024)
 - 3.1.2 Global Ship Loader and Unloader Sales Market Share by Company (2019-2024)
- 3.2 Global Ship Loader and Unloader Annual Revenue by Company (2019-2024)
 - 3.2.1 Global Ship Loader and Unloader Revenue by Company (2019-2024)
- 3.2.2 Global Ship Loader and Unloader Revenue Market Share by Company (2019-2024)
- 3.3 Global Ship Loader and Unloader Sale Price by Company
- 3.4 Key Manufacturers Ship Loader and Unloader Producing Area Distribution, Sales Area, Product Type
 - 3.4.1 Key Manufacturers Ship Loader and Unloader Product Location Distribution
 - 3.4.2 Players Ship Loader and Unloader Products Offered
- 3.5 Market Concentration Rate Analysis
 - 3.5.1 Competition Landscape Analysis
 - 3.5.2 Concentration Ratio (CR3, CR5 and CR10) & (2019-2024)
- 3.6 New Products and Potential Entrants
- 3.7 Mergers & Acquisitions, Expansion

4 WORLD HISTORIC REVIEW FOR SHIP LOADER AND UNLOADER BY GEOGRAPHIC REGION

- 4.1 World Historic Ship Loader and Unloader Market Size by Geographic Region (2019-2024)
- 4.1.1 Global Ship Loader and Unloader Annual Sales by Geographic Region (2019-2024)
- 4.1.2 Global Ship Loader and Unloader Annual Revenue by Geographic Region (2019-2024)
- 4.2 World Historic Ship Loader and Unloader Market Size by Country/Region (2019-2024)
 - 4.2.1 Global Ship Loader and Unloader Annual Sales by Country/Region (2019-2024)
- 4.2.2 Global Ship Loader and Unloader Annual Revenue by Country/Region (2019-2024)
- 4.3 Americas Ship Loader and Unloader Sales Growth
- 4.4 APAC Ship Loader and Unloader Sales Growth
- 4.5 Europe Ship Loader and Unloader Sales Growth
- 4.6 Middle East & Africa Ship Loader and Unloader Sales Growth

5 AMERICAS



- 5.1 Americas Ship Loader and Unloader Sales by Country
 - 5.1.1 Americas Ship Loader and Unloader Sales by Country (2019-2024)
 - 5.1.2 Americas Ship Loader and Unloader Revenue by Country (2019-2024)
- 5.2 Americas Ship Loader and Unloader Sales by Type
- 5.3 Americas Ship Loader and Unloader Sales by Application
- 5.4 United States
- 5.5 Canada
- 5.6 Mexico
- 5.7 Brazil

6 APAC

- 6.1 APAC Ship Loader and Unloader Sales by Region
 - 6.1.1 APAC Ship Loader and Unloader Sales by Region (2019-2024)
- 6.1.2 APAC Ship Loader and Unloader Revenue by Region (2019-2024)
- 6.2 APAC Ship Loader and Unloader Sales by Type
- 6.3 APAC Ship Loader and Unloader Sales by Application
- 6.4 China
- 6.5 Japan
- 6.6 South Korea
- 6.7 Southeast Asia
- 6.8 India
- 6.9 Australia
- 6.10 China Taiwan

7 EUROPE

- 7.1 Europe Ship Loader and Unloader by Country
 - 7.1.1 Europe Ship Loader and Unloader Sales by Country (2019-2024)
 - 7.1.2 Europe Ship Loader and Unloader Revenue by Country (2019-2024)
- 7.2 Europe Ship Loader and Unloader Sales by Type
- 7.3 Europe Ship Loader and Unloader Sales by Application
- 7.4 Germany
- 7.5 France
- 7.6 UK
- 7.7 Italy
- 7.8 Russia



8 MIDDLE EAST & AFRICA

- 8.1 Middle East & Africa Ship Loader and Unloader by Country
 - 8.1.1 Middle East & Africa Ship Loader and Unloader Sales by Country (2019-2024)
- 8.1.2 Middle East & Africa Ship Loader and Unloader Revenue by Country (2019-2024)
- 8.2 Middle East & Africa Ship Loader and Unloader Sales by Type
- 8.3 Middle East & Africa Ship Loader and Unloader Sales by Application
- 8.4 Egypt
- 8.5 South Africa
- 8.6 Israel
- 8.7 Turkey
- 8.8 GCC Countries

9 MARKET DRIVERS, CHALLENGES AND TRENDS

- 9.1 Market Drivers & Growth Opportunities
- 9.2 Market Challenges & Risks
- 9.3 Industry Trends

10 MANUFACTURING COST STRUCTURE ANALYSIS

- 10.1 Raw Material and Suppliers
- 10.2 Manufacturing Cost Structure Analysis of Ship Loader and Unloader
- 10.3 Manufacturing Process Analysis of Ship Loader and Unloader
- 10.4 Industry Chain Structure of Ship Loader and Unloader

11 MARKETING, DISTRIBUTORS AND CUSTOMER

- 11.1 Sales Channel
 - 11.1.1 Direct Channels
- 11.1.2 Indirect Channels
- 11.2 Ship Loader and Unloader Distributors
- 11.3 Ship Loader and Unloader Customer

12 WORLD FORECAST REVIEW FOR SHIP LOADER AND UNLOADER BY GEOGRAPHIC REGION

12.1 Global Ship Loader and Unloader Market Size Forecast by Region



- 12.1.1 Global Ship Loader and Unloader Forecast by Region (2025-2030)
- 12.1.2 Global Ship Loader and Unloader Annual Revenue Forecast by Region (2025-2030)
- 12.2 Americas Forecast by Country
- 12.3 APAC Forecast by Region
- 12.4 Europe Forecast by Country
- 12.5 Middle East & Africa Forecast by Country
- 12.6 Global Ship Loader and Unloader Forecast by Type
- 12.7 Global Ship Loader and Unloader Forecast by Application

13 KEY PLAYERS ANALYSIS

- 13.1 TRF Limited (TATA Group)
 - 13.1.1 TRF Limited (TATA Group) Company Information
- 13.1.2 TRF Limited (TATA Group) Ship Loader and Unloader Product Portfolios and Specifications
- 13.1.3 TRF Limited (TATA Group) Ship Loader and Unloader Sales, Revenue, Price and Gross Margin (2019-2024)
 - 13.1.4 TRF Limited (TATA Group) Main Business Overview
 - 13.1.5 TRF Limited (TATA Group) Latest Developments
- 13.2 Liebherr
- 13.2.1 Liebherr Company Information
- 13.2.2 Liebherr Ship Loader and Unloader Product Portfolios and Specifications
- 13.2.3 Liebherr Ship Loader and Unloader Sales, Revenue, Price and Gross Margin (2019-2024)
 - 13.2.4 Liebherr Main Business Overview
 - 13.2.5 Liebherr Latest Developments
- 13.3 Hitachi Construction Machinery
 - 13.3.1 Hitachi Construction Machinery Company Information
- 13.3.2 Hitachi Construction Machinery Ship Loader and Unloader Product Portfolios and Specifications
- 13.3.3 Hitachi Construction Machinery Ship Loader and Unloader Sales, Revenue, Price and Gross Margin (2019-2024)
 - 13.3.4 Hitachi Construction Machinery Main Business Overview
 - 13.3.5 Hitachi Construction Machinery Latest Developments
- 13.4 Terex Corporation
 - 13.4.1 Terex Corporation Company Information
- 13.4.2 Terex Corporation Ship Loader and Unloader Product Portfolios and Specifications



- 13.4.3 Terex Corporation Ship Loader and Unloader Sales, Revenue, Price and Gross Margin (2019-2024)
 - 13.4.4 Terex Corporation Main Business Overview
 - 13.4.5 Terex Corporation Latest Developments
- 13.5 Techint
 - 13.5.1 Techint Company Information
 - 13.5.2 Techint Ship Loader and Unloader Product Portfolios and Specifications
- 13.5.3 Techint Ship Loader and Unloader Sales, Revenue, Price and Gross Margin (2019-2024)
 - 13.5.4 Techint Main Business Overview
 - 13.5.5 Techint Latest Developments
- 13.6 Taiyuan Heavy Machinery Group
- 13.6.1 Taiyuan Heavy Machinery Group Company Information
- 13.6.2 Taiyuan Heavy Machinery Group Ship Loader and Unloader Product Portfolios and Specifications
- 13.6.3 Taiyuan Heavy Machinery Group Ship Loader and Unloader Sales, Revenue, Price and Gross Margin (2019-2024)
 - 13.6.4 Taiyuan Heavy Machinery Group Main Business Overview
 - 13.6.5 Taiyuan Heavy Machinery Group Latest Developments
- 13.7 Sanyhi
 - 13.7.1 Sanyhi Company Information
 - 13.7.2 Sanyhi Ship Loader and Unloader Product Portfolios and Specifications
- 13.7.3 Sanyhi Ship Loader and Unloader Sales, Revenue, Price and Gross Margin (2019-2024)
 - 13.7.4 Sanyhi Main Business Overview
 - 13.7.5 Sanyhi Latest Developments
- 13.8 Thyssenkrupp
 - 13.8.1 Thyssenkrupp Company Information
 - 13.8.2 Thyssenkrupp Ship Loader and Unloader Product Portfolios and Specifications
- 13.8.3 Thyssenkrupp Ship Loader and Unloader Sales, Revenue, Price and Gross Margin (2019-2024)
 - 13.8.4 Thyssenkrupp Main Business Overview
 - 13.8.5 Thyssenkrupp Latest Developments
- 13.9 L?H Industrial
 - 13.9.1 L?H Industrial Company Information
 - 13.9.2 L?H Industrial Ship Loader and Unloader Product Portfolios and Specifications
- 13.9.3 L?H Industrial Ship Loader and Unloader Sales, Revenue, Price and Gross Margin (2019-2024)
- 13.9.4 L?H Industrial Main Business Overview



- 13.9.5 L?H Industrial Latest Developments
- 13.10 Kawasaki Heavy Industries
 - 13.10.1 Kawasaki Heavy Industries Company Information
- 13.10.2 Kawasaki Heavy Industries Ship Loader and Unloader Product Portfolios and Specifications
- 13.10.3 Kawasaki Heavy Industries Ship Loader and Unloader Sales, Revenue, Price and Gross Margin (2019-2024)
 - 13.10.4 Kawasaki Heavy Industries Main Business Overview
 - 13.10.5 Kawasaki Heavy Industries Latest Developments
- 13.11 SENNEBOGEN Maschinenfabrik GmbH
- 13.11.1 SENNEBOGEN Maschinenfabrik GmbH Company Information
- 13.11.2 SENNEBOGEN Maschinenfabrik GmbH Ship Loader and Unloader Product Portfolios and Specifications
- 13.11.3 SENNEBOGEN Maschinenfabrik GmbH Ship Loader and Unloader Sales, Revenue, Price and Gross Margin (2019-2024)
 - 13.11.4 SENNEBOGEN Maschinenfabrik GmbH Main Business Overview
- 13.11.5 SENNEBOGEN Maschinenfabrik GmbH Latest Developments
- 13.12 IHI Transport Machinery
 - 13.12.1 IHI Transport Machinery Company Information
- 13.12.2 IHI Transport Machinery Ship Loader and Unloader Product Portfolios and Specifications
- 13.12.3 IHI Transport Machinery Ship Loader and Unloader Sales, Revenue, Price and Gross Margin (2019-2024)
 - 13.12.4 IHI Transport Machinery Main Business Overview
 - 13.12.5 IHI Transport Machinery Latest Developments
- 13.13 Yichao Technology
- 13.13.1 Yichao Technology Company Information
- 13.13.2 Yichao Technology Ship Loader and Unloader Product Portfolios and Specifications
- 13.13.3 Yichao Technology Ship Loader and Unloader Sales, Revenue, Price and Gross Margin (2019-2024)
 - 13.13.4 Yichao Technology Main Business Overview
 - 13.13.5 Yichao Technology Latest Developments
- 13.14 Elecon Engineering Company
 - 13.14.1 Elecon Engineering Company Company Information
- 13.14.2 Elecon Engineering Company Ship Loader and Unloader Product Portfolios and Specifications
- 13.14.3 Elecon Engineering Company Ship Loader and Unloader Sales, Revenue, Price and Gross Margin (2019-2024)



- 13.14.4 Elecon Engineering Company Main Business Overview
- 13.14.5 Elecon Engineering Company Latest Developments
- 13.15 Bevcon Wayors
 - 13.15.1 Bevcon Wayors Company Information
- 13.15.2 Bevcon Wayors Ship Loader and Unloader Product Portfolios and Specifications
- 13.15.3 Bevcon Wayors Ship Loader and Unloader Sales, Revenue, Price and Gross Margin (2019-2024)
 - 13.15.4 Bevcon Wayors Main Business Overview
 - 13.15.5 Bevcon Wayors Latest Developments

14 RESEARCH FINDINGS AND CONCLUSION



List Of Tables

LIST OF TABLES

- Table 1. Ship Loader and Unloader Annual Sales CAGR by Geographic Region (2019, 2023 & 2030) & (\$ millions)
- Table 2. Ship Loader and Unloader Annual Sales CAGR by Country/Region (2019, 2023 & 2030) & (\$ millions)
- Table 3. Major Players of Large
- Table 4. Major Players of Small and Medium
- Table 5. Global Ship Loader and Unloader Sales by Type (2019-2024) & (K Units)
- Table 6. Global Ship Loader and Unloader Sales Market Share by Type (2019-2024)
- Table 7. Global Ship Loader and Unloader Revenue by Type (2019-2024) & (\$ million)
- Table 8. Global Ship Loader and Unloader Revenue Market Share by Type (2019-2024)
- Table 9. Global Ship Loader and Unloader Sale Price by Type (2019-2024) & (US\$/Unit)
- Table 10. Global Ship Loader and Unloader Sales by Application (2019-2024) & (K Units)
- Table 11. Global Ship Loader and Unloader Sales Market Share by Application (2019-2024)
- Table 12. Global Ship Loader and Unloader Revenue by Application (2019-2024)
- Table 13. Global Ship Loader and Unloader Revenue Market Share by Application (2019-2024)
- Table 14. Global Ship Loader and Unloader Sale Price by Application (2019-2024) & (US\$/Unit)
- Table 15. Global Ship Loader and Unloader Sales by Company (2019-2024) & (K Units)
- Table 16. Global Ship Loader and Unloader Sales Market Share by Company (2019-2024)
- Table 17. Global Ship Loader and Unloader Revenue by Company (2019-2024) (\$ Millions)
- Table 18. Global Ship Loader and Unloader Revenue Market Share by Company (2019-2024)
- Table 19. Global Ship Loader and Unloader Sale Price by Company (2019-2024) & (US\$/Unit)
- Table 20. Key Manufacturers Ship Loader and Unloader Producing Area Distribution and Sales Area
- Table 21. Players Ship Loader and Unloader Products Offered
- Table 22. Ship Loader and Unloader Concentration Ratio (CR3, CR5 and CR10) & (2019-2024)



- Table 23. New Products and Potential Entrants
- Table 24. Mergers & Acquisitions, Expansion
- Table 25. Global Ship Loader and Unloader Sales by Geographic Region (2019-2024) & (K Units)
- Table 26. Global Ship Loader and Unloader Sales Market Share Geographic Region (2019-2024)
- Table 27. Global Ship Loader and Unloader Revenue by Geographic Region (2019-2024) & (\$ millions)
- Table 28. Global Ship Loader and Unloader Revenue Market Share by Geographic Region (2019-2024)
- Table 29. Global Ship Loader and Unloader Sales by Country/Region (2019-2024) & (K Units)
- Table 30. Global Ship Loader and Unloader Sales Market Share by Country/Region (2019-2024)
- Table 31. Global Ship Loader and Unloader Revenue by Country/Region (2019-2024) & (\$ millions)
- Table 32. Global Ship Loader and Unloader Revenue Market Share by Country/Region (2019-2024)
- Table 33. Americas Ship Loader and Unloader Sales by Country (2019-2024) & (K Units)
- Table 34. Americas Ship Loader and Unloader Sales Market Share by Country (2019-2024)
- Table 35. Americas Ship Loader and Unloader Revenue by Country (2019-2024) & (\$ Millions)
- Table 36. Americas Ship Loader and Unloader Revenue Market Share by Country (2019-2024)
- Table 37. Americas Ship Loader and Unloader Sales by Type (2019-2024) & (K Units)
- Table 38. Americas Ship Loader and Unloader Sales by Application (2019-2024) & (K Units)
- Table 39. APAC Ship Loader and Unloader Sales by Region (2019-2024) & (K Units)
- Table 40. APAC Ship Loader and Unloader Sales Market Share by Region (2019-2024)
- Table 41. APAC Ship Loader and Unloader Revenue by Region (2019-2024) & (\$ Millions)
- Table 42. APAC Ship Loader and Unloader Revenue Market Share by Region (2019-2024)
- Table 43. APAC Ship Loader and Unloader Sales by Type (2019-2024) & (K Units)
- Table 44. APAC Ship Loader and Unloader Sales by Application (2019-2024) & (K Units)
- Table 45. Europe Ship Loader and Unloader Sales by Country (2019-2024) & (K Units)



Table 46. Europe Ship Loader and Unloader Sales Market Share by Country (2019-2024)

Table 47. Europe Ship Loader and Unloader Revenue by Country (2019-2024) & (\$ Millions)

Table 48. Europe Ship Loader and Unloader Revenue Market Share by Country (2019-2024)

Table 49. Europe Ship Loader and Unloader Sales by Type (2019-2024) & (K Units)

Table 50. Europe Ship Loader and Unloader Sales by Application (2019-2024) & (K Units)

Table 51. Middle East & Africa Ship Loader and Unloader Sales by Country (2019-2024) & (K Units)

Table 52. Middle East & Africa Ship Loader and Unloader Sales Market Share by Country (2019-2024)

Table 53. Middle East & Africa Ship Loader and Unloader Revenue by Country (2019-2024) & (\$ Millions)

Table 54. Middle East & Africa Ship Loader and Unloader Revenue Market Share by Country (2019-2024)

Table 55. Middle East & Africa Ship Loader and Unloader Sales by Type (2019-2024) & (K Units)

Table 56. Middle East & Africa Ship Loader and Unloader Sales by Application (2019-2024) & (K Units)

Table 57. Key Market Drivers & Growth Opportunities of Ship Loader and Unloader

Table 58. Key Market Challenges & Risks of Ship Loader and Unloader

Table 59. Key Industry Trends of Ship Loader and Unloader

Table 60. Ship Loader and Unloader Raw Material

Table 61. Key Suppliers of Raw Materials

Table 62. Ship Loader and Unloader Distributors List

Table 63. Ship Loader and Unloader Customer List

Table 64. Global Ship Loader and Unloader Sales Forecast by Region (2025-2030) & (K Units)

Table 65. Global Ship Loader and Unloader Revenue Forecast by Region (2025-2030) & (\$ millions)

Table 66. Americas Ship Loader and Unloader Sales Forecast by Country (2025-2030) & (K Units)

Table 67. Americas Ship Loader and Unloader Revenue Forecast by Country (2025-2030) & (\$ millions)

Table 68. APAC Ship Loader and Unloader Sales Forecast by Region (2025-2030) & (K Units)

Table 69. APAC Ship Loader and Unloader Revenue Forecast by Region (2025-2030)



& (\$ millions)

Table 70. Europe Ship Loader and Unloader Sales Forecast by Country (2025-2030) & (K Units)

Table 71. Europe Ship Loader and Unloader Revenue Forecast by Country (2025-2030) & (\$ millions)

Table 72. Middle East & Africa Ship Loader and Unloader Sales Forecast by Country (2025-2030) & (K Units)

Table 73. Middle East & Africa Ship Loader and Unloader Revenue Forecast by Country (2025-2030) & (\$ millions)

Table 74. Global Ship Loader and Unloader Sales Forecast by Type (2025-2030) & (K Units)

Table 75. Global Ship Loader and Unloader Revenue Forecast by Type (2025-2030) & (\$ Millions)

Table 76. Global Ship Loader and Unloader Sales Forecast by Application (2025-2030) & (K Units)

Table 77. Global Ship Loader and Unloader Revenue Forecast by Application (2025-2030) & (\$ Millions)

Table 78. TRF Limited (TATA Group) Basic Information, Ship Loader and Unloader Manufacturing Base, Sales Area and Its Competitors

Table 79. TRF Limited (TATA Group) Ship Loader and Unloader Product Portfolios and Specifications

Table 80. TRF Limited (TATA Group) Ship Loader and Unloader Sales (K Units),

Revenue (\$ Million), Price (US\$/Unit) and Gross Margin (2019-2024)

Table 81. TRF Limited (TATA Group) Main Business

Table 82. TRF Limited (TATA Group) Latest Developments

Table 83. Liebherr Basic Information, Ship Loader and Unloader Manufacturing Base, Sales Area and Its Competitors

Table 84. Liebherr Ship Loader and Unloader Product Portfolios and Specifications

Table 85. Liebherr Ship Loader and Unloader Sales (K Units), Revenue (\$ Million),

Price (US\$/Unit) and Gross Margin (2019-2024)

Table 86. Liebherr Main Business

Table 87. Liebherr Latest Developments

Table 88. Hitachi Construction Machinery Basic Information, Ship Loader and Unloader Manufacturing Base, Sales Area and Its Competitors

Table 89. Hitachi Construction Machinery Ship Loader and Unloader Product Portfolios and Specifications

Table 90. Hitachi Construction Machinery Ship Loader and Unloader Sales (K Units),

Revenue (\$ Million), Price (US\$/Unit) and Gross Margin (2019-2024)

Table 91. Hitachi Construction Machinery Main Business



Table 92. Hitachi Construction Machinery Latest Developments

Table 93. Terex Corporation Basic Information, Ship Loader and Unloader

Manufacturing Base, Sales Area and Its Competitors

Table 94. Terex Corporation Ship Loader and Unloader Product Portfolios and Specifications

Table 95. Terex Corporation Ship Loader and Unloader Sales (K Units), Revenue (\$ Million), Price (US\$/Unit) and Gross Margin (2019-2024)

Table 96. Terex Corporation Main Business

Table 97. Terex Corporation Latest Developments

Table 98. Techint Basic Information, Ship Loader and Unloader Manufacturing Base,

Sales Area and Its Competitors

Table 99. Techint Ship Loader and Unloader Product Portfolios and Specifications

Table 100. Techint Ship Loader and Unloader Sales (K Units), Revenue (\$ Million),

Price (US\$/Unit) and Gross Margin (2019-2024)

Table 101. Techint Main Business

Table 102. Techint Latest Developments

Table 103. Taiyuan Heavy Machinery Group Basic Information, Ship Loader and

Unloader Manufacturing Base, Sales Area and Its Competitors

Table 104. Taiyuan Heavy Machinery Group Ship Loader and Unloader Product

Portfolios and Specifications

Table 105. Taiyuan Heavy Machinery Group Ship Loader and Unloader Sales (K Units),

Revenue (\$ Million), Price (US\$/Unit) and Gross Margin (2019-2024)

Table 106. Taiyuan Heavy Machinery Group Main Business

Table 107. Taiyuan Heavy Machinery Group Latest Developments

Table 108. Sanyhi Basic Information, Ship Loader and Unloader Manufacturing Base,

Sales Area and Its Competitors

Table 109. Sanyhi Ship Loader and Unloader Product Portfolios and Specifications

Table 110. Sanyhi Ship Loader and Unloader Sales (K Units), Revenue (\$ Million), Price

(US\$/Unit) and Gross Margin (2019-2024)

Table 111. Sanyhi Main Business

Table 112. Sanyhi Latest Developments

Table 113. Thyssenkrupp Basic Information, Ship Loader and Unloader Manufacturing

Base, Sales Area and Its Competitors

Table 114. Thyssenkrupp Ship Loader and Unloader Product Portfolios and

Specifications

Table 115. Thyssenkrupp Ship Loader and Unloader Sales (K Units), Revenue (\$

Million), Price (US\$/Unit) and Gross Margin (2019-2024)

Table 116. Thyssenkrupp Main Business

Table 117. Thyssenkrupp Latest Developments



Table 118. L?H Industrial Basic Information, Ship Loader and Unloader Manufacturing Base, Sales Area and Its Competitors

Table 119. L?H Industrial Ship Loader and Unloader Product Portfolios and Specifications

Table 120. L?H Industrial Ship Loader and Unloader Sales (K Units), Revenue (\$ Million), Price (US\$/Unit) and Gross Margin (2019-2024)

Table 121. L?H Industrial Main Business

Table 122. L?H Industrial Latest Developments

Table 123. Kawasaki Heavy Industries Basic Information, Ship Loader and Unloader Manufacturing Base, Sales Area and Its Competitors

Table 124. Kawasaki Heavy Industries Ship Loader and Unloader Product Portfolios and Specifications

Table 125. Kawasaki Heavy Industries Ship Loader and Unloader Sales (K Units),

Revenue (\$ Million), Price (US\$/Unit) and Gross Margin (2019-2024)

Table 126. Kawasaki Heavy Industries Main Business

Table 127. Kawasaki Heavy Industries Latest Developments

Table 128. SENNEBOGEN Maschinenfabrik GmbH Basic Information, Ship Loader and Unloader Manufacturing Base, Sales Area and Its Competitors

Table 129. SENNEBOGEN Maschinenfabrik GmbH Ship Loader and Unloader Product Portfolios and Specifications

Table 130. SENNEBOGEN Maschinenfabrik GmbH Ship Loader and Unloader Sales (K Units), Revenue (\$ Million), Price (US\$/Unit) and Gross Margin (2019-2024)

Table 131. SENNEBOGEN Maschinenfabrik GmbH Main Business

Table 132. SENNEBOGEN Maschinenfabrik GmbH Latest Developments

Table 133. IHI Transport Machinery Basic Information, Ship Loader and Unloader Manufacturing Base, Sales Area and Its Competitors

Table 134. IHI Transport Machinery Ship Loader and Unloader Product Portfolios and Specifications

Table 135. IHI Transport Machinery Ship Loader and Unloader Sales (K Units),

Revenue (\$ Million), Price (US\$/Unit) and Gross Margin (2019-2024)

Table 136. IHI Transport Machinery Main Business

Table 137. IHI Transport Machinery Latest Developments

Table 138. Yichao Technology Basic Information, Ship Loader and Unloader

Manufacturing Base, Sales Area and Its Competitors

Table 139. Yichao Technology Ship Loader and Unloader Product Portfolios and Specifications

Table 140. Yichao Technology Ship Loader and Unloader Sales (K Units), Revenue (\$ Million), Price (US\$/Unit) and Gross Margin (2019-2024)

Table 141. Yichao Technology Main Business



Table 142. Yichao Technology Latest Developments

Table 143. Elecon Engineering Company Basic Information, Ship Loader and Unloader Manufacturing Base, Sales Area and Its Competitors

Table 144. Elecon Engineering Company Ship Loader and Unloader Product Portfolios and Specifications

Table 145. Elecon Engineering Company Ship Loader and Unloader Sales (K Units),

Revenue (\$ Million), Price (US\$/Unit) and Gross Margin (2019-2024)

Table 146. Elecon Engineering Company Main Business

Table 147. Elecon Engineering Company Latest Developments

Table 148. Bevcon Wayors Basic Information, Ship Loader and Unloader Manufacturing Base, Sales Area and Its Competitors

Table 149. Bevcon Wayors Ship Loader and Unloader Product Portfolios and Specifications

Table 150. Bevcon Wayors Ship Loader and Unloader Sales (K Units), Revenue (\$ Million), Price (US\$/Unit) and Gross Margin (2019-2024)

Table 151. Bevcon Wayors Main Business

Table 152. Bevcon Wayors Latest Developments



List Of Figures

LIST OF FIGURES

- Figure 1. Picture of Ship Loader and Unloader
- Figure 2. Ship Loader and Unloader Report Years Considered
- Figure 3. Research Objectives
- Figure 4. Research Methodology
- Figure 5. Research Process and Data Source
- Figure 6. Global Ship Loader and Unloader Sales Growth Rate 2019-2030 (K Units)
- Figure 7. Global Ship Loader and Unloader Revenue Growth Rate 2019-2030 (\$ Millions)
- Figure 8. Ship Loader and Unloader Sales by Region (2019, 2023 & 2030) & (\$ Millions)
- Figure 9. Product Picture of Large
- Figure 10. Product Picture of Small and Medium
- Figure 11. Global Ship Loader and Unloader Sales Market Share by Type in 2023
- Figure 12. Global Ship Loader and Unloader Revenue Market Share by Type (2019-2024)
- Figure 13. Ship Loader and Unloader Consumed in Ports and Terminals
- Figure 14. Global Ship Loader and Unloader Market: Ports and Terminals (2019-2024) & (K Units)
- Figure 15. Ship Loader and Unloader Consumed in Others
- Figure 16. Global Ship Loader and Unloader Market: Others (2019-2024) & (K Units)
- Figure 17. Global Ship Loader and Unloader Sales Market Share by Application (2023)
- Figure 18. Global Ship Loader and Unloader Revenue Market Share by Application in 2023
- Figure 19. Ship Loader and Unloader Sales Market by Company in 2023 (K Units)
- Figure 20. Global Ship Loader and Unloader Sales Market Share by Company in 2023
- Figure 21. Ship Loader and Unloader Revenue Market by Company in 2023 (\$ Million)
- Figure 22. Global Ship Loader and Unloader Revenue Market Share by Company in 2023
- Figure 23. Global Ship Loader and Unloader Sales Market Share by Geographic Region (2019-2024)
- Figure 24. Global Ship Loader and Unloader Revenue Market Share by Geographic Region in 2023
- Figure 25. Americas Ship Loader and Unloader Sales 2019-2024 (K Units)
- Figure 26. Americas Ship Loader and Unloader Revenue 2019-2024 (\$ Millions)
- Figure 27. APAC Ship Loader and Unloader Sales 2019-2024 (K Units)
- Figure 28. APAC Ship Loader and Unloader Revenue 2019-2024 (\$ Millions)



- Figure 29. Europe Ship Loader and Unloader Sales 2019-2024 (K Units)
- Figure 30. Europe Ship Loader and Unloader Revenue 2019-2024 (\$ Millions)
- Figure 31. Middle East & Africa Ship Loader and Unloader Sales 2019-2024 (K Units)
- Figure 32. Middle East & Africa Ship Loader and Unloader Revenue 2019-2024 (\$ Millions)
- Figure 33. Americas Ship Loader and Unloader Sales Market Share by Country in 2023
- Figure 34. Americas Ship Loader and Unloader Revenue Market Share by Country in 2023
- Figure 35. Americas Ship Loader and Unloader Sales Market Share by Type (2019-2024)
- Figure 36. Americas Ship Loader and Unloader Sales Market Share by Application (2019-2024)
- Figure 37. United States Ship Loader and Unloader Revenue Growth 2019-2024 (\$ Millions)
- Figure 38. Canada Ship Loader and Unloader Revenue Growth 2019-2024 (\$ Millions)
- Figure 39. Mexico Ship Loader and Unloader Revenue Growth 2019-2024 (\$ Millions)
- Figure 40. Brazil Ship Loader and Unloader Revenue Growth 2019-2024 (\$ Millions)
- Figure 41. APAC Ship Loader and Unloader Sales Market Share by Region in 2023
- Figure 42. APAC Ship Loader and Unloader Revenue Market Share by Regions in 2023
- Figure 43. APAC Ship Loader and Unloader Sales Market Share by Type (2019-2024)
- Figure 44. APAC Ship Loader and Unloader Sales Market Share by Application (2019-2024)
- Figure 45. China Ship Loader and Unloader Revenue Growth 2019-2024 (\$ Millions)
- Figure 46. Japan Ship Loader and Unloader Revenue Growth 2019-2024 (\$ Millions)
- Figure 47. South Korea Ship Loader and Unloader Revenue Growth 2019-2024 (\$ Millions)
- Figure 48. Southeast Asia Ship Loader and Unloader Revenue Growth 2019-2024 (\$ Millions)
- Figure 49. India Ship Loader and Unloader Revenue Growth 2019-2024 (\$ Millions)
- Figure 50. Australia Ship Loader and Unloader Revenue Growth 2019-2024 (\$ Millions)
- Figure 51. China Taiwan Ship Loader and Unloader Revenue Growth 2019-2024 (\$ Millions)
- Figure 52. Europe Ship Loader and Unloader Sales Market Share by Country in 2023
- Figure 53. Europe Ship Loader and Unloader Revenue Market Share by Country in 2023
- Figure 54. Europe Ship Loader and Unloader Sales Market Share by Type (2019-2024)
- Figure 55. Europe Ship Loader and Unloader Sales Market Share by Application (2019-2024)
- Figure 56. Germany Ship Loader and Unloader Revenue Growth 2019-2024 (\$ Millions)



- Figure 57. France Ship Loader and Unloader Revenue Growth 2019-2024 (\$ Millions)
- Figure 58. UK Ship Loader and Unloader Revenue Growth 2019-2024 (\$ Millions)
- Figure 59. Italy Ship Loader and Unloader Revenue Growth 2019-2024 (\$ Millions)
- Figure 60. Russia Ship Loader and Unloader Revenue Growth 2019-2024 (\$ Millions)
- Figure 61. Middle East & Africa Ship Loader and Unloader Sales Market Share by Country in 2023
- Figure 62. Middle East & Africa Ship Loader and Unloader Revenue Market Share by Country in 2023
- Figure 63. Middle East & Africa Ship Loader and Unloader Sales Market Share by Type (2019-2024)
- Figure 64. Middle East & Africa Ship Loader and Unloader Sales Market Share by Application (2019-2024)
- Figure 65. Egypt Ship Loader and Unloader Revenue Growth 2019-2024 (\$ Millions)
- Figure 66. South Africa Ship Loader and Unloader Revenue Growth 2019-2024 (\$ Millions)
- Figure 67. Israel Ship Loader and Unloader Revenue Growth 2019-2024 (\$ Millions)
- Figure 68. Turkey Ship Loader and Unloader Revenue Growth 2019-2024 (\$ Millions)
- Figure 69. GCC Country Ship Loader and Unloader Revenue Growth 2019-2024 (\$ Millions)
- Figure 70. Manufacturing Cost Structure Analysis of Ship Loader and Unloader in 2023
- Figure 71. Manufacturing Process Analysis of Ship Loader and Unloader
- Figure 72. Industry Chain Structure of Ship Loader and Unloader
- Figure 73. Channels of Distribution
- Figure 74. Global Ship Loader and Unloader Sales Market Forecast by Region (2025-2030)
- Figure 75. Global Ship Loader and Unloader Revenue Market Share Forecast by Region (2025-2030)
- Figure 76. Global Ship Loader and Unloader Sales Market Share Forecast by Type (2025-2030)
- Figure 77. Global Ship Loader and Unloader Revenue Market Share Forecast by Type (2025-2030)
- Figure 78. Global Ship Loader and Unloader Sales Market Share Forecast by Application (2025-2030)
- Figure 79. Global Ship Loader and Unloader Revenue Market Share Forecast by Application (2025-2030)



I would like to order

Product name: Global Ship Loader and Unloader Market Growth 2024-2030

Product link: https://marketpublishers.com/r/G34104C901DEN.html

Price: US\$ 3,660.00 (Single User License / Electronic Delivery)

If you want to order Corporate License or Hard Copy, please, contact our Customer

Service:

info@marketpublishers.com

Payment

To pay by Credit Card (Visa, MasterCard, American Express, PayPal), please, click button on product page https://marketpublishers.com/r/G34104C901DEN.html

To pay by Wire Transfer, please, fill in your contact details in the form below:

First name:	
Last name:	
Email:	
Company:	
Address:	
City:	
Zip code:	
Country:	
Tel:	
Fax:	
Your message:	
	**All fields are required
	Custumer signature

Please, note that by ordering from marketpublishers.com you are agreeing to our Terms & Conditions at https://marketpublishers.com/docs/terms.html

To place an order via fax simply print this form, fill in the information below and fax the completed form to +44 20 7900 3970