

# Global Shaft Mounted Gear Motors Market Growth 2023-2029

https://marketpublishers.com/r/GB9A87DA3BA7EN.html

Date: March 2023

Pages: 118

Price: US\$ 3,660.00 (Single User License)

ID: GB9A87DA3BA7EN

#### **Abstracts**

The report requires updating with new data and is sent in 48 hours after order is placed.

The shaft mounted gear motor is easy to install, easy to install and clean. The device is light and has good performance. It is a reliable driver for all material handling applications.

LPI (LP Information)' newest research report, the "Shaft Mounted Gear Motors Industry Forecast" looks at past sales and reviews total world Shaft Mounted Gear Motors sales in 2022, providing a comprehensive analysis by region and market sector of projected Shaft Mounted Gear Motors sales for 2023 through 2029. With Shaft Mounted Gear Motors sales broken down by region, market sector and sub-sector, this report provides a detailed analysis in US\$ millions of the world Shaft Mounted Gear Motors industry.

This Insight Report provides a comprehensive analysis of the global Shaft Mounted Gear Motors landscape and highlights key trends related to product segmentation, company formation, revenue, and market share, latest development, and M&A activity. This report also analyzes the strategies of leading global companies with a focus on Shaft Mounted Gear Motors portfolios and capabilities, market entry strategies, market positions, and geographic footprints, to better understand these firms' unique position in an accelerating global Shaft Mounted Gear Motors market.

This Insight Report evaluates the key market trends, drivers, and affecting factors shaping the global outlook for Shaft Mounted Gear Motors and breaks down the forecast by type, by application, geography, and market size to highlight emerging pockets of opportunity. With a transparent methodology based on hundreds of bottom-up qualitative and quantitative market inputs, this study forecast offers a highly nuanced



view of the current state and future trajectory in the global Shaft Mounted Gear Motors.

The global Shaft Mounted Gear Motors market size is projected to grow from US\$ million in 2022 to US\$ million in 2029; it is expected to grow at a CAGR of % from 2023 to 2029.

United States market for Shaft Mounted Gear Motors is estimated to increase from US\$ million in 2022 to US\$ million by 2029, at a CAGR of % from 2023 through 2029.

China market for Shaft Mounted Gear Motors is estimated to increase from US\$ million in 2022 to US\$ million by 2029, at a CAGR of % from 2023 through 2029.

Europe market for Shaft Mounted Gear Motors is estimated to increase from US\$ million in 2022 to US\$ million by 2029, at a CAGR of % from 2023 through 2029.

Global key Shaft Mounted Gear Motors players cover Sumitomo Heavy Industries, Regal Beloit Americas, NORD Drivesystems, KG International, Watt Drive WEG Group, Altra Industrial Motion Corp, ABB, BISON GEAR and GearedMotors.co.uk, etc. In terms of revenue, the global two largest companies occupied for a share nearly % in 2022.

This report presents a comprehensive overview, market shares, and growth opportunities of Shaft Mounted Gear Motors market by product type, application, key manufacturers and key regions and countries.

Market Segmentation:

Segmentation by type

Horizontal Gear Motors


Vertical Gear Motors

Segmentation by application

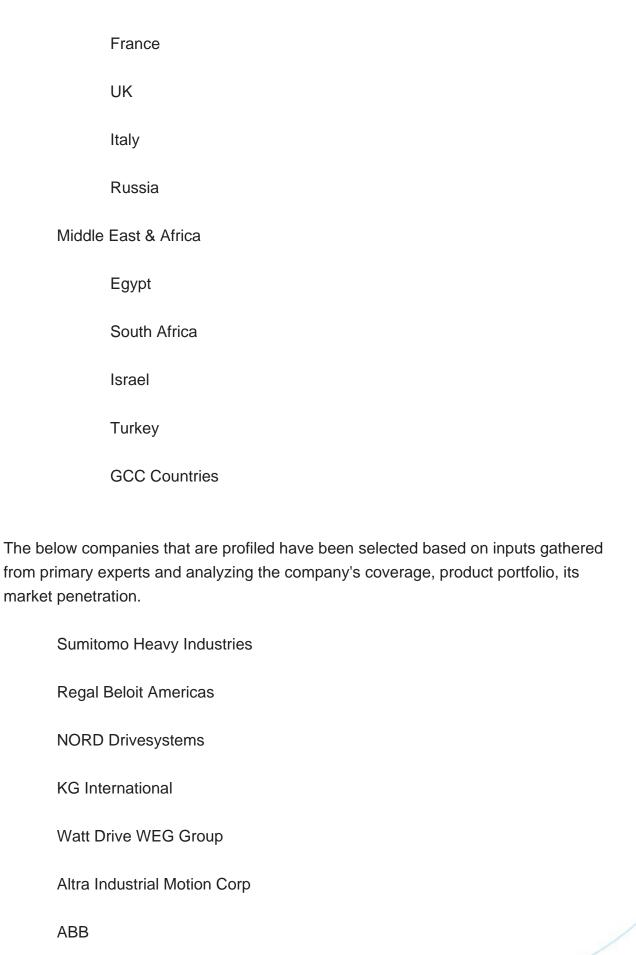
Cement Industry

Food and Beverage Industry

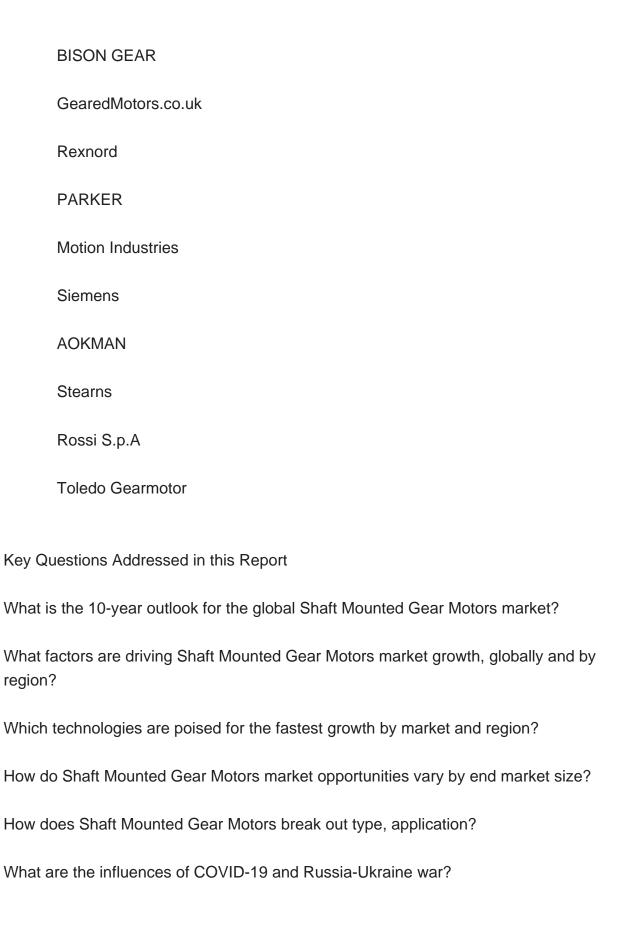














#### **Contents**

#### 1 SCOPE OF THE REPORT

- 1.1 Market Introduction
- 1.2 Years Considered
- 1.3 Research Objectives
- 1.4 Market Research Methodology
- 1.5 Research Process and Data Source
- 1.6 Economic Indicators
- 1.7 Currency Considered
- 1.8 Market Estimation Caveats

#### **2 EXECUTIVE SUMMARY**

- 2.1 World Market Overview
  - 2.1.1 Global Shaft Mounted Gear Motors Annual Sales 2018-2029
- 2.1.2 World Current & Future Analysis for Shaft Mounted Gear Motors by Geographic Region, 2018, 2022 & 2029
- 2.1.3 World Current & Future Analysis for Shaft Mounted Gear Motors by Country/Region, 2018, 2022 & 2029
- 2.2 Shaft Mounted Gear Motors Segment by Type
  - 2.2.1 Horizontal Gear Motors
  - 2.2.2 Vertical Gear Motors
- 2.3 Shaft Mounted Gear Motors Sales by Type
  - 2.3.1 Global Shaft Mounted Gear Motors Sales Market Share by Type (2018-2023)
- 2.3.2 Global Shaft Mounted Gear Motors Revenue and Market Share by Type (2018-2023)
- 2.3.3 Global Shaft Mounted Gear Motors Sale Price by Type (2018-2023)
- 2.4 Shaft Mounted Gear Motors Segment by Application
  - 2.4.1 Cement Industry
  - 2.4.2 Food and Beverage Industry
  - 2.4.3 Metal Industry
  - 2.4.4 Mining Industry
  - 2.4.5 Production Machinery
  - 2.4.6 Other
- 2.5 Shaft Mounted Gear Motors Sales by Application
- 2.5.1 Global Shaft Mounted Gear Motors Sale Market Share by Application (2018-2023)



- 2.5.2 Global Shaft Mounted Gear Motors Revenue and Market Share by Application (2018-2023)
  - 2.5.3 Global Shaft Mounted Gear Motors Sale Price by Application (2018-2023)

#### **3 GLOBAL SHAFT MOUNTED GEAR MOTORS BY COMPANY**

- 3.1 Global Shaft Mounted Gear Motors Breakdown Data by Company
  - 3.1.1 Global Shaft Mounted Gear Motors Annual Sales by Company (2018-2023)
- 3.1.2 Global Shaft Mounted Gear Motors Sales Market Share by Company (2018-2023)
- 3.2 Global Shaft Mounted Gear Motors Annual Revenue by Company (2018-2023)
- 3.2.1 Global Shaft Mounted Gear Motors Revenue by Company (2018-2023)
- 3.2.2 Global Shaft Mounted Gear Motors Revenue Market Share by Company (2018-2023)
- 3.3 Global Shaft Mounted Gear Motors Sale Price by Company
- 3.4 Key Manufacturers Shaft Mounted Gear Motors Producing Area Distribution, Sales Area, Product Type
  - 3.4.1 Key Manufacturers Shaft Mounted Gear Motors Product Location Distribution
  - 3.4.2 Players Shaft Mounted Gear Motors Products Offered
- 3.5 Market Concentration Rate Analysis
  - 3.5.1 Competition Landscape Analysis
  - 3.5.2 Concentration Ratio (CR3, CR5 and CR10) & (2018-2023)
- 3.6 New Products and Potential Entrants
- 3.7 Mergers & Acquisitions, Expansion

# 4 WORLD HISTORIC REVIEW FOR SHAFT MOUNTED GEAR MOTORS BY GEOGRAPHIC REGION

- 4.1 World Historic Shaft Mounted Gear Motors Market Size by Geographic Region (2018-2023)
- 4.1.1 Global Shaft Mounted Gear Motors Annual Sales by Geographic Region (2018-2023)
- 4.1.2 Global Shaft Mounted Gear Motors Annual Revenue by Geographic Region (2018-2023)
- 4.2 World Historic Shaft Mounted Gear Motors Market Size by Country/Region (2018-2023)
- 4.2.1 Global Shaft Mounted Gear Motors Annual Sales by Country/Region (2018-2023)
  - 4.2.2 Global Shaft Mounted Gear Motors Annual Revenue by Country/Region



#### (2018-2023)

- 4.3 Americas Shaft Mounted Gear Motors Sales Growth
- 4.4 APAC Shaft Mounted Gear Motors Sales Growth
- 4.5 Europe Shaft Mounted Gear Motors Sales Growth
- 4.6 Middle East & Africa Shaft Mounted Gear Motors Sales Growth

#### **5 AMERICAS**

- 5.1 Americas Shaft Mounted Gear Motors Sales by Country
  - 5.1.1 Americas Shaft Mounted Gear Motors Sales by Country (2018-2023)
  - 5.1.2 Americas Shaft Mounted Gear Motors Revenue by Country (2018-2023)
- 5.2 Americas Shaft Mounted Gear Motors Sales by Type
- 5.3 Americas Shaft Mounted Gear Motors Sales by Application
- 5.4 United States
- 5.5 Canada
- 5.6 Mexico
- 5.7 Brazil

#### 6 APAC

- 6.1 APAC Shaft Mounted Gear Motors Sales by Region
  - 6.1.1 APAC Shaft Mounted Gear Motors Sales by Region (2018-2023)
  - 6.1.2 APAC Shaft Mounted Gear Motors Revenue by Region (2018-2023)
- 6.2 APAC Shaft Mounted Gear Motors Sales by Type
- 6.3 APAC Shaft Mounted Gear Motors Sales by Application
- 6.4 China
- 6.5 Japan
- 6.6 South Korea
- 6.7 Southeast Asia
- 6.8 India
- 6.9 Australia
- 6.10 China Taiwan

#### **7 EUROPE**

- 7.1 Europe Shaft Mounted Gear Motors by Country
  - 7.1.1 Europe Shaft Mounted Gear Motors Sales by Country (2018-2023)
- 7.1.2 Europe Shaft Mounted Gear Motors Revenue by Country (2018-2023)
- 7.2 Europe Shaft Mounted Gear Motors Sales by Type



- 7.3 Europe Shaft Mounted Gear Motors Sales by Application
- 7.4 Germany
- 7.5 France
- 7.6 UK
- 7.7 Italy
- 7.8 Russia

#### **8 MIDDLE EAST & AFRICA**

- 8.1 Middle East & Africa Shaft Mounted Gear Motors by Country
  - 8.1.1 Middle East & Africa Shaft Mounted Gear Motors Sales by Country (2018-2023)
- 8.1.2 Middle East & Africa Shaft Mounted Gear Motors Revenue by Country (2018-2023)
- 8.2 Middle East & Africa Shaft Mounted Gear Motors Sales by Type
- 8.3 Middle East & Africa Shaft Mounted Gear Motors Sales by Application
- 8.4 Egypt
- 8.5 South Africa
- 8.6 Israel
- 8.7 Turkey
- 8.8 GCC Countries

#### 9 MARKET DRIVERS, CHALLENGES AND TRENDS

- 9.1 Market Drivers & Growth Opportunities
- 9.2 Market Challenges & Risks
- 9.3 Industry Trends

#### 10 MANUFACTURING COST STRUCTURE ANALYSIS

- 10.1 Raw Material and Suppliers
- 10.2 Manufacturing Cost Structure Analysis of Shaft Mounted Gear Motors
- 10.3 Manufacturing Process Analysis of Shaft Mounted Gear Motors
- 10.4 Industry Chain Structure of Shaft Mounted Gear Motors

#### 11 MARKETING, DISTRIBUTORS AND CUSTOMER

- 11.1 Sales Channel
  - 11.1.1 Direct Channels
  - 11.1.2 Indirect Channels



- 11.2 Shaft Mounted Gear Motors Distributors
- 11.3 Shaft Mounted Gear Motors Customer

## 12 WORLD FORECAST REVIEW FOR SHAFT MOUNTED GEAR MOTORS BY GEOGRAPHIC REGION

- 12.1 Global Shaft Mounted Gear Motors Market Size Forecast by Region
- 12.1.1 Global Shaft Mounted Gear Motors Forecast by Region (2024-2029)
- 12.1.2 Global Shaft Mounted Gear Motors Annual Revenue Forecast by Region (2024-2029)
- 12.2 Americas Forecast by Country
- 12.3 APAC Forecast by Region
- 12.4 Europe Forecast by Country
- 12.5 Middle East & Africa Forecast by Country
- 12.6 Global Shaft Mounted Gear Motors Forecast by Type
- 12.7 Global Shaft Mounted Gear Motors Forecast by Application

#### 13 KEY PLAYERS ANALYSIS

- 13.1 Sumitomo Heavy Industries
  - 13.1.1 Sumitomo Heavy Industries Company Information
- 13.1.2 Sumitomo Heavy Industries Shaft Mounted Gear Motors Product Portfolios and Specifications
- 13.1.3 Sumitomo Heavy Industries Shaft Mounted Gear Motors Sales, Revenue, Price and Gross Margin (2018-2023)
  - 13.1.4 Sumitomo Heavy Industries Main Business Overview
  - 13.1.5 Sumitomo Heavy Industries Latest Developments
- 13.2 Regal Beloit Americas
  - 13.2.1 Regal Beloit Americas Company Information
- 13.2.2 Regal Beloit Americas Shaft Mounted Gear Motors Product Portfolios and Specifications
- 13.2.3 Regal Beloit Americas Shaft Mounted Gear Motors Sales, Revenue, Price and Gross Margin (2018-2023)
  - 13.2.4 Regal Beloit Americas Main Business Overview
  - 13.2.5 Regal Beloit Americas Latest Developments
- 13.3 NORD Drivesystems
  - 13.3.1 NORD Drivesystems Company Information
- 13.3.2 NORD Drivesystems Shaft Mounted Gear Motors Product Portfolios and Specifications



- 13.3.3 NORD Drivesystems Shaft Mounted Gear Motors Sales, Revenue, Price and Gross Margin (2018-2023)
  - 13.3.4 NORD Drivesystems Main Business Overview
  - 13.3.5 NORD Drivesystems Latest Developments
- 13.4 KG International
  - 13.4.1 KG International Company Information
- 13.4.2 KG International Shaft Mounted Gear Motors Product Portfolios and Specifications
- 13.4.3 KG International Shaft Mounted Gear Motors Sales, Revenue, Price and Gross Margin (2018-2023)
  - 13.4.4 KG International Main Business Overview
  - 13.4.5 KG International Latest Developments
- 13.5 Watt Drive WEG Group
  - 13.5.1 Watt Drive WEG Group Company Information
- 13.5.2 Watt Drive WEG Group Shaft Mounted Gear Motors Product Portfolios and Specifications
- 13.5.3 Watt Drive WEG Group Shaft Mounted Gear Motors Sales, Revenue, Price and Gross Margin (2018-2023)
  - 13.5.4 Watt Drive WEG Group Main Business Overview
  - 13.5.5 Watt Drive WEG Group Latest Developments
- 13.6 Altra Industrial Motion Corp
  - 13.6.1 Altra Industrial Motion Corp Company Information
- 13.6.2 Altra Industrial Motion Corp Shaft Mounted Gear Motors Product Portfolios and Specifications
- 13.6.3 Altra Industrial Motion Corp Shaft Mounted Gear Motors Sales, Revenue, Price and Gross Margin (2018-2023)
  - 13.6.4 Altra Industrial Motion Corp Main Business Overview
  - 13.6.5 Altra Industrial Motion Corp Latest Developments
- 13.7 ABB
  - 13.7.1 ABB Company Information
  - 13.7.2 ABB Shaft Mounted Gear Motors Product Portfolios and Specifications
- 13.7.3 ABB Shaft Mounted Gear Motors Sales, Revenue, Price and Gross Margin (2018-2023)
  - 13.7.4 ABB Main Business Overview
  - 13.7.5 ABB Latest Developments
- 13.8 BISON GEAR
  - 13.8.1 BISON GEAR Company Information
- 13.8.2 BISON GEAR Shaft Mounted Gear Motors Product Portfolios and



- 13.8.3 BISON GEAR Shaft Mounted Gear Motors Sales, Revenue, Price and Gross Margin (2018-2023)
  - 13.8.4 BISON GEAR Main Business Overview
  - 13.8.5 BISON GEAR Latest Developments
- 13.9 GearedMotors.co.uk
  - 13.9.1 GearedMotors.co.uk Company Information
- 13.9.2 GearedMotors.co.uk Shaft Mounted Gear Motors Product Portfolios and Specifications
- 13.9.3 GearedMotors.co.uk Shaft Mounted Gear Motors Sales, Revenue, Price and Gross Margin (2018-2023)
  - 13.9.4 GearedMotors.co.uk Main Business Overview
  - 13.9.5 GearedMotors.co.uk Latest Developments
- 13.10 Rexnord
  - 13.10.1 Rexnord Company Information
  - 13.10.2 Rexnord Shaft Mounted Gear Motors Product Portfolios and Specifications
- 13.10.3 Rexnord Shaft Mounted Gear Motors Sales, Revenue, Price and Gross Margin (2018-2023)
  - 13.10.4 Rexnord Main Business Overview
  - 13.10.5 Rexnord Latest Developments
- **13.11 PARKER** 
  - 13.11.1 PARKER Company Information
  - 13.11.2 PARKER Shaft Mounted Gear Motors Product Portfolios and Specifications
- 13.11.3 PARKER Shaft Mounted Gear Motors Sales, Revenue, Price and Gross Margin (2018-2023)
  - 13.11.4 PARKER Main Business Overview
  - 13.11.5 PARKER Latest Developments
- 13.12 Motion Industries
- 13.12.1 Motion Industries Company Information
- 13.12.2 Motion Industries Shaft Mounted Gear Motors Product Portfolios and Specifications
- 13.12.3 Motion Industries Shaft Mounted Gear Motors Sales, Revenue, Price and Gross Margin (2018-2023)
  - 13.12.4 Motion Industries Main Business Overview
  - 13.12.5 Motion Industries Latest Developments
- 13.13 Siemens
  - 13.13.1 Siemens Company Information
  - 13.13.2 Siemens Shaft Mounted Gear Motors Product Portfolios and Specifications
- 13.13.3 Siemens Shaft Mounted Gear Motors Sales, Revenue, Price and Gross Margin (2018-2023)



- 13.13.4 Siemens Main Business Overview
- 13.13.5 Siemens Latest Developments
- **13.14 AOKMAN** 
  - 13.14.1 AOKMAN Company Information
  - 13.14.2 AOKMAN Shaft Mounted Gear Motors Product Portfolios and Specifications
- 13.14.3 AOKMAN Shaft Mounted Gear Motors Sales, Revenue, Price and Gross Margin (2018-2023)
  - 13.14.4 AOKMAN Main Business Overview
  - 13.14.5 AOKMAN Latest Developments
- 13.15 Stearns
- 13.15.1 Stearns Company Information
- 13.15.2 Stearns Shaft Mounted Gear Motors Product Portfolios and Specifications
- 13.15.3 Stearns Shaft Mounted Gear Motors Sales, Revenue, Price and Gross Margin (2018-2023)
  - 13.15.4 Stearns Main Business Overview
  - 13.15.5 Stearns Latest Developments
- 13.16 Rossi S.p.A
  - 13.16.1 Rossi S.p.A Company Information
  - 13.16.2 Rossi S.p.A Shaft Mounted Gear Motors Product Portfolios and Specifications
- 13.16.3 Rossi S.p.A Shaft Mounted Gear Motors Sales, Revenue, Price and Gross Margin (2018-2023)
  - 13.16.4 Rossi S.p.A Main Business Overview
  - 13.16.5 Rossi S.p.A Latest Developments
- 13.17 Toledo Gearmotor
  - 13.17.1 Toledo Gearmotor Company Information
- 13.17.2 Toledo Gearmotor Shaft Mounted Gear Motors Product Portfolios and Specifications
- 13.17.3 Toledo Gearmotor Shaft Mounted Gear Motors Sales, Revenue, Price and Gross Margin (2018-2023)
  - 13.17.4 Toledo Gearmotor Main Business Overview
  - 13.17.5 Toledo Gearmotor Latest Developments

#### 14 RESEARCH FINDINGS AND CONCLUSION



#### **List Of Tables**

#### LIST OF TABLES

- Table 1. Shaft Mounted Gear Motors Annual Sales CAGR by Geographic Region (2018, 2022 & 2029) & (\$ millions)
- Table 2. Shaft Mounted Gear Motors Annual Sales CAGR by Country/Region (2018, 2022 & 2029) & (\$ millions)
- Table 3. Major Players of Horizontal Gear Motors
- Table 4. Major Players of Vertical Gear Motors
- Table 5. Global Shaft Mounted Gear Motors Sales by Type (2018-2023) & (K Units)
- Table 6. Global Shaft Mounted Gear Motors Sales Market Share by Type (2018-2023)
- Table 7. Global Shaft Mounted Gear Motors Revenue by Type (2018-2023) & (\$ million)
- Table 8. Global Shaft Mounted Gear Motors Revenue Market Share by Type (2018-2023)
- Table 9. Global Shaft Mounted Gear Motors Sale Price by Type (2018-2023) & (USD/Unit)
- Table 10. Global Shaft Mounted Gear Motors Sales by Application (2018-2023) & (K Units)
- Table 11. Global Shaft Mounted Gear Motors Sales Market Share by Application (2018-2023)
- Table 12. Global Shaft Mounted Gear Motors Revenue by Application (2018-2023)
- Table 13. Global Shaft Mounted Gear Motors Revenue Market Share by Application (2018-2023)
- Table 14. Global Shaft Mounted Gear Motors Sale Price by Application (2018-2023) & (USD/Unit)
- Table 15. Global Shaft Mounted Gear Motors Sales by Company (2018-2023) & (K Units)
- Table 16. Global Shaft Mounted Gear Motors Sales Market Share by Company (2018-2023)
- Table 17. Global Shaft Mounted Gear Motors Revenue by Company (2018-2023) (\$ Millions)
- Table 18. Global Shaft Mounted Gear Motors Revenue Market Share by Company (2018-2023)
- Table 19. Global Shaft Mounted Gear Motors Sale Price by Company (2018-2023) & (USD/Unit)
- Table 20. Key Manufacturers Shaft Mounted Gear Motors Producing Area Distribution and Sales Area
- Table 21. Players Shaft Mounted Gear Motors Products Offered



- Table 22. Shaft Mounted Gear Motors Concentration Ratio (CR3, CR5 and CR10) & (2018-2023)
- Table 23. New Products and Potential Entrants
- Table 24. Mergers & Acquisitions, Expansion
- Table 25. Global Shaft Mounted Gear Motors Sales by Geographic Region (2018-2023) & (K Units)
- Table 26. Global Shaft Mounted Gear Motors Sales Market Share Geographic Region (2018-2023)
- Table 27. Global Shaft Mounted Gear Motors Revenue by Geographic Region (2018-2023) & (\$ millions)
- Table 28. Global Shaft Mounted Gear Motors Revenue Market Share by Geographic Region (2018-2023)
- Table 29. Global Shaft Mounted Gear Motors Sales by Country/Region (2018-2023) & (K Units)
- Table 30. Global Shaft Mounted Gear Motors Sales Market Share by Country/Region (2018-2023)
- Table 31. Global Shaft Mounted Gear Motors Revenue by Country/Region (2018-2023) & (\$ millions)
- Table 32. Global Shaft Mounted Gear Motors Revenue Market Share by Country/Region (2018-2023)
- Table 33. Americas Shaft Mounted Gear Motors Sales by Country (2018-2023) & (K Units)
- Table 34. Americas Shaft Mounted Gear Motors Sales Market Share by Country (2018-2023)
- Table 35. Americas Shaft Mounted Gear Motors Revenue by Country (2018-2023) & (\$ Millions)
- Table 36. Americas Shaft Mounted Gear Motors Revenue Market Share by Country (2018-2023)
- Table 37. Americas Shaft Mounted Gear Motors Sales by Type (2018-2023) & (K Units)
- Table 38. Americas Shaft Mounted Gear Motors Sales by Application (2018-2023) & (K Units)
- Table 39. APAC Shaft Mounted Gear Motors Sales by Region (2018-2023) & (K Units)
- Table 40. APAC Shaft Mounted Gear Motors Sales Market Share by Region (2018-2023)
- Table 41. APAC Shaft Mounted Gear Motors Revenue by Region (2018-2023) & (\$ Millions)
- Table 42. APAC Shaft Mounted Gear Motors Revenue Market Share by Region (2018-2023)
- Table 43. APAC Shaft Mounted Gear Motors Sales by Type (2018-2023) & (K Units)



- Table 44. APAC Shaft Mounted Gear Motors Sales by Application (2018-2023) & (K Units)
- Table 45. Europe Shaft Mounted Gear Motors Sales by Country (2018-2023) & (K Units)
- Table 46. Europe Shaft Mounted Gear Motors Sales Market Share by Country (2018-2023)
- Table 47. Europe Shaft Mounted Gear Motors Revenue by Country (2018-2023) & (\$ Millions)
- Table 48. Europe Shaft Mounted Gear Motors Revenue Market Share by Country (2018-2023)
- Table 49. Europe Shaft Mounted Gear Motors Sales by Type (2018-2023) & (K Units)
- Table 50. Europe Shaft Mounted Gear Motors Sales by Application (2018-2023) & (K Units)
- Table 51. Middle East & Africa Shaft Mounted Gear Motors Sales by Country (2018-2023) & (K Units)
- Table 52. Middle East & Africa Shaft Mounted Gear Motors Sales Market Share by Country (2018-2023)
- Table 53. Middle East & Africa Shaft Mounted Gear Motors Revenue by Country (2018-2023) & (\$ Millions)
- Table 54. Middle East & Africa Shaft Mounted Gear Motors Revenue Market Share by Country (2018-2023)
- Table 55. Middle East & Africa Shaft Mounted Gear Motors Sales by Type (2018-2023) & (K Units)
- Table 56. Middle East & Africa Shaft Mounted Gear Motors Sales by Application (2018-2023) & (K Units)
- Table 57. Key Market Drivers & Growth Opportunities of Shaft Mounted Gear Motors
- Table 58. Key Market Challenges & Risks of Shaft Mounted Gear Motors
- Table 59. Key Industry Trends of Shaft Mounted Gear Motors
- Table 60. Shaft Mounted Gear Motors Raw Material
- Table 61. Key Suppliers of Raw Materials
- Table 62. Shaft Mounted Gear Motors Distributors List
- Table 63. Shaft Mounted Gear Motors Customer List
- Table 64. Global Shaft Mounted Gear Motors Sales Forecast by Region (2024-2029) & (K Units)
- Table 65. Global Shaft Mounted Gear Motors Revenue Forecast by Region (2024-2029) & (\$ millions)
- Table 66. Americas Shaft Mounted Gear Motors Sales Forecast by Country (2024-2029) & (K Units)
- Table 67. Americas Shaft Mounted Gear Motors Revenue Forecast by Country



(2024-2029) & (\$ millions)

Table 68. APAC Shaft Mounted Gear Motors Sales Forecast by Region (2024-2029) & (K Units)

Table 69. APAC Shaft Mounted Gear Motors Revenue Forecast by Region (2024-2029) & (\$ millions)

Table 70. Europe Shaft Mounted Gear Motors Sales Forecast by Country (2024-2029) & (K Units)

Table 71. Europe Shaft Mounted Gear Motors Revenue Forecast by Country (2024-2029) & (\$ millions)

Table 72. Middle East & Africa Shaft Mounted Gear Motors Sales Forecast by Country (2024-2029) & (K Units)

Table 73. Middle East & Africa Shaft Mounted Gear Motors Revenue Forecast by Country (2024-2029) & (\$ millions)

Table 74. Global Shaft Mounted Gear Motors Sales Forecast by Type (2024-2029) & (K Units)

Table 75. Global Shaft Mounted Gear Motors Revenue Forecast by Type (2024-2029) & (\$ Millions)

Table 76. Global Shaft Mounted Gear Motors Sales Forecast by Application (2024-2029) & (K Units)

Table 77. Global Shaft Mounted Gear Motors Revenue Forecast by Application (2024-2029) & (\$ Millions)

Table 78. Sumitomo Heavy Industries Basic Information, Shaft Mounted Gear Motors Manufacturing Base, Sales Area and Its Competitors

Table 79. Sumitomo Heavy Industries Shaft Mounted Gear Motors Product Portfolios and Specifications

Table 80. Sumitomo Heavy Industries Shaft Mounted Gear Motors Sales (K Units),

Revenue (\$ Million), Price (USD/Unit) and Gross Margin (2018-2023)

Table 81. Sumitomo Heavy Industries Main Business

Table 82. Sumitomo Heavy Industries Latest Developments

Table 83. Regal Beloit Americas Basic Information, Shaft Mounted Gear Motors Manufacturing Base, Sales Area and Its Competitors

Table 84. Regal Beloit Americas Shaft Mounted Gear Motors Product Portfolios and Specifications

Table 85. Regal Beloit Americas Shaft Mounted Gear Motors Sales (K Units), Revenue (\$ Million), Price (USD/Unit) and Gross Margin (2018-2023)

Table 86. Regal Beloit Americas Main Business

Table 87. Regal Beloit Americas Latest Developments

Table 88. NORD Drivesystems Basic Information, Shaft Mounted Gear Motors Manufacturing Base, Sales Area and Its Competitors



Table 89. NORD Drivesystems Shaft Mounted Gear Motors Product Portfolios and Specifications

Table 90. NORD Drivesystems Shaft Mounted Gear Motors Sales (K Units), Revenue (\$ Million), Price (USD/Unit) and Gross Margin (2018-2023)

Table 91. NORD Drivesystems Main Business

Table 92. NORD Drivesystems Latest Developments

Table 93. KG International Basic Information, Shaft Mounted Gear Motors

Manufacturing Base, Sales Area and Its Competitors

Table 94. KG International Shaft Mounted Gear Motors Product Portfolios and Specifications

Table 95. KG International Shaft Mounted Gear Motors Sales (K Units), Revenue (\$ Million), Price (USD/Unit) and Gross Margin (2018-2023)

Table 96. KG International Main Business

Table 97. KG International Latest Developments

Table 98. Watt Drive WEG Group Basic Information, Shaft Mounted Gear Motors Manufacturing Base, Sales Area and Its Competitors

Table 99. Watt Drive WEG Group Shaft Mounted Gear Motors Product Portfolios and Specifications

Table 100. Watt Drive WEG Group Shaft Mounted Gear Motors Sales (K Units),

Revenue (\$ Million), Price (USD/Unit) and Gross Margin (2018-2023)

Table 101. Watt Drive WEG Group Main Business

Table 102. Watt Drive WEG Group Latest Developments

Table 103. Altra Industrial Motion Corp Basic Information, Shaft Mounted Gear Motors Manufacturing Base, Sales Area and Its Competitors

Table 104. Altra Industrial Motion Corp Shaft Mounted Gear Motors Product Portfolios and Specifications

Table 105. Altra Industrial Motion Corp Shaft Mounted Gear Motors Sales (K Units),

Revenue (\$ Million), Price (USD/Unit) and Gross Margin (2018-2023)

Table 106. Altra Industrial Motion Corp Main Business

Table 107. Altra Industrial Motion Corp Latest Developments

Table 108. ABB Basic Information, Shaft Mounted Gear Motors Manufacturing Base,

Sales Area and Its Competitors

Table 109. ABB Shaft Mounted Gear Motors Product Portfolios and Specifications

Table 110. ABB Shaft Mounted Gear Motors Sales (K Units), Revenue (\$ Million), Price (USD/Unit) and Gross Margin (2018-2023)

Table 111. ABB Main Business

Table 112. ABB Latest Developments

Table 113. BISON GEAR Basic Information, Shaft Mounted Gear Motors Manufacturing

Base, Sales Area and Its Competitors



Table 114. BISON GEAR Shaft Mounted Gear Motors Product Portfolios and Specifications

Table 115. BISON GEAR Shaft Mounted Gear Motors Sales (K Units), Revenue (\$

Table 116. BISON GEAR Main Business

Table 117. BISON GEAR Latest Developments

Table 118. GearedMotors.co.uk Basic Information, Shaft Mounted Gear Motors

Manufacturing Base, Sales Area and Its Competitors

Million), Price (USD/Unit) and Gross Margin (2018-2023)

Table 119. GearedMotors.co.uk Shaft Mounted Gear Motors Product Portfolios and Specifications

Table 120. GearedMotors.co.uk Shaft Mounted Gear Motors Sales (K Units), Revenue (\$ Million), Price (USD/Unit) and Gross Margin (2018-2023)

Table 121. GearedMotors.co.uk Main Business

Table 122. GearedMotors.co.uk Latest Developments

Table 123. Rexnord Basic Information, Shaft Mounted Gear Motors Manufacturing

Base, Sales Area and Its Competitors

Table 124. Rexnord Shaft Mounted Gear Motors Product Portfolios and Specifications

Table 125. Rexnord Shaft Mounted Gear Motors Sales (K Units), Revenue (\$ Million),

Price (USD/Unit) and Gross Margin (2018-2023)

Table 126. Rexnord Main Business

Table 127. Rexnord Latest Developments

Table 128. PARKER Basic Information, Shaft Mounted Gear Motors Manufacturing

Base, Sales Area and Its Competitors

Table 129. PARKER Shaft Mounted Gear Motors Product Portfolios and Specifications

Table 130. PARKER Shaft Mounted Gear Motors Sales (K Units), Revenue (\$ Million),

Price (USD/Unit) and Gross Margin (2018-2023)

Table 131. PARKER Main Business

Table 132. PARKER Latest Developments

Table 133. Motion Industries Basic Information, Shaft Mounted Gear Motors

Manufacturing Base, Sales Area and Its Competitors

Table 134. Motion Industries Shaft Mounted Gear Motors Product Portfolios and Specifications

Table 135. Motion Industries Shaft Mounted Gear Motors Sales (K Units), Revenue (\$ Million), Price (USD/Unit) and Gross Margin (2018-2023)

Table 136. Motion Industries Main Business

Table 137. Motion Industries Latest Developments

Table 138. Siemens Basic Information, Shaft Mounted Gear Motors Manufacturing

Base, Sales Area and Its Competitors

Table 139. Siemens Shaft Mounted Gear Motors Product Portfolios and Specifications



Table 140. Siemens Shaft Mounted Gear Motors Sales (K Units), Revenue (\$ Million),

Price (USD/Unit) and Gross Margin (2018-2023)

Table 141. Siemens Main Business

Table 142. Siemens Latest Developments

Table 143. AOKMAN Basic Information, Shaft Mounted Gear Motors Manufacturing

Base, Sales Area and Its Competitors

Table 144. AOKMAN Shaft Mounted Gear Motors Product Portfolios and Specifications

Table 145. AOKMAN Shaft Mounted Gear Motors Sales (K Units), Revenue (\$ Million),

Price (USD/Unit) and Gross Margin (2018-2023)

Table 146. AOKMAN Main Business

Table 147. AOKMAN Latest Developments

Table 148. Stearns Basic Information, Shaft Mounted Gear Motors Manufacturing Base,

Sales Area and Its Competitors

Table 149. Stearns Shaft Mounted Gear Motors Product Portfolios and Specifications

Table 150. Stearns Shaft Mounted Gear Motors Sales (K Units), Revenue (\$ Million),

Price (USD/Unit) and Gross Margin (2018-2023)

Table 151. Stearns Main Business

Table 152. Stearns Latest Developments

Table 153. Rossi S.p.A Basic Information, Shaft Mounted Gear Motors Manufacturing

Base, Sales Area and Its Competitors

Table 154. Rossi S.p.A Shaft Mounted Gear Motors Product Portfolios and

Specifications

Table 155. Rossi S.p.A Shaft Mounted Gear Motors Sales (K Units), Revenue (\$

Million), Price (USD/Unit) and Gross Margin (2018-2023)

Table 156. Rossi S.p.A Main Business

Table 157. Rossi S.p.A Latest Developments

Table 158. Toledo Gearmotor Basic Information, Shaft Mounted Gear Motors

Manufacturing Base, Sales Area and Its Competitors

Table 159. Toledo Gearmotor Shaft Mounted Gear Motors Product Portfolios and

**Specifications** 

Table 160. Toledo Gearmotor Shaft Mounted Gear Motors Sales (K Units), Revenue (\$

Million), Price (USD/Unit) and Gross Margin (2018-2023)

Table 161. Toledo Gearmotor Main Business

Table 162. Toledo Gearmotor Latest Developments



### **List Of Figures**

#### **LIST OF FIGURES**

- Figure 1. Picture of Shaft Mounted Gear Motors
- Figure 2. Shaft Mounted Gear Motors Report Years Considered
- Figure 3. Research Objectives
- Figure 4. Research Methodology
- Figure 5. Research Process and Data Source
- Figure 6. Global Shaft Mounted Gear Motors Sales Growth Rate 2018-2029 (K Units)
- Figure 7. Global Shaft Mounted Gear Motors Revenue Growth Rate 2018-2029 (\$ Millions)
- Figure 8. Shaft Mounted Gear Motors Sales by Region (2018, 2022 & 2029) & (\$ Millions)
- Figure 9. Product Picture of Horizontal Gear Motors
- Figure 10. Product Picture of Vertical Gear Motors
- Figure 11. Global Shaft Mounted Gear Motors Sales Market Share by Type in 2022
- Figure 12. Global Shaft Mounted Gear Motors Revenue Market Share by Type (2018-2023)
- Figure 13. Shaft Mounted Gear Motors Consumed in Cement Industry
- Figure 14. Global Shaft Mounted Gear Motors Market: Cement Industry (2018-2023) & (K Units)
- Figure 15. Shaft Mounted Gear Motors Consumed in Food and Beverage Industry
- Figure 16. Global Shaft Mounted Gear Motors Market: Food and Beverage Industry (2018-2023) & (K Units)
- Figure 17. Shaft Mounted Gear Motors Consumed in Metal Industry
- Figure 18. Global Shaft Mounted Gear Motors Market: Metal Industry (2018-2023) & (K Units)
- Figure 19. Shaft Mounted Gear Motors Consumed in Mining Industry
- Figure 20. Global Shaft Mounted Gear Motors Market: Mining Industry (2018-2023) & (K Units)
- Figure 21. Shaft Mounted Gear Motors Consumed in Production Machinery
- Figure 22. Global Shaft Mounted Gear Motors Market: Production Machinery (2018-2023) & (K Units)
- Figure 23. Shaft Mounted Gear Motors Consumed in Other
- Figure 24. Global Shaft Mounted Gear Motors Market: Other (2018-2023) & (K Units)
- Figure 25. Global Shaft Mounted Gear Motors Sales Market Share by Application (2022)
- Figure 26. Global Shaft Mounted Gear Motors Revenue Market Share by Application in



#### 2022

- Figure 27. Shaft Mounted Gear Motors Sales Market by Company in 2022 (K Units)
- Figure 28. Global Shaft Mounted Gear Motors Sales Market Share by Company in 2022
- Figure 29. Shaft Mounted Gear Motors Revenue Market by Company in 2022 (\$ Million)
- Figure 30. Global Shaft Mounted Gear Motors Revenue Market Share by Company in 2022
- Figure 31. Global Shaft Mounted Gear Motors Sales Market Share by Geographic Region (2018-2023)
- Figure 32. Global Shaft Mounted Gear Motors Revenue Market Share by Geographic Region in 2022
- Figure 33. Americas Shaft Mounted Gear Motors Sales 2018-2023 (K Units)
- Figure 34. Americas Shaft Mounted Gear Motors Revenue 2018-2023 (\$ Millions)
- Figure 35. APAC Shaft Mounted Gear Motors Sales 2018-2023 (K Units)
- Figure 36. APAC Shaft Mounted Gear Motors Revenue 2018-2023 (\$ Millions)
- Figure 37. Europe Shaft Mounted Gear Motors Sales 2018-2023 (K Units)
- Figure 38. Europe Shaft Mounted Gear Motors Revenue 2018-2023 (\$ Millions)
- Figure 39. Middle East & Africa Shaft Mounted Gear Motors Sales 2018-2023 (K Units)
- Figure 40. Middle East & Africa Shaft Mounted Gear Motors Revenue 2018-2023 (\$ Millions)
- Figure 41. Americas Shaft Mounted Gear Motors Sales Market Share by Country in 2022
- Figure 42. Americas Shaft Mounted Gear Motors Revenue Market Share by Country in 2022
- Figure 43. Americas Shaft Mounted Gear Motors Sales Market Share by Type (2018-2023)
- Figure 44. Americas Shaft Mounted Gear Motors Sales Market Share by Application (2018-2023)
- Figure 45. United States Shaft Mounted Gear Motors Revenue Growth 2018-2023 (\$ Millions)
- Figure 46. Canada Shaft Mounted Gear Motors Revenue Growth 2018-2023 (\$ Millions)
- Figure 47. Mexico Shaft Mounted Gear Motors Revenue Growth 2018-2023 (\$ Millions)
- Figure 48. Brazil Shaft Mounted Gear Motors Revenue Growth 2018-2023 (\$ Millions)
- Figure 49. APAC Shaft Mounted Gear Motors Sales Market Share by Region in 2022
- Figure 50. APAC Shaft Mounted Gear Motors Revenue Market Share by Regions in 2022
- Figure 51. APAC Shaft Mounted Gear Motors Sales Market Share by Type (2018-2023)
- Figure 52. APAC Shaft Mounted Gear Motors Sales Market Share by Application (2018-2023)
- Figure 53. China Shaft Mounted Gear Motors Revenue Growth 2018-2023 (\$ Millions)



- Figure 54. Japan Shaft Mounted Gear Motors Revenue Growth 2018-2023 (\$ Millions)
- Figure 55. South Korea Shaft Mounted Gear Motors Revenue Growth 2018-2023 (\$ Millions)
- Figure 56. Southeast Asia Shaft Mounted Gear Motors Revenue Growth 2018-2023 (\$ Millions)
- Figure 57. India Shaft Mounted Gear Motors Revenue Growth 2018-2023 (\$ Millions)
- Figure 58. Australia Shaft Mounted Gear Motors Revenue Growth 2018-2023 (\$ Millions)
- Figure 59. China Taiwan Shaft Mounted Gear Motors Revenue Growth 2018-2023 (\$ Millions)
- Figure 60. Europe Shaft Mounted Gear Motors Sales Market Share by Country in 2022
- Figure 61. Europe Shaft Mounted Gear Motors Revenue Market Share by Country in 2022
- Figure 62. Europe Shaft Mounted Gear Motors Sales Market Share by Type (2018-2023)
- Figure 63. Europe Shaft Mounted Gear Motors Sales Market Share by Application (2018-2023)
- Figure 64. Germany Shaft Mounted Gear Motors Revenue Growth 2018-2023 (\$ Millions)
- Figure 65. France Shaft Mounted Gear Motors Revenue Growth 2018-2023 (\$ Millions)
- Figure 66. UK Shaft Mounted Gear Motors Revenue Growth 2018-2023 (\$ Millions)
- Figure 67. Italy Shaft Mounted Gear Motors Revenue Growth 2018-2023 (\$ Millions)
- Figure 68. Russia Shaft Mounted Gear Motors Revenue Growth 2018-2023 (\$ Millions)
- Figure 69. Middle East & Africa Shaft Mounted Gear Motors Sales Market Share by Country in 2022
- Figure 70. Middle East & Africa Shaft Mounted Gear Motors Revenue Market Share by Country in 2022
- Figure 71. Middle East & Africa Shaft Mounted Gear Motors Sales Market Share by Type (2018-2023)
- Figure 72. Middle East & Africa Shaft Mounted Gear Motors Sales Market Share by Application (2018-2023)
- Figure 73. Egypt Shaft Mounted Gear Motors Revenue Growth 2018-2023 (\$ Millions)
- Figure 74. South Africa Shaft Mounted Gear Motors Revenue Growth 2018-2023 (\$ Millions)
- Figure 75. Israel Shaft Mounted Gear Motors Revenue Growth 2018-2023 (\$ Millions)
- Figure 76. Turkey Shaft Mounted Gear Motors Revenue Growth 2018-2023 (\$ Millions)
- Figure 77. GCC Country Shaft Mounted Gear Motors Revenue Growth 2018-2023 (\$ Millions)
- Figure 78. Manufacturing Cost Structure Analysis of Shaft Mounted Gear Motors in



#### 2022

Figure 79. Manufacturing Process Analysis of Shaft Mounted Gear Motors

Figure 80. Industry Chain Structure of Shaft Mounted Gear Motors

Figure 81. Channels of Distribution

Figure 82. Global Shaft Mounted Gear Motors Sales Market Forecast by Region (2024-2029)

Figure 83. Global Shaft Mounted Gear Motors Revenue Market Share Forecast by Region (2024-2029)

Figure 84. Global Shaft Mounted Gear Motors Sales Market Share Forecast by Type (2024-2029)

Figure 85. Global Shaft Mounted Gear Motors Revenue Market Share Forecast by Type (2024-2029)

Figure 86. Global Shaft Mounted Gear Motors Sales Market Share Forecast by Application (2024-2029)

Figure 87. Global Shaft Mounted Gear Motors Revenue Market Share Forecast by Application (2024-2029)



#### I would like to order

Product name: Global Shaft Mounted Gear Motors Market Growth 2023-2029

Product link: <a href="https://marketpublishers.com/r/GB9A87DA3BA7EN.html">https://marketpublishers.com/r/GB9A87DA3BA7EN.html</a>

Price: US\$ 3,660.00 (Single User License / Electronic Delivery)

If you want to order Corporate License or Hard Copy, please, contact our Customer

Service:

info@marketpublishers.com

### **Payment**

To pay by Credit Card (Visa, MasterCard, American Express, PayPal), please, click button on product page <a href="https://marketpublishers.com/r/GB9A87DA3BA7EN.html">https://marketpublishers.com/r/GB9A87DA3BA7EN.html</a>

To pay by Wire Transfer, please, fill in your contact details in the form below:

First name:	
Last name:	
Email:	
Company:	
Address:	
City:	
Zip code:	
Country:	
Tel:	
Fax:	
Your message:	
	**All fields are required
	Custumer signature

Please, note that by ordering from marketpublishers.com you are agreeing to our Terms & Conditions at <a href="https://marketpublishers.com/docs/terms.html">https://marketpublishers.com/docs/terms.html</a>

To place an order via fax simply print this form, fill in the information below and fax the completed form to +44 20 7900 3970