

# Global Server and Computer Room Environment Monitoring Sensor Market Growth 2023-2029

https://marketpublishers.com/r/G6BFEF942480EN.html

Date: March 2023

Pages: 111

Price: US\$ 3,660.00 (Single User License)

ID: G6BFEF942480EN

# **Abstracts**

The report requires updating with new data and is sent in 48 hours after order is placed.

The global Server and Computer Room Environment Monitoring Sensor market size is projected to grow from US\$ million in 2022 to US\$ million in 2029; it is expected to grow at a CAGR of % from 2023 to 2029.

United States market for Server and Computer Room Environment Monitoring Sensor is estimated to increase from US\$ million in 2022 to US\$ million by 2029, at a CAGR of % from 2023 through 2029.

China market for Server and Computer Room Environment Monitoring Sensor is estimated to increase from US\$ million in 2022 to US\$ million by 2029, at a CAGR of % from 2023 through 2029.

Europe market for Server and Computer Room Environment Monitoring Sensor is estimated to increase from US\$ million in 2022 to US\$ million by 2029, at a CAGR of % from 2023 through 2029.

Global key Server and Computer Room Environment Monitoring Sensor players cover AVTECH Software, Schneider Electric, Vertiv Group Corp., Sensaphone, GUDE Systems, HW group s.r.o., Jiangsu Yaao, Xiamen Sunwe and Yimikang Tech Group, etc. In terms of revenue, the global two largest companies occupied for a share nearly % in 2022.

LPI (LP Information)' newest research report, the "Server and Computer Room Environment Monitoring Sensor Industry Forecast" looks at past sales and reviews total



world Server and Computer Room Environment Monitoring Sensor sales in 2022, providing a comprehensive analysis by region and market sector of projected Server and Computer Room Environment Monitoring Sensor sales for 2023 through 2029. With Server and Computer Room Environment Monitoring Sensor sales broken down by region, market sector and sub-sector, this report provides a detailed analysis in US\$ millions of the world Server and Computer Room Environment Monitoring Sensor industry.

This Insight Report provides a comprehensive analysis of the global Server and Computer Room Environment Monitoring Sensor landscape and highlights key trends related to product segmentation, company formation, revenue, and market share, latest development, and M&A activity. This report also analyzes the strategies of leading global companies with a focus on Server and Computer Room Environment Monitoring Sensor portfolios and capabilities, market entry strategies, market positions, and geographic footprints, to better understand these firms' unique position in an accelerating global Server and Computer Room Environment Monitoring Sensor market.

This Insight Report evaluates the key market trends, drivers, and affecting factors shaping the global outlook for Server and Computer Room Environment Monitoring Sensor and breaks down the forecast by type, by application, geography, and market size to highlight emerging pockets of opportunity. With a transparent methodology based on hundreds of bottom-up qualitative and quantitative market inputs, this study forecast offers a highly nuanced view of the current state and future trajectory in the global Server and Computer Room Environment Monitoring Sensor.

This report presents a comprehensive overview, market shares, and growth opportunities of Server and Computer Room Environment Monitoring Sensor market by product type, application, key manufacturers and key regions and countries.

Market Segmentation:

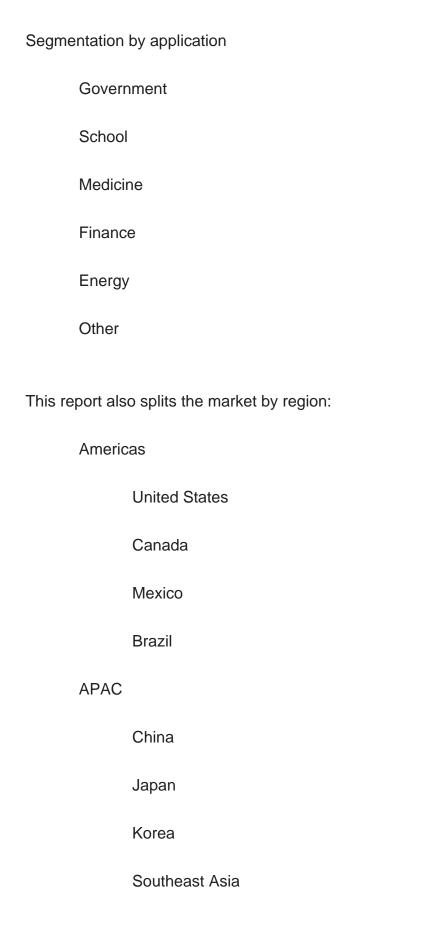
Segmentation by type

Temperature Sensor

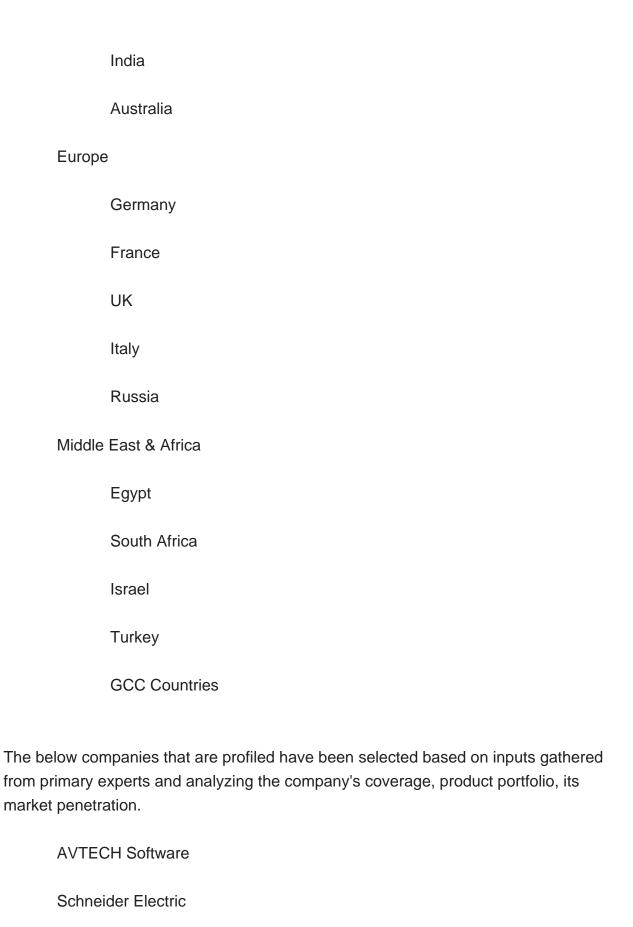
**Humidity Sensor** 

Other



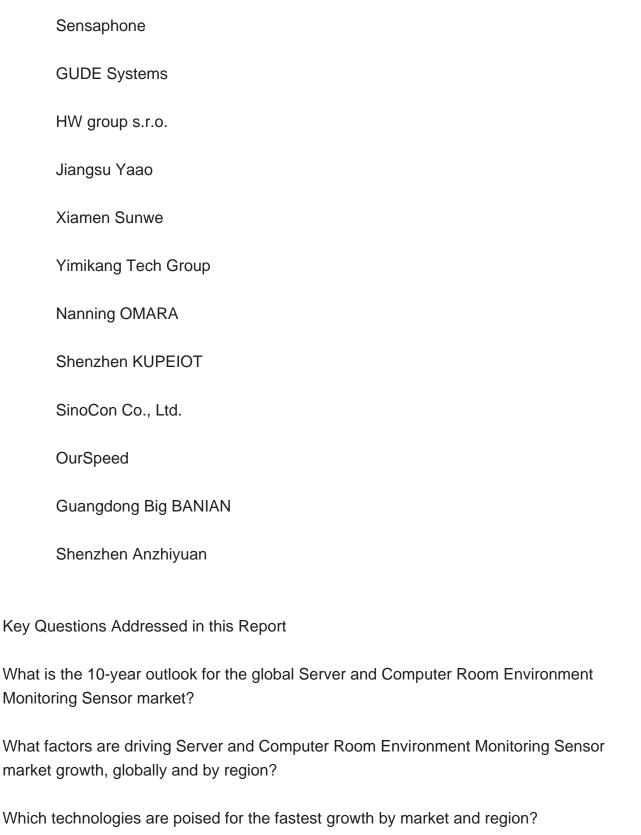






Vertiv Group Corp.





How does Server and Computer Room Environment Monitoring Sensor break out type,

How do Server and Computer Room Environment Monitoring Sensor market

opportunities vary by end market size?



application?

What are the influences of COVID-19 and Russia-Ukraine war?



### **Contents**

#### 1 SCOPE OF THE REPORT

- 1.1 Market Introduction
- 1.2 Years Considered
- 1.3 Research Objectives
- 1.4 Market Research Methodology
- 1.5 Research Process and Data Source
- 1.6 Economic Indicators
- 1.7 Currency Considered
- 1.8 Market Estimation Caveats

#### **2 EXECUTIVE SUMMARY**

- 2.1 World Market Overview
- 2.1.1 Global Server and Computer Room Environment Monitoring Sensor Annual Sales 2018-2029
- 2.1.2 World Current & Future Analysis for Server and Computer Room Environment Monitoring Sensor by Geographic Region, 2018, 2022 & 2029
- 2.1.3 World Current & Future Analysis for Server and Computer Room Environment Monitoring Sensor by Country/Region, 2018, 2022 & 2029
- 2.2 Server and Computer Room Environment Monitoring Sensor Segment by Type
  - 2.2.1 Temperature Sensor
  - 2.2.2 Humidity Sensor
  - 2.2.3 Other
- 2.3 Server and Computer Room Environment Monitoring Sensor Sales by Type
- 2.3.1 Global Server and Computer Room Environment Monitoring Sensor Sales Market Share by Type (2018-2023)
- 2.3.2 Global Server and Computer Room Environment Monitoring Sensor Revenue and Market Share by Type (2018-2023)
- 2.3.3 Global Server and Computer Room Environment Monitoring Sensor Sale Price by Type (2018-2023)
- 2.4 Server and Computer Room Environment Monitoring Sensor Segment by Application
  - 2.4.1 Government
  - 2.4.2 School
  - 2.4.3 Medicine
  - 2.4.4 Finance



- 2.4.5 Energy
- 2.4.6 Other
- 2.5 Server and Computer Room Environment Monitoring Sensor Sales by Application
- 2.5.1 Global Server and Computer Room Environment Monitoring Sensor Sale Market Share by Application (2018-2023)
- 2.5.2 Global Server and Computer Room Environment Monitoring Sensor Revenue and Market Share by Application (2018-2023)
- 2.5.3 Global Server and Computer Room Environment Monitoring Sensor Sale Price by Application (2018-2023)

# 3 GLOBAL SERVER AND COMPUTER ROOM ENVIRONMENT MONITORING SENSOR BY COMPANY

- 3.1 Global Server and Computer Room Environment Monitoring Sensor Breakdown Data by Company
- 3.1.1 Global Server and Computer Room Environment Monitoring Sensor Annual Sales by Company (2018-2023)
- 3.1.2 Global Server and Computer Room Environment Monitoring Sensor Sales Market Share by Company (2018-2023)
- 3.2 Global Server and Computer Room Environment Monitoring Sensor Annual Revenue by Company (2018-2023)
- 3.2.1 Global Server and Computer Room Environment Monitoring Sensor Revenue by Company (2018-2023)
- 3.2.2 Global Server and Computer Room Environment Monitoring Sensor Revenue Market Share by Company (2018-2023)
- 3.3 Global Server and Computer Room Environment Monitoring Sensor Sale Price by Company
- 3.4 Key Manufacturers Server and Computer Room Environment Monitoring Sensor Producing Area Distribution, Sales Area, Product Type
- 3.4.1 Key Manufacturers Server and Computer Room Environment Monitoring Sensor Product Location Distribution
- 3.4.2 Players Server and Computer Room Environment Monitoring Sensor Products Offered
- 3.5 Market Concentration Rate Analysis
  - 3.5.1 Competition Landscape Analysis
  - 3.5.2 Concentration Ratio (CR3, CR5 and CR10) & (2018-2023)
- 3.6 New Products and Potential Entrants
- 3.7 Mergers & Acquisitions, Expansion



# 4 WORLD HISTORIC REVIEW FOR SERVER AND COMPUTER ROOM ENVIRONMENT MONITORING SENSOR BY GEOGRAPHIC REGION

- 4.1 World Historic Server and Computer Room Environment Monitoring Sensor Market Size by Geographic Region (2018-2023)
- 4.1.1 Global Server and Computer Room Environment Monitoring Sensor Annual Sales by Geographic Region (2018-2023)
- 4.1.2 Global Server and Computer Room Environment Monitoring Sensor Annual Revenue by Geographic Region (2018-2023)
- 4.2 World Historic Server and Computer Room Environment Monitoring Sensor Market Size by Country/Region (2018-2023)
- 4.2.1 Global Server and Computer Room Environment Monitoring Sensor Annual Sales by Country/Region (2018-2023)
- 4.2.2 Global Server and Computer Room Environment Monitoring Sensor Annual Revenue by Country/Region (2018-2023)
- 4.3 Americas Server and Computer Room Environment Monitoring Sensor Sales Growth
- 4.4 APAC Server and Computer Room Environment Monitoring Sensor Sales Growth
- 4.5 Europe Server and Computer Room Environment Monitoring Sensor Sales Growth
- 4.6 Middle East & Africa Server and Computer Room Environment Monitoring Sensor Sales Growth

#### **5 AMERICAS**

- 5.1 Americas Server and Computer Room Environment Monitoring Sensor Sales by Country
- 5.1.1 Americas Server and Computer Room Environment Monitoring Sensor Sales by Country (2018-2023)
- 5.1.2 Americas Server and Computer Room Environment Monitoring Sensor Revenue by Country (2018-2023)
- 5.2 Americas Server and Computer Room Environment Monitoring Sensor Sales by Type
- 5.3 Americas Server and Computer Room Environment Monitoring Sensor Sales by Application
- 5.4 United States
- 5.5 Canada
- 5.6 Mexico
- 5.7 Brazil



#### 6 APAC

- 6.1 APAC Server and Computer Room Environment Monitoring Sensor Sales by Region
- 6.1.1 APAC Server and Computer Room Environment Monitoring Sensor Sales by Region (2018-2023)
- 6.1.2 APAC Server and Computer Room Environment Monitoring Sensor Revenue by Region (2018-2023)
- 6.2 APAC Server and Computer Room Environment Monitoring Sensor Sales by Type
- 6.3 APAC Server and Computer Room Environment Monitoring Sensor Sales by Application
- 6.4 China
- 6.5 Japan
- 6.6 South Korea
- 6.7 Southeast Asia
- 6.8 India
- 6.9 Australia
- 6.10 China Taiwan

#### **7 EUROPE**

- 7.1 Europe Server and Computer Room Environment Monitoring Sensor by Country
- 7.1.1 Europe Server and Computer Room Environment Monitoring Sensor Sales by Country (2018-2023)
- 7.1.2 Europe Server and Computer Room Environment Monitoring Sensor Revenue by Country (2018-2023)
- 7.2 Europe Server and Computer Room Environment Monitoring Sensor Sales by Type
- 7.3 Europe Server and Computer Room Environment Monitoring Sensor Sales by Application
- 7.4 Germany
- 7.5 France
- 7.6 UK
- 7.7 Italy
- 7.8 Russia

#### **8 MIDDLE EAST & AFRICA**

8.1 Middle East & Africa Server and Computer Room Environment Monitoring Sensor by Country



- 8.1.1 Middle East & Africa Server and Computer Room Environment Monitoring Sensor Sales by Country (2018-2023)
- 8.1.2 Middle East & Africa Server and Computer Room Environment Monitoring Sensor Revenue by Country (2018-2023)
- 8.2 Middle East & Africa Server and Computer Room Environment Monitoring Sensor Sales by Type
- 8.3 Middle East & Africa Server and Computer Room Environment Monitoring Sensor Sales by Application
- 8.4 Egypt
- 8.5 South Africa
- 8.6 Israel
- 8.7 Turkey
- 8.8 GCC Countries

### 9 MARKET DRIVERS, CHALLENGES AND TRENDS

- 9.1 Market Drivers & Growth Opportunities
- 9.2 Market Challenges & Risks
- 9.3 Industry Trends

#### 10 MANUFACTURING COST STRUCTURE ANALYSIS

- 10.1 Raw Material and Suppliers
- 10.2 Manufacturing Cost Structure Analysis of Server and Computer Room Environment Monitoring Sensor
- 10.3 Manufacturing Process Analysis of Server and Computer Room Environment Monitoring Sensor
- 10.4 Industry Chain Structure of Server and Computer Room Environment Monitoring Sensor

#### 11 MARKETING, DISTRIBUTORS AND CUSTOMER

- 11.1 Sales Channel
  - 11.1.1 Direct Channels
  - 11.1.2 Indirect Channels
- 11.2 Server and Computer Room Environment Monitoring Sensor Distributors
- 11.3 Server and Computer Room Environment Monitoring Sensor Customer

#### 12 WORLD FORECAST REVIEW FOR SERVER AND COMPUTER ROOM



#### ENVIRONMENT MONITORING SENSOR BY GEOGRAPHIC REGION

- 12.1 Global Server and Computer Room Environment Monitoring Sensor Market Size Forecast by Region
- 12.1.1 Global Server and Computer Room Environment Monitoring Sensor Forecast by Region (2024-2029)
- 12.1.2 Global Server and Computer Room Environment Monitoring Sensor Annual Revenue Forecast by Region (2024-2029)
- 12.2 Americas Forecast by Country
- 12.3 APAC Forecast by Region
- 12.4 Europe Forecast by Country
- 12.5 Middle East & Africa Forecast by Country
- 12.6 Global Server and Computer Room Environment Monitoring Sensor Forecast by Type
- 12.7 Global Server and Computer Room Environment Monitoring Sensor Forecast by Application

#### 13 KEY PLAYERS ANALYSIS

- 13.1 AVTECH Software
  - 13.1.1 AVTECH Software Company Information
- 13.1.2 AVTECH Software Server and Computer Room Environment Monitoring Sensor Product Portfolios and Specifications
- 13.1.3 AVTECH Software Server and Computer Room Environment Monitoring Sensor Sales, Revenue, Price and Gross Margin (2018-2023)
  - 13.1.4 AVTECH Software Main Business Overview
  - 13.1.5 AVTECH Software Latest Developments
- 13.2 Schneider Electric
  - 13.2.1 Schneider Electric Company Information
- 13.2.2 Schneider Electric Server and Computer Room Environment Monitoring Sensor Product Portfolios and Specifications
- 13.2.3 Schneider Electric Server and Computer Room Environment Monitoring Sensor Sales, Revenue, Price and Gross Margin (2018-2023)
- 13.2.4 Schneider Electric Main Business Overview
- 13.2.5 Schneider Electric Latest Developments
- 13.3 Vertiv Group Corp.
  - 13.3.1 Vertiv Group Corp. Company Information
- 13.3.2 Vertiv Group Corp. Server and Computer Room Environment Monitoring Sensor Product Portfolios and Specifications



- 13.3.3 Vertiv Group Corp. Server and Computer Room Environment Monitoring Sensor Sales, Revenue, Price and Gross Margin (2018-2023)
  - 13.3.4 Vertiv Group Corp. Main Business Overview
  - 13.3.5 Vertiv Group Corp. Latest Developments
- 13.4 Sensaphone
  - 13.4.1 Sensaphone Company Information
- 13.4.2 Sensaphone Server and Computer Room Environment Monitoring Sensor
- Product Portfolios and Specifications
- 13.4.3 Sensaphone Server and Computer Room Environment Monitoring Sensor Sales, Revenue, Price and Gross Margin (2018-2023)
  - 13.4.4 Sensaphone Main Business Overview
  - 13.4.5 Sensaphone Latest Developments
- 13.5 GUDE Systems
  - 13.5.1 GUDE Systems Company Information
- 13.5.2 GUDE Systems Server and Computer Room Environment Monitoring Sensor Product Portfolios and Specifications
- 13.5.3 GUDE Systems Server and Computer Room Environment Monitoring Sensor Sales, Revenue, Price and Gross Margin (2018-2023)
  - 13.5.4 GUDE Systems Main Business Overview
  - 13.5.5 GUDE Systems Latest Developments
- 13.6 HW group s.r.o.
  - 13.6.1 HW group s.r.o. Company Information
- 13.6.2 HW group s.r.o. Server and Computer Room Environment Monitoring Sensor Product Portfolios and Specifications
- 13.6.3 HW group s.r.o. Server and Computer Room Environment Monitoring Sensor Sales, Revenue, Price and Gross Margin (2018-2023)
  - 13.6.4 HW group s.r.o. Main Business Overview
  - 13.6.5 HW group s.r.o. Latest Developments
- 13.7 Jiangsu Yaao
  - 13.7.1 Jiangsu Yaao Company Information
- 13.7.2 Jiangsu Yaao Server and Computer Room Environment Monitoring Sensor Product Portfolios and Specifications
- 13.7.3 Jiangsu Yaao Server and Computer Room Environment Monitoring Sensor Sales, Revenue, Price and Gross Margin (2018-2023)
  - 13.7.4 Jiangsu Yaao Main Business Overview
  - 13.7.5 Jiangsu Yaao Latest Developments
- 13.8 Xiamen Sunwe
- 13.8.1 Xiamen Sunwe Company Information
- 13.8.2 Xiamen Sunwe Server and Computer Room Environment Monitoring Sensor



## **Product Portfolios and Specifications**

- 13.8.3 Xiamen Sunwe Server and Computer Room Environment Monitoring Sensor Sales, Revenue, Price and Gross Margin (2018-2023)
  - 13.8.4 Xiamen Sunwe Main Business Overview
  - 13.8.5 Xiamen Sunwe Latest Developments
- 13.9 Yimikang Tech Group
  - 13.9.1 Yimikang Tech Group Company Information
- 13.9.2 Yimikang Tech Group Server and Computer Room Environment Monitoring Sensor Product Portfolios and Specifications
- 13.9.3 Yimikang Tech Group Server and Computer Room Environment Monitoring Sensor Sales, Revenue, Price and Gross Margin (2018-2023)
  - 13.9.4 Yimikang Tech Group Main Business Overview
  - 13.9.5 Yimikang Tech Group Latest Developments
- 13.10 Nanning OMARA
  - 13.10.1 Nanning OMARA Company Information
- 13.10.2 Nanning OMARA Server and Computer Room Environment Monitoring Sensor Product Portfolios and Specifications
- 13.10.3 Nanning OMARA Server and Computer Room Environment Monitoring Sensor Sales, Revenue, Price and Gross Margin (2018-2023)
  - 13.10.4 Nanning OMARA Main Business Overview
  - 13.10.5 Nanning OMARA Latest Developments
- 13.11 Shenzhen KUPEIOT
  - 13.11.1 Shenzhen KUPEIOT Company Information
- 13.11.2 Shenzhen KUPEIOT Server and Computer Room Environment Monitoring Sensor Product Portfolios and Specifications
- 13.11.3 Shenzhen KUPEIOT Server and Computer Room Environment Monitoring Sensor Sales, Revenue, Price and Gross Margin (2018-2023)
  - 13.11.4 Shenzhen KUPEIOT Main Business Overview
  - 13.11.5 Shenzhen KUPEIOT Latest Developments
- 13.12 SinoCon Co., Ltd.
  - 13.12.1 SinoCon Co., Ltd. Company Information
- 13.12.2 SinoCon Co., Ltd. Server and Computer Room Environment Monitoring
- Sensor Product Portfolios and Specifications
- 13.12.3 SinoCon Co., Ltd. Server and Computer Room Environment Monitoring
- Sensor Sales, Revenue, Price and Gross Margin (2018-2023)
  - 13.12.4 SinoCon Co., Ltd. Main Business Overview
  - 13.12.5 SinoCon Co., Ltd. Latest Developments
- 13.13 OurSpeed
- 13.13.1 OurSpeed Company Information



- 13.13.2 OurSpeed Server and Computer Room Environment Monitoring Sensor Product Portfolios and Specifications
- 13.13.3 OurSpeed Server and Computer Room Environment Monitoring Sensor Sales, Revenue, Price and Gross Margin (2018-2023)
  - 13.13.4 OurSpeed Main Business Overview
  - 13.13.5 OurSpeed Latest Developments
- 13.14 Guangdong Big BANIAN
  - 13.14.1 Guangdong Big BANIAN Company Information
- 13.14.2 Guangdong Big BANIAN Server and Computer Room Environment Monitoring Sensor Product Portfolios and Specifications
- 13.14.3 Guangdong Big BANIAN Server and Computer Room Environment Monitoring Sensor Sales, Revenue, Price and Gross Margin (2018-2023)
  - 13.14.4 Guangdong Big BANIAN Main Business Overview
  - 13.14.5 Guangdong Big BANIAN Latest Developments
- 13.15 Shenzhen Anzhiyuan
  - 13.15.1 Shenzhen Anzhiyuan Company Information
- 13.15.2 Shenzhen Anzhiyuan Server and Computer Room Environment Monitoring Sensor Product Portfolios and Specifications
- 13.15.3 Shenzhen Anzhiyuan Server and Computer Room Environment Monitoring Sensor Sales, Revenue, Price and Gross Margin (2018-2023)
  - 13.15.4 Shenzhen Anzhiyuan Main Business Overview
  - 13.15.5 Shenzhen Anzhiyuan Latest Developments

#### 14 RESEARCH FINDINGS AND CONCLUSION



# **List Of Tables**

#### LIST OF TABLES

Table 1. Server and Computer Room Environment Monitoring Sensor Annual Sales CAGR by Geographic Region (2018, 2022 & 2029) & (\$ millions)

Table 2. Server and Computer Room Environment Monitoring Sensor Annual Sales CAGR by Country/Region (2018, 2022 & 2029) & (\$ millions)

Table 3. Major Players of Temperature Sensor

Table 4. Major Players of Humidity Sensor

Table 5. Major Players of Other

Table 6. Global Server and Computer Room Environment Monitoring Sensor Sales by Type (2018-2023) & (K Units)

Table 7. Global Server and Computer Room Environment Monitoring Sensor Sales Market Share by Type (2018-2023)

Table 8. Global Server and Computer Room Environment Monitoring Sensor Revenue by Type (2018-2023) & (\$ million)

Table 9. Global Server and Computer Room Environment Monitoring Sensor Revenue Market Share by Type (2018-2023)

Table 10. Global Server and Computer Room Environment Monitoring Sensor Sale Price by Type (2018-2023) & (US\$/Unit)

Table 11. Global Server and Computer Room Environment Monitoring Sensor Sales by Application (2018-2023) & (K Units)

Table 12. Global Server and Computer Room Environment Monitoring Sensor Sales Market Share by Application (2018-2023)

Table 13. Global Server and Computer Room Environment Monitoring Sensor Revenue by Application (2018-2023)

Table 14. Global Server and Computer Room Environment Monitoring Sensor Revenue Market Share by Application (2018-2023)

Table 15. Global Server and Computer Room Environment Monitoring Sensor Sale Price by Application (2018-2023) & (US\$/Unit)

Table 16. Global Server and Computer Room Environment Monitoring Sensor Sales by Company (2018-2023) & (K Units)

Table 17. Global Server and Computer Room Environment Monitoring Sensor Sales Market Share by Company (2018-2023)

Table 18. Global Server and Computer Room Environment Monitoring Sensor Revenue by Company (2018-2023) (\$ Millions)

Table 19. Global Server and Computer Room Environment Monitoring Sensor Revenue Market Share by Company (2018-2023)



- Table 20. Global Server and Computer Room Environment Monitoring Sensor Sale Price by Company (2018-2023) & (US\$/Unit)
- Table 21. Key Manufacturers Server and Computer Room Environment Monitoring Sensor Producing Area Distribution and Sales Area
- Table 22. Players Server and Computer Room Environment Monitoring Sensor Products Offered
- Table 23. Server and Computer Room Environment Monitoring Sensor Concentration Ratio (CR3, CR5 and CR10) & (2018-2023)
- Table 24. New Products and Potential Entrants
- Table 25. Mergers & Acquisitions, Expansion
- Table 26. Global Server and Computer Room Environment Monitoring Sensor Sales by Geographic Region (2018-2023) & (K Units)
- Table 27. Global Server and Computer Room Environment Monitoring Sensor Sales Market Share Geographic Region (2018-2023)
- Table 28. Global Server and Computer Room Environment Monitoring Sensor Revenue by Geographic Region (2018-2023) & (\$ millions)
- Table 29. Global Server and Computer Room Environment Monitoring Sensor Revenue Market Share by Geographic Region (2018-2023)
- Table 30. Global Server and Computer Room Environment Monitoring Sensor Sales by Country/Region (2018-2023) & (K Units)
- Table 31. Global Server and Computer Room Environment Monitoring Sensor Sales Market Share by Country/Region (2018-2023)
- Table 32. Global Server and Computer Room Environment Monitoring Sensor Revenue by Country/Region (2018-2023) & (\$ millions)
- Table 33. Global Server and Computer Room Environment Monitoring Sensor Revenue Market Share by Country/Region (2018-2023)
- Table 34. Americas Server and Computer Room Environment Monitoring Sensor Sales by Country (2018-2023) & (K Units)
- Table 35. Americas Server and Computer Room Environment Monitoring Sensor Sales Market Share by Country (2018-2023)
- Table 36. Americas Server and Computer Room Environment Monitoring Sensor Revenue by Country (2018-2023) & (\$ Millions)
- Table 37. Americas Server and Computer Room Environment Monitoring Sensor Revenue Market Share by Country (2018-2023)
- Table 38. Americas Server and Computer Room Environment Monitoring Sensor Sales by Type (2018-2023) & (K Units)
- Table 39. Americas Server and Computer Room Environment Monitoring Sensor Sales by Application (2018-2023) & (K Units)
- Table 40. APAC Server and Computer Room Environment Monitoring Sensor Sales by



Region (2018-2023) & (K Units)

Table 41. APAC Server and Computer Room Environment Monitoring Sensor Sales Market Share by Region (2018-2023)

Table 42. APAC Server and Computer Room Environment Monitoring Sensor Revenue by Region (2018-2023) & (\$ Millions)

Table 43. APAC Server and Computer Room Environment Monitoring Sensor Revenue Market Share by Region (2018-2023)

Table 44. APAC Server and Computer Room Environment Monitoring Sensor Sales by Type (2018-2023) & (K Units)

Table 45. APAC Server and Computer Room Environment Monitoring Sensor Sales by Application (2018-2023) & (K Units)

Table 46. Europe Server and Computer Room Environment Monitoring Sensor Sales by Country (2018-2023) & (K Units)

Table 47. Europe Server and Computer Room Environment Monitoring Sensor Sales Market Share by Country (2018-2023)

Table 48. Europe Server and Computer Room Environment Monitoring Sensor Revenue by Country (2018-2023) & (\$ Millions)

Table 49. Europe Server and Computer Room Environment Monitoring Sensor Revenue Market Share by Country (2018-2023)

Table 50. Europe Server and Computer Room Environment Monitoring Sensor Sales by Type (2018-2023) & (K Units)

Table 51. Europe Server and Computer Room Environment Monitoring Sensor Sales by Application (2018-2023) & (K Units)

Table 52. Middle East & Africa Server and Computer Room Environment Monitoring Sensor Sales by Country (2018-2023) & (K Units)

Table 53. Middle East & Africa Server and Computer Room Environment Monitoring Sensor Sales Market Share by Country (2018-2023)

Table 54. Middle East & Africa Server and Computer Room Environment Monitoring Sensor Revenue by Country (2018-2023) & (\$ Millions)

Table 55. Middle East & Africa Server and Computer Room Environment Monitoring Sensor Revenue Market Share by Country (2018-2023)

Table 56. Middle East & Africa Server and Computer Room Environment Monitoring Sensor Sales by Type (2018-2023) & (K Units)

Table 57. Middle East & Africa Server and Computer Room Environment Monitoring Sensor Sales by Application (2018-2023) & (K Units)

Table 58. Key Market Drivers & Growth Opportunities of Server and Computer Room Environment Monitoring Sensor

Table 59. Key Market Challenges & Risks of Server and Computer Room Environment Monitoring Sensor



- Table 60. Key Industry Trends of Server and Computer Room Environment Monitoring Sensor
- Table 61. Server and Computer Room Environment Monitoring Sensor Raw Material
- Table 62. Key Suppliers of Raw Materials
- Table 63. Server and Computer Room Environment Monitoring Sensor Distributors List
- Table 64. Server and Computer Room Environment Monitoring Sensor Customer List
- Table 65. Global Server and Computer Room Environment Monitoring Sensor Sales Forecast by Region (2024-2029) & (K Units)
- Table 66. Global Server and Computer Room Environment Monitoring Sensor Revenue Forecast by Region (2024-2029) & (\$ millions)
- Table 67. Americas Server and Computer Room Environment Monitoring Sensor Sales Forecast by Country (2024-2029) & (K Units)
- Table 68. Americas Server and Computer Room Environment Monitoring Sensor Revenue Forecast by Country (2024-2029) & (\$ millions)
- Table 69. APAC Server and Computer Room Environment Monitoring Sensor Sales Forecast by Region (2024-2029) & (K Units)
- Table 70. APAC Server and Computer Room Environment Monitoring Sensor Revenue Forecast by Region (2024-2029) & (\$ millions)
- Table 71. Europe Server and Computer Room Environment Monitoring Sensor Sales Forecast by Country (2024-2029) & (K Units)
- Table 72. Europe Server and Computer Room Environment Monitoring Sensor Revenue Forecast by Country (2024-2029) & (\$ millions)
- Table 73. Middle East & Africa Server and Computer Room Environment Monitoring Sensor Sales Forecast by Country (2024-2029) & (K Units)
- Table 74. Middle East & Africa Server and Computer Room Environment Monitoring Sensor Revenue Forecast by Country (2024-2029) & (\$ millions)
- Table 75. Global Server and Computer Room Environment Monitoring Sensor Sales Forecast by Type (2024-2029) & (K Units)
- Table 76. Global Server and Computer Room Environment Monitoring Sensor Revenue Forecast by Type (2024-2029) & (\$ Millions)
- Table 77. Global Server and Computer Room Environment Monitoring Sensor Sales Forecast by Application (2024-2029) & (K Units)
- Table 78. Global Server and Computer Room Environment Monitoring Sensor Revenue Forecast by Application (2024-2029) & (\$ Millions)
- Table 79. AVTECH Software Basic Information, Server and Computer Room
- Environment Monitoring Sensor Manufacturing Base, Sales Area and Its Competitors
- Table 80. AVTECH Software Server and Computer Room Environment Monitoring Sensor Product Portfolios and Specifications
- Table 81. AVTECH Software Server and Computer Room Environment Monitoring



Sensor Sales (K Units), Revenue (\$ Million), Price (US\$/Unit) and Gross Margin (2018-2023)

Table 82. AVTECH Software Main Business

Table 83. AVTECH Software Latest Developments

Table 84. Schneider Electric Basic Information, Server and Computer Room

Environment Monitoring Sensor Manufacturing Base, Sales Area and Its Competitors

Table 85. Schneider Electric Server and Computer Room Environment Monitoring Sensor Product Portfolios and Specifications

Table 86. Schneider Electric Server and Computer Room Environment Monitoring Sensor Sales (K Units), Revenue (\$ Million), Price (US\$/Unit) and Gross Margin (2018-2023)

Table 87. Schneider Electric Main Business

Table 88. Schneider Electric Latest Developments

Table 89. Vertiv Group Corp. Basic Information, Server and Computer Room Environment Monitoring Sensor Manufacturing Base, Sales Area and Its Competitors

Table 90. Vertiv Group Corp. Server and Computer Room Environment Monitoring

Sensor Product Portfolios and Specifications

Table 91. Vertiv Group Corp. Server and Computer Room Environment Monitoring Sensor Sales (K Units), Revenue (\$ Million), Price (US\$/Unit) and Gross Margin (2018-2023)

Table 92. Vertiv Group Corp. Main Business

Table 93. Vertiv Group Corp. Latest Developments

Table 94. Sensaphone Basic Information, Server and Computer Room Environment Monitoring Sensor Manufacturing Base, Sales Area and Its Competitors

Table 95. Sensaphone Server and Computer Room Environment Monitoring Sensor Product Portfolios and Specifications

Table 96. Sensaphone Server and Computer Room Environment Monitoring Sensor

Sales (K Units), Revenue (\$ Million), Price (US\$/Unit) and Gross Margin (2018-2023)

Table 97. Sensaphone Main Business

Table 98. Sensaphone Latest Developments

Table 99. GUDE Systems Basic Information, Server and Computer Room Environment Monitoring Sensor Manufacturing Base, Sales Area and Its Competitors

Table 100. GUDE Systems Server and Computer Room Environment Monitoring Sensor Product Portfolios and Specifications

Table 101. GUDE Systems Server and Computer Room Environment Monitoring Sensor Sales (K Units), Revenue (\$ Million), Price (US\$/Unit) and Gross Margin (2018-2023)

Table 102. GUDE Systems Main Business

Table 103. GUDE Systems Latest Developments



Table 104. HW group s.r.o. Basic Information, Server and Computer Room Environment Monitoring Sensor Manufacturing Base, Sales Area and Its Competitors

Table 105. HW group s.r.o. Server and Computer Room Environment Monitoring Sensor Product Portfolios and Specifications

Table 106. HW group s.r.o. Server and Computer Room Environment Monitoring Sensor Sales (K Units), Revenue (\$ Million), Price (US\$/Unit) and Gross Margin (2018-2023)

Table 107. HW group s.r.o. Main Business

Table 108. HW group s.r.o. Latest Developments

Table 109. Jiangsu Yaao Basic Information, Server and Computer Room Environment Monitoring Sensor Manufacturing Base, Sales Area and Its Competitors

Table 110. Jiangsu Yaao Server and Computer Room Environment Monitoring Sensor Product Portfolios and Specifications

Table 111. Jiangsu Yaao Server and Computer Room Environment Monitoring Sensor Sales (K Units), Revenue (\$ Million), Price (US\$/Unit) and Gross Margin (2018-2023)

Table 112. Jiangsu Yaao Main Business

Table 113. Jiangsu Yaao Latest Developments

Table 114. Xiamen Sunwe Basic Information, Server and Computer Room Environment Monitoring Sensor Manufacturing Base, Sales Area and Its Competitors

Table 115. Xiamen Sunwe Server and Computer Room Environment Monitoring Sensor Product Portfolios and Specifications

Table 116. Xiamen Sunwe Server and Computer Room Environment Monitoring Sensor Sales (K Units), Revenue (\$ Million), Price (US\$/Unit) and Gross Margin (2018-2023)

Table 117. Xiamen Sunwe Main Business

Table 118. Xiamen Sunwe Latest Developments

Table 119. Yimikang Tech Group Basic Information, Server and Computer Room Environment Monitoring Sensor Manufacturing Base, Sales Area and Its Competitors Table 120. Yimikang Tech Group Server and Computer Room Environment Monitoring Sensor Product Portfolios and Specifications

Table 121. Yimikang Tech Group Server and Computer Room Environment Monitoring Sensor Sales (K Units), Revenue (\$ Million), Price (US\$/Unit) and Gross Margin (2018-2023)

Table 122. Yimikang Tech Group Main Business

Table 123. Yimikang Tech Group Latest Developments

Table 124. Nanning OMARA Basic Information, Server and Computer Room

Environment Monitoring Sensor Manufacturing Base, Sales Area and Its Competitors

Table 125. Nanning OMARA Server and Computer Room Environment Monitoring Sensor Product Portfolios and Specifications

Table 126. Nanning OMARA Server and Computer Room Environment Monitoring



Sensor Sales (K Units), Revenue (\$ Million), Price (US\$/Unit) and Gross Margin (2018-2023)

Table 127. Nanning OMARA Main Business

Table 128. Nanning OMARA Latest Developments

Table 129. Shenzhen KUPEIOT Basic Information, Server and Computer Room Environment Monitoring Sensor Manufacturing Base, Sales Area and Its Competitors

Table 130. Shenzhen KUPEIOT Server and Computer Room Environment Monitoring Sensor Product Portfolios and Specifications

Table 131. Shenzhen KUPEIOT Server and Computer Room Environment Monitoring Sensor Sales (K Units), Revenue (\$ Million), Price (US\$/Unit) and Gross Margin (2018-2023)

Table 132. Shenzhen KUPEIOT Main Business

Table 133. Shenzhen KUPEIOT Latest Developments

Table 134. SinoCon Co., Ltd. Basic Information, Server and Computer Room Environment Monitoring Sensor Manufacturing Base, Sales Area and Its Competitors Table 135. SinoCon Co., Ltd. Server and Computer Room Environment Monitoring Sensor Product Portfolios and Specifications

Table 136. SinoCon Co., Ltd. Server and Computer Room Environment Monitoring Sensor Sales (K Units), Revenue (\$ Million), Price (US\$/Unit) and Gross Margin (2018-2023)

Table 137. SinoCon Co., Ltd. Main Business

Table 138. SinoCon Co., Ltd. Latest Developments

Table 139. OurSpeed Basic Information, Server and Computer Room Environment Monitoring Sensor Manufacturing Base, Sales Area and Its Competitors

Table 140. OurSpeed Server and Computer Room Environment Monitoring Sensor Product Portfolios and Specifications

Table 141. OurSpeed Server and Computer Room Environment Monitoring Sensor Sales (K Units), Revenue (\$ Million), Price (US\$/Unit) and Gross Margin (2018-2023)

Table 142. OurSpeed Main Business

Table 143. OurSpeed Latest Developments

Table 144. Guangdong Big BANIAN Basic Information, Server and Computer Room Environment Monitoring Sensor Manufacturing Base, Sales Area and Its Competitors

Table 145. Guangdong Big BANIAN Server and Computer Room Environment

Monitoring Sensor Product Portfolios and Specifications

Table 146. Guangdong Big BANIAN Server and Computer Room Environment Monitoring Sensor Sales (K Units), Revenue (\$ Million), Price (US\$/Unit) and Gross Margin (2018-2023)

Table 147. Guangdong Big BANIAN Main Business

Table 148. Guangdong Big BANIAN Latest Developments



Table 149. Shenzhen Anzhiyuan Basic Information, Server and Computer Room Environment Monitoring Sensor Manufacturing Base, Sales Area and Its Competitors Table 150. Shenzhen Anzhiyuan Server and Computer Room Environment Monitoring Sensor Product Portfolios and Specifications

Table 151. Shenzhen Anzhiyuan Server and Computer Room Environment Monitoring Sensor Sales (K Units), Revenue (\$ Million), Price (US\$/Unit) and Gross Margin (2018-2023)

Table 152. Shenzhen Anzhiyuan Main Business

Table 153. Shenzhen Anzhiyuan Latest Developments



# **List Of Figures**

#### LIST OF FIGURES

- Figure 1. Picture of Server and Computer Room Environment Monitoring Sensor
- Figure 2. Server and Computer Room Environment Monitoring Sensor Report Years Considered
- Figure 3. Research Objectives
- Figure 4. Research Methodology
- Figure 5. Research Process and Data Source
- Figure 6. Global Server and Computer Room Environment Monitoring Sensor Sales Growth Rate 2018-2029 (K Units)
- Figure 7. Global Server and Computer Room Environment Monitoring Sensor Revenue Growth Rate 2018-2029 (\$ Millions)
- Figure 8. Server and Computer Room Environment Monitoring Sensor Sales by Region (2018, 2022 & 2029) & (\$ Millions)
- Figure 9. Product Picture of Temperature Sensor
- Figure 10. Product Picture of Humidity Sensor
- Figure 11. Product Picture of Other
- Figure 12. Global Server and Computer Room Environment Monitoring Sensor Sales Market Share by Type in 2022
- Figure 13. Global Server and Computer Room Environment Monitoring Sensor Revenue Market Share by Type (2018-2023)
- Figure 14. Server and Computer Room Environment Monitoring Sensor Consumed in Government
- Figure 15. Global Server and Computer Room Environment Monitoring Sensor Market: Government (2018-2023) & (K Units)
- Figure 16. Server and Computer Room Environment Monitoring Sensor Consumed in School
- Figure 17. Global Server and Computer Room Environment Monitoring Sensor Market: School (2018-2023) & (K Units)
- Figure 18. Server and Computer Room Environment Monitoring Sensor Consumed in Medicine
- Figure 19. Global Server and Computer Room Environment Monitoring Sensor Market: Medicine (2018-2023) & (K Units)
- Figure 20. Server and Computer Room Environment Monitoring Sensor Consumed in Finance
- Figure 21. Global Server and Computer Room Environment Monitoring Sensor Market: Finance (2018-2023) & (K Units)



- Figure 22. Server and Computer Room Environment Monitoring Sensor Consumed in Energy
- Figure 23. Global Server and Computer Room Environment Monitoring Sensor Market: Energy (2018-2023) & (K Units)
- Figure 24. Server and Computer Room Environment Monitoring Sensor Consumed in Other
- Figure 25. Global Server and Computer Room Environment Monitoring Sensor Market: Other (2018-2023) & (K Units)
- Figure 26. Global Server and Computer Room Environment Monitoring Sensor Sales Market Share by Application (2022)
- Figure 27. Global Server and Computer Room Environment Monitoring Sensor Revenue Market Share by Application in 2022
- Figure 28. Server and Computer Room Environment Monitoring Sensor Sales Market by Company in 2022 (K Units)
- Figure 29. Global Server and Computer Room Environment Monitoring Sensor Sales Market Share by Company in 2022
- Figure 30. Server and Computer Room Environment Monitoring Sensor Revenue Market by Company in 2022 (\$ Million)
- Figure 31. Global Server and Computer Room Environment Monitoring Sensor Revenue Market Share by Company in 2022
- Figure 32. Global Server and Computer Room Environment Monitoring Sensor Sales Market Share by Geographic Region (2018-2023)
- Figure 33. Global Server and Computer Room Environment Monitoring Sensor Revenue Market Share by Geographic Region in 2022
- Figure 34. Americas Server and Computer Room Environment Monitoring Sensor Sales 2018-2023 (K Units)
- Figure 35. Americas Server and Computer Room Environment Monitoring Sensor Revenue 2018-2023 (\$ Millions)
- Figure 36. APAC Server and Computer Room Environment Monitoring Sensor Sales 2018-2023 (K Units)
- Figure 37. APAC Server and Computer Room Environment Monitoring Sensor Revenue 2018-2023 (\$ Millions)
- Figure 38. Europe Server and Computer Room Environment Monitoring Sensor Sales 2018-2023 (K Units)
- Figure 39. Europe Server and Computer Room Environment Monitoring Sensor Revenue 2018-2023 (\$ Millions)
- Figure 40. Middle East & Africa Server and Computer Room Environment Monitoring Sensor Sales 2018-2023 (K Units)
- Figure 41. Middle East & Africa Server and Computer Room Environment Monitoring



Sensor Revenue 2018-2023 (\$ Millions)

Figure 42. Americas Server and Computer Room Environment Monitoring Sensor Sales Market Share by Country in 2022

Figure 43. Americas Server and Computer Room Environment Monitoring Sensor Revenue Market Share by Country in 2022

Figure 44. Americas Server and Computer Room Environment Monitoring Sensor Sales Market Share by Type (2018-2023)

Figure 45. Americas Server and Computer Room Environment Monitoring Sensor Sales Market Share by Application (2018-2023)

Figure 46. United States Server and Computer Room Environment Monitoring Sensor Revenue Growth 2018-2023 (\$ Millions)

Figure 47. Canada Server and Computer Room Environment Monitoring Sensor Revenue Growth 2018-2023 (\$ Millions)

Figure 48. Mexico Server and Computer Room Environment Monitoring Sensor Revenue Growth 2018-2023 (\$ Millions)

Figure 49. Brazil Server and Computer Room Environment Monitoring Sensor Revenue Growth 2018-2023 (\$ Millions)

Figure 50. APAC Server and Computer Room Environment Monitoring Sensor Sales Market Share by Region in 2022

Figure 51. APAC Server and Computer Room Environment Monitoring Sensor Revenue Market Share by Regions in 2022

Figure 52. APAC Server and Computer Room Environment Monitoring Sensor Sales Market Share by Type (2018-2023)

Figure 53. APAC Server and Computer Room Environment Monitoring Sensor Sales Market Share by Application (2018-2023)

Figure 54. China Server and Computer Room Environment Monitoring Sensor Revenue Growth 2018-2023 (\$ Millions)

Figure 55. Japan Server and Computer Room Environment Monitoring Sensor Revenue Growth 2018-2023 (\$ Millions)

Figure 56. South Korea Server and Computer Room Environment Monitoring Sensor Revenue Growth 2018-2023 (\$ Millions)

Figure 57. Southeast Asia Server and Computer Room Environment Monitoring Sensor Revenue Growth 2018-2023 (\$ Millions)

Figure 58. India Server and Computer Room Environment Monitoring Sensor Revenue Growth 2018-2023 (\$ Millions)

Figure 59. Australia Server and Computer Room Environment Monitoring Sensor Revenue Growth 2018-2023 (\$ Millions)

Figure 60. China Taiwan Server and Computer Room Environment Monitoring Sensor Revenue Growth 2018-2023 (\$ Millions)



Figure 61. Europe Server and Computer Room Environment Monitoring Sensor Sales Market Share by Country in 2022

Figure 62. Europe Server and Computer Room Environment Monitoring Sensor Revenue Market Share by Country in 2022

Figure 63. Europe Server and Computer Room Environment Monitoring Sensor Sales Market Share by Type (2018-2023)

Figure 64. Europe Server and Computer Room Environment Monitoring Sensor Sales Market Share by Application (2018-2023)

Figure 65. Germany Server and Computer Room Environment Monitoring Sensor Revenue Growth 2018-2023 (\$ Millions)

Figure 66. France Server and Computer Room Environment Monitoring Sensor Revenue Growth 2018-2023 (\$ Millions)

Figure 67. UK Server and Computer Room Environment Monitoring Sensor Revenue Growth 2018-2023 (\$ Millions)

Figure 68. Italy Server and Computer Room Environment Monitoring Sensor Revenue Growth 2018-2023 (\$ Millions)

Figure 69. Russia Server and Computer Room Environment Monitoring Sensor Revenue Growth 2018-2023 (\$ Millions)

Figure 70. Middle East & Africa Server and Computer Room Environment Monitoring Sensor Sales Market Share by Country in 2022

Figure 71. Middle East & Africa Server and Computer Room Environment Monitoring Sensor Revenue Market Share by Country in 2022

Figure 72. Middle East & Africa Server and Computer Room Environment Monitoring Sensor Sales Market Share by Type (2018-2023)

Figure 73. Middle East & Africa Server and Computer Room Environment Monitoring Sensor Sales Market Share by Application (2018-2023)

Figure 74. Egypt Server and Computer Room Environment Monitoring Sensor Revenue Growth 2018-2023 (\$ Millions)

Figure 75. South Africa Server and Computer Room Environment Monitoring Sensor Revenue Growth 2018-2023 (\$ Millions)

Figure 76. Israel Server and Computer Room Environment Monitoring Sensor Revenue Growth 2018-2023 (\$ Millions)

Figure 77. Turkey Server and Computer Room Environment Monitoring Sensor Revenue Growth 2018-2023 (\$ Millions)

Figure 78. GCC Country Server and Computer Room Environment Monitoring Sensor Revenue Growth 2018-2023 (\$ Millions)

Figure 79. Manufacturing Cost Structure Analysis of Server and Computer Room Environment Monitoring Sensor in 2022

Figure 80. Manufacturing Process Analysis of Server and Computer Room Environment



Monitoring Sensor

Figure 81. Industry Chain Structure of Server and Computer Room Environment Monitoring Sensor

Figure 82. Channels of Distribution

Figure 83. Global Server and Computer Room Environment Monitoring Sensor Sales Market Forecast by Region (2024-2029)

Figure 84. Global Server and Computer Room Environment Monitoring Sensor Revenue Market Share Forecast by Region (2024-2029)

Figure 85. Global Server and Computer Room Environment Monitoring Sensor Sales Market Share Forecast by Type (2024-2029)

Figure 86. Global Server and Computer Room Environment Monitoring Sensor Revenue Market Share Forecast by Type (2024-2029)

Figure 87. Global Server and Computer Room Environment Monitoring Sensor Sales Market Share Forecast by Application (2024-2029)

Figure 88. Global Server and Computer Room Environment Monitoring Sensor Revenue Market Share Forecast by Application (2024-2029)



#### I would like to order

Product name: Global Server and Computer Room Environment Monitoring Sensor Market Growth

2023-2029

Product link: <a href="https://marketpublishers.com/r/G6BFEF942480EN.html">https://marketpublishers.com/r/G6BFEF942480EN.html</a>

Price: US\$ 3,660.00 (Single User License / Electronic Delivery)

If you want to order Corporate License or Hard Copy, please, contact our Customer

Service:

info@marketpublishers.com

# **Payment**

First name:

To pay by Credit Card (Visa, MasterCard, American Express, PayPal), please, click button on product page <a href="https://marketpublishers.com/r/G6BFEF942480EN.html">https://marketpublishers.com/r/G6BFEF942480EN.html</a>

To pay by Wire Transfer, please, fill in your contact details in the form below:

Last name:	
Email:	
Company:	
Address:	
City:	
Zip code:	
Country:	
Tel:	
Fax:	
Your message:	
	**All fields are required
	Custumer signature

Please, note that by ordering from marketpublishers.com you are agreeing to our Terms & Conditions at <a href="https://marketpublishers.com/docs/terms.html">https://marketpublishers.com/docs/terms.html</a>

To place an order via fax simply print this form, fill in the information below and fax the completed form to +44 20 7900 3970



